











FLUIDRA THE PERFECT POOL EXPERIENCE

We are a leader in the global pool industry. Our portfolio includes some of the most trusted brands, including Jandy®, AstralPool®, Polaris®, Cepex®, Zodiac®, CTX Professional® and Gre®. We offer our customers an expansive array of products across both the residential and commercial pool and wellness markets, and we have a strong geographical footprint with operations in over 45 countries.

We have over 7,000 employees and the necessary resources to accelerate innovation in critical areas like energy-efficiency, robotics and the Internet of Things.

Recently, we introduced our **2020-2026 Environmental, Social and Governance (ESG) Plan**, our Responsibility Blueprint. This plan aims to integrate principles of sustainability, social fairness and responsible corporate governance into the way we conduct our business globally as well as in the local communities we operate within. We are convinced that a company with high ESG standards is a more economically sustainable company and one that is more highly valued by its customers, employees and shareholders.

To reflect our ESG focus, we have made an important change to our company mission, as well as added a new vision.

Our mission, which is what drives us every morning we come to work, is: **To create the perfect pool experience responsibly.**

And our vision, which is the motivating reason why we do what we do every day, is: **To enhance** lives through innovative and sustainable solutions that transform the way people enjoy water for recreation and health.

As part of our ambitious **Fluidra 4.0 plan**, we are looking forward with the goal to drive the evolution of the pool and wellness space. This plan puts focus on leveraging our **IT infrastructure** as a competitive advantage; advancing **digital solutions** to make owning and working on a pool easier and more enjoyable; utilizing and commercializing our **data** to generate business opportunities; and simplifying our **internal processes** to make us easier to do business with. By meeting these objectives, we will not only enhance the pool experience for our customers, but also reinforce our dynamic company culture and position our organization for future growth.



Key figures









Highly recognized brands

























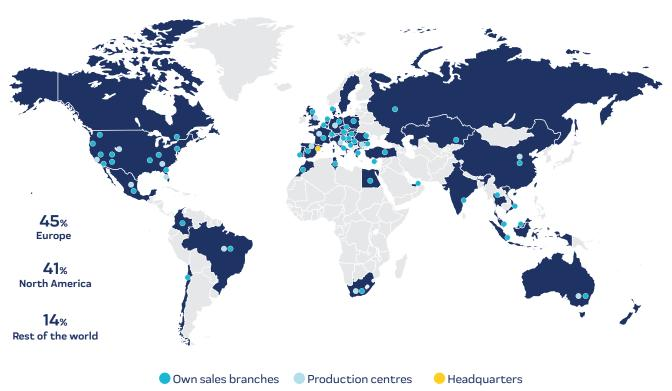








A global powerhouse



NEW PRODUCTS 2023





iQBridge RS



+ Plug & Play WiFi gateway to get remote control using the iAquaLink+ app. Compatible with a selection of AstralPool® & Zodiac® heat pumps and salt water chlorinators.







See page 29



Unik connection box

ASTRALPOOL 🔨

+ Connection box designed to be integrated in the pool surrounding, with a flexible installation option and a easy manipulation from the inside.







See page 146



Stainless Steel Style range

ASTRALPOOL A

+ Stainless steel range with a perfect finish, easy to install in new construction as well as in renovation.





See page 140



LumiPlus Essential range

ASTRALPOOL A

+ A complete range of PAR56 and Flat LEDs range to bring light to the pool.

See page 425





Swimspa Lagoon

ASTRALPOOL 🖍

+ Swimspa Lagoon is a compact mini pool, which can be adapted to any space. Enjoy the comfort of a swimming pool and a good massage at home.



See page 619

NEW PRODUCTS 2023





SPA Sensations

+ The performance of CTX products now available for your spa. See page 296





E30 iQ

See page 230



+ The variable speed pumps with embedded connectivity that ensures energy savings easily.













EiSalt



+ The simple and long lasting chlorinator thanks to his high quality titatinum electrode.

See page 332









RS 0800



+ The first autonomous cleaning solution dedicated to spas.

See page 396









Z250



+ The horizontal full inverter heat pump for an extended pool season.

See page 720









Z350iQ



+ The ingenious vertical heat pump that fits perfectly into small spaces with embedded connectivity.







See page 718

ÎAquaLink*



A more sustainable pool is one that incorporates key features and equipment to achieve a lower environmental impact, by significantly reducing the consumption of resources (water, energy and consumables), and being viable in terms of maintenance cost and return on the initial investment. From VS Pumps that use less energy to water sanitizers that consume less chemicals to automatic covers that prevent water evaporation and reduce thermal loss, Fluidra offers a wide range of solutions that contribute to a more sustainable pool.









FILTRATION

The filtration system is at the heart of a pool. You can create a more sustainable pool through reduced energy consumption and water conservation. The technology of our variable-speed pumps saves up to $85\%^{(1)}$ of electric consumption. For optimal efficiency, combine it with the AstralPool Classic Plus multiport valve which reduces pressure drop by up to $20\%^{(2)}$. Our range of Zodiac® CS cartridge filters doesn't require any backwash, reducing the consumption of water. If you prefer a traditional filter, our AstralPool Active Clear Glass from recycled glass as filter media saves up to $25\%^{(3)}$ of water during the filter backwash.











⁽¹⁾ Comparison made vs an Astralpool and Zodiac® single speed pump. (2) Thanks to its sweep elbow. (3) Comparison made vs. sand media.


HEATING AND COVERS

The heat pump is the economical and ecological heating solution as it is a thermodynamic system: it takes calories from the air and transfers on average 5 times more energy directly to the water. Our **Inverter heat pumps** allow energy savings from 10% to 20% compared to an ON/OFF heat pump. By automatically adjusting their power based on the pool water temperature, they smartly optimize their energy consumption. Most of our heat pumps sold in Europe are now using the R32 refrigerant gas, which has a 68% lower impact than the R410A refrigerant gas. Finally it is recommended to add a **thermal cover** to the heat pump. The cover helps reduce water evaporation up to 96% and heat losses up to 80%. As a result, the required heat pump power is divided by 2 on average.









WATER TREATMENT

Thanks to our automatic water treatment solutions, the need to renew pool water can be significantly reduced. With **electrolysis and/or UV solutions**, the use of chemical products for water disinfection can be minimized. Finally, when using the **MagnaPool® system**, with crystal clear glass media, water savings during filter backwashes can reach up to $75\%^{(4)}$.







⁽⁴⁾ Comparison made with traditional salt water electrolysis using sand filtration media.

LIGHTING

With a very long lifetime - up to 20 times longer than halogen lighting and a top quality lighting, our LED techonology reduces electrical consumption up to 97%⁽⁵⁾ vs halogens. Our range is made of high-quality LEDs and electronic components and manufactured entirely in the EU according to European quality standards.





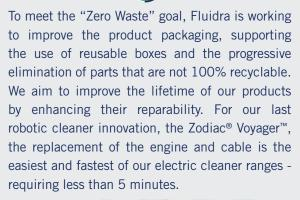


CARBON REDUCTION




Fluidra maintains a strict policy and commitment to optimizing resources through the application of energy-efficiency measures and behaviors. Of the total energy consumed in 2020 in all companies of the Fluidra group, 35% came from indirect renewable energy sources. In particular, Fluidra's electricity supply in Spain and Portugal factories is 100% green energy from renewable sources with guaranteed supply, which contributes to reducing the company's carbon footprint. Fluidra has committed to be carbon neutral⁽⁶⁾ in all its operations by 2027.

CIRCULAR







INTERNET OF POOLS



All products can act together to make it a more efficient ecosystem.

Connected pool

The Zodiac® eXO® iQ connected chlorinator hub allows users to more easily manage their pool equipment using the iAqualink app: daily filtration and/or heating can be adjusted based on seasonal needs, thus optimizing energy consumption.

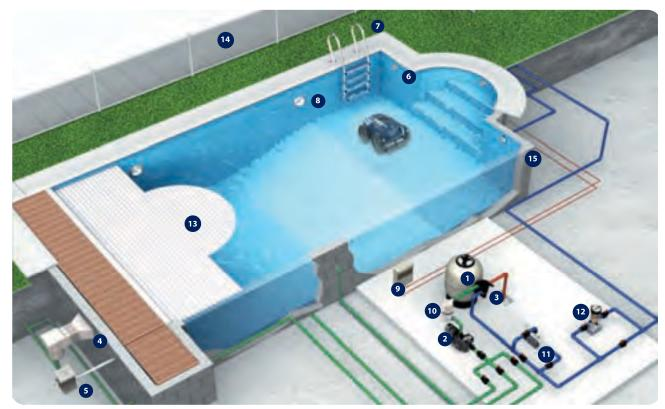


Connected pool assistant

Blue Connect Plus provides all water parameters to users via the BlueRiiot app which also delivers in-app advices for an easier pool maintenance with only the right amount of chemicals used.



General diagram of installation of swimming pool equipment



- 1 Filter
- Pump
- 3 Multiport valve
- 4 Skimmer
- 5 Level regulator
- Return inlet
- 1 Ladder
- 3 Light spot
- 9 Electric control cabinet
- Mydrospin
- Heat exchanger
- Chlorine dispenser
- Automatic pool cover
- Safety barriers
- Pool shell

Filter and pump selection table

	O	>>> >>>>>>>>>>>>>>>>>>>>>>>>>>>>>>>>>	O		7		Sand
Pool volume	Daily filtration	Filtration speed	Filter Ø	Plum	nbing	Pump	Sand
m³	h	m³/h/m²	mm	mm	inches	HP	kg
30-40	8	50	500	50	1 ½"	0.5	40
40-50	8	50	550	50	1 ½"	0.75	60
50-60	8	50	600	50	1 ½"	0.75	70
60-75	8	50	650	50	1 ½"	1.0	100
75-90	8	50	750	50	1 ½"	1.0	130
90-115	8	50	800	50	1 ½"	1.5	160
115-130	8	50	850	63	2"	1.5	175
130-170	8	50	900	63	2"	2	300
170-200	8	50	900	63	2"	3	330

Size of pipe and water flow rate

D mm	DN (Internal diam.) mm	Inches	Flow rate (m³/h) depending Suction (1.2 m/s)	on the speed of the water Discharge (2 m/s)
20	15	1/2"	1	1.6
25	20	3/4"	1.6	2.7
32	25	1"	2.7	4.4
40	32	1 1⁄4″	4.4	7.3
50	40	1 ½"	7.5	12.5
63	50	2"	11	18.4
75	65	2 1/2"	15.7	26.1
90	80	3"	22.3	37.1

Due to ongoing changes, some photographs may not match the products exactly.

Printed on paper from sustainable forests. Fluidra contributes to environmental protection.











> PICTOGRAMS

your way around the catalogue



2023 new products



Energy efficient products



Chemical reduction products



Water conservation products



Product that could be wired to a connected control device to be remotely managed using iAquaLink + app



Product with buitl-in connectivity that can be remotely managed using iAquaLink + app

ASTRALPOOL \bigwedge°



3-year warranty



Best in class



Best value for money



Professional advice and/or installation recommended*



Fluidra Connect compatible



PoolStation compatible



Recommended for public pools



Made in Europe



Until end of stocks



Heat pump with full inverter technology



IE motor efficiency index



Complies with Standards EN 16582-1 and EN 16713-2



Includes R410A gas



Includes R32 gas



Seawater-proof

* Product recommended for sale in physical stores due to the product's specialized and complex nature and/or its installation.





Liquid



Gel



Buoy format



Monodosis



Granulated



Powder



20 g Pill



30 g Pill



100 g Tablet



250 g Tablet



Cartridge



All types of pools

> PICTOGRAMS

Finding your way around the catalogue

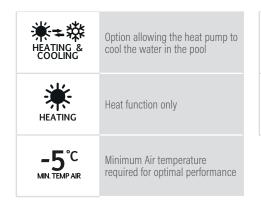


OPTIONAL KIT TECHNICAL ROOM	Can be installed in a technical room	PATENTED LIFT SYSTEM	Easy to remove from the water using the Lift System that expels a powerful jet of water contained in the cleaner.	REVERSIBLE	Option allowing the heat pump to cool the water in the pool
T122 TITANE INSIDE	Contains a titanium element	SWIVEL	Prevents cable tangling	HEAT ONLY	Heat function only
HYGRO CONTROL	Control unit available for Hygro Control	PATENTED CYCLONE SUCTION	Product fitted with cyclone suction technology.	-5°C MIN. AIR TEMP	Minimum Air temperature required for optimal performance
SACONDITION DE LA CONDITION DE	Whatever the problem, the equipment is repaired or exchanged during the guarantee period	ECO- FRIENDLY	Environnementally- friendly product	WATER TEMP SENSOR	Water temperature reading
UPGRADABLE SYSTEM	Additional options can be added to the equipment	ENERGY SAVING	Product with low electricity consumption	HEAT / COOL	Heating & colling of the water
EASY INSTALLATION	Easy installation of equipment	BIO POOL	Product specific for natural pools ("bio pools")	SALT WATER TREATMENT COMPATIBLE	Recommended product for Salt Water treatment
EAST REPROPER	Easy installation and no need to alter piping	LOW SALT	Low salt technology chlorinator	DUAL FILTRATION	Dual stage progressive Filtration
MagnaPool ECOSYSTEM	Compatible with the MagnaPool™ system	LOW NOISE LEVEL	Product with very silent operation	LITHIUM-ION	Product with Lithium-Ion Battery (Cordless Cleaners)
ALL TYPE OF LININGS	Compatible whit all surfaces	4-WHEEL DRIVE	4-Wheel Drive Cleaner	م و ه	All-in-one control: product embedding both water treatment and pool equipment management
ABOVE GROUND POOLS	Compatible with above- ground pools	COVER	Pool cover contact to adapt disinfection when pool is closed	FULL INVERTER	Heatpump with Full Inverter technology
ALL TYPES OF WIMMING POOL:	Compatible with all types of pools	7AquaLink	Product that could be wired to a connected control device to be	AquaLink	Product with buitl-in connectivity that can
Sensor Nav System	Optimization of movements and cleaning time depending on the configuration of the pool	[AquaLink]	remotely managed using iAquaLink app	AquaLink	be remotelý managed using iAquaLink app

> PICTOGRAMS

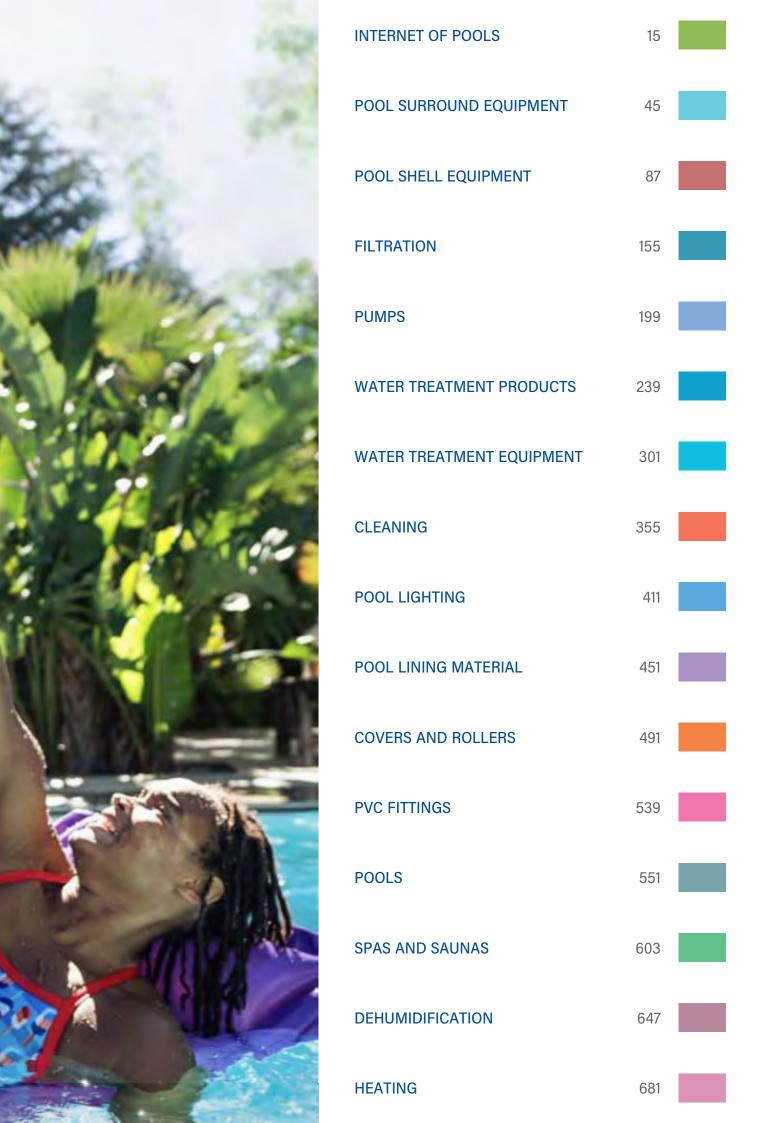
Finding your way around the catalogue













INTERNET OF POOLS





16	INTERNET OF POOLS &
	SOLUTIONS FOR USERS

SMART MAINTENANCE: 20 **BLUERIIOT CONNECTED POOL ASSISTANTS**

- Blue Check
- Blue Connect GO 25
- **Blue Connect Plus**
- SMART PRODUCTS: ZODIAC® **CONNECTED ROBOTIC CLEANERS**
- 28 SMART PRODUCTS: ZODIAC® **CONNECTED HEAT PUMPS**
- **SMART PRODUCTS: ZODIAC®** 30 & ASTRALPOOL® CONNECTED **SALT WATER CHLORINATORS**

IQBRIDGE RS 31

- 32 **SMART POOL: ZODIAC® CONNECTED CHLORINATORS INCLUDING POOL CONTROL**
- 34 **SMART POOL: ASTRALPOOL CONNECT & GO CONNECTED POWER CENTERS**

ASTRALPOOL CONNECT & GO PRODUCT RANGE

- 38 Basic
- **Basic Plus**
- Net'N'Clean 39
- **Complete White** 40
- 40 Complete RGB
- 41 Sub-assemblies
- 42 **Expansion modules**





blueriiot

Internet of Pools

«Internet of Pools» is not only about smart products and services, it's about enjoying a perfect pool experience, responsibly.







1. Peace of mind

• The «Internet of Pools» consists of connected products delivering more intelligence and autonomy to the pool so that users can free themselves from constraints.

 In addition, users can take control of their pool anytime and anywhere using the app linked to their product(s).

2. Efficiency & Sustainability

- Thanks to built-in connectivity & remote control using an app, the pool becomes smarter.
 - Connected products can act together
 to make it more efficient.
 - Users are free to let their pool adapt itself to the environment or to adjust settings remotely if they want to.











SMART MAINTENANCE

Connected pool assistants

SMART PRODUCTS

Supervises water quality & provides maintenance advices anytime, anywhere, for any type of pool

blueriiot

Blueriiot connected pool assistants:

- > Blue Check (smart test strips)
- > Blue Connect Go (smart pool assistant)
- > Blue Connect Plus (smart pool assistant)

Remote control of stand alone connected products





Heat pumps:

Z350iQ, PM40*, PX50*, HPO*

Salt water chlorinator: eXPERT* Variable speed pumps: E30iQ

ASTRALPOOL A

Heat pumps:

ProElyo Touch*, Evoline*

Salt water chlorinator:

Smart Next*

User app & Connectivity type







User app & Connectivity type











Enhanced pool experience



3. Added services

• Product connectivity allows to deliver in-app services such as advices for an easier pool maintenance or forecasts to better adjust pool settings.

• Product control features could also be extended when using the app for an enhanced user experience.

• Pool control can also be transferred to Pool Pros to allow maintenance contracting and optimize work load.







Connected products

SMART POOL

Total control of pool equipment

ZODIAC[®]

Smart chlorinators with

eXO iQ, Hydroxinator iQ

pool control:

Connected hubs

ASTRALPOOL 🔨

All "iQ" robotic cleaners. Variable speed pumps:

Heat pumps: Z400iQ, Z550iQ FloPro VS*

User app & Connectivity type



iAquaLink[®]







Poolstation





Power centers: Connect & Go

User apps & Connectivity type

Smart systems with

Elite Connect, Neolysis 2, **Control Connect**

pool control:





?AquaLink® One app, a smart pool ecosystem, the best pool experience



Your smart pool, anytime & anywhere

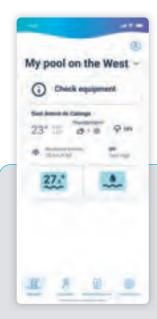
- Easily check, manage and maintain your pool with iAquaLink®+.
- Get personalized recommendations or simply enjoy knowing that your pool is ready, exactly as you like it.

Peace of mind

- Easy setup: guided step by step app onboarding process.
- Your pool always ready to bath. Be alerted in case any action is needed.
- In-app recommendations delivering more self-autonomy.
- Secure and safe app following the highest data privacy standards (GDPR) and security practices.

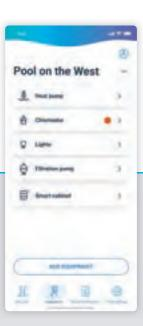
Evolving ecosystem

- Best in class app experience with dedicated screens for bathing, recommendations and settings.
- Benefit from new features and enhancements thanks to regular app updates.
- Over the air updates of the pool equipment to enjoy the latest improvements.



"My pool" dashboard

- Check at-a-glance the pool status to see if it is ready to bath.
- Weather forecast
- Main water parameters with color-coded icons
- Information messages if any action is needed.



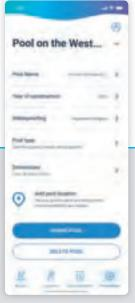
"Equipment" dashboard

- Access to all connected equipment in the pool and see if any action is required thanks to the colored dot.
- Easily add a new pool equipment and get guided by the smart app pairing process.



"Recommendations" menu

- Get recommendations for maximum autonomy.
- Assistance section to address an event, get direct access to product manuals or request for online assistance.



"Pool settings" menu

- All the information about the pool (name, type, location...)
- Easily share pool control with family and friends (via QR code, sms, email).



DID YOU KNOW?

> A new app for a smart pool

Most of our new connected products are directly using the new iAquaLink®+ app.

> A new ecosystem that will expand over time

New connected solutions to come will use the iAquaLink®+ app to create a complete pool ecosystem with maximum flexibility and best pool experience.



ÎAquaLink®: The comprehensive solutions

iAquaLink®+ is an easy & evolutive app for the newer Fluidra connected solutions that makes the pool become smarter.

Whether it simply manages one or several connected product(s), the pool owner will always enjoy a perfect pool experience.



I want a connected heating solution

Which products?

AstralPool ProElyo Touch* & Evoline* heat pumps Zodiac Z350iQ, PM40*, PX50* & HPO* heat pumps

Dedicated dashboard

- · Water temperature reading and heating (or cooling) setpoint
- · Heat pump heating mode selection
- "Info" menu to see all operational data for easy diagnosis

Get notifications if any action is required



I want a connected water treatment solution

Which products?

AstralPool Smart Next* salt water chlorinators

Zodiac eXPERT* salt water chlorinators

Dedicated dashboard

- Chlorination output and mode (normal, boost or pool cover closed)
- pH & ORP values and setpoints with colored indication (depending on model)
- · Salinity and water temperature reading
- "Info" menu to see all operational data for easy diagnosis

Get notifications if any action is required

I want a comprehensive connected solution

Get both heating and water treatment in the same app with the same user experience

- · "My pool" dashboard
 - ✓ local weather information & forecast

 - ✓ water treatment status using a colored tile
 - dedicated area for information messages if any action is required
- "Equipment" dashboard to access the list of all connected equipment
- · At-a-glance monitoring thanks to colored dot(s) if any action is required
- · "Assistance" menu to get online help or download manuals
- · Share the pool access with family or friends (QR code, sms, email)





DID YOU KNOW?

Look for the iAquaLink®+ control & iAquaLink®+ compatible pictograms in the catalog to identify our new connected solutions using the iAquaLink®+ app.



Blueriiot Pool & Spa Assistant digitalises swimming pools and spas

Blueriiot Pool & Spa Assistant is an application that helps the user to maintain and enjoy his swimming pool or his spa, thanks to the integration of connected products and smart home services.

Blueriiot Pool & Spa Assistant gives the user the chance to enjoy his pool with peace of mind.

In one single App, the user benefits from several features:

- Access to pool data, water quality, and weather at the pool in real time.
- Easy configuration and maintenance of Blueriiot connected products.
- Tailor-made recommandations to obtain a crystal clear water. The right dosis of the right product, at the right time.
- Smart pool integration for infinite possibilities.

Blueriiot Pool & Spa Assistant compatibility & features





Chemicals compatibility

The users can choose to use Blueriiot Pool & Spa Assistant with a specific product line. He will benefit from precise and adapted advices to this range of products.



Voice assistant compatibility

Blueriiot Pool & Spa Assistant is compatible with the Amazon Alexa and Google Assistant voice assistants.



blueriiot

Blue Connect, the smart pool analyser

SMART MAINTENANCE

Connected pool assistants

Blue Connect is a smart device that analyses the quality of the water automatically. Combines with the free app Blueriiot Pool & Spa Assistant, it informs the user how to balance out the pool in easy, straight forward steps!

The device is equipped with an innovative sensor that measures the main parameters to keep a crystal clear water: pH, water temperature, ORP (disinfectant level) and conductivity.



ALWAYS CONNECTED

BLUE CONNECT IS ALWAYS CONNECTED THANKS TO DIFFERENT TECHNOLOGIES:



BLUE CONNECT PROVIDES UP
TO 20 AUTOMATIC REMOTE MEASUREMENTS PER
DAY THANKS TO SIGFOX'S
NETWORK DEDICATED TO
CONNECTED DEVICES



BLUETOOTH

BLUE CONNECT USER CAN TAKE AN INSTANT MEASURE DIRECTLY WITH BLUETOOTH.



WI-I

BLUE CONNECT WORKS WITH THE WI-FI NETWORK THANKS TO EXTENDER

PLUG & PLAY BLUE CONNECT WORKS WITH ALL TYPES OF POOLS AND ITS INSTALLATION TAKES LESS THAN 2 MIN



DOWNLOAD THE APP BLUERIIOT



ACTIVATE BLUE CONNECT



INSTALL IN THE WATER OR IN THE TECHNICAL ROOM (FIT 50)



ENJOY

Blue Check, the "smart" test strip

SMART MAINTENANCE

Connected pool assistants

Blue Check is a set of 50 test strips to use with the free application Blueriiot Pool & Spa Assistant that analyses the quality of the water by taking measurements manually. The app gives customised advices to maintain the pool. A simple solution to keep the water clean with peace of mind.



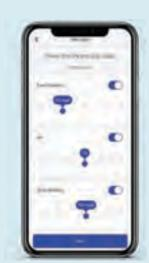


Blue Check is a complementary solution of Blue Connect, the smart pool analyser (see page 22). Thanks to Blue Check, you can ensure that the pool water is in balance by verifying other parameters such as the alkalinity, the hardness and the cyanuric acid. More info p. 254.

EASY TO USE

MAKE THE TEST AND ENTER THE STRIP'S VALUES IN THE APP BLUERIIOT POOL & SPA ASSISTANT

1




ACCESS THE POOL STATUS

2



RECEIVE CUSTOM RECIPE ON WHICH CHEMICALS TO USE IN WHICH QUANTITY

3



blueriiot

Viirtual Pool Care platform

SMART MAINTENANCE

Connected pool assistants

Web platform dedicated to pool & spa professionals

www.virtualpoolcare.io is a web platform designed specifically for the pool and spa industry. It offers you the tools you need to organize your business, promote your products, services & shops towards Blueriiot users. Viirtual Pool Care is available for computers, tablets or phones.

POOLS

MONITOR YOUR POOL & SPA PARK REMOTELY ON THE PLATFORM *VIIRTUAL POOL CARE*

- ALL YOUR CONNECTED POOLS AT FIRST GLANCE.
- FOLLOW LIVE THE ANALYSES OF YOUR CLIENTS' BLUE CONNECT.
- PERFORM ACCURATE AND PROFESSIONAL DIAGNOSIS.
- AVOID UNNECESSARY TRAVELS.
- ANTICIPATE AND ADVISE YOUR CLIENTS ON POSSIBLE PREVENTIVE ACTIONS.



EASY TO USE



CREATE A TOTALLY FREE ACCOUNT ON WWW.VIRTUALPOOLCARE.IO



SEND A SHARING REQUEST TO YOUR CUSTOMER USING THE KEY OF THE BLUE CONNECT TO ASK HIS PERMISSION TO SHARE THE BLUE CONNECT'S DATA



AS SOON AS HE ACCEPTS, YOU HAVE ACCESS TO HIS POOL'S DATA. YOU CAN MONITOR AS MANY AS POOLS OR SPAS AS YOU WANT.

CHEMICAL PACK

BLUERIIOT POOL & SPA ASSISTANT PROMOTES FLUIDRA AND PARTNERS CHEMICAL BRANDS

- INCREASE CUSTOMERS LOYALTY TO THE PRODUCTS YOU SALE.
- INCREASE CUSTOMERS CONFIDENCE WITH TAILOR MADE CHEMICAL RECOMMENDATIONS.
- SUPPORT CUSTOMERS RETENTION.





VENDOR LOCATOR

LIST YOUR SHOP(S)* IN THE APP BLUERIIOT POOL & SPA ASSISTANT

- PROMOTE YOUR SHOP VERY EASILY TO A VERY TARGETED AUDIENCE.
- GENERATE NEW LEADS GEOGRAPHICALLY.
- YOUR SHOP LISTED AS THE FAVORITE SHOP AND FIRST IN THE LIST.
- * ASK YOU FLUIDRA'S SALES REPRESENTATIVE FOR MORE INFORMATION

Blueriiot water testers

SMART MAINTENANCE

Connected pool assistants

Blue Connect Range - Selection guide

Blue Connect is available in different packs with different functionalities to meet different needs.

	Blue Check	Blue Connect GO	Blue Connect Plus
	MAN STATE OF THE S		
PRODUCT CHARACTERISTICS			
Water tester method	Test strips	Smart water analyzer (white color)	Smart water analyzer (blue color)
Analysis method	5-in-1 strips: free chlorine or bromine, pH, total alkalinity, cya- nuric acid and total hardness	3-in-1 sensor: water temperature, pH, ORP/Redox	4-in-1 sensor: water temperature, pH, ORP/Redox, conductivity
Type of pool	Pools and spas	Pools and spas	Pools and spas
Disinfection method	Chlorine, Bromine, Salt	Chlorine, Bromine	Chlorine, Bromine, Salt
ACCESSORIES AND SERVICE			
Fit 50	-	Compatible	Included in the pack
Extender	-	Compatible	Compatible
/iirtual Pool Care (Pools acces)	-	-	Included in the pack
CONNECTIVITY			
Bluetooth measurement via the app	-	✓	✓
Remote analysis with Wi-Fi network		Upon request (thanks to the Extender accessory)	Automatically (thanks to the Extender accessory)
Jp to 20 measurements taken automatically and remotely with Sigfox		Subscription required	Included for life
BLUERIIOT POOL & SPA ASSISTANT AP	P		
Practical guide with chemical advice	✓	✓	✓
Chemical pack of your choice	✓	✓	✓
/alue table	✓	✓	✓
Blueriiot Premium	-	Subscription required	Included for life



Zodiac® connected robotic cleaners

2 connected ranges using iAquaLink® app to suit everyone's needs

SMART PRODUCTS

Connected products

VOYAGERTM

Full on agility

- + Cyclonic performance
- + Integrated agility
- + Ease of use

For all types of pools, up to 12 x 6 m

Comparison table: added value of connectivity

ÎAquaLink*

/		RE 4400 iQ	RE 4600 iQ	RE 4700 iQ
-	/			
DESCRIPTI	ION	Robot with tracks, 2 cleaning cycles, basic app control features	Robot with tracks, 2 cleaning cycles, advanced app control features	Robot with tracks, 2 cleaning cycles, advanced app control features
USER APP			iAquaLink®	
CONNECTI	VITY METHODS	Bluetoot Wi-Fi (connection to	th (easy pairing with smartphone at homeowner router for remote acces	first use) s anytime, anywhere)
щ.	Over-the-air updates to benefit from updates and enhancements	~	~	~
EXCLUSIVE BENEFITS OF CONNECTIVITY & APP USE	Secure app following the highest data privacy standards (GDPR compliant)	~	~	~
VE BE IECTIV	In-app user assistance	~	✓	~
EXCLUSIVE BENEFITS OF CONNECTIVITY & A	1-year extra warranty if robot is paired to iAquaLink® app	2 + 1 year*	2 + 1 year*	2 + 1 year*
ES	"At-a-glance" robot status	~	✓	~
EATUR	Remote control mode		~	~
PP FI	Lift system		✓	✓
IN-A	7-day timer			
EXCLUSIVE IN-APP FEATURES	Spot cleaning mode			
EXCL	Water temperature display			

 $^{^*}$ 2 years + 1 additional year if the robot is paired with the iAquaLink $^{\circ}$ application - see conditions in the warranty guide

^{**3} years + 1 additional year if the robot is paired with the iAquaLink® application - see conditions in the warranty guide



$\textbf{ALPHA} \ \textbf{iQ}^{\text{\tiny TM}}$

Ultra-efficiency combined with intelligence

- + Personalised cleaning
- + Effective suction
- + Easy to use
- + Intuitive controls

For all types of pools, up to 20 x 10 m

Comparison table: added value of connectivity



RA 6300 iQ	RA 6500 iQ	RA 6700 iQ	RA 6800 iQ	RA 6900 iQ
All-wheel-drive robot, powerful suction, 2 cleaning cycles, standard app control features	All-wheel-drive robot, powerful suction, fully adjustable cleaning cycles, advanced app control features	All-wheel-drive robot, powerful suction, fully adjustable cleaning cycles, premium app control features	All-wheel-drive robot, powerful suction with dual filtration, fully adjustable cleaning cycles, premium app control features	All-wheel-drive robot, powerful suction with dual filtration for larger pools, fully adjustable cleaning cycles, premium app control features
		iAquaLink [®]		
	Bluetooth (Wi-Fi (connection to ho	easy pairing with smartphone meowner router for remote acc	at first use) cess anytime, anywhere)	
•	~	•	✓	~
~	~	~	~	~
~	~	~	~	~
3 + 1 year**	3 + 1 year**	3 + 1 year**	3 + 1 year**	3 + 1 year**
~	~	~	~	~
~	~	~	✓	~
✓	✓	✓	✓	✓
	✓	~	~	✓
		~	~	~
		✓	~	~



Zodiac® connected heat pumps

6 connected ranges using iAquaLink® or iAquaLink®+ app to suit everyone's need

SMART PRODUCTS

Connected products

Z550iQ

The eco-silent choice

- + Full inverter technology: silent and economical
- + Fits easily into small paces
- + Embedded connectivity

For indoor & outdoor pools

Z400iQ

Elegant and discreet

- + Unique design
- + Quiet and discreet
- + Built-in Wi-Fi

For indoor & outdoor pools

Z350iQ

Ultra-compact integration

- + Fully discrete
- + Guaranteed efficiency
- + Embedded connectivity

For indoor & outdoor pools

Comparison table: added value of connectivity

ÎAquaLink*

AquaLink®

Z350iQ



Z550iQ





1				
DESCRIPTION		Vertical blowing heat pump, full inverter technology with 3 operating modes (Ecosilence, Smart, Boost) with embedded connectivity and app control features	Vertical blowing heat pump, elegant and discreet, with Silence mode and embedded connectivity and app control features	The ingenious Zodiac® vertical blowing heat pump that fits perfectly into small spaces with embedded connectivity and app control features
USER APP		iAquaLink®		iAquaLink®+
CONNECTIVITY METHODS		Embedded Bluetooth (easy pairing with smartphone at first use) Wi-Fi (connection to homeowner router for remote access anytime, anywhere)	Embedded Wi-Fi (pairing with smartphone at first use and connection to homeowner router for remote access anytime, anywhere)	Embedded Bluetooth (easy pairing with smartphone at first use) Wi-Fi (connection to homeowner router for remote access anytime, anywhere)
rs of	Over-the-air updates to benefit from updates and enhancements	~	~	~
EXCLUSIVE BENEFITS CONNECTIVITY & APP USE	Secure app following the highest data privacy standards (GDPR compliant)	~	~	~
EXCLUS CO 8	In-app user assistance	~	✓	✓
URES	"At-a-glance" heat pump status	~	~	~
FEAT	Mode Management	Boost/Smart/Ecosilence	Standard/Silence	Boost/Smart/Ecosilence
EXCLUSIVE IN-APP FEATURES	Air & water temperature display	•	~	~
LUSIVE	Heating priority management	~	~	~
EXC	Heating/Cooling mode management	~	•	~
WARRAN [*]	ТҮ	3 years	3 years	3 years



AstralPool® connected heat pumps

2 connected ranges using iAquaLink®+ app to suit everyone's need

PX50

HPO

PM40

ProElyo Evoline

Full inverter technology

- + Full inverter technology: silent and economical
- + Intelligent heating regulation with power mode selection
- + Wide range of powers

For indoor & outdoor pools

PX50

Full inverter technology

- + Full inverter technology: silent and economical
- + Intelligent heating regulation with power mode selection
- + Wide range of powers

For indoor & outdoor pools

PM40

The reversible and silent on-off solution

- + Reversible operation down to -8°C outdoor air temperature
- + 2-speed ventilation with automatic silent model
- + Wide range of powers For indoor & outdoor pools

HP₀

Horizontal Full Inverter heat pump

- + Full inverter technology: silent and energy saving
- + 8 power levels from 8.5 kW to 35 kW (28°C Air / 28°C Water)
- + 20°C lowest outdoor air working temperature

For indoor & outdoor pools

ProElyo Touch

Horizontal reversible heat pump

- + 8 power levels from 4.7 kW to 30.9 kW (28°C Air / 28°C Water)
- + Smooth and quiet performance down to 0°C outdoor air temperature
- + Automatic Heating and **Cooling regulation**

For indoor & outdoor pools

Comparison table: added value of connectivity

AquaLink®

Evoline

0	0	0
Horizontal full Inverter solution with connectivity in option	Reversible and silent On/Off solution with connectivity in option	Horizontal full Inverter solution with connectivity in option
	iAquaLink®+ (in option)	
Bluetooth (Wi-F	optional iQBridge RS Wi-Fi ga plugged to the heat pump. easy pairing with smartphone i (connection to homeowner re emote access anytime, anywh	at first use)
~	~	~
~	~	~
~	~	~
~	✓	✓
Boost/Smart/Ecosilence	_	Boost/Smart/Ecosilence
~	~	✓
~	~	~
~	~	✓
3 years	3 years	3 years

9 ¹	0_			
Horizontal full Inverter solution with connectivity in option	Reversible and silent On/Off solution with connectivity in option			
iAquaLink®-	+ (in option)			
Use of optional iQBridge RS WiFi gateway plugged to the heat pump. Bluetooth (easy pairing with smartphone at first use) Wi-Fi (connection to homeowner router for remote access anytime, anywhere)				
_	-			
~	~			
~	~			
~	~			
Boost/Smart/Ecosilence	_			
~	~			
✓	~			
✓	~			
2 years	2 years			





Zodiac® & AstralPool® connected salt water chlorinators

2 connected ranges using iAquaLink®+ app to suit everyone's need

SMART PRODUCTS

Connected products

eXPERT

Versatile salt water treatment

- + Ease of use
- + Maximum versatility
- + Autonomous water quality management

For all types of pools Exists with built-in pH or pH/ORP regulations

Smart Next

Ask more of your salt water chlorinator

- + Salt water chlorination for all
- + Easy as can be
- + Water balance control

For all types of pools Exists with built-in pH or pH/ORP regulations

Comparison table: added value of connectivity





DESCRIPTION

WARRANTY

eXPERT



Smart salt water chlorinator with large & intuitive touch user interface.

Available in standard version or with built-in pH or pH & ORP regulation(s) using high quality glass sensors.

Maximum safety with included flow switch.

Smart Next



Smart salt water chlorinator with large & intuitive touch user interface. Available in standard version or with built-in pH or pH & ORP regulation(s).

USER APP iAquaLink®+ (in option) Use of optional iQBridge RS WiFi gateway plugged to the chlorinator. **CONNECTIVITY METHODS** Bluetooth (easy pairing wit Wi-Fi (connection to homeowner router Over-the-air updates to benefit from updates CONNECTIVITY & APP USE and enhancements Secure app following the highest data privacy standards (GDPR compliant) In-app user assistance "At-a-glance" pool status with color coded water balance & temperature info **EXCLUSIVE IN-APP** Chlorination modes & setpoints management Smartphone notifications & in-app warning messages User advice for better pool experience Device info for easy remote diagnosis

ateway plugged to the chlorinator. In smartphone at first use) for remote access anytime, anywhere)
~
✓
*
~
~
✓
~
~

2 years

2 years unconditional





iQBridge RS





- + Your smart pool in the palm of your hand
- + Plug, Scan & Play connectivity

DESCRIPTION

- Anytime & anywhere app management for compatible Fluidra heat pumps & salt water chlorinators.
- Wi-Fi gateway enabling remote control using the iAquaLink®+ app.
- Plug & play thanks to its watertight connector that simply plugs into the corresponding one already present on the product.
- Can be either sticked on the device or fixed on the wall.
- Intuitive app pairing and setup. Manage your heating or water treatment remotely in less than 1 minute.
- Look for the "iAquaLink®+ compatible" pictogram in catalog pages to identify products that can become connected using iQBridge RS Wi-Fi gateway.

ACCESSORIES INCLUDED IN THE PACK

- * Wall fixing kit
- * Outdoor double-sided tape to stick it onto heat pump casing











iQBridge RS TO BE USED WITH				
	ASTRAL POOL A	ZODIAC °		
Heat pumps	ProElyo Touch, Evoline	PX50, PM40, HPO		
Salt water chlorinators	Smart Next, Smart Next pH, Smart Next pH/Rx	eXPERT, eXPERT pH, eXPERT pH/ORP		

Model	iQBridge RS
ode	WA000068
ower supply	From the connected product (dedicated watertight plug)
ble length	1 m
p pairing	Bluetooth
Fi connectivity	Wi-Fi 2.4 GHz ⁽¹⁾
Fi range	Can be installed up to 90 m from homeowner router (2)
p control	Free iAquaLink®+ app for Android™ and Apple® smartphones
ection rating	IPX5

(1): A Wi-Fi band selection in router's settings menu may be needed depending on situation.

(2): Max range without obstacles (partitions, walls, ironwork...). Use of a Wi-Fi range extender or a powerline Wi-Fi hotspot may be required in some cases.

WEIGHT & DIMENSIONS	
Weight	0,2 kg
Size	width x height x depth = 10 x 10 x 3 cm



DID YOU KNOW?

How to recognize compatible products?

Look for the "iAquaLink®+ compatible" label on the heat pump or salt water chlorinator carton boxes.



Zodiac® connected chlorinators including pool control

3 connected ranges using iAquaLink™ app to suit everyone's needs

SMART POOL Connected hubs

A unique connected interface for water treatment and pool control

In addition to its primary water treatment role (automatic disinfection & water balance management), eXO® iQ connected chlorinators can manage most pool equipment for maximum peace of mind:

- + Filter pump (with advanced control when used with Zodiac® FloPro VS variable speed pump)
- + Lighting (with LED color selection when used with Zodiac® NL LED nicheless lights)
- + Heating (compatible with most heaters on the market)





Did you know?

Look for «iAquaLink compatible» icon in the catalog to identify products that can be controlled by Zodiac® eXO iQ connected chlorinators in a smart bilateral way (more than simply on/off & scheduling control).



Zodiac® connected chlorinators including pool control

3 connected ranges using iAquaLink™ app to suit everyone's needs

SMART POOL Connected hubs

eXO® iQ & eXO® iQ LS Hydroxinator® iQ

Water & Pool control with a dose of serenity

- + All-in-one control
- + Peace of mind
- + Built-in Wi-Fi

For all types of pools
Exists in low salt version

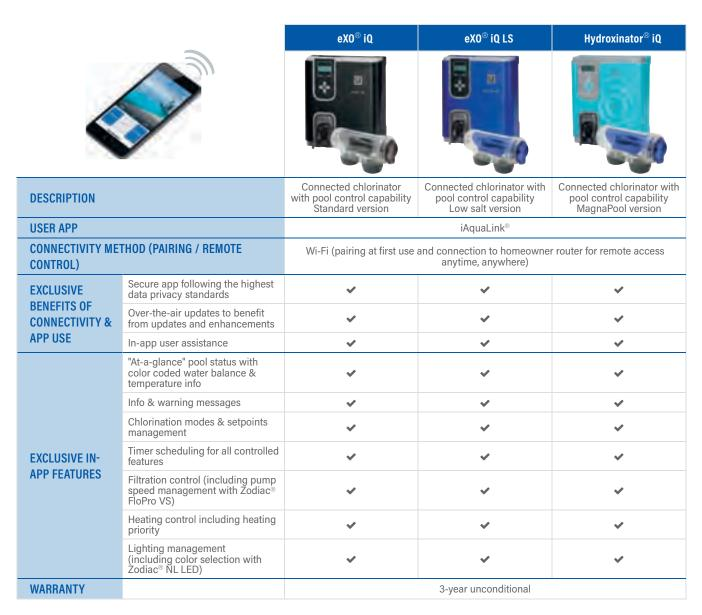
The exclusive magnesium-based chlorinator solution

- + Gentle water for skin and eyes
- + A pure crystal clear swimming pool
- + Environmentally-friendly water treatment

For all types of pools For use with MagnaPool® minerals

Comparison table: added value of connectivity









CONNECT & GO

SMART POOL Connected hubs

The most comprehensive connected pool solution

- Pre-wired power center cabinets for easy installation
 - 1 professional app for easy configuration















Fluidra Connect: Pool Professional benefits









Fluidra Connect: Consumer benefits

NN consumer APP







Differenciation with Connected Pools.

• Better offer and service for the End User.



Fast & Easy installation.

- Drastically reduces the installation time thanks to pre-wired power center cabinets
- Easy on-site configuration using NN PRO app.



Savings.

- Cut back cost on better time and resource management.
- Can save unnecessary trips, petrol costs, toll fees, etc.



Remote maintenance.

- Piece of mind for Maintenance Professionals.
- Preventing and solving problems remotely using Fluidra Connect professional dashboards to see all pools at a glance.



Peace of mind.

- Dedicated user app for a pool always ready to use in the top conditions.
- Healthy water for you and your family.



Savings.

 A connected pool helps to save water, energy and use less chemical products.



Easy control.

 Access and control your pool 24/7 from anywhere, at any time, using the NN app.

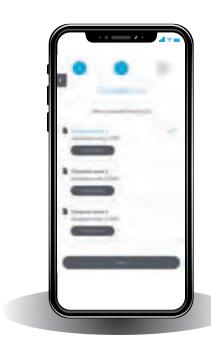




Maximum convenience & easy installation



Once Connect & Go power center cabinet is installed and pool equipment wired to it, simply follow 4 easy steps:



- Download the NN PRO app and create your professional user account.
- **NN** PRO
- Scan Connect Box QR code to register the Connect & Go power center cabinet.
- Scan power center cabinet barcode to get the predefined pool configuration template.
- Launch NN compatible products auto detection using the app to get the pool dashboard.



- Configuration is complete within a very short time
- Pool owner will also be able to access his pool using the NN consumer app



Did you know?

Access your connected pool park using either the NN Pro App or the dedicated website using your pool pro account: https://portal.fluidraconnect.com.





CONNECT & GO

SMART POOL Connected hubs

Installation Diagram



Ethernet or powerline connection







CONNECT & GO POWER CENTER CABINET



Smart control of "NN Thing" compatible products (in addition to standard control: bilateral communication, advanced status and messages, operational mode selection...)







Did you know?

Fluidra provides more than 100 products able to offer a smart control and exchange with Connect & Go pool automation.

Simply look for the "NN Thing" icon in the product pages.

Standard control of any standard product (on / off / scheduling / status)

 $^{^{\}ast}$ 1 GPIO is installed inside Connect & Go power center cabinets. Additional GPIO can be purchased separately to control more equipment. See code 66671 on page 41.



SMART POOL Connected hubs

Range map





		PRE-DEFINED TEMPLATES					
CONNECT & GO VERSION	Fluidra code	1 pump (+ on/off button)	2 pumps (+ on/off buttons)	White light (+ on/off button)	LumiPlus RGB color light	Light Transformer included	Extra device (+ on/off button for standard chlorinator, booster pump, etc)
BASIC	70874(C) / 70875(D)	~		~			
BASIC PLUS	70554(C) / 70555(D)	~		~			~
NET'N'CLEAN	70556(C) / 70557(D)		~				~
COMPLETE WHITE	70697(C) / 70698(D)		~	~		~	~
COMPLETE RGB	70699(C) / 70700(D)		~		~	~	~



CONNECT & GO POWER CENTER CABINETS



THE FUTURE

IS HERE

Convenience & easy installation

- + A range of Connect & Go power center cabinets is offered to suit most residential pools configurations.
- + Connect & Go power center cabinets contain all electrical protections and switches to manage pool equipment. Everything is pre-wired to ease installation process so it is the perfect solution for new pools, while also being adapted to retrofit situation (simply replace the whole filtration cabinet with Connect & Go).
- + Once installed, simply follow 4 easy steps:
- 1. Download the NN PRO app and create your professional user account.
- 2. Scan Connect Box QR code to register the Connect & Go power center cabinet.
- 3. Scan power center cabinet barcode to get the predefined pool configuration template.
- **4.** Launch NN compatible products auto detection using the app to get the pool dashboard.

Туре	Intensity range	Power Range 1-phase 230V
С	4A - 6.3A	3/4 HP - 1 HP
D	6A - 10A	1.5 HP



Did you know?

Fluidra provices more than 100 products able to offer a smart control and exchange with Connect & Go pool automation.

Simply look for the "NN Thing" icon in the product pages.



Basic



DESCRIPTION

Control and power devices for a single-phase pump and control devices for lighting.

- IP-65 protection rating. Two transparent lids with lock and key.
- Products compatible with 220/240 V single-phase (P+N+T) 50 Hz/60Hz input.
- Internet connection required.
- Manual (selector) or automatic lighting control and pump.
- Includes Connect Box and 1 GPIO wiring.
- Enables optional temperature sensor connection (code 69682) with no need for accessories.
- Possibility of connecting a levels box.
- External transformer needed for lighting.
- Expansion modules can be connected for white, RGB and GPIO lighting.







Check out the expansion modules and accessories available for Connect & Go cabinets.

	Code	Standard Pack	Standard weight in kg	Standard volume in m³
Basic C	70874	1	6.00	0.028
Basic D	70875	1	6.00	0.028

Basic Plus





DESCRIPTION

Control and power devices for a single-phase pump plus a control device for lighting.

- IP-65 protection rating. Two transparent lids with lock and key.
- Products compatible with 220/240 V single-phase (P+N+T) 50 Hz/60Hz input.
- Internet connection required.
- Manual (selector) or automatic control for lighting, pump and auxiliary devices.
- Includes Connect Box and 1 GPIO wiring.
- Enables optional temperature sensor connection (code 69682) with no need for accessories.
- Possibility of connecting a levels box.
- External transformer needed for lighting.
- Expansion modules can be connected for white, RGB and GPIO lighting.







Check out the expansion modules and accessories available for Connect & Go cabinets.

	Code	Standard Pack	Standard weight in kg	Standard volume in m³
Basic Plus C	70554	1	6.00	0.028
Basic Plus D	70555	1	6.00	0.028



Net'N'Clean



DESCRIPTION

Control and power devices for a single-phase pump plus a control another device.

- IP-65 protection rating. Two transparent lids with lock and key.
- Products compatible with 220/240 V single-phase (P+N+T) 50 Hz/60Hz input.
- Internet connection required.
- Manual (selector) or automatic control for pump, an auxiliary pump and an auxiliary device.
- Includes Connect Box and 1 GPIO wiring.
- Enables optional temperature sensor connection (code 69682) with no need for accessories.
- Possibility of connecting a levels box.
- External transformer needed for lighting.
- Expansion modules can be connected for white, RGB and GPIO lighting.







Check out the expansion modules and accessories available for Connect & Go cabinets.

	Code	Standard Pack	Standard weight in kg	Standard volume in m³
Net'N'Clean C	70556	1	6.00	0.028
Net'N'Clean D	70557	1	6.00	0.028







CONNECT & GO POWER CENTER CABINETS





Control and power devices for two single-phase pump plus a control and power for white lighting.

- IP-65 protection rating. Three transparent lids with lock and key.
- Products compatible with 220/240 V single-phase (P+N+T) 50 Hz/60Hz input.
- Internet connection required.
- · Manual (selector) or automatic control for pump, an auxiliary pump, an auxiliary device and lighting.
- Includes Connect Box and 1 GPIO wiring.
- Enables optional temperature sensor connection (code 69682) with no need for accessories.
- · Possibility of connecting a levels box.
- · A 100 VA transformer is included for lighting.
- Expansion modules can be connected for RGB and GPIO lighting.

	Code	Standard Pack	Standard weight in kg	Standard volume in m³
Complete White C	70697	1	10.0	0.043
Complete White D	70698	1	10.0	0.043







Check out the expansion modules and accessories available for Connect & Go cabinets.







Control and power devices for two single-phase pump plus a control and power for RGB lighting.

- IP-65 protection rating. Three transparent lids with lock and key.
- Products compatible with 220/240 V single-phase (P+N+T) 50 Hz/60Hz input.
- Internet connection required.

DESCRIPTION

- Manual (selector) or automatic control for pump, an auxiliary pump and an auxiliary device.
- Includes Connect Box and 1 GPIO wiring.
- Enables optional temperature sensor connection (code 69682) with no need for accessories.
- · Possibility of connecting a levels box.
- A 100 VA transformer is included for lighting.
- Expansion modules can be connected for white and GPIO lighting.

	Code	Standard Pack	Standard weight in kg	Standard volume in m³
Complete RGB C	70699	1	10.0	0.043
Complete RGB D	70700	1	10.0	0.043







Check out the expansion modules and accessories available for Connect & Go cabinets.

CONNECT & GO ACCESSORIES



- + While providing a convenient and easy to install solution with Connect & Go pre-wired power center cabinets, it is possible to create tailor-made Fluidra Connect automation for custom applications.
- + It can be either Fluidra Connect main components to create a custom installation or expansion modules to add features to a Connect & Go power center cabinet.

Custom installation

THE FUTURE IS HERE

- + The following components are needed as a baseline (to be integrated in a specific power center cabinet not provided):
 - Connect Box which is the "brain" of Fluidra Connect automation.
 - One or several GPIO control device(s) that will manage pool equipment.

Expansion modules (see next page)

- + 6 expansion modules are offered to bring additional features to Connect & Go power center cabinets:
 - 3 modules to add 2 filter pumps control (available for 1, 2 & 3 HP pumps).
 - 2 modules to add lighting management (available in white or RGB color with 100 VA transformer).
 - 1 module to get an additional GPIO for pool equipmeent management.



Connect Box



DESCRIPTION

Connect Box is the brain behind a Fluidra Connect pool installation. Fluidra Connect does not work without Connect Box, which must have an Ethernet cable connection (from a home router, Powerline adapters, etc.).



	Code	Standard Pack	Standard weight in kg	Standard volume in m³
Connect Box	76172	1	0.42	0.0010



GPIO



DESCRIPTION

Control device with 4 digital inputs and 4 digital outputs.

Using the GPIO, incompatible products, such as a white spotlight or filtration pump, can be switched on or off and their timers set.

It also displays the status of some devices, such as a pool cover.



When the products to be controlled are not "NN Things", they can be managed using a GPIO device.

	Code	Standard Pack	Standard weight in kg	Standard volume in m³
GPI0	62368	1	0.18	0.0003



CONNECT & GO EXPANSION MODULES

Expansion modules

2 auxiliary pumps





DESCRIPTION

Those expansion modules allow to add ON-OFF-AUTO control of 2 additional pumps.

Available in 3 versions for 1, 2 or 3 HP pumps (single phase).

	Code	Standard Pack	Standard weight in kg	Standard volume in m³
Expansion module - 2 pumps 1 HP	72731	1	3.00	0.028
Expansion module - 2 pumps 2 HP	72732	1	3.00	0.028
Expansion module - 2 pumps 3 HP	72733	1	3.00	0.028







Expansion modules

White & RGB lighting







DESCRIPTION

Those expansion modules allow to add Lighting supply and control.

Provided with a 100 VA transformer.

Available in 2 versions: white light and RGB color light (NN compatible)

1	FLUIDRA
CONNE	ECT
INTERNET OF POOLS	

	Code	Standard Pack	Standard weight in kg	Standard volume in m³
Expansion module - white light	70695	1	1.50	0.009
Expansion module - RGB color light	70696	1	1.50	0.009



Expansion module - GPIO

ASTRALPOOL 🖍

DESCRIPTION

This expansion module allows to add a GPIO device that brings 4 digital inputs and 4 digital outputs in addition to existing GPIO in Connect & Go cabinets.

Any standard product can be managed with ON, OFF and schedule controls or device status (such as pool cover for example).

	Code	Standard Pack	Standard weight in kg	Standard volume in m³
Expansion module - GPIO	70770	1	3.00	0.020





POOL SURROUND EQUIPMENT







				Zonic
-	46	POOL ACCESS	61	SHOWERS
	46	Elegance ladders	61	Iguazu showers
	46	Komfi ladders	62	Pluvium showers
	47	Wall model ladders	63	Niagara showers
	48	Standard model ladders	66	Chrome showers
	49	Mixed model ladders	68	Angel showers
	50	Asymmetrical and easy access ladders	71 72	Showers with timers Accessories
	52	Corrosion resistant model ladders	73	Shower trays
	53 55	Exit grab rails and lower end Accessories, anchoring fixtures and grips	74	ORNAMENTAL WATER FEATURES CANNONS AND WATERFALLS
	57	DIVING BOARDS AND TRAMPOLINES	79	GRILLES FOR OVERFLOW
	58	PLATFORMS	86	Zodiac® PowerFall
	59	SLIDES		
	60	ASTRALPOOL BIKE		

POOL ACCESS

Elegance ladders

Elegance ladders



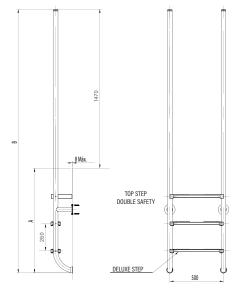


DESCRIPTION

These sleek, stylish ladders with handrails have been designed to make it easy to get into a pool. Made of AISI 316L stainless steel with two anchoring points, the first step is double the standard size in a non-slip material for the greater safety and convenience of swimmers. Comes with 3 or 4 steps. To connect ground earth cable use Equipotential Anchor items 73318 or 73319.

	Code	Standard Pack	Standard weight in kg	Standard volume in m³
Elegance ladders				
2 steps + 1 safety step	45782	1	14	0.089
3 steps + 1 safety step	45783	1	15	0.089

TECHNICAL FEATURES					
Reference	Steps	Α	В		
45782	2 + 1 safety	960	2430		
45783	3 + 1 safety	1220	2690		







POOL ACCESS

Komfi ladders

Komfi ladders





DESCRIPTION

Standard Ladder grey step

Ladder with handrails manufactured in Ø43 and polished AISI-316L stainless steel tube.

Polypropylene steps. Its plastic steps ensure a comfortable tread when the user steps on. It also avoids the possibility of slipping.

Material: Stainless Steel AISI 316L polished handrail + polypropylene steps


Dimensions: based on Standard ladders for Residential use.



	Code	Standard Pack	Standard weight in kg	Standard volume in m³
2 steps	73147	1	9.8	0.066
3 steps	73148	1	13	0.076
4 steps	73149	1	14	0.086
5 steps	73150	1	15	0.097

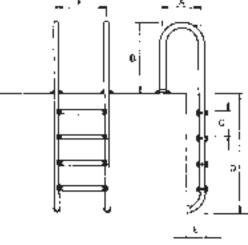
1002700200

Wall model ladders



- Stainless steel Ø 43 mm pipe handrail.
- Stainless steel steps.
- Special non-slip design ensures safety.
- Supplied with anchoring fixtures for connection to an equipotential outlet.
- Trimmed faceplate.

TECHN	ICAL FE	ATURE	S			
Steps	Α	В	С	D	E	F
2	318	620	260	700	148	500
3	318	620	260	960	148	500
4	318	620	260	1220	148	500
5	318	620	260	1480	148	500





Wall model ladder

with Luxe model steps





DESCRIPTION

Rails & steps in AISI-316L.

	Code	Standard Pack	Standard weight in kg	Standard volume in m³	
2 steps ladder	05480	1	9.0	0.05	
3 steps ladder	05481	1	10.5	0.06	
4 steps ladder	05482	1	12.4	0.06	
5 steps ladder	05483	1	13.7	0.07	



Wall model ladder

with Standard model steps



DESCRIPTION

Rails & steps in AISI-304L.

	Code	Standard Pack	Standard weight in kg	Standard volume in m³
2 steps ladder	05492	1	9.0	0.05
3 steps ladder	05493	1	12.7	0.06
4 steps ladder	05494	1	14.8	0.06
5 steps ladder	05495	1	13.6	0.07



POOL ACCESS

Standard model ladders



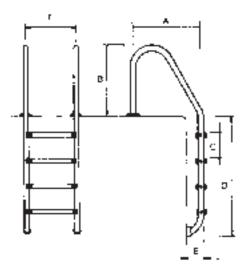
- Stainless steel steps. Special non-slip design ensures safety.
- Supplied with anchoring fixtures for connection to an equipotential outlet.
- Trimmed faceplate.

1	1	1	1	
	1	_	+	
	1		1	



Optional: American measurements without anchor point and optional plastic step.

TECHN	ICAL FE	ATURE	S			
Steps	Α	В	С	D	E	F
2	618	620	260	700	148	500
3	618	620	260	960	148	500
4	618	620	260	1220	148	500
5	618	620	260	1480	148	500





Standard handrail ladder

with Luxe model step

ASTRALPOOL 🖍

DESCRIPTION

Rails & steps in AISI-316L.

	Code	Standard Pack	Standard weight in kg	Standard volume in m ³
2 steps ladder	05476	1	9.8	0.07
3 steps ladder	05477	1	11.5	0.08
4 steps ladder	05478	1	14.0	0.08
5 steps ladder	05479	1	15.0	0.10



Standard handrail ladder

with Standard model step

ASTRALPOOL 🔨

DESCRIPTION

Rails & steps in AISI-304L.

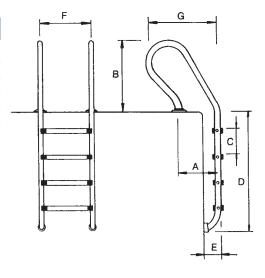
	Code	Standard Pack	Standard weight in kg	Standard volume in m³
2 steps ladder	05488	1	9.6	0.07
3 steps ladder	05489	1	12.0	0.08
4 steps ladder	05490	1	15.0	0.09
5 steps ladder	05491	1	15.0	0.09

Mixed model ladders



- In-ground pool ladder.
- Stainless steel Ø 43 mm pipe handrail.
- Stainless steel steps. Special non-slip design ensures safety.
- Supplied with anchoring fixtures for connection to an equipotential outlet.
- Trimmed faceplate.

TECHN	IICAL F	EATUF	RES				
Steps	Α	В	С	D	E	F	G
2	318	620	260	700	148	500	491
3	318	620	260	960	148	500	491
4	318	620	260	1220	148	500	491
5	318	620	260	1480	148	500	491





Mixed handrail ladder with Luxe model step



DESCRIPTION

Rails & steps in AISI-316L.

	Code	Standard Pack	Standard weight in kg	Standard volume in m³
2 steps ladder	05484	1	9.7	0.07
3 steps ladder	05485	1	11.5	0.08
4 steps ladder	05486	1	12.6	0.09
5 steps ladder	05487	1	14.8	0.09



Mixed handrail ladder

with Standard model step



DESCRIPTION

Rails & steps in AISI-304L.

	Code	Standard Pack	Standard weight in kg	Standard volume in m³
2 steps ladder	05496	1	9.7	0.07
3 steps ladder	05497	1	11.4	0.08
4 steps ladder	05498	1	15.3	0.09
5 steps ladder	05499	1	14.8	0.10



POOL ACCESS

Asymmetrical and easy access ladders

Standard asymmetrical model







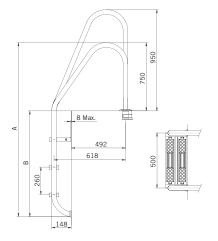


DESCRIPTION

Standard model ladder for embedded pools. Handrails in polished Stainless Steel (Ø 43 mm) pipe. Stainless steel steps with non-slip surface. Its careful design helps to reduce the danger of slips or cuts. Complete with anchoring fixtures and earthing connection. Rails & steps in AISI-316L.

	Code	Standard Pack	Standard weight in kg	Standard volume in m³
1 "Luxe" step + 1 double safety step	19938	1	13.0	0.07
2 "Luxe" steps + 1 double safety step	19939	1	13.9	0.08
3 "Luxe" steps + 1 double safety step	19940	1	15.8	0.10
4 "Luxe" steps + 1 double safety step	19941	1	17.0	0.10

TECHNICA	L FEATURES		
Code	Steps	Α	В
19938	2	1450	700
19939	3	1710	960
19940	4	1970	1220
19941	5	2230	1480



Mixed asymmetrical model







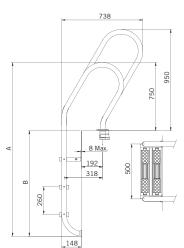


DESCRIPTION

Stairs with Mixed model handrails, for embedded pools, made of polished Stainless Steel (Ø 43 mm) pipe. Its careful design helps to reduce the danger of slips or cuts. Complete with anchoring fixtures and earthing connection. LUXE handrails and steps in AISI-316L.

	Code	Standard Pack	Standard weight in kg	Standard volume in m³
2 "Luxe" steps + 1 double safety step	19943	1	14.0	0.08
3 "Luxe" steps + 1 double safety step	19944	1	15.6	0.09
4 "Luxe" steps + 1 double safety step	19945	1	17.5	0.10

TECHNICA	L FEATURES		
Code	Steps	Α	В
19943	3	1710	960
19944	4	1970	1220
19945	5	2230	1480



Asymmetrical and easy access ladders



Easy access model

ASTRALPOOL A

DESCRIPTION

Ladder width of 500 mm. Handrails in polished stainless steel (Ø 43 mm) pipe. With anchoring fixtures and earthing connection. Polished finish. With anchoring fixtures for earth connection. Rails and non-slip steps in polished AISI-316L.

	Code	Standard Pack	Standard weight in kg	Standard volume in m³
3-step ladder	07782	1	21.6	0.145
4-step ladder	11979	1	25.9	0.202

TECHNICAL FEATURES											
Code	Steps	Α	В	С	D	Е	F				
07782	3	1835	750	260	243	490	500				
11979	4	2085	750	260	243	490	500				



A

Above-ground pool

safety ladder with platform



DESCRIPTION

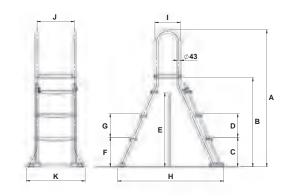
Ladder manufactured in AISI-304L stainless steel Ø43 pipe with a bright satin finish and plastic treads.

White steps and plastic platform. Non-slip steps and platform. Safe pool access. Ladder maximum load: 150 kg.

	Code	Standard Pack	Standard weight in kg	Standard volume in m³
For above-ground pool height				
1 m	67656	1	-	-
1.20 or 1.35 m	67657	1	-	-
1,50 m	67658	1	-	-



TECHN	IICAL FE	TURE	S									
Code	Steps	Α	В	С	D	Е	F	G	Н	- 1	J	K
67656	3	1856	1204	400	317	1000	400	317	1433	344	506	797
67657	4	2094	1442	350	285	1350	350	285	1644	344	506	808
67658	5	2378	1727	350	285	1500	350	285	1899	344	506	805



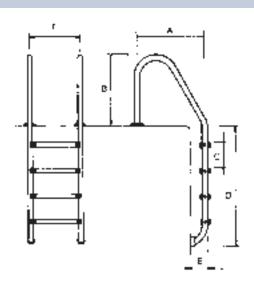


POOL ACCESS

Corrosion resistant model ladders

- In-ground pool ladder.
- Special non-slip steps design ensures safety.
- Supplied with anchoring fixtures for connection to an equipotential outlet.
- Trimmed faceplate.
- Special treatment for higher endurance with Salt Water Chlorinator pools avoiding corrosion and rust.

TECHNICAL FEATURES										
Steps	Α	В	С	D	Е	F				
2	618	620	260	700	148	500				
3	618	620	260	700	148	500				
4	618	620	260	700	148	500				
5	618	620	260	700	148	500				





With high protection





DESCRIPTION

AISI-304L with Plascoat treatment providing an extra-corrosion protection.

	Code	Standard Pack	Standard weight in kg	Standard volume in m³
3 steps ladder	76161	1	11.5	0.08
4 steps ladder	76162	1	14	

With deluxe protection







AISI-904L steel with higher content of nickel and molybdenum than AISI-316L. Supreme corrosion resistance with deluxe look & feel.

	Code	Standard Pack	Standard weight in kg	Standard volume in m ³	Ex. VAT Price	Eco-part
3 steps ladder			76163	1 -		0.08
4 steps ladder			76164	1 -		0.08



Ladders and grab rails made to measure. Any types of ladders, grab rails and handrails can be made to order

Exit grab rails and lower end

out of AISI-304L and AISI-316L stainless steel adapted to your needs.





POOL ACCESS



Set of 2 tubular handrails in polished S.S. AISI-316L Ø 43 mm pipe. Exit grab rails with fixing plates are supplied as a pair including fixing plates, gaskets, screws and wall plugs.

	Code	Standard Pack	Standard weight in kg	Standard volume in m³
Attachment by means of fixing plate Attachment for embedding	05541	1	9.27	0.10
	05540	1	8.40	0.10



470 x 800 mm model

800 x 800 mm model





DESCRIPTION

Set of 2 tubular handrails in polished S.S. AISI-316L Ø 43 mm pipe. Exit grab rails with fixing plates are supplied as a pair including fixing plates, gaskets, screws and wall plugs.

	Code	Standard Pack	Standard weight in kg	Standard volume in m³
Attachment by means of fixing plate	05542	1	6.97	0.08



470 x 800 mm model

with rectangular base plate





Set of 2 tubular handrails in polished S.S. AISI-316L Ø 43 mm pipe. The exit grab rails with base plates are supplied with screws and wall plugs.

	Code	Standard Pack	Standard weight in kg	Standard volume in m³
Attachment by means of fixing plate	05543	1	7.6	0.08



Crossover model

with rectangular base plate





DESCRIPTION

Set of 2 tubular handrails in polished S.S. AISI-316L Ø 43 mm pipe. The exit grab rails with base plates are supplied with wall plugs and screws.





53

POOL ACCESS

Exit grab rails and lower end



Parallel model



DESCRIPTION

Set of 2 x AISI-316L bright satin stainless steel Ø 43 mm pipe handrails. For fastening with anchoring fixtures code 00143 (not included in supply, see page 55).

	Code	Standard Pack	Standard weight in kg	Standard volume in m³
Parallel model	00110	1	10.0	0.11



Asymmetrical model





DESCRIPTION

Set of 2 tubular handrails in polished S.S. AISI-316L Ø 43 mm pipe. For fixing with anchoring fixture code 00143 (not included, see page 55).

	Code	Standard Pack	Standard weight in kg	Standard volume in m³
Asymmetrical model	00111	1	10.1	0.14



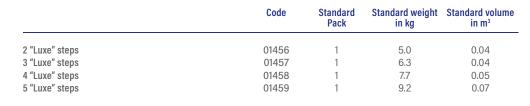
Split ladder - Bottom half





DESCRIPTION

Rails and steps in polished AISI-316L stainless steel (Ø 43 mm). Attachment with fixing plates, gaskets, screws and wall plugs. To connect ground earth cable use Equipotential Anchor items 73318 or 73319.





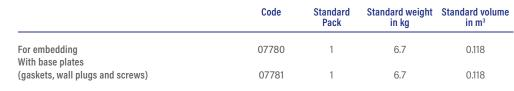
Grab rail fixed out of the water





DESCRIPTION

In polished AISI-316L stainless steel (Ø 43 mm).





* 1 additional year warranty. For more information see the warranty certificate in the manual.

Accessories, anchoring fixtures and grips

Double non-slip safety step









AISI-316L stainless steel with bright satin finish. For all in-ground pool ladder models.

	Code	Standard Pack	Standard weight in kg	Standard volume in m³
Safety step	70662	1	2.05	0.003

Anchoring sockets





DESCRIPTION

In plastic, with connection to an equipotential circuit.

	Code	Standard Pack	Standard weight in kg	Standard volume in m ³
For Ø 43 mm pipe.	00042	50	7.0	0.03
For Ø 48 mm pipe.	07661	-	-	-



Articulated anchoring sockets



DESCRIPTION

In polished Stainless Steel (AISI-304L) for a ladder with a Ø 43 mm pipe.

	Code	Standard Pack	Standard weight in kg	Standard volume in m³
Articulated anchoring socket				
without base plate	00043	1	0.93	0.002
with base plate	08727	1	1.0	0.002



Removable anchoring socket







DESCRIPTION

In polished stainless steel (AISI-316L) for a Ø 43 mm pipe with gaskets, wall plugs and screws.

	Code	Standard Pack	Standard weight in kg	Standard volume in m³
Set of 2 units	07331	1	1.00	0.003



Anchor with locking bolts





DESCRIPTION

Made of polished AISI-316L stainless steel. For a Ø 43 mm pipe.

	Code	Standard Pack	Standard weight in kg	Standard volume in m³
Anchoring sockets	00143	2	1.2	0.003



Accessories, anchoring fixtures and grips



Ladder foot pad







DESCRIPTION

Made of plastic, the angle can be adjusted by rotating the eye ball socket. Recommended for liner pools.

	Code	Standard Pack	Standard weight in kg	Standard volume in m³
For Ø 43 mm pipe.	00045	50	12.6	0.03
For Ø 28 mm pipes.	00046	50	14.0	0.03



Stainless Steel Handrails



DESCRIPTION

Polished Ø 43 mm AISI-316L stainless steel pipes. With fixing plates (including gaskets, screws and wall plugs).

	Code	Standard Pack	Standard weight in kg	Standard volume in m³
Length 0.5 m	00051	2	2.8	0.02
Length 1 m	00052	2	4.3	0.04
Length 2 m Length 2.5 m	00053 00054	2 2	7.9 9.5	0.09 0.11



Tee bar





Polished Ø 43 mm AISI-316L stainless steel pipes.



	Code	Standard Pack	Standard weight in kg	Standard volume in m³
With fixing plates (including gaskets, screws and wall plugs).	00056	1	2.09	0.01



Equipotential anchor



DESCRIPTION

The aim of this accessory for ladders is to solve the problem of not having the possibility to connect ground earth cable to ladders that do not have an anchoring on the pool beach like: Elegance and split ladders items 45782, 45783, 01456, 01457, 01458, 01459, 08090, 08091 and 08092.

It is mandatory by norms to connect metallic ladders to ground earth in order to have proper electrical connections. Moreover, it is highly recommended to avoid corrosion.

Equipotential anchor for ladders, manufactured in AISI-304L stainless steel and commercialized for concrete and liner pools. The anchors are composed of a recessed base on the ground, washer, screws and the equipotential bonding.

Each ladder needs to 2 units.

	Code	Standard Pack	Standard weight in kg	Standard volume in m³
Concrete pools	73318	1	0.45	0.002
Liner pools	73319	1	0.50	0.002



Dynamic flexible springboard





DESCRIPTION

Wide springboard made of polyester resin and fibreglass. Resistant to UV exposure and adverse weather conditions. Non-slip surface covering the entire board. Supplied with anchoring fixtures.

	Code	Standard Pack	Standard weight in kg	Standard volume in m ³
Length 1.61 m. Width 0.46 m	21392	1	22.0	0.335



Dynamic 1200 Diving Board



DESCRIPTION

Wide springboard made of polyester resin and fibreglass. Resistant to UV exposure and adverse weather conditions. Non-slip surface covering the entire board. Supplied with anchoring fixtures.

	Code	Standard Pack	Standard weight in kg	Standard volume in m³
Length 1.20 m. Width 0.40 m	20090	1	20.0	0.325



Dynamic Diving Board



DESCRIPTION

Wide springboard made of polyester resin and fibreglass, with non-slip surface. Grab rails and supports made of stainless steel with matt finish. Supplied with anchoring fixtures.

	Code	Standard Pack	Standard weight in kg	Standard volume in m³
Length 2 m, Width 0.60 m	23199	1	50.0	1.585
Length 2.30 m, Width 0.60 m	23200	1	52.0	1.585



Dolphin Model



DESCRIPTION

Flexible Polyester and fibreglass springboard in light blue. Supplied with anchoring fixtures.

	Code	Standard Pack	Standard weight in kg	Standard volume in m³
Length 1.6 m. Height 0.35 m	00076	1	22.0	0.138



Ballesta Model





DESCRIPTION

Light blue Polyester and fibreglass springboard. Springboard bracket made of galvanized Steel. Supplied with anchoring fixtures.

	Code	Standard Pack	Standard weight in kg	Standard volume in m ³
Length 1.8 m, Height 0.25 m, Width 0.4 m	00077	1	27.0	0.084
Length 1.4 m, Height 0.25 m, Width 0.4 m	00078		25.0	0.072



Elevated Model



DESCRIPTION

Base laminated in ivory-coloured Polyester and fibreglass, with light blue board. With 2 stainless steel handrails. Non-slip step and board. Supplied with anchoring fixtures.

	Code	Standard Pack	Standard weight in kg	Standard volume in m ³
Length 2 m Height 0.55 m Width 0.4 m	00068	1	38.0	0.850
Length 2.5 m Height 0.75 m Width 0.46 m	00069	1	68.0	1.380

PLATFORMS

Platform





DESCRIPTION

Light blue polyester and fibreglass boards with non-slip surface. Anchoring fixtures are not supplied.



	Code	Standard Pack	Standard weight in kg	Standard volume in m³
Width 0.40 m				
Length 1.4 m	00060	1	13.0	0.036
Length 1.8 m	00061	1	16.0	0.046
Length 2.0 m	00062	1	18.0	0.050
Length 2.3 m	00063	1	22.0	0.060
Width 0.46 m				
Length 2.5 m	00064	1	31.0	0.080
Length 3.2 m	00065	1	46.0	0.100



Diving board brackets



DESCRIPTION

Made of polished AISI-304L stainless steel, with platform fixing bolts.



	Code	Standard Pack	Standard weight in kg	Standard volume in m³
For boards up to 2.30 m in length	14586	1	8.0	0.040
For boards from 2.5 to 3.2 m in length	72594		8.4	0.102



Pranaslide Model





DESCRIPTION

Light blue polyester and fibreglass steps and slide. Grab rails made of white painted Aluminium. Fitted with a water supply connection to ease sliding. Supplied with anchoring fixtures.

	Code	Standard Pack	Standard weight in kg	Standard volume in m³
Height 1.50 m	00085	1	62.0	1.214
Height 1.80 m	00086	1	70.0	1.368



Curved model



DESCRIPTION

Light blue polyester and fibreglass steps and slide. Grab rails made of white painted Aluminium. Fitted with a water supply connection to ease sliding. Supplied with anchoring fixtures

	Code	Standard Pack	Standard weight in kg	Standard volume in m³
Right curve, height 1.78 m	00088	1	83.0	2.913
Left curve, height 1.78 m	00089	1	83.0	2.913



Straight model



DESCRIPTION

Light blue polyester and fibreglass slide. Plastic steps. Polished stainless steel handrails. Fitted with a water supply connection to ease sliding. Supplied with anchoring fixtures.

	Code	Standard Pack	Standard weight in kg	Standard volume in m³
Height 1.30 m	00081	1	31.0	0.550
Height 1.80 m	00082	1	38.0	0.850
Height 2.00 m	00083	1	44.0	0.750



SLIDES







DESCRIPTION

Slide made of polyester, reinforced with fibreglass. Plastic steps. Stainless steel handrails. Fitted with a water supply connection to ease sliding. Supplied with anchoring fixtures. Available in white, blue and ivory.

	Code	Standard Pack	Standard weight in kg	Standard volume in m³
Straight	18543 MT07	1	-	6.48
Left curve	18545 MT07	1	-	8.30



ASTRALPOOL BIKE

AstralPool Bike



DESCRIPTION

Aquabike made of square and rectangular polished AISI-316L stainless steel pipe. Ideal for gyms, wellness centres, spas, medical facilities, hotels and private pools.

- Adjustable height of saddle and handlebar.
- For use in public and residential pools from 1 to 1.5 metres in depth.
- Ergonomic.
- Pedals made of PUR.
- Easy to move about.



	Code	Standard Pack	Standard weight in kg	Standard volume in m ³
AstralPool Bike	67333	1	20	0.12

Iguazu showers

Iguazu shower





DESCRIPTION

Matt AISI-316L stainless steel shower for hot and cold water with a white acrylic front panel. Adjustable chromed brass anti-limescale shower-head and 2 mist spray jets controlled by a 2-way control valve. The flow rate and the water temperature are regulated by a mixer valve.

	Code	Standard Pack	Standard weight in kg	Standard volume in m ³
Iguazu Shower	53874	1	27	0.163









Iguazu solar shower





DESCRIPTION

Matt AISI-316L stainless steel solar shower with a white acrylic front panel. Adjustable chromed brass antilimescale shower-head and 2 mist spray jets controlled by a 2-way control valve. With a cold water inlet, it enables the water to be heated by means of a 30 litre aluminium accumulator tank, taking advantage of the sun's energy.

	Code	Standard Pack	Standard weight in kg	Standard volume in m³
Iguazu Solar Shower	56933	1	32	0.163







SHOWERHEAD

MIXER TAP

BODY JETS









SHOWERS

Pluvium showers

Pluvium shower







Shower made of tropical wood combined with glossy AISI-316L stainless steel. Mixer valve for hot and cold water control. Adjustable shower head with anti-limescale system. Its minimalist and compact design provides an elegant and modern image for the pool environment and its high quality materials give it a long service life and greater resistance to weathering and corrosion.

Height of the shower head from the ground: 2.04 m.

	Code	Standard Pack	Standard weight in kg	Standard volume in m³
Pluvium Shower with shower tray	43583	1	38	0.169
Pluvium Shower without shower tray	43432	1	27	0.136





SOMAL ADVICE SECOMMENT

SHOWERHEAD MIXER TAP

Pluvium solar shower





Solar shower made of tropical wood combined with glossy AISI-316L stainless steel. It includes a 30 L aluminium tank. Mixer valve for hot and cold water control. Adjustable shower head with anti-limescale system. Its minimalist and compact design provides an elegant and modern image for the pool environment and its high quality materials give it a long service life and greater resistance to weathering and corrosion. Height of the shower head from the ground: 2.04 m.

	Code	Standard Pack	Standard weight in kg	Standard volume in m³
Pluvium Solar Shower without shower tray	43435	1	37	0.225













Shower tray for Pluvium shower

ASTRALPOOL 🖍

DESCRIPTION

DESCRIPTION

Shower tray for the Pluvium shower made of a combination of wood and glossy AISI-316L stainless steel. Its minimalist and compact design provides an elegant and modern image for the pool environment.

	Code	Standard Pack	Standard weight in kg	Standard volume in m ³
Shower tray for Pluvium shower	43434	1	11	0.028

Niagara showers

Niagara shower





DESCRIPTION

Shower made of polished AISI-304L stainless steel with a square adjustable shower head and a flow-regulating valve.

	Code	Standard Pack	Standard weight in kg	Standard volume in m³
Niagara Shower	53872	1	22	0.125





SHOWERHEAD

KNOB



RECOMMENDED

Stainless steel polish/cleaner





Niagara touchless shower



Standard weight Standard volume

in m³

0.125

in kg

23

DESCRIPTION

The Niagara touchless shower incorporates a proximity sensor that works with battery for turning on the shower without contact. Its minimalist design and the high quality of its materials provide you with an elegant and modern image.

Code

74102

Standard

Pack

TECHNICAL FEATURES:

- Made of AISI-304L polished stainless steel
- Water inlet connection 1/2" BSP INT
- Ground anchoring with screws
- Touchless system with sensor detection angle 15 degrees (conical)
- 6V DC Power supply (4xAA 1.5V). Batteries not included.
- Sensor protection class IP67
- Life test 500.000 cycles

Niagara touchless shower

- Working pressure 1-4 bar
- Max. temperature water 75°C

d		8	1
×		0	1
	1		



SHOWERHEAD



SENSOR



SHOWERS

Niagara showers

Niagara solar shower





+ energy saving+ easy to install

DESCRIPTION

Shower made of polished AISI-304L stainless steel. With a single cold water inlet, it enables the water to be heated by means of a 30 L aluminium accumulator tank, taking advantage of the sun's energy. It has a mixer valve and a square adjustable anti-limescale shower head.

	Code	Standard Pack	Standard weight in kg	Standard volume in m³
Niagara Solar Shower	53873	1	25	0.26





Chrome showers

Chrome shower







Featuring the same elegant, streamlined look of its solar counterpart, the AstralPool Non-Solar Chrome Shower has a wide range of finishes that will allow you to choose the best option for your garden.

It has a shower head with an anti-limescale system and a rain effect so that you can enjoy a relaxing experience before and after every swim.

TECHNICAL SPECIFICATIONS:

- AISI-304L stainless steel tube and Aluminum framework.
- Wide range of colors.
- Anti-limescale shower head and rain effect.
- · Foot washer tap.
- Easy installation: inlet underneath or back/lateral (compatible with hose connection).



PRODUCT DETAILS - EXAMPLE OF ITEM 74055



Shower Chrome no solar orange





MIXER TAP



74054CL156

9

0.11

FOOT WASH







SHOWERS

Chrome showers

Chrome solar shower











DESCRIPTION

With an elegant, streamlined design, the AstralPool Chrome Solar Shower stands out for its modern vintage style, in a wide range of colors and fi nishes so that you can choose the one that best fi ts in with your pool surroundings. Enjoy a relaxing experience before and after every swim thanks to its large 30 I tank to obtain hot water without consuming energy. This green solution for the daily use of your pool contributes to looking after the environment, as well as your health and that of others.

TECHNICAL SPECIFICATIONS:

- A 30 I hot water tank The leading environmentally friendly system (sunlight heats the water) in the market
- AISI-304-L Stainless Steel tube and Aluminum framework.
- · Wide range of metallic finishes and colors.
- Anti-limescale shower head and rain effect.
- Hot and cold water mixer tap.
- Foot washer tap.
- Ease of maintenance: drainage for emptying the shower in winter to prevent damage and wear.
- · Back inlet compatible with hose connection.

	Code	Standard Pack	Standard weight in kg	Standard volume in m³
Metallic				
Shower Chrome solar Anthracite S.S.	74052	1	13.5	0.25
Shower Chrome solar silver	74052CL12	1	13.5	0.25
Shower Chrome solar Anthracite copper	74053	1	13.5	0.25
Colour range				
Shower Chrome solar blue	74052CL153	1	13.5	0.25
Shower Chrome solar red	74052CL154	1	13.5	0.25
Shower Chrome solar green	74052CL155	1	13.5	0.25
Shower Chrome solar orange	74052CL156	1	13.5	0.25

PRODUCT DETAILS - EXAMPLE OF ITEM 74053







MIXER TAP



FOOT WASH



ASTRALPOOL 🖍

30 l

COMFORT& **ELEGANCE**FOR YOUR GARDEN

SOLAR AND NON-SOLAR CHROME SHOWERS

With an elegant, streamlined design, the AstralPool Solar and Non-Solar Chrome showers range stands out for its modern vintage style, in a wide range of colors and finishes.

You can choose the one that best fits in with your pool surroundings.





SHOWERS

Angel showers

Angel shower



DESCRIPTION

AISI-304L polished stainless steel (Ø 43 mm) shower with 1 chrome anti-limescale showerhead and 1 flow opening valve. With 00107 anchoring fixture incorporated (see page 72).

	Code	Standard Pack	Standard weight in kg	Standard volume in m ³
Angel Shower	52717	1	5.6	0.43





SHOWERHEAD

KNOB

Angel shower with footwash



DESCRIPTION

AISI-304L polished stainless steel (Ø 43 mm) shower with 1 chrome anti-limescale showerhead and 1 flow opening valve. Includes footwash tap. With 00107 anchoring fixture incorporated (see page 72).

	Code	Standard Pack	Standard weight in kg	Standard volume in m³
Angel footwash	52718	1	5.6	0.43







SHOWERHEAD

KNOB

FOOTWASH TAP

Angel showers

Angel shower with 2 shower heads





DESCRIPTION

AISI-304L polished stainless steel (Ø 63 mm) shower with 2 chrome anti-limescale showerheads and 2 flow opening valves. With 27333 anchoring fixture incorporated (see page 72).

	Code	Standard Pack	Standard weight in kg	Standard volume in m³
Angel Shower with 2 shower heads	59775	1	9.58	0.054





SHOWERHEAD

KNOB

Angel solar shower



- + user comfort
- + energy saving
- + easy to install

DESCRIPTION

Grey aluminium shower. With a cold water inlet, it enables the water to be heated by means of a 30 litre aluminium accumulator tank, taking advantage of the sun's energy. It has a mixer valve and an anti-limescale shower head.

	Code	Standard Pack	Standard weight in kg	Standard volume in m³
Angel Solar Shower	56932	1	13	0.152





SHOWERHEAD

MIXER TAP



SHOWERS

Loire showers

Loire solar shower









DESCRIPTION

The Loire solar shower has a smart and modern style merged with a simple design with soft shapes and round lines. It is available in different colors to adapt the shower to the environment of your garden.

Enjoy a relaxing experience before and after every bath thanks to it's 25L tank that allows you to have hot water without power consumption.

TECHNICAL FEATURES:

- A 25 I hot water tank The leading environmentally friendly system (sunlight heats the water).
- Polyethylene structure.
- Rain effect and anti-lime shower head
- Hot cold water mixer tap
- Draining system for winter
- Optional hose connection
- Easy installation through fast water connection

	Code	Standard Pack	Standard weight in kg	Standard volume in m ³
Black Loire solar shower	74809	1	-	-
Dark sand Loire solar shower	74810	1	-	-
Olive green Loire solar shower	74811	1	-	-
Burgundy solar shower	74812	1	-	-



RAIN EFFECT SHOWER HEAD



WATER MIXER TAP



Showers with timers

- AISI-304L polished stainless steel shower, specially designed for high footfall facilities (public or semi-public pools).
- AstralPool showers for public facilities are characterised by their highly resistant materials, considered vandal-proof, and the water savings made thanks to their built-in flow limiters.
- Showerhead height from floor: 2 m.
- Fastened to floor with screws, with anchoring fixture incorporated.

Shower with timer and 1 shower head





DESCRIPTION

Not designed for installation on a shower tray.

	Code	Standard Pack	Standard weight in kg	Standard volume in m³
Shower with timer and 1 shower head	59776	1	7.2	0.044



SHOWERHEAD



TIMER SWITCH

Shower with timer, 1 shower head and footwash



in m³

0.044

Standard weight Standard volume

in kg

7.5





and footwash

Shower with timer, 1 shower head



Code

59777

Standard

Pack

TIMER SWITCHES

FOOTWASH TAP





SHOWERS

Showers with timers







	Code	Standard Pack	Standard weight in kg	Standard volume in m³
Shower with timer and 2 shower heads	59778	1	7.5	0.044





SHOWERHEADS

TIMER SWITCHES



The new range of timer showers has replaced the showers with code numbers 00095, 00097, 08728, 15841, 19947.

SHOWERS

Accessories

Shower anchoring fixtures

ASTRALPOOL 🔨

DESCRIPTION

Made of plastic, with a locking system for shower disassembly and bonded connection.

	Code	Standard Pack	Standard weight in kg	Standard volume in m³
Shower anchoring Ø 43 mm For models: 52717 and 52718	00107	1	0.48	0.003
Shower anchoring Ø 63 mm For model: 59775	27333	1	1.0	0.003



The new range of timer showers has replaced the showers with code numbers 00095, 00097, 08728, 15841, 19947.

Shower trays



Also available with D.63 anchoring (20067) and without anchoring (20073).

Relax model shower tray

ASTRALPOOL 🔨

DESCRIPTION

Dimensions 80 cm x 90 cm. Large stainless steel shower tray positioned away from the standing area. Nonslip surface. Made of polyester + fibreglass. Gelcoat Finish.

	Code	Standard Pack	Standard weight in kg	Standard volume in m³
With Ø 43 mm anchoring fixture for Angel showers 52717 and 52718 (page 68).	20066	1	9.0	0.16



Classic model shower tray



DESCRIPTION

Dimensions 100 cm x 80 cm. Large stainless steel shower tray. Non-slip surface. Made of polyester + fibreglass. Gelcoat Finish.

	Code	Standard Pack	Standard weight in kg	Standard volume in m³
With Ø 43 mm anchoring fixture for Angel showers 52717 and 52718				
(page 68).	19723	1	10.0	0.16

Also available with D.63 anchoring (19724) and without anchoring (19725).

Available with D.63 anchoring (code 00104).

Shower tray



DESCRIPTION

Dimensions 80 cm x 80 cm, with adjustable main drain. Ø 130 mm grille, Ø 50 mm connection. Made of polyester + fibreglass.

	Code	Standard Pack	Standard weight in kg	Standard volume in m³
With Ø 43 mm anchoring fixture for Angel showers 52717 and 52718				
(page 68).	00103	1	11.0	0.16

Pluvium water features

and ornaments











NOTE: The water features do NOT include anchoring, a pump, control panel or suction system.

DESCRIPTION

The water features in the AstralPool Signature range add a touch of elegance and design to any pool, not to mention their main purpose: increasing swimmers' feeling of wellbeing. We are proud to present the PLUVIUM cannon and waterfall. They combine wood and satin finish AISI 316L stainless steel. These products match others AstralPool Signature Pluvium shower range. 3-year warranty.

	Code	Standard Pack	Standard weight in kg	Standard volume in m ³
Pluvium cannon, 7 m³/h, 5 mca.	45868	1	11	0.089
Pluvium waterfall, 12 m³/h, 2 mca.	45869	1	31	0.284

The following fastening systems are recommended:

	Code	Standard Pack	Standard weight in kg	Standard volume in m ³
Pluvium cannon anchoring	45872	1	2	0.005
Pluvium waterfall anchoring	45873	1	3.5	0.015





NOTE: The water features do not include a pump, control box or suction pipes.

A-350 and A-500

residential water curtains



DESCRIPTION

- Range of ornamental fountains to enhance pool design.
- Made of AISI-304L and AISI-316L stainless steel.
- Polished finish.
- Fastened to the ground with screws and anchor studs.
- 11/2" ext. R. connection.

	Code	Standard Pack	Standard weight in kg	Standard volume in m³
Residential water curtain				
A-350 AISI-316L	65104	1	10	-
A-500 AISI-316L	65105	1	13	-
A-350 AISI-304L	65106	1	10	-
A-500 AISI-304L	65107	1	13	-



ORNAMENTAL WATER FEATURES - CANNONS AND WATERFALLS

NOTE: The water features do not include a pump, control box or suction pipes.

- Range of cascades for residential pools made of AISI-316L stainless steel.
- The range is made up of three cascades in an outstanding modern design.
- Polished + matt finish.
- All models come with anchoring. A ½ HP pump is recommended.



Classic water curtain



	Code	Standard Pack	Standard weight in kg	Standard volume in m³
Classic water curtain	57095	1	28	0.38





Straight water curtain



	Code	Standard Pack	Standard weight in kg	Standard volume in m³
Straight water curtain	57096	1	36	0.25





One water curtain



	Code	Standard Pack	Standard weight in kg	Standard volume in m³
One water curtain	57097	1	36	0.25







Residential water curtain







NOTE: The water features do not include a pump, control box or suction pipes.

Residential water curtain in polished stainless steel. Fastened to the ground with screws and anchor studs.

	Code	Standard Pack	Standard weight in kg	Standard volume in m³
AISI-316L stainless steel				
A-350, 12 m ³ /h, 2 mca	52244	1	10	0.12
A-500, 18 m ³ /h, 2 mca	52245	1	15	0.24

TECHNICAL FEATURES								
Code	Code Suction Variab		Control box	*Optional Push button + Switch				
52244	00302 x 2	65560	25719	04047 + 04050				
52245	00302 x 2	65562	25719	04047 + 04050				

DESCRIPTION



Residential water cannon



DESCRIPTION

Residential water cannon in polished stainless steel. Fastened to the ground with screws and anchor studs.

	Code	Standard Pack	Standard weight in kg	Standard volume in m³
AISI-316L stainless steel				
Round opening. 5 m³/h, 2 mca	52242	1	3	0.12
Flat opening. 15 m³/h, 2 mca	52243	1	5	0.13
AISI-304L stainless steel				
Round opening. 5 m ³ /h, 2 mca	52238	1	3	0.12
Flat opening. 15 m³/h, 2 mca	52239	1	5	0.13



NOTE: The water features do not include a pump, control box or suction pipes.

TECHNICAL FEATURES									
Code	Suction concrete	Pump	Control box	*Optional Push button + Switch					
52242	00302	65557	25718	04047 + 04050					
52243	00302 x 2	65566	25719	04047 + 04050					
52238	00302	65557	25718	04047 + 04050					
52239	00302 x 2	65560	25719	04047 + 04050					

^{*}Optional: components for turning the cannon on from the pool.

^{**} Optional: components for turning the waterfall on from the pool.



Ornamental waterfalls

ASTRALPOOL A

DESCRIPTION

In AISI-316L stainless steel.



	Code	Standard Pack	Standard weight in kg	Standard volume in m³
Width (W) 300 mm. 1½" connection (B)	05577	1	6.9	0.06
Width (W) 600 mm, 2" connection (B)	05578	1	11.9	0.09

TECHNICAL FEATURES									
		Anchorin	Anchoring sockets Suction			Control box			
Code water feature	Face plate	Concrete	Linor		Pump	Manual	Pneumatic push button		
water reature		Concrete	Liner	Concrete	Liner		push button	Concrete	Liner
05577	-	-	-	19987 x 1	20091 x 1	38770	19988	07669	07868
05578	-	-	-	19987 x 2	20091 x 2	38776	19989	17154	17155

Note: The pneumatic push button includes: control box, wall conduits and push button.



SilkFlow waterfalls



DESCRIPTION

Waterfall made of corrosion resistant ABS. Can be fed through the return circuit of the pool filter or through a specific pump.



	Code	Standard Pack	Standard weight in kg	Standard volume in m³
300 mm waterfall	45205	1	1.19	0.012
600 mm waterfall	45206	1	2.36	0.021
900 mm waterfall	45207	1	3.45	0.003
1200 mm waterfall	45208	1	4.62	0.004

TECHNICA	TECHNICAL FEATURES										
Code	Required water Standard pump A de flow size Length of I/min HP waterfall		B Width of waterfall over the pool surface, at the recommended rate of I/min/m	C Recommended height for the waterfall	D Distance of the water at the recommended rate of I/min/m						
45205	50	0,5	300 mm	200 mm	300 mm	300 mm					
45206	100	0,5	600 mm	500 mm	600 mm	300 mm					
45207	150	0,75	900 mm	800 mm	900 mm	300 mm					
45208	200	0,75	1200 mm	1100 mm	900 mm	300 mm					



GENERAL NOTE FOR ALL MODELS

Made of PP stabilized against UV rays. The whole range comes in white. Ask your dealer about other colours.

Made up of tiles in modules for straight and curved sections (outer radius of 1 or 2 m), they click into place (malefemale fitting), which gives certain leeway in assembling them, as well as absorbing their potential expansion due to the temperature changes to which they are exposed.

For all models of grating, a channel 5 mm wider than the grating must be built so that it easily fits into place and any potential expansion is prevented.

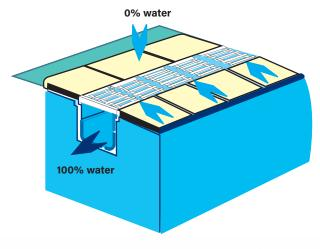
Channel width	Grating width
200	195
250	245
300	295
350	345

The height (h) of the grating varies depending on the model.

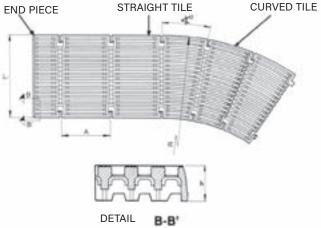
- Longitudinal model h = 24 mm
- Transversal model h = 22 mm and h = 35 mm

Channel width Grating width

LONGITUDINAL MODEL



The longitudinal design of this model ensures that any excess water from the pool is not allowed to overflow onto the pool deck, thus maintaining it practically dry.



	Model	L	L1	h	Α	≮ ° r.1m.	≮ ° r.2m.
	05581	200	195	24	206	-	-
호삨	05582	250	245	24	206	-	-
STRAIGHT TILE	05583	300	295	24	206	-	-
S	05584	350	345	24	206	ı	-
믱	06420	200	195	24	-	-	-
PIECE	06421	250	245	24	-	-	-
END F	06422	300	295	24	-	-	-
回	06423	350	345	24	-	-	-
111	08001	200	195	24	-	Х	
=	08002	300	295	24	-	Х	
Ö	07565	250	245	24	-	Х	
RVE	07566	350	345	24	-	Х	
CURVED TILE	05585	200	195	24	-		х
	05586	250	245	24	-		х



Other grating colours can be made to order. For further information, ask your AstralPool dealer.



Longitudinal grating tile





Made of PP stabilized against UV rays. Grating fastened together using male-female hooks (5 units = 1,024 meters). The flexible properties of the grating means a radius of up to 5 m can be covered.

	Code	Standard Pack	Standard weight in kg	Standard volume in m³
Height 24 mm, width 195 mm	05581	45	16.2	0.080
Height 24 mm, width 245 mm	05582	29	13.4	0.080
Height 24 mm, width 291 mm	05583	28	15.6	0.080
Height 24 mm, width 345 mm	05584	19	13.2	0.080



Curved grating tile



DESCRIPTION

Made of PP stabilized against UV rays. Grating fastened together using male-female hooks.

				Code	Standard Pack	Standard weight in kg	Standard volume in m ³
Height	L	Li	Radius				
24 mm	200 mm	195 mm	1 m	08001	60	17.2	0.079
24 mm	300 mm	295 mm	1 m	08002	32	14.6	0.079
24 mm	250 mm	245 mm	1 m	07565	42	17.2	0.079
24 mm	350 mm	345 mm	1 m	07566	24	13.4	0.079
24 mm	200 mm	195 mm	2 m	05585	48	17.2	0.079
24 mm	250 mm	245 mm	2 m	05586	30	14.2	0.079





End piece kit for parallel grating







Made of AISI-304 stainless steel plate, with end piece and longitudinal grating made of PP stabilized against UV rays. Made so that the grating in the end piece can be cut to fit in place.

	Code	Pack	in kg	in m ³
Height 24 mm, width 195 mm	16064	15	5.11	0.002
Height 24 mm, width 245 mm	16065	12	5.17	0.002
Height 24 mm, width 291 mm	16066	8	4.21	0.002
Height 24 mm, width 345 mm	16067	8	5.00	0.002



Perimeter grating





DESCRIPTION

DESCRIPTION

Range of overflow grating for swimming pools. Made of homopolymer polypropylene, with additives for UV protection. Available in 500 mm long modules with male-female hooks for easy and fast assembly.

	Code	Standard Pack	Standard weight in kg	Standard volume in m³
0.5 m longitudinal grating Height 22 mm Width 195 mm	28664	20	19.9	0.080





GRILLES FOR OVERFLOW

Modular transversal grating

for curves



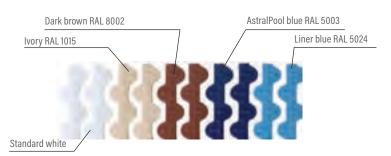


DESCRIPTION

Made of PP stabilized against UV rays. Assembled by fitting the modules together. Available in 5 colours. Other grating colours can be made to order. For further information, please contact your AstralPool dealer.

	Code	Pack	in kg	in m ³
Modular grating for curves				
Height 22 mm, width 195 mm	34190	470	14.1	0.08
Height 22 mm, width 245 mm	34191	320	12.4	0.08
Height 22 mm, width 295 mm	34192	300	15.0	80.0
Height 22 mm, width 335 mm	34193	250	15.0	0.08
Reversible modular grating				
for curves				
Height 35 mm, width 195 mm	34194	450	16.0	0.08
Height 35 mm, width 245 mm	34195	300	13.7	0.08
Height 35 mm, width 295 mm	34196	290	17.3	0.08
Height 35 mm, width 335 mm	34197	250	17.4	0.08





Colour	Code
White	-
RAL 1015	CL90
RAL 8002	CL109
RAL 5003	CL60
RAL 5024	CL 108

Note: Colours in the pictures are not exactly the same as in real product.



S COMMENCE OF S

Other grating colours can be made to order. For further information, ask your AstralPool dealer.

Transversal grating for curves



DESCRIPTION

Modular transversal grating for curves. Made of PP stabilized against UV rays. Assembled by fitting the modules together. Class 3 slip resistance (Rd>45) pursuant to UNE-ENV 12633: 2003.

	Code	Standard Pack	Standard weight in kg	Standard volume in m³
Modular grating for curves				
Height 22 mm, width 195 mm	52535	470	14.1	0.08
Height 22 mm, width 245 mm	52536	320	12.4	0.08
Height 22 mm, width 295 mm	52537	300	15.0	0.08
Height 22 mm, width 335 mm	52538	250	15.0	0.08
Reversible modular grating for curves				
Height 35 mm, width 195 mm	52539	450	16.0	0.08
Height 35 mm, width 245 mm	52540	300	13.7	0.08
Height 35 mm, width 295 mm	52541	290	17.3	0.08
Height 35 mm, width 335 mm	52542	250	17.4	0.08

Other grating colours can be made to order. For further information, ask your AstralPool dealer.

GRILLES FOR OVERFLOW

Modular transversal grating

for curves









DESCRIPTION

Made of PP stabilized against UV rays. Assembled by fitting the modules together.

	Code	Standard Pack	Standard weight in kg	Standard volume in m³
Modular grating for curves				
Height 22 mm, width 195 mm	11107	470	15.8	0.080
Height 22 mm, width 245 mm	11108	320	13.6	0.080
Height 22 mm, width 295 mm	19202	300	18.0	0.080
Height 22 mm, width 335 mm	19203	250	17.0	0.080
Reversible modular grating for curves				
Height 35 mm, width 195 mm	00220	450	16.5	0.080
Height 35 mm, width 245 mm	00221	300	14.3	0.080
Height 35 mm, width 295 mm	00222	290	19.3	0.080
Height 35 mm, width 335 mm	00223	250	18.1	0.080



Modular grating for curves

ASTRALPOOL A

DESCRIPTION

Made of PP stabilized against UV rays. Assembled by fitting the modules together. Non-slip surface. Other colours available on request. For further information, please contact your AstralPool dealer. Compliant with standard EN-13451-1 (8 mm). Class 3 slip resistance (Rd>45) pursuant to UNE-ENV 12633: 2003.



	Code	Standard Pack	Standard weight in kg	Standard volume in m³
Modular grating for curves				
Height 22 mm, width 195 mm	28656	470	20.84	0.082
Height 22 mm, width 245 mm	28657	320	18.80	0.082
Height 22 mm, width 295 mm	28658*	300	18.80	0.082
Height 22 mm, width 335 mm	28659*	250	20.84	0.082
Reversible modular grating for curves				
Height 35 mm, width 195 mm	28660	450	26.90	0.082
Height 35 mm, width 245 mm	28661	300	24.70	0.082
Height 35 mm, width 295 mm	28662*	290	26.61	0.082
Height 35 mm, width 335 mm	28663*	250	22.25	0.082

^{*} In testing process.



Transversal grating

DESCRIPTION

Made of PP stabilized against UV rays. Fastened together by a pass-through cable (49 units per metre).

	Code	Standard Pack	Standard weight in kg	Standard volume in m ³
Height 22 mm, width 195 mm	00212	340	11.9	0.039
Height 22 mm, width 245 mm	00213	305	13.2	0.039







GRILLES FOR OVERFLOW

Stainless steel plastic coated cable



DESCRIPTION

Ø 2.5 mm for fastening modules together.

		Code	Standard Pack	Standard weight in kg	Standard volume in m³
Stair	iless steel plastic coated cable	00214	1000 m	21.0	0.036



AISI-316L stainless steel

plastic coated cable





DESCRIPTION

 \emptyset 2.5 mm for fastening modules together.

	Code	Standard Pack	Standard weight in kg	Standard volume in m³
AISI-316L stainless steel plastic coated cable	00215	1000 m	21.0	0.036



Cable locking pins





DESCRIPTION

Made of brass.

	Code	Standard Pack	Standard weight in kg	Standard volume in m³
Cable locking pins	00216	100	1.5	0.001



Transversal grating tile





DESCRIPTION

Made of PP stabilized against UV rays. Tiles fitted together using a snap fastening system (5 units = 0.975 m).

	Code	Standard Pack	Standard weight in kg	Standard volume in m³
Height 22 mm, width 245 mm	00217	52	22.8	0.080
Height 22 mm, width 295 mm	00218	45	23.1	0.080
Height 22 mm, width 335 mm	00219	38	22.0	0.080



Grating support profile





DESCRIPTION

Suitable for grating heights of 22, 24 and 35 mm. Made of weather resistant plastic. Supplied in 2 m strips. Inside measurements: 24 mm x 37 mm.

Available in other colours. For further information, ask your dealer.





90° corner tiles for overflow channels

DESCRIPTION

Made of white, injection moulded copolymer polypropylene.

	Code	Standard Pack	Standard weight in kg	Standard volume in m ³
Height 22 mm				
Channel width 195 mm	22379	4	2.8	0.006
Channel width 245 mm	22380	4	3.6	0.009
Channel width 295 mm	22381	4	4.8	0.012
Channel width 335 mm	22382	4	5.7	0.016
Height 35 mm				
Channel width 195 mm	22383	4	3.2	0.009
Channel width 245 mm	22384	4	4.1	0.014
Channel width 295 mm	22385	4	5.3	0.012
Channel width 335 mm	22386	4	6.2	0.023



Other grating colours can be made to order. For further information, ask your AstralPool dealer.



Stainless steel longitudinal grating







DESCRIPTION

Longitudinal grating made of stainless steel. A channel 5 mm wider than the grating must be dug so that it is

It is made up of straight sections of AISI-316L stainless steel, 500 mm in length. Straight sections can be made to measure in order to fit the length of any pool.

There are 4 different models depending on the grating used. Height 35 mm.

	Code	Standard Pack	Standard weight in kg	Standard volume in m³
Stainless steel longitudinal grating				
195 mm	32415	-	-	-
245 m	32416	-	-	-
295 mm	32417	-	-	-
345 mm	32418	-	-	-



70956

Stainless steel reinforced grating



DESCRIPTION

AISI-316L stainless steel grating, compliant with standard EN: 1345-1:2000. Resistant to salt water. Intended for use in both residential and public pools.

	Code	Standard Pack	Standard weight in kg	Standard volume in m³
Reinforced 252 x 252 mm grating	70956	1	-	-
Reinforced 410 x 410 mm grating	70957	1	-	-



70957







POWERFALL WATER BLADES

A water feature with soothing qualities

Water features and massage jets are now valued for both their relaxing and their aesthetic qualities. Compatible with all types of pool, **PowerFall water falls enhance the swimming pool and provide calm and well-being.**

> A TOP-OF-THE-RANGE TOUCH TO CUSTOMISE THE POOL

- The Zodiac® PowerFall water fall is available in 4 widths to customise the pool, based on the size of the pool.
- Simple to install when constructing the pool, the water fall draws its supply directly from the return circuit from the filtration system and creates a harmonious and soothing sound.



DID YOU KNOW?

As the first water fall 100% made of ABS plastic, Zodiac® PowerFall stands out for its high quality and unalterable manufacturing (corrosion free). Thanks to its patented X-Baffle® internal structure (item #2), the water fall is always constant and homogeneous whatever water flow is. PowerFall lip is made of translucent plastic (item # 1).Thus, they harmonize perfectly with the design of the pool whatever the color of the pool surface.



X-Baffle® system



DESIGN

PowerFall





+ Durable: 100% ABS plastic

- + X-Baffle system: consistent water flow
- + Aesthetic and qualitative improvement for pools







OPTIONAL ACCESSORIES			
PVC Adapter M/F 1.5"/50mm PVC Adapter F/F 1.5"/1.5"			
W8620110	W8620111		

PRODUCT REFERENCES				
PowerFall	1' (30 cm)	18' (46 cm)	2' (61 cm)	3' (91 cm)
Standard Model	WB000011	WB000008	WB000009	WB000010

OPTIMAL WATER FLOW FOR EACH ZODIAC® WATER FALL*					
PowerFall	1' (30 cm)	18' (46 cm)	2' (61 cm)	3' (91 cm)	
Projection at 15 cm from the wall	5.5 m³/h				
Projection at 30 cm from the wall	7.0 m³/h				
Projection at 45 cm from the wall	11.5 m³/h				
Projection at 60 cm from the wall	15.0 m³/h				

 $^{^{\}star}$ Required flow rate for the water fall projection from the pool wall at 1 m height.

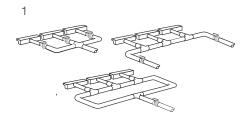
PIPE SIZE MUST BE CORRECTLY CHOSEN ACCORDING TO FLOW RATE					
PowerFall	1' (30 cm)	18' (46 cm)	2' (61 cm)	3' (91 cm)	
< 16 m³ / hour	50 mm				
\geq 16 m ³ / hour	63 mm				

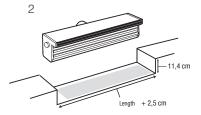
POWER / FLOW EQUIVALENCES REMINDER						
PowerFall	1' (30 cm)	18' (46 cm)	2' (61 cm)	3' (91 cm)		
3/4 CV	13 m³/h					
1 CV		16 m³/h				
1,5 CV	22 m³/h					
2 CV	30 m³/h					

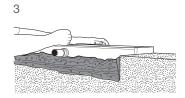
INSTALLATION

Important: the water fall must not be installed at more than 1.2 m from the water level. $\,$

- 1 Place a separate valve on each cascade. If the cascades are the same size and installed at the same height, construct a loop to balance water flow to all units.
- 2 Prepare the notch where the water fall will be installed: For PowerFall cascades, make a notch in the bond beam about 11 cm deep and 2.5 cm longer than the cascade.
- 3 Water fall placement: Create a bed of mortar in the notch to reinforce the base. Place the water fall in the mortar and ensure it is level.









POOL SHEL

POOL SHELL EQUIPMENT

ASTRALPOOL 🔨

90	POOL SHELL MATERIAL COLOR	125	ABS NOZZLES
	RANGE	125	NORM return inlet nozzles
		126	Multiflow return inlet nozzles
91	ABS SKIMMERS	129	Return inlet nozzles
91	UNIK skimmer 25L	130	Pool floor nozzles
93	NORM skimmer 17.5L	132	Nozzles for high flow rates
94	17.5 L skimmers	133	Suction nozzles
100	Filtering skimmer	136	Adjustable nozzles
101	15 L skimmers	137	Lateral nozzles
105	Skimmer accessories	137	Hydromassage kits
		138	Accessories for ABS nozzles
108	STAINLESS STEEL SKIMMERS		
108	SLIM skimmer	140	STAINLESS STEEL NOZZLES
109	Stainless steel skimmers	140	STYLE nozzles
112	Stainless steel skimmers	142	Return inlet nozzles
	accessories	144	Adjustable nozzles
		144	Suction nozzles
113	LEVEL REGULATORS	146	Stainless Steel nozzles
113	Level regulators		accessories
114	POOL MAIN DRAINS	146	CONNECTION BOXES
115	ABS MAIN DRAINS	147	INTERCHANGEABLE POOL BASIN
115	NORM main drains		EQUIPMENT
116	Standard main drains		
119	ABS main drains accessories	148	WALL BUSHINGS
113	Abo main drains decessories	148	ABS wall bushings
120	STAINLESS STEEL MAIN DRAINS	149	PVC wall bushings
120	STYLE main drains	149	Stainless Steel wall bushings
121	Standard stainless steel main		, and the second second
121	drains	150	EQUIPMENT PACKS
123	Stainless steel main drains accessories	150	Pool shell equipment packs
		150	ACCESSORIES
		150	Winter accessories
		151	INSTALLATION DIAGRAMS



FULLY INTEGRATED.

Skimmer Unik blends harmoniously into the surroundings of the pool thanks to its fully integrated top cover. Thanks to its lower height of water level from pool floor -5.5 cm- Skimmer Unik offers an infinite pool effect.



QUIET OPERATION.

Skimmer Unik brings improved silent operation thanks to its exclusive curved floater solution.



EASY MAINTENANCE.

Skimmer Unik eases the maintenance thanks to its larger basket capacity (3.5L)* and its easy retrieval without touching the water.

*Versus AstralPool traditional skimmer basket.





NEW CONNECTION BOX

Fully integrated and easier to install and manipulate, see more detail in page 146.





STYLE

A POOL FITTINGS RANGE IN STAINLESS STEEL



MORE SOLUTIONS FOR A PERFECT FINISH

Round and square shapes with a contemporary design Better integration with pool basin

Thanks to the new design, possible imperfections and installation is covered



EASY INSTALLATION

Solutions available for prefabricated and concrete pools with different lenghts to make installer life easier

Compatible with all interchangeable accessories (plastic and stainless steel)

Side smothing for liner applications and easier to manipulate



EASE OF MAINTENANCE

Easy to clean thanks to the new minimal design

No visible screws in return inlets, avoiding possible corrosion

See pages 120, 140, 141





POOL SHELL MATERIAL COLOR RANGE

Color range

Summary of the standard pool fits that exist in color version: Beige, Light Grey, Anthracite grey

Family		Descriptions	Concrete pool	Colors	Page	Liner and Prefabricated pool	Colors	Page
	15L	Skimmer 15L STD - opening	00249CLXXX		101			
	IJL	Skimmer 15L - with wide mouth opening	00251CLXXX		102	34413CLXXX		103
		Skimmer Norm - with inserts				56176CLXXX		93
		Skimmer Norm - without inserts	58707CLXXX		93	56299CLXXX		93
Skimmer		Skimmer 17.5L - with standard mouth opening, square cover				11309CLXXX		97
Skillillei	17.5L	Skimmer 17.5L - with standard mouth opening, 6° for polyester pool, round cover				68108CLXXX		97
		Skimmer 17.5L - with standard opening				11310 CLXXX		97
		Skimmer 17.5L with wide mouth opening				11311CLXXX		97
		Skimmer 17.5L - with wide mouth opening for parker model				11317CLXXX		98
	25L	Skimmer Unik	Several codes		92	Several codes		92
			_		_	_		-
Main drain		Norm main drain	56378CLXXX		115	56380CLXXX		115
		Norm main drain - Antivortex grating	56379CLXXX		115	56382CLXXX		115
		Norm main drain - without inserts				56381CLXXX		115
		Norm main drain - ithout inserts Antivortex grating				56383CLXXX		115
		Round main drain 2" oulet	_		_	00271CLXXX		116
		Round main drain 2" oulet - without inserts	01467CLXXX		116	06474CLXXX		116
		Multiflow return inlet	00295CLXXX		126	00330CLXXX		127
		Multiflow return inlet	00298CLXXX		126	00334CLXXX		127
	Impulsion	Multiflow return inlet				17383CLXXX		127
		Norm return inlet				56499CLXXX		125
		Norm return inlet				56500CLXXX		125
Nozzles	0t' DI	Suction nozzle	00300CLXXX		133	17382CLXXX		135
	Suction Pool Floor	Suction nozzle 2"				00332CLXXX		134
	11001	Suction nozzie z				00336CLXXX		135
	D. J.Fl	Pool floor return inlet	00303CLXXX		130	00340CLXXX		130
	Pool Floor	Pool floor return inlet with swivel joint	22353CLXXX		131			131
	Lateral nozzle	Lateral nozzle polyester pool				74121CLXXX		135
Net & clean		Nozzles		65234CL	XXX*			388
Connection	hovoo	UNIK connection box	75971CLXXX		146	75971CLXXX		146
Connection	nuxes	Connection box	75972CLXXX		146	75972CLXXX		146

^{*} Only for concrete and prefabricated pools.

UNIK skimmer 25L











EN 16582-1 EN 16713-2

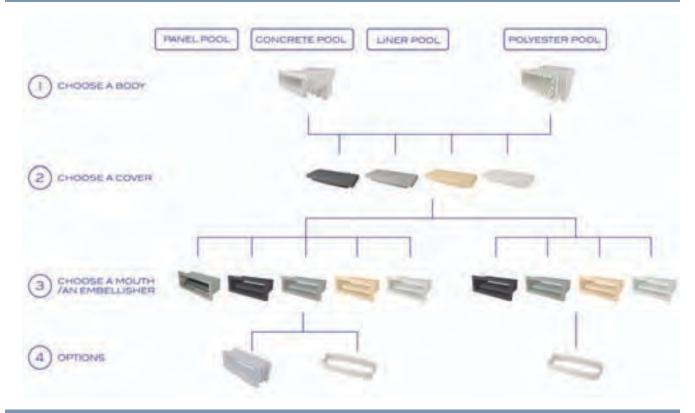


DESIGNED PERFECTLY. INTEGRATED EVENLY

- + Fully integrated.
- + Quiet operation.
- + Easy maintenance.



SELECTION TABLE



INSTALLATION

How to install skimmer mouth?



How to integrate cover in the pool surround material?



How to assembe skimmer UNIK?



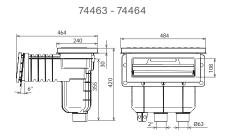
How to glue panels version?



DIMENSIONS OF THE KITS

74457 - 74458 - 74459 - 74460

74461 - 74462





ABS SKIMMERS

UNIK skimmer 25L











components to install a Skimmer Unik



The skimmer Unik is a solution that allows maximum flexibility in terms of colors of the visible parts.

Choose amongst the components according to your requirements.

1	Skimmer body - ABS white color				
		Skimmer body CONCRETE POOL WITHOUT INSERTS	63	74830	
	MALAD	Skimmer body CONCRETE POOL WITH INSERTS	0	74831	
		Skimmer body LINER POOL WITHOUT INSERTS*	8	74832	
		Skimmer body LINER POOL WITH INSERTS*		74833	
	SECONINE.	Skimmer body PANEL POOL WITHOUT INSERTS		74834	
	1	Skimmer body PANEL POOL WITH INSERTS	*Const	74835	
	4.0	Skimmer body POLYESTER POOL 6° WITHOUT INSERTS		74836	
		Skimmer body POLYESTER POOL 6° WITH INSERTS		74837	

^{*} Delivered with 2 sets of screws DIN 7982 A4 5.5x25 and 32

2	Skimmer covers - ABS		Code
9	SSONAL ADVICE	Skimmer cover WHITE	74838
		Skimmer cover BEIGE	74838CL090
		Skimmer cover GREY	74838CL129
	AFCOWING.	Skimmer cover ANTHRACITE	74838CL144

Skimmer mouth / embellisher 3.1 - FOR CONCRETE LINER AND PANEL PO	OLS	Code
	Standard ABS WHITE	74839
South Adding	Standard ABS BEIGE	74839CL090
	Standard ABS GREY	74839CL129
RECOMMENT RECOMMENT	Standard ABS ANTHRACITE	74839CL144
	Standard STAINLESS STEEL A316-L	74806
3.2 - FOR POLYESTER POOLS		
SHALADU	6° Mouth - WHITE	74840
	6° Mouth - BEIGE	74840CL090
	6° Mouth - GREY	74840CL129
PECOMME	6° Mouth - ANTHRACITE	74840CL144

Kit Skimmer UNIK ABS color white: Body	+ Cover + Embellisher	Code
	Skimmer UNIK CONCRETE POOL WITHOUT INSERTS	74457
Account to the last	Skimmer UNIK CONCRETE POOL WITH INSERTS	74458
SHOWALADING	Skimmer UNIK LINER POOL WITHOUT INSERTS	74459
	Skimmer UNIK LINER POOL WITH INSERTS	74460
Translation of the state of the	Skimmer UNIK PANEL POOL WITHOUT INSERTS	74461
19. days	Skimmer UNIK PANEL POOL WITH INSERTS	74462
	Skimmer UNIK POLYESTER POOL 6° WITHOUT INSERTS	74463
	Skimmer UNIK POLYESTER POOL 6° WITH INSERTS	74464

er Options - valid for the skimmers	parts sold separatlely or the full sets	Code
	EXTENDED Mouth Standard WITHOUT INSERTS	74841
	EXTENDED Mouth Standard WITH INSERTS	74842
Some	EXTENDED Mouth POLYESTER POOL 6° WITHOUT INSERTS	74843
20110	EXTENDED Mouth POLYESTER POOL 6° WITH INSERTS	74844
RECONLIGHT	COVER EXTENSION RING	74845
- F	DOUBLE GASKET KIT - INSERTS FOR UNIK OPENINGS	74846-0500
-	DOUBLE GASKET KIT - SELF-TAPPING SCREWS FOR UNIK OPENINGS	74846-0600

NORM skimmer 17.5L







DESCRIPTION

17L skimmer range suitable for installation in public and private pools. Manufactured in ABS with UV treatment, it comes with a weir flap, flow regulator, lid height adjustment and basket. The water inlet is 495 x 80 mm. Recommended flow rate of 7.5 m³/h. Install one skimmer every 25 m² of water line surface area. Connections under 1 1/2" and 2", water overflow connection of Ø 40 mm.

FOR CONCRETE POOLS





	Code	Standard Pack	Standard weight in kg	Standard volume in m³
NORM 17,5L skimmer				
White	58707	1	5.61	0.182
Beige	58707CL090	1	5.61	0.182
Light grey	58707CL129	1	5.61	0.182
Anthracite grey	58707CL144	1	5.61	0.182



FOR LINER AND PREFABRICATED POOLS



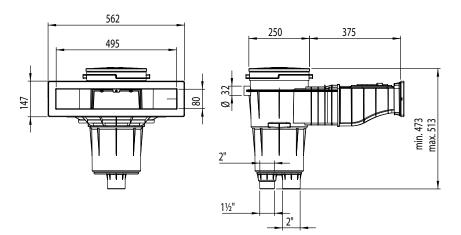




	Mile		3	-	
٩	₩			P	
U		-			
- 1	_				
		T			

	Code	Standard Pack	Standard weight in kg	Standard volume in m³
For prefabricated pools with inserts				
White	56176	1	5.61	0.182
Beige	56176CL090	1	5.61	0.182
Light Grey	56176CL129	1	5.61	0.182
Anthracite Grey	56176CL144	1	5.61	0.182
For prefabricated pools without inserts				
White	56299	1	5.61	0.182
Beige	56299CL090	1	5.61	0.182
Light Grey	56299CL129	1	5.61	0.182
Anthracite Grey	56299CL144	1	5.61	0.182
NORM 6° for prefabricated pools				
with inserts	57114	1	5.61	0.182









ABS SKIMMERS

17.5 L skimmers

- All of the components that are exposed in this range of skimmers come with a UV treatment. Made of ABS, they come with a weir flap and a flow regulator check valve. Bottom suction nozzle connection: 1½" inner thread.
- Simultaneous connection to the main drain: 2" inner thread. Overflow connection: Ø 32 mm. Round cover with spring clip fastening system.
- The height of the cover can be adjusted and turned through an extended throat, so that it sits perfectly flush with the coping stone.
- Leaf trap secured to base by means of a bayonet mount. In-built weir flap housing. Recommended flow rate: 7.5 m³/h.
- It is recommended that one skimmer be installed for every 25 m² of water surface area.



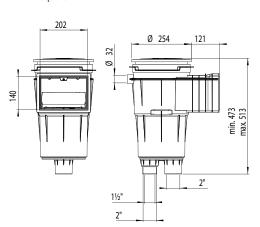
Skimmer with standard mouth opening





FOR CONCRETE POOLS

	Code	Standard Pack	Standard weight in kg	Standard volume in m³
With square lid	11306	1	4.20	0.062





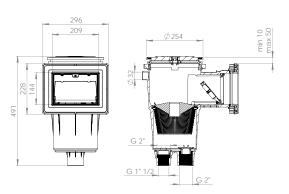
Skimmer with standard opening and face plate

ASTRALPOOL A





	Code	Standard Pack	Standard weight in kg	Standard volume in m³
With square lid	11302	1	5.20	0.062






Skimmer

with standard opening and extended throat



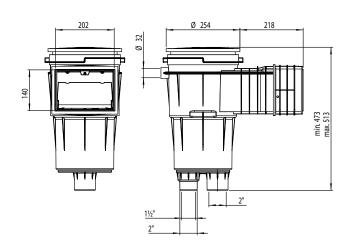






	Code	Standard Pack	Standard weight in kg	Standard volume in m³
With square lid	11307	1	5.90	0.077







Skimmer

with standard opening, extended throat and face plate

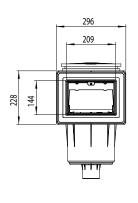


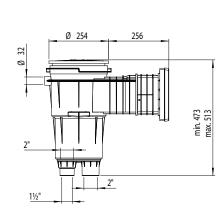




	Code	Standard Pack	Standard weight in kg	Standard volume in m³
With square lid	11303	1	5,75	0.060







FOR CONCRETE POOLS

17.5 L skimmers

Skimmer with wide mouth opening

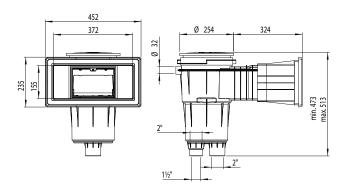








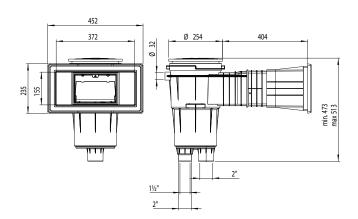
	Code	Standard Pack	Standard weight in kg	Standard volume in m³
With square lid	11304	1	6.24	0.135





Skimmer with extended throat and wide opening

	Code	Standard Pack	Standard weight in kg	Standard volume in m³
With square lid	11305	1	6.90	0.161



Skimmer with standard mouth opening











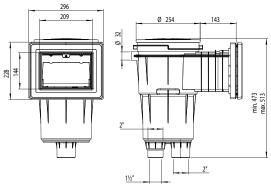
Supplied with adhesive gaskets, flange and screws.

	Code	Standard Pack	Standard weight in kg	Standard volume in m³
Skimmer with square cover				
White	11309	1	5.30	0.062
Beige	11309CL090	1	5.30	0.062
Light Grey	11309CL129	1	5.30	0.062
Anthracite Grey	11309CL144	1	5.30	0.062
Skimmer 6° for polyester pool	with square cover, with insert	s		
White	35664	1	6.00	0.062
Skimmer 6° for polyester pool	with round cover, without inse	erts		
White	68108	1	6.00	0.062
Beige	68108CL090	1	6.00	0.062
Light grey	68108CL129	1	6.00	0.062
Anthracite grey	68108CL144	1	6.00	0.062





Complies with Standards



Skimmer with standard opening and extended throat









FOR LINER AND PREFABRICATED POOLS

Supplied with adhesive gaskets, flange and screws.

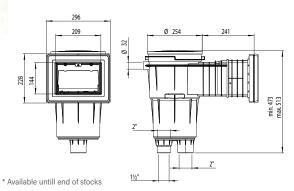
	Code	Standard Pack	Standard weight in kg	Standard volume in m³
With square cover				
White	11310	1	5.90	0.077
Beige	11310CL090	1	5.90	0.077
Light Grey	11310CL129	1	5.90	0.077
Anthracite Grey	11310CL144	1	5.90	0.077



11310CL144



EN 16582-1 EN 16713-2















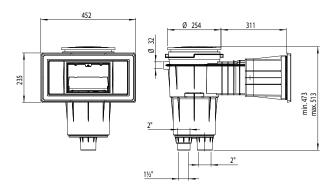
11311CL144

Skimmer with wide mouth opening

FOR LINER AND PREFABRICATED POOLS

Supplied with adhesive gaskets, flange and screws.

	Code	Standard Pack	Standard weight in kg	Standard volume in m³
With square cover				
White	11311	1	6.52	0.135
Beige	11311CL090	1	6.52	0.135
Light Grey	11311CL129	1	6.52	0.135
Anthracite Grey	11311CL144	1	6.52	0.135
With square cover for PARKER models				
White	11317	1	6.52	0.135
Beige	11317CL090	1	6.52	0.135
Light Grey	11317CL129	1	6.52	0.135
Anthracite Grey	11317CL144	1	6.52	0.135
With square cover - 6° for polyester pool				
White	35665	1	6.12	0.135





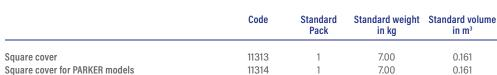


Skimmer with wide opening and extended throat

ASTRALPOOL 🖍

FOR LINER AND PREFABRICATED POOLS

Supplied with adhesive gaskets, flange and screws.









Panel Protect skimmer inside assembly









Skimmers for panel pools. The wide opening assembly should be fitted to the panel from the inside. Supplied with glue. Item 30867 is compatible with EASYCOLOR Inlet sheath item 73166CLXXX to an easy color change of the skimmer embellisher and the floater. This sheath could be installed without change the skimmer mouth what is very practical to renew or upgrade pools.

DR. C.	17.5 I Panel Protect skimmer wide opening, square cover
Complies with Standards EN 16582-1 EN 16713-2	Glue for ABS

	Code	Standard Pack	Standard weight in kg	Standard volume in m³
17.5 I Panel Protect skimmer	00007		0.00	0.440
wide opening, square cover	30867	1	6.20	0.116
Glue for ABS	30884	25	5.05	0.12



Skimmer SPS 250





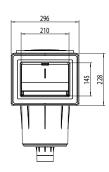
FOR LINER AND PREFABRICATED POOLS

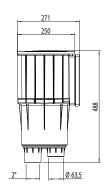
17.5 I skimmer with a length (250 mm) suitable for installation in pools made of expanded polystyrene blocks. In addition, thanks to its configuration, it brings the water level up to the edge of the finish. Manufactured in white ABS with UV treatment, the SPS 250 incorporates a gate, flow regulator and leaf collection basket. Recommended flow: 7.5m3/h. Install a skimmer every 25 m2 of water surface. Ø 63 mm and 2" bottom connections, Ø 32 mm excess water connection. .



	Code	Standard Pack	Standard weight in kg	Standard volume in m³
Skimmer with inserts	58382	1	3.50	0.037









ABS SKIMMERS

Filtering skimmer

Filtering Skimmer





73161 73162 73163

DESCRIPTION

17.5 L skimmer with cartridge system integrated. Made of ABS with UV treatment. Incorporate gate, regulator lid height, skimmer basket and 2 cartridge filters. Upper access water connection Ø 32 m, bottom connections of Ø 63 mm and lateral of Ø 50 mm. Lateral connections are for connecting suction nozzles.

The color change is proposed with an inlet sheath, both the embellisher and the floater. This sheath could be installed without changing the skimmer mouth what is very practical to renew or upgrade pools.

FOR CONCRETE POOLS



	Code	Standard Pack	Standard weight in kg	Standard volume in m³
Filtering skimmer - white				
Filtering skimmer with 2 cartridges 16 m ³	73158	1	12	0.32
Filtering skimmer with 2 cartridges 20 m ³	73161	1	13	0.32



73164 73165

FOR LINER AND PREFABRICATED POOLS





	Code	Standard Pack	Standard weight in kg	Standard volume in m ³
Prefabricated pools - white ⁽¹⁾				
Filtering skimmer with 2 cartridges 16m3	73159	1	12	0.32
Filtering skimmer with 2 cartridges 20m ³	73162	1	13	0.32
Panels pools - white				
Filtering skimmer with 2 cartridges 16m ³	73160	1	12.5	0.32
Filtering skimmer with 2 cartridges 20m ³	73163	1	13.5	0.32
Cartridge				
Cartridge 16 m³/h - 15 microns	73164	1	1.64	0.02
Cartridge 20 m³/h - 15 microns	73165	1	2.24	0.026

Can be complemented with EASYCOLOR color covers, code 73166.



Complies with Standar EN 16713-1



Complies with Standards EN 16582-1 EN 16713-2

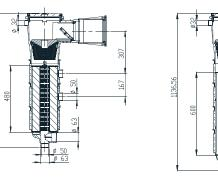


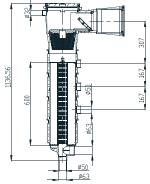
73166CL129

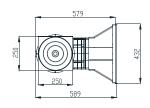




73166CL090







(1) Codes 73159 and 73162 will be delivered with 2 sets of screws - DIN 7982 A4 5.5x25 and 32.



- All of the components that are exposed in this range of skimmers come with a UV treatment.
- Made of ABS, they come with a weir flap and a flow regulator check valve.
- Bottom suction nozzle connection: 11/2" inner thread, 2" outer thread.
- Simultaneous connection to the main drain: Ø 50 mm inner wall.
- Overflow connection: Ø 40 mm.
- Leaf trap.
- Recommended flow rate: 7.5 m³/h.
- It is recommended that one skimmer be installed for every 25 m² of water surface area.
- All skimmers come in two different models: the model with inserts and the PARKER model, which is supplied with self-tapping screws.

Skimmer with standard mouth opening



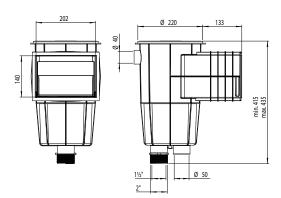




00249CL144



	Code	Standard Pack	Standard weight in kg	Standard volume in m³
With round lid - White	00249	1	2.95	0.059
With round lid - Beige	00249CL090	1	2.95	0.059
With round lid - Light grey	00249CL129	1	2.95	0.059
With round lid - Anthracite grey	00249CL144	1	2.95	0.059
With square lid	00250	1	3.15	0.059



Skimmer with standard mouth opening









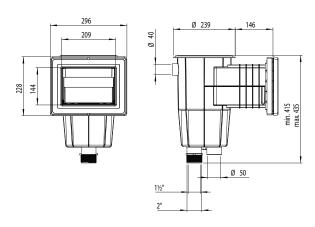




FOR LINER AND PREFABRICATED POOLS

Supplied with adhesive gasket, bi-injection moulded frame, flange and screws.

	Code	Standard Pack	Standard weight in kg	Standard volume in m³
Comes with round snap-on cover				
White	01461	1	4.0	0.059
Beige	01461CL090	1	4.0	0.059
Light Grey	01461CL129	1	4.0	0.059
Anthracite Grey	01461CL144	1	4.0	0.059
Comes with square snap-on cover				
White	01462	1	4.2	0.059



Skimmer with wide mouth opening

ASTRALPOOL 🖍







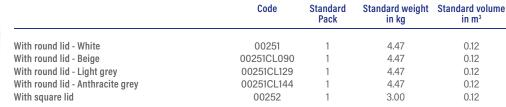
00251CL090

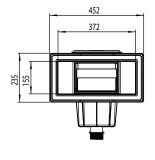


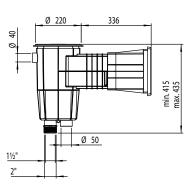


00251CL144











Skimmer with wide mouth opening







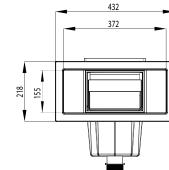


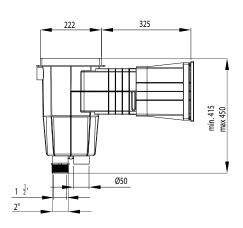


Supplied with adhesive gaskets, flange and screws.

	Code	Standard Pack	Standard weight in kg	Standard volume in m ³
Round cover, small embellisher				
White	01463	1	5.28	0.12
Square cover with round faceplate, small	embellisher			
White	01464	1	5.28	0.12
Square cover with square faceplate, big er	mbellisher that co	vers the fla	nge	
White	34413	1	5.04	0.12
Beige	34413CL090	1	5.04	0.12
Light Grey	34413CL129	1	5.04	0.12
Anthracite Grey	34413CL144	1	5.04	0.12









Skimmer for polyester pools

with wide mouth

ASTRALPOOL A



FOR LINER AND PREFABRICATED POOLS

15L skimmer, square cover. This skimmer doesn't include gaskets. The installer should insure water tightness between the skimmer and the polyester.







Panel Protect skimmer



FOR LINER AND PREFABRICATED POOLS



Supplied with adhesive gaskets, flange and screws. Skimmers specially designed for panel pools. The wide opening assembly should be fitted to the panel from the inside. Supplied with glue. Item 30866 is compatible with EASYCOLOR Inlet sheath item 73166CLXXX to an easy color change of the skimmer embellisher and the floater. This sheath could be installed without change the skimmer mouth what is very practical to renew or upgrade pools.

UNICE AT 18502-1 EN	
Complies with Standards EN 16582-1 EN 16713-2	

	Code	Standard Pack	Standard weight in kg	Standard volume in m³
15 I Panel Protect skimmer				
wide opening, square cover	30866	1	5.13	0.116
Glue for ABS	30884	1	0.20	0.001



Floating skimmer

ASTRALPOOL 🔨

PANELS

FOR LINER AND PREFABRICATED POOLS

Diameter 160 mm. Maximum flow rate: 5 m 3 /h. Ø 32 mm and Ø 38 mm outer connections. With plastic support clamp designed for panel pools.

Code	Standard Pack	Standard weight in kg	Standard volume in m³
16573	1	1.3	0.024


Skimmer accessories

Covers for 15 | skimmers





00249-0600CL144



FOR ALL TYPES OF POOLS

	Code	Standard Pack	Standard weight in kg	Standard volume in m³
Round cover, round face plate				
Beige	00249-0600CL090	23	7.9	0.069
Light grey	00249-0600CL129	23	7.9	0.069
Anthracite grey	00249-0600CL144	23	7.9	0.069
Round cover, square face plate				
Beige	00249-0700CL090*	13	6.9	0.069
Light grey	00249-0700CL129*	13	6.9	0.069
Anthracite grey	00249-0700CL144*	13	6.9	0.069

^{*} Compatibles with level regulator 15862 for a color customization of the level regulator.

Covers for 17.5 I skimmers

EASYCOLOR - Inlet Sheath







05280-0600CL129

05280-0600CL144



05280-0700CL144

FOR ALL TYPES OF POOLS

	Code	Standard Pack	Standard weight in kg	Standard volume in m ³
Round cover, round face plate				
Beige	05280-0600CL090	15	8	0.069
Light grey	05280-0600CL129	15	8	0.069
Anthracite grey	05280-0600CL144	15	8	0.069
Round cover, square face plate				
Beige	05280-0700CL090	15	8	0.069
Light grey	05280-0700CL129	15	8	0.069
Anthracite grey	05280-0700CL144	15	8	0.069







74035CL1144

74035CL090





for wide mouth skimmers

The EASYCOLOR inlet sheath kit allows to change the color of the skimmers wide mouth items 00251, 00252, 01463, 01464, 11304, 11305, 11311, 11314, and11317, both the embellisher and the floater. This sheath could be installed without change the skimmer mouth what is very practical to renew or upgrade pools. This kit includes inlet sheath, floater, flanges and embellisher.



73166CL129



73166CL090



73166CL1144

		rack	шку	111 1115
Beige - inlet sheath	74035CL090	1	1.22	0.022
Light grey - inlet sheath	74035CL129	1	1.22	0.022
Anthracite grey - inlet sheath	74035CL144	1	1.22	0.022
For Filtering Skimmer and Panel Pro	otect Skimmer			
Light grey - inlet sheath	73166CL129	1	1.22	0.02
Anthracite - inlet sheath	73166CL144	1	1.22	0.02
Beige - inlet sheath	73166CL090	1	1.22	0.02

Code

Standard

Standard weight Standard volume



ABS SKIMMERS

Skimmer accessories

Double gasket kits for skimmers





FOR LINER AND PREFABRICATED POOLS

Kits made up of a double gasket and the screws necessary for the installation of skimmers in panel pools. Made of TPE, the kit enables the installation of various accessories in pool shells and protects the panelling from coming into contact with water. Easy to install. Prevents corrosion of the panelling in the area that has been die cut.



	Code	Standard Pack	Standard weight in kg	Standard volume in m³
Inserts for wide openings	14516-0500	50	-	0.070
Self-tapping screws for wide openings	14516-0600	50	-	0.070
Inserts for standard openings	27124-0500	80	-	0.035
Self-tapping screws for standard openings	27124-0600	80	-	0.035
Inserts for Norm openings	57289-0500	40	-	0.070
Self-tapping screws for Norm openings	57289-0600	40	-	0.070
Inserts for UNIK openings	74846-0500	20	-	0.070
Self-tapping screws for UNIK openings	74846-0600	20	-	0.070



Extension ring 15 I skimmer cover

ASTRALPOOL 🖍



FOR CONCRETE POOLS

Additional extension ring to increase the distance between the 15 l skimmer and the lid. Additional distance of 25 mm. Made of ABS. The height can be increased by overlaying various connections. It can also be slightly tipped to be level with the ground.

Code	Standard Pack	Standard weight in kg	Standard volume in m ³
19919	17	4.08	0.069



Extension ring 17.5 I skimmer cover

ASTRALPOOL 🔨



FOR CONCRETE POOLS

Additional ring for better adjusting and levelling the 17.5 I skimmer lid to the deck level. Additional distance of 20 mm. Made of white ABS. The height can be increased by overlaying various connections. It can also be slightly tipped to be level with the ground.

Code	Standard Pack	Standard weight in kg	Standard volume in m ³
18153	17	4.70	0.06



Skimmer accessories



Floating weir assembly in ABS

ASTRALPOOL ^

FOR ALL TYPES OF POOLS

ABS SKIMMERS

Float set with strainer basket in white ABS. Its utility is to retain the filtered leaves in the basket.

	Code	Standard Pack	Standard weight in kg	Standard volume in m³
For 15 l skimmers	00253	12	20.5	0.207
For 17.5 l skimmers	05703	12	20.5	0.207



Prefilters for skimmer basket



FOR ALL TYPES OF POOLS

Hygienic disposable prefilters for any type of skimmer (with baskets up to Ø 24 cm). They retain the waste that builds up in the skimmer basket. This protects the pump and the filter therefore performs better.

	Code	Standard Pack	Standard weight in kg	Standard volume in m ³
12 units per box	042745	12	0.40	0.006

SLIM skimmer

CI IM. LI

SLIM: High water level skimmer













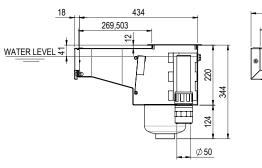
Complies with Standards

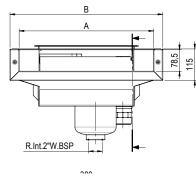


FOR CONCRETE POOLS

High water level skimmer allows high water level in the pool (+/- 4 cm) giving an infinite pool effect. The water line is located very close to the top of the pool. Entirely made of AISI-316L. All models are equipped with Ø50 mm overflow and have a housing to mount a water level regulator - item 73453 - not included. Also compatible with the most standard water levels of the market. With connection for equipotential connection. It also includes flanges for prefabricated pools. Recommended flow 7.5 m³/h. Basket capacity 1.2 L.

	Code	Standard Pack	Standard weight in kg	Standard volume in m³
Mouth width 500 mm	73501	1	14.80	0.136
Mouth width 650 mm	73502	1	15.20	0.169









Complies with Standar EN 13451-1-3

UNE TO PRESENT EN

Complies with Standard

SLIM: S.S. Skimmer A-500 & A-650

Large mouth

ASTRALPOOL A



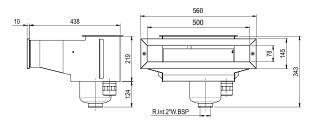


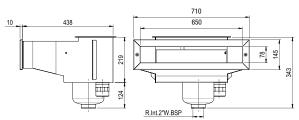
FOR CONCRETE AND LINER POOLS

In AISI-316L stainless steel. With Ø50mm overflow, basket and lid in stainless steel, both included. It has accommodation to mount the level regulator valve 73453 (see page 113). With connection for equipotential connection. Flow recommended 7.5 m³ / h. Items 56313 and 56316 includes flanges for liner applications. Also exist with 6° inclination: items 72744 and 72743 see page 109. Water level +/- 8 cm. Basket capacity 1.2L.



	Code	Standard Pack	Standard weight in kg	Standard volume in m ³
Mouth width 500 mm	56313	1	14.84	0.136
Mouth width 650 mm	50515	1	14.04	0.130





STAINLESS STEEL SKIMMERS

Stainless steel skimmers

SLIM: S.S. Skimmer A-500

Large mouth

ASTRALPOOL A





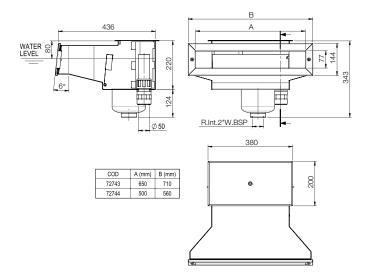




FOR POLYESTER POOLS

In AISI-316L stainless steel. With Ø 50 mm overflow, basket and lid in stainless steel, both included. It has accommodation to mount the level regulator valve 73453 (see page 113). With connection for equipotential connection. Flow recommended 7.5 m³ / h. Water level +/- 8 cm. basket capacity 1,2L.

	Code	Standard Pack	Standard weight in kg	Standard volume in m³
Mouth width 500 mm, 6° inclination	72744	1	14.84	0.136
Mouth width 650 mm, 6° inclination	72743	1	14.84	0.136



Full A-100 Skimmer S.S.

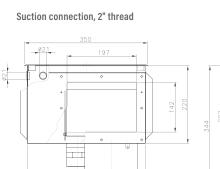


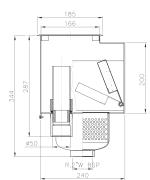


Complies with Standards

FOR CONCRETE POOLS

In AISI-316L stainless steel. With Ø 50mm overflow. Stainless Steel basket and lid included. Basket capacity $1.2\ L.$ Comes with housing for assembling the 00256 level regulator valve (see page 113). With connection for an equipotential outlet. Recommended flow rate: 7.5 m³/h. Does not include trim code 00255. For liner, prefabricated and panel pools use coupling kit 07525 not included.





Code	Standard Pack	Standard weight in kg	Standard volume in m ³
00254	1	8.4	0.04



STAINLESS STEEL SKIMMERS

Stainless steel skimmers

Decorative face plate

ASTRALP00













For skimmer 00254. Made of AISI-316L stainless steel.

Code	Standard Pack	Standard weight in kg	Standard volume in m³
00255	1	0.62	0.003

A-201 skimmer body

ASTRALPOOL 🖍

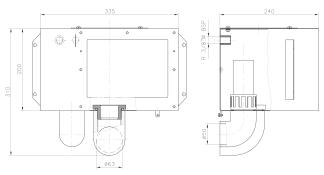


FOR CONCRETE POOLS

FOR CONCRETE POOLS

In AISI-316L stainless steel. With Ø 50mm overflow. Skimmer housing without telescopic lid. Comes with housing for assembling the 00256 level regulator valve (see page 113). With connection for an equipotential outlet. Basket can be removed from front. Does not include trim code 07251. Ø 63 mm suction connection. For liner, prefabricated and panel pools use coupling kit 07525 not included.

Code	Standard Pack	Standard weight in kg	Standard volume in m³
07520	1	6.51	0.04



A-202 skimmer body

ASTRALPOOL

Standard weight Standard volume

in kg

5.25

in m³

0.04

FOR CONCRETE POOLS

In AISI-316L stainless steel. With Ø 50 mm overflow. Skimmer housing without telescopic lid. With earth connection. Basket can be removed from front. Does not include trim code 07251. For liner, prefabricated and panel pools use coupling kit 07525 not included.

Code

Standard

Pack



Ø 63 mm suction co	onnection	07610
310	247	240

Stainless steel skimmers

Basket for A-201 and A-202 skimmers









FOR CONCRETE POOLS

Basket in AISI-316L stainless steel. Includes face plate for direct removal through skimmer opening. Basket

Code	Standard Pack	Standard weight in kg	Standard volume in m³
07521	1	2.19	0.02

A-400 skimmer body



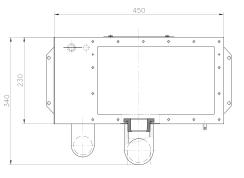



FOR CONCRETE POOLS

In AISI-316L stainless steel. With Ø 50mm overflow. Skimmer housing without telescopic lid. Comes with housing for assembling the 00256 level regulator valve (see page 113). With connection for an equipotential outlet. For liner, prefabricated and panel pools use coupling kit 07526 not included.



	Code	Standard Pack	Standard weight in kg	Standard volume in m³
Ø 63 mm suction connection	07523	1	8.0	0.06







Basket for A-400 skimmer

ASTRALPOOL A



FOR CONCRETE POOLS

Direct removal through skimmer throat. Wide model. In AISI-316L stainless steel. Basket capacity 11L.

Code	Standard Pack	Standard weight in kg	Standard volume in m³
07522	1	3.5	0.04

Stainless steel skimmers accessories

Coupling kit

for stainless steel skimmers





FOR LINER AND PREFABRICATED POOLS

For liner, prefabricated and panel pools. Includes: 2 elastic gaskets, AISI-316 stainless steel frame and screws for assembling.

	Code	Standard Pack	Standard weight in kg	Standard volume in m³
For A-100, A-201 and A-202 skimmers				
(00254, 07520 and 07610)	07525	1	0.78	0.002
For A-400 skimmer (code 07523)	07526	1	1.13	0.01



Stainless Steel embellisher

for Skimmers

ASTRALPOOL 🖍

FOR LINER AND PREFABRICATED POOLS

AISI-316L embellishers for ABS skimmers. Includes flange, screws and gaskets.

	Code	Standard Pack	Standard weight in kg	Standard volume in m³
ABS standard mouth skimmers items 01461 (15L), 01462 (15L), 11309 (17.5L), 11310 (17.5L)	56344	1	1.5	0.004
ABS wide mouth skimmers items 01463 (15L), 01464 (15L), 11311 (17.5L), 11313 (17.5L)	56340	1	1.87	0.005
ABS skimmer NORM item 56176	74101	1	1.76	0.001



74101

Telescopic lid

FOR CONCRETE POOLS

ASTRALPOOL A

Complies with Standard



In AISI-316L stainless steel. For models A-201, A-202 and A-400. $180 \times 180 \text{ mm}$ lid. Adjustable height from 60 to 110 mm.



POOL SHELI FOLIIPMENT

Level regulators



Universal level regulator

ASTRALPOOL 🔨

FOR ALL TYPES OF POOLS

Made of ABS. May be connected from the bottom or side, as required. Semi-die cut outlets to the pool so that the most suitable connection can be made. Adjustable lid height and level. For all types of skimmers. Cover color can be changed using the 15L skimmers covers from page 105.

Code	Standard Pack	Standard weight in kg	Standard volume in m ³
15862	1	2.0	0.016



Water level regulator valve





FOR CONCRETE POOLS

Can be fitted to all stainless steel skimmers, except for model A-202, 56313-56316-72743-72744-73501-73502. Adjustable opening. 3/8" connection.

 Code	Standard Pack	Standard weight in kg	Standard volume in m ³
00256	1	0.21	0.002



Level regulating valve







FOR CONCRETE POOLS

Level regulator valve compatible with the stainless steel skimmers of SLIM range. Compatible with items: 56313, 56316, 72743, 72744, 73501 73502. With 3/8" side connection and adjustable floater.

Code	Standard Pack	Standard weight in kg	Standard volume in m³
73453	1	0,9	0,008



Pool main drains information

Pool main drains information

EN 16713-02: 2016 - main drains

RISK OF ENTRAPMENT

How to prevent it?

ANT	1_1	וסחו	rev.	COI	/ED
AINI	I – V	UR	\square	-	

Number of main drains per pool: 1.

NEW POOL NON ANTI-VORTEX COVER

Number of main drains per pool: **2** balanced main drains, **distanced at minimum 1 meter**.

And **if any** of the **2 main drains** is **blocked**, the remaining **one should be able to absorb 100%** of the installation flow.

POOL RENOVATION

WITH MAIN DRAIN BODY CHANGE

Applies new pool rules.

UNCHANGED MAIN DRAIN BODY

Install an anti-vortex grille on pre-installed main drain.

CAVITY DIMENSION

Main drain should respect a certain cavity dimensions according to a mathematical rule.

SION a machematica mate

OTHERS

Other requisites are considered to define that a main drain in compliant

with EN, like design.

e.g. the design of the grill to avoid human body parts or hair entrapment.

Suction rate: insure a maximum of 0.5 m/s paragraph 4.6.1

Only with the fulfillment of all requisites of the standard, a Compliance Certification can be delivered!

^{*}Anti-vortex plate is a special component installed in the suction line to control the turbulence in a flowing fluid. These plates allows to control the velocity of the fluid thus preventing cavitation in the fluid according to UNE-EN 13451-3.



ABS MAIN DRAINS

NORM main drains

- All main drains in the range are supplied with UV protection.
- To prevent the risk of suction, install the main drains according to local regulations.
- Recommended use: Maximum suction rate of 0.5 m/s.

NORM main drain





56379CL144

56378

Also available in other colours

DESCRIPTION

Range of main drains suitable for public and private swimming pools. Supplied with flat or antivortex grilles. Manufactured in ABS with UV treatment, fitted with a 2" side outlet and a 1½" bottom outlet connection, bottom outlet covered by semi-die cut tab.

FOR CONCRETE POOLS



	Code	Standard Pack	Standard weight in kg	Standard volume in m³
Antivortex grating - White	56379	4	10.60	0.069
Antivortex grating - Beige	56379CL090	4	10.60	0.069
Antivortex grating - Light Grey	56379CL129	4	10.60	0.069
Antivortex grating - Anthracite Grey	56379CL144	4	10.60	0.069
Flat grating - White	56378	4	10.60	0.069
Flat grating - Beige	56378CL090	4	10.60	0.069
Flat grating - Light Grey	56378CL129	4	10.60	0.069
Flat grating - Anthracite Grey	56378CL144	4	10.60	0.069

FOR LINER AND PREFABRICATED POOLS









Only antivortex main drain



	Code	Standard Pack	Standard weight in kg	Standard volume in m ³	
Antivortex grating with inserts					
White	56382	4	10.60	0.069	
Beige	56382CL090	4	10.60	0.069	
Light Grey	56382CL129	4	10.60	0.069	
Anthracite Grey	56382CL144	4	10.60	0.069	
Antivortex grating without inserts					
White	56383	4	10.60	0.069	
Beige	56383CL090	4	10.60	0.069	
Light Grey	56383CL129	4	10.60	0.069	
Anthracite Grey	56383CL144	4	10.60	0.069	
Flat grating with inserts					
White	56380	4	10.60	0.069	
Beige	56380CL090	4	10.60	0.069	
Light Grey	56380CL129	4	10.60	0.069	
Anthracite Grey	56380CL144	4	10.60	0.069	
Flat grating without inserts					
White	56381	4	10.60	0.069	
Beige	56381CL090	4	10.60	0.069	
Light Grey	56381CL129	4	10.60	0.069	
Anthracite Grey	56381CL144	4	10.60	0.069	



ABS MAIN DRAINS

Standard main drains

Round Ø 290 mm main drain

PARKER model







FOR LINER AND PREFABRICATED POOLS

2" side outlet and 1½" bottom outlet. Specially for liner pools. Built completely in white ABS. Comes with screws in stainless steel and synthetic adhesive gaskets. Side outlet for plug for testing water tightness. Bottom outlet for plug for fitting a hydrostatic valve code 00277 (see page 119) and draifige tube code 21581 (see page 119). Suction speed of 0.5 m/s. Maximum recommended flow rate: 13 m³/h. Fitted flush to pool floor for total drainage.

	Code	Standard Pack	Standard weight in kg	Standard volume in m³
Main drain of ø 290 mm for liner pool	00270	4	5.71	0.044

Round Ø 270 mm main drain

with ABS grating





EN 16582-1



Complies with Standards EN 16582-1

FOR CONCRETE POOLS

Bottom $1\frac{1}{2}$ " and side 2" outlets. Fully manufactured in white ABS. Side outlet for plug to test watertightness. Bottom outlet with plug and possibility of fitting a hydrostatic valve code 00277 (see page 119) and drainage tube code 21581, (see page 119). \emptyset 250mm suction grille. Max. flow rate: 13 m³/h.

	Code	Standard Pack	Standard weight in kg	Standard volume in m ³
Standard thread	01466	4	5.0	0.045

01467 01467CL090

014070



01467CL129 01467CL144

Round Ø 210 mm main drain

with ABS grille

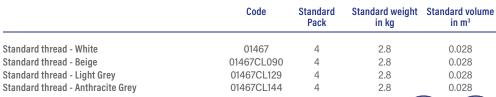
ASTRALPOOL 🖍

DESCRIPTION

 $2^{\prime\prime}$ side outlet. Body and grille in ABS. Comes with self-adhesive gaskets, flange and screws. Maximum recommended flow rate: $13~m^3/h$.

FOR CONCRETE POOLS

Body and grill in ABS. Grill fitted using screws. Max. flow rate: 13 m³/h.







00271CL144



FOR LINER AND POLYESTER POOLS





				XTINEK
	Code	Standard Pack	Standard weight in kg	Standard volume in m³
Ø 210 mm main drain with ABS grille				
White	00271	4	4.0	0.033
Beige	00271CL090	4	4.0	0.033
Light Grey	00271CL129	4	4.0	0.033
Anthracite Grey	00271CL144	4	4.0	0.033
Ø 210 mm main drain with ABS grille, Parker				
White	06474	4	4.0	0.033
Beige	06474CL090	4	4.0	0.033
Light Grey	06474CL129	4	4.0	0.033
Anthracite Grey	06474CL144	4	4.0	0.033
44.0				



Standard main drains

Round Ø 200 mm main drain

with antivortex grille





DESCRIPTION

Manufactured in white ABS material. 2" side outlet and 1½" bottom outlet. Bottom outlet covered by semi-die cut socket, which can be opened as required. Possibility of fitting drainage tube code 21581 (see page 119). Max. flow rate: 13 m³/h.

FOR CONCRETE POOLS





	Code	Standard Pack	Standard weight in kg	Standard volume in m ³
Standard thread	27837	4	2.807	0.033

FOR LINER AND PREFABRICATED POOLS





 Code	Standard Pack	Standard weight in kg	Standard volume in m ³
27125	4	3.543	0.033



Round Ø 200 mm main drain

with flat grille





27839

DESCRIPTION

Made of white ABS. 2" side outlet and $1\frac{1}{2}$ " bottom outlet. Bottom outlet covered by a semi-die cut tab, which may be removed if necessary. A drainage pipe (code drainage code 21581, see page 119). Max. flow rate: $13 \text{ m}^3/\text{h}$..



FOR CONCRETE POOLS



	Code	Standard Pack	Standard weight in kg	Standard volume in m³
Standard thread	27839	4	2.807	0.033









F (1656)	
Complies with Standards	

Code	Standard Pack	Standard weight in kg	Standard volume in m ³
27838	4	3.391	0.033



ABS MAIN DRAINS

Standard main drains

Mini main drain











FOR LINER AND PREFABRICATED POOLS

Side outlet drain assembly with 2" inner thread. Made of white ABS with grille fixed to flange. Suction velocity at grille of 0.5 m/s and flow rate of 11 m³/h. The slots in the grille are no larger than 8 mm, in compliance with regulations. M5 screws and brass inserts for fastening the flange and grille. Can be used in concrete spas and side suction inlets.

	Code	Standard Pack	Standard weight in kg	Standard volume in m³
Mini main drain - White	27814	4	2.64	0.013

Square 210 mm x 210 mm

main drain

ASTRALPOOL



00258 - 00273

FOR CONCRETE POOLS

2" side Outlet. Body and grille in White ABS. Grille fitted using screws. max. flow rate: 13 m³/h





lies with Standards EN 16582-1

FOR LINER AND PREFABRICATED POOLS

With 2" side outlet. Body and grille in ABS. Comes with self-adhesive gaskets, flange and screws. Maximum recommended flow rate: 13 m³/h.



ASTRALPOOL

Code	Standard Pack	Standard weight in kg	Standard volume in m³
00273	4	5.5	0.043



FOR CONCRETE POOLS

Ring support and grille in white ABS. Supplied with grille fixing screws. This grille is for suction chamber done







Ø 200 drain grille in ABS



ABS main drains accessories



ASTRALPOOL 🖍



74097



74097CL090

74097CL129

74097CL144







FOR ALL TYPES OF POOLS

Grille to replace the grilles on already installed main drains in private pools, to meet pool regulations. Made of ABS. Compatible with main drains 01467, 27837, 27839.

	Code	Standard Pack	Standard weight in kg	Standard volume in m ³
Grille				
White	74097	6	3	0.033
Beige	74097CL090	6	3	0.033
Light grey	74097CL129	6	3	0.033
Anthracite grey	74097CL144	6	3	0.033



Hydrostatic valve







FOR CONCRETE AND LINER POOLS

To alleviate the pressure that can build up under the pool shell due to groundwater, it is recommended that a hydrostatic valve and a drainage pipe be fitted to the main drain. Hydrostatic valve to be fitted to the 2" bottom outlet on main drains. Made of white ABS, with stainless steel screw and spring. 11/2" male thread...

 Code	Standard Pack	Standard weight in kg	Standard volume in m ³
00277	50	2.63	0.01



Drainage pipe







FOR CONCRETE AND LINER POOLS

Drainage pipe with 11/2" BSP thread connection for main drains with code numbers 01466, 27837 and 27839. Made of ABS.

 Code	Standard Pack	Standard weight in kg	Standard volume in m³
21581	24	3.54	0.021



STAINLESS STEEL MAIN DRAINS

STYLE main drains

STYLE main drain

in stainless steel. Outlet 2"





75180, 75181 75184, 75185

DESCRIPTION

Range of main drains manufactured in full SS AISI-316L, fitted with an 2" side outlet connection.

The entire range shares the same main body, with different grating options, flat or antivortex and round or square grilles.

For liner aplications come with gaskets and screws.

Maximum flow rate: 13 m³/h.



75182, 75183 751866, 75187

FOR CONCRETE POOLS



	Code	Standard Pack	Standard weight in kg	Standard volume in m³
Round 2" - Antivortex grating	75180	1	3.97	0.026
Round 2" - Flat grating	75181	1	3.7	0.026
Square 2" - Antivortex grating	75182	1	4.2	0.026
Square 2" - Flat grating	75183	1	3.96	0.026

SCOMMEN

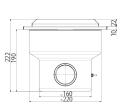


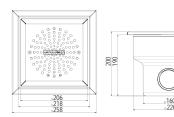
Complies with Standards UNE-EN 16582-1 UNE-EN-16713-2

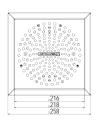
FOR LINER AND PREFABRICATED POOLS



	Code	Standard Pack	Standard weight in kg	Standard volume in m³
Round 2" - Antivortex grating	75184	1	4.06	0.026
Round 2" - Flat grating	75185	1	3.79	0.026
Square 2" - Antivortex grating	75186	1	4.3	0.026
Square 2" - Flat grating	75187	1	4.05	0.026

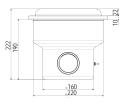





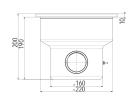


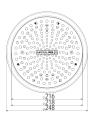
75182-75186

75183-75187









75180-75184

75181-75185



Standard stainless steel main drains

Round main drain

in stainless steel. 2" outlet







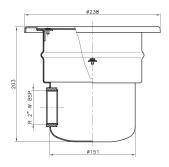
26196



FOR CONCRETE POOLS

2" side outlet. Made of stainless steel. AISI-316L. Grille fitted using screws. Maximum flow rate: 13 m³/h.

	Code	Standard Pack	Standard weight in kg	Standard volume in m³
2" side outlet" 2" side outlet and 1½"	00268	1	2.56	0.02
bottom outlet connection	26196	1	2.80	0.02



Round main drain in stainless steel

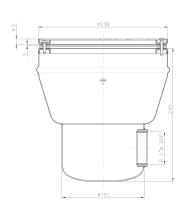




FOR LINER AND PREFABRICATED POOLS

2" side outlet. Made of AISI-316L stainless steel. Grille fitted using screws. Comes with gaskets, flange and screws. Maximum recommended flow rate: 13 m³/h.









Standard stainless steel main drains

Main drain with square cover

in stainless steel. Outlet 1 1/2"



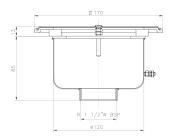




FOR CONCRETE POOLS

Bottom outlet 1½". Manufactured in stainless steel. AISI-316L Antivortex lid. Can be used in concrete and prefabricated pools with an 00276 adapter. Maximum flow rate: 6 m³/h.

	Code	Standard Pack	Standard weight in kg	Standard volume in m³
Bottom 1½" outlet	08463	1	1.14	0.01



Main drain with square cover

in stainless steel, 2" outlet

ASTRAL POOL 🔨

ASTRALPOOL



FOR CONCRETE POOLS

2" side outlet. Manufactured in stainless steel. AISI-316L. Antivortex lid. Can be used in concrete and prefabricated pools with a 00276 adapter (see page 124). Maximum flow rate: 6 m³/h.

Code	Standard Pack	Standard weight in kg	Standard volume in m ³
00269	1	1.14	0.01





th Standard Complies with Standards 151-1-3 EN 16582-1 FN 16713-2

FOR CONCRETE POOLS

Support ring in white plastic, grille in AISI-316L stainless steel. Supplied with grille fixing screws. Maximum recommended flow rate: $13 \text{ m}^3/\text{h}$.





Ø 300 drain grille in stainless steel

Ø 200 drain grille in stainless steel



FOR CONCRETE POOLS

Support ring in aluminium, grille in AISI-316L stainless steel. Supplied with grille fixing screws. Maximum recommended flow rate: $27 \text{ m}^3/\text{h}$.

Code	Standard Pack	Standard weight in kg	Standard volume in m³
00282	4	5.8	0.02



STAINLESS STEEL MAIN DRAINS

Standard stainless steel main drains



Drain grille in stainless steel

ASTRALPOOL 🔨



FOR CONCRETE POOLS

Designed for concrete pools. Support frame and grille in polished stainless steel. Supplied with fixing screws. Other sizes can be made to order.

		Code	Standard Pack	Standard weight in kg	Standard volume in m ³
AISI-304L					
Size (mm)	Max. recommended flow rate				
200 x 200	15 m ³ /h (0.5 m/s)	00284	1	1.2	0.01
300 x 300	43 m ³ /h (0.5 m/s)	00285	1	2.2	0.01
400 x 400	83 m ³ /h (0.5 m/s)	00286	1	4.0	0.03
500 x 500	136 m³/h (0.5 m/s)	00287	1	4.5	0.04
AISI-316L					
Size (mm)	Max. recommended flow rate				
200 x 200	15 m ³ /h (0.5 m/s)	30764	1	1.2	0.01
300 x 300	43 m ³ /h (0.5 m/s)	30765	1	2.2	0.01
400 x 400	83 m ³ /h (0.5 m/s)	30766	1	4.0	0.03
500 x 500	136 m ³ /h (0.5 m/s)	30767	1	4.5	0.04

STAINLESS STEEL MAIN DRAINS

Stainless steel main drains accessories

Grille for S.S. main drains

for pool standard compliance





74807 74808

UNE-EN-16713-2

DESCRIPTION

Grille to replace the grilles on already installed main drains in private pools, to meet pool regulations. Made of SS AISI-316L.

FOR CONCRETE POOLS



	Code	Standard Pack	Standard weight in kg	Standard volume in m ³
Antivortex main drain grille Compatible with main drains 00268, 26196	74807	1	0.8	0.017

FOR LINER AND PREFABRICATED POOLS



Grille to replace the grilles on already installed main drains in private pools, to meet pool regulations. Made of SS AISI-316L. Compatible with main drains 00275, 26197.

	Code	Standard Pack	Standard weight in kg	Standard volume in m³
Antivortex main drain grille (Liner) Compatible with main drains 00275, 26197	74808	1	0.8	0.017



Stainless steel main drains accessories



Adaptor kit for main drain

ASTRALPOOL 🖍

FOR LINER AND PREFABRICATED POOLS



For main drain 00269. Comes with gaskets, flange and screws. Flange in AISI-316L stainless steel.

 Code	Standard Pack	Standard weight in kg	Standard volume in m³
00276	40	9.7	0.01



69173



69174

Stainless Steel embellisher

for ABS main drains

ASTRALPOOL 🔨

FOR LINER AND PREFABRICATED POOLS



AISI-316L embellishers for ABS main drains. It includes screws.

	Code	Standard Pack	Standard weight in kg	Standard volume in m³
For ABS main drain 00270	69173	1	1.44	0.001
For ABS main drain 00271	69174	1	1.21	0.003

NORM return inlet nozzles

NORM return inlet nozzle





56498

DESCRIPTION

Range of inlets suitable for installation in public and private pools. Manufactured in white ABS with UV treatment

FOR CONCRETE POOLS





56499CL129

7

FOR LINER AND PREFABRICATED POOLS



Code

Standard



Standard weight Standard volume

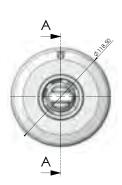
Range of inle


56499CL144

Range of inlets suitable for installation in public and private pools. Manufactured in ABS with UV treatment.

	Code	Standard Pack	Standard weight in kg	Standard volume in m³
For prefabricated/liner pools				
White	56499	12	4.5	0.020
Beige	56499CL090	12	4.5	0.020
Light Grey	56499CL129	12	4.5	0.020
Anthracite Grey	56499CL144	12	4.5	0.020
For prefabricated pools				
White	56500	24	4.5	0.020
Beige	56500CL090	24	4.5	0.020
Light Grey	56500CL129	24	4.5	0.020
Anthracite Grey	56500CL144	24	4.5	0.020









Multiflow return inlet nozzles

Multiflow system

- The inlet's eyeball is supplied pre-marked with a number of diameters (14-20 and 25). With the help of a punch (also supplied with the inlet) one of the diameters can be cut out at the time of installation.
- Max. recommended flow rate for a max. flow of 4 m/s: Ø 14 mm = $2.2 \text{ m}^3/\text{h}$, Ø $20 \text{ mm} = 4.5 \text{ m}^3/\text{h}$, Ø $25 \text{ mm} = 7 \text{ m}^3/\text{h}$











00295CL129





00295CL144



Multiflow return inlet nozzle

ASTRALPOOL

FOR CONCRETE POOLS

Outer 2" thread and Ø 50 mm inner wall to be glued. Made of ABS. Recommended for installation with wall conduits: codes 15658 and 15659.

	Code	Standard Pack	Standard weight in kg	Standard volume in m³
White	00295	24	4.35	0.020
Beige	00295CL090	24	4.35	0.020
Light Grey	00295CL129	24	4.35	0.020
Anthracite Grey	00295CL144	24	4.35	0.020







00298CL144



Multiflow return inlet nozzle to be glued

ASTRALPOC

FOR CONCRETE POOLS

To be glued to Ø 63 mm PN 6 outer wall and Ø 50 mm inner wall. Made of ABS. Recommended for installation with wall conduits: code numbers 15661 and 15660.

	Code	Standard Pack	Standard weight in kg	Standard volume in m³
White	00298	24	4.24	0.020
Beige	00298CL090	24	4.24	0.020
Light Grey	00298CL129	24	4.24	0.020
Anthracite Grey	00298CL144	24	4.24	0.020

Multiflow return inlet nozzles

Multiflow threaded return inlet nozzle for liner pools





00330CL129







00330CL144





FOR LINER AND PREFABRICATED POOLS

Outer 2" thread, Ø 50mm inner. For liner pools. Comes in ABS, with gaskets and screws. Installation with bushing 15662 or 15663 is recommended (see page 148).

	Code	Standard Pack	Standard weight in kg	Standard volume in m ³
White	00330	12	4.5	0.020
Beige	00330CL090	12	4.5	0.020
Light Grey	00330CL129	12	4.5	0.020
Anthracite Grey	00330CL144	12	4.5	0.020

17383CL090

17383CL129

17383CL144



Multiflow return inlet nozzle



0.020

0.020

0.020



17383



17383CL129



17383CL090

17383CL144

Range of inlets suitable for installation in public and private pools. Manufactured in ABS with UV treatment.

s. Parker

FOR LINER AND PREFABRICATED POOLS

For prefabricated pools
White
Beige
Light Grey

Anthracite Grey



24

24

24

4.5

4.5

4.5





Multiflow threaded return inlet nozzle







00334CL129

00334CL090

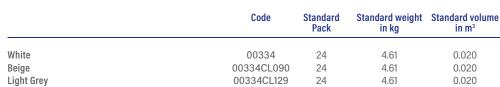
00334CL144

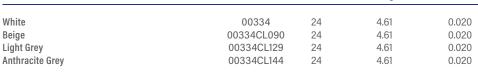


EN 16582-1 EN 16713-2

FOR LINER AND PREFABRICATED POOLS

Outer 2" thread and Ø 50 mm inner wall to be glued. Made of ABS.







Multiflow return inlet nozzles

Multiflow threaded return inlet nozzle. Parker model. ASTRALPOOL





FOR LINER AND PREFABRICATED POOLS

2" external thread, Ø 50 mm inner wall with Parker system. (Self-tapping screws). For installation with wall conduits code 15664 or 15665 (see page 148).

Code	Standard Pack	Standard weight in kg	Standard volume in m³
06498	20	4.72	0.021



Multiflow return inlet to be glued





FOR CONCRETE POOLS

To be glued to a Ø 50 mm PN 10 pipe. Made of white ABS.





Multiflow threaded return inlet nozzle





FOR LINER AND PREFABRICATED POOLS

2" outer thread, 11/2" inner thread. Made of white ABS. Comes with gaskets. The slots in the grille are no larger than 8 mm.





Multiflow return inlet nozzle for panel pools





FOR LINER AND PREFABRICATED POOLS

Inlets specially designed for installation in panel pools between 10 and 15 cm thick. To be glued to a Ø 50 mm pipe. Made of white ABS. Comes with gaskets.







Multiflow return inlet nozzles



Multiflow return inlet nozzle for prefabricated pools

ASTRALPOOL 🔨

FOR LINER AND PREFABRICATED POOLS



Code	Standard Pack	Standard weight in kg	Standard volume in m³
 00338	18 u	5.7	0.021

ABS NOZZLES

Return inlet nozzles



Return inlet nozzle

for prefabricated pools with liner









The diameter of the outer wall has a smaller diameter than other models so that it fits better in curved walls.

NR. 13 16582-1 ENGS
Complies with Standards
EN 16582-1
EN 16713-2

	Code	Standard Pack	Standard weight in kg	Standard volume in m³
Threaded 1½" BSP return nozzle	32450	24	7.1	0.021



Return inlet nozzle

with Ø 20 mm ball to be glued

ASTRALPOOL



FOR CONCRETE POOLS

Manufactured in white ABS. To be glued to a Ø 50 mm PN 10 pipe.







Pool floor nozzles

3" adjustable return inlet nozzle for pool floor





Mada

DESCRIPTION

Made of white ABS plastic. Suction. For liner and prefabricated pools comes with gaskets, flanges and screws. Flow rate adjusted by turning the grille. Suction surface area: 0.015 m². Outer Ø 295 mm wall. Flow rate (0.4 m/s) 20 m³/h. Max. recommended flow rate compliant with standard EN 13451-1: 26 m³/h (0.5 m/s.).

FOR CONCRETE POOLS





	Code	Standard Pack	Standard weight in kg	Standard volume in m³
Grille in AISI-304 stainless steel	08317	2 2	2.65	0.047
Grille in white ABS	11796		2.65	0.047

FOR LINER AND PREFABRICATED POOLS



	Code	Standard Pack	Standard weight in kg	Standard volume in m³
Grille in AISI-304 Stainless Steel	08316	2 2	2.65	0.047
Grille in white ABS	11795		2.65	0.047

00303CL090 00303CL129

Pool floor nozzle

ASTRALPOOL 🖍

FOR CONCRETE POOLS



All-in-one return inlet and suction nozzle. Adjustable flow rate. Made of ABS plastic and screws in stainless steel. Maximum recommended flow rate compliant with standard EN 13451-1: 12 m³/h.

	Code	Standard Pack	Standard weight in kg	Standard volume in m³
Outer 2" thread, int. Ø 50 mm				
White	00303	24	5.0	0.020
Beige	00303CL090	24	5.0	0.020
Light Grey	00303CL129	24	5.0	0.020
Anthracite Grey	00303CL144	24	5.0	0.020
To glue onto Ø 63 mm PN 6, inner Ø 50 mm	20140	20	4.4	0.021



Pool floor nozzles

Pool floor nozzle for prefabricated pools













FOR LINER AND PREFABRICATED POOLS

Return nozzle. Comes with gaskets, flanges and screws. Adjustable flow rate. Max. flow rate: 12 m³/h

	Code	Standard Pack	Standard weight in kg	Standard volume in m³
2" outer thread and internal Ø 50 mm				
White	00340	12	5.4	0.020
Beige	00340CL090	12	5.4	0.020
Light Grey	00340CL129	12	5.4	0.020
Anthracite Grey	00340CL144	12	5.4	0.020
To be glued Ø 63 mm PN 6 outer wall, Ø 50	mm inner			
White	20139	12	5.4	0.021



22353CL144





Pool floor nozzle with swivel joint

ASTRALPOOL

Swivel body in PVC. Cover in ABS. Adjuster screw in POM. Maximum flow rate of 10 m3/h. Fits to Ø 75 mm piping and wall conduit with code number 21248.

	Code	Standard Pack	Standard weight in kg	Standard volume in m³
White	22353	24	4.1	0.022
Beige	22353CL090	24	4.1	0.022
Light Grey	22353CL129	24	4.1	0.022
Anthracite Grey	22353CL144	24	4.1	0.022



BCN03 pool floor nozzle







FOR LINER AND PREFABRICATED POOLS

Adjustable pool floor return inlet for liner pools. Designed to be glued to the inside of PN6 and PN10 piping. Made of white ABS, with self-tapping screws or with metal inserts. Plastic or stainless steel flange, depending on the model. Maximum flow rate: 9.5 m³/h.

	Code	Standard Pack	Standard weight in kg	Standard volume in m³
PN6, with self-screw	28230	12	3.25	0.031
PN6, with inserts	28231	12	3.55	0.031
PN10, with inserts and stainless steel flange	28502	12	4.54	0.031



Pool floor nozzles

BCN03 adjustable pool floor

nozzle







FOR LINER AND PREFABRICATED POOLS

Pool floor return inlet for liner pools. Thanks to the adjustable feature, its installation in the pool floor is made extremely easy as it can be fitted after the concrete has been laid with wall conduit 43590.

	Code	Standard Pack	Standard weight in kg	Standard volume in m³
With plastic flange inserts	43586	12	2.04	0.033
Plastic self-tapping flange	43587	12	2.04	0.033
With stainless steel flange inserts Self-tapping stainless steel flange	43588 43589	12 12	2.04 2.04	0.033 0.033

ABS NOZZLES

Nozzles for high flow rates

Return inlet/suction nozzle

for high flow rates







FOR CONCRETE POOLS

Return inlet for large flow rates that can also be used as a suction nozzle. Maximum return flow rate of 30m³/h for a maximum flow rate speed of 4 m/s. Maximum suction flow rate of 5 m³/h for a maximum flow rate speed of 0.5 m/s. PVC body. Connection for Ø 75 or Ø 90mm pipe. Inlets can be installed into bushing 43590 (see page 139). Grille can be adjusted in any direction.

 Code	Standard Pack	Standard weight in kg	Standard volume in m³
41520	16	4.20	0.021





Return inlet/suction nozzle

for high flow rates

ASTRAL POOL ()





FOR LINER AND PREFABRICATED POOLS

Return inlet for large flow rates that can also be used as a suction nozzle. Maximum suction flow rate of $30\,\mathrm{m}^3/\mathrm{h}$ for a maximum flow rate speed of 4 m/s. Maximum suction flow rate of 5 m³/h for a maximum flow rate speed of 0.5 m/s. PVC body. Connection for Ø 75 or Ø 90 mm pipe. Inlets can be installed into bushing 43590 (see page 139). Grille can be adjusted in any direction.

	Code	Standard Pack	Standard weight in kg	Standard volume in m³
Panel pools	41518	10	5.50	0.021
Prefabricated pools	41521	12	4.20	0.021

Suction nozzles

Suction nozzle











00300CL144



FOR CONCRETE POOLS

To be glued to Ø 63 mm and Ø 50 mm piping. Maximum pressure: 6 bar. Made of ABS. 11/2" thread. Recommended for installation with wall conduits: code numbers 15661 and 15660.

	Code	Standard Pack	Standard weight in kg	Standard volume in m³
Standard inlet - White	00300	24	3.62	0.020
Standard inlet - Beige	00300CL090	24	3.62	0.020
Standard inlet - Light Grey	00300CL129	24	3.62	0.020
Standard inlet - Anthrachite Grey	00300CL144	24	3.62	0.020







Suction nozzle





FOR CONCRETE POOLS

Outer 2" thread, Ø 50 mm inner wall. Maximum pressure: 6 bar. Made of white ABS with 11/2" threaded plug. Recommended for installation with wall conduits (codes 15658 and 15659).

	Code	Standard Pack	Standard weight in kg	Standard volume in m ³
Standard inlet - White	00301	24	3.8	0.020



Suction nozzle





To be glued to a Ø 50 PN 10 pipe. Made of white ABS with 11/2" threaded plug. For end connector 07958 and push fit connector 01393. Recommended for installation with wall conduits (codes 15658 and 15659).

	Code	Standard Pack	Standard weight in kg	Standard volume in m³
Suction nozzle - White	24415	50	3.72	0.02





Suction nozzles

Suction nozzle









FOR LINER AND PREFABRICATED POOLS

2" outer thread, 11/2" inner thread. Made of white ABS.

	Code	Standard Pack	Standard weight in kg	Standard volume in m³
Standard inlet	06484	30	4.3	0.021



Suction nozzle



FOR CONCRETE POOLS

To be glued to a \emptyset 63 mm pipe. Body and grille in ABS plastic, screws in stainless steel. Application on wall. Its characteristics make this nozzle particularly suitable for overflow channels. Maximum flow rate: 4.5 m³/h.

Code	Standard Pack	Standard weight in kg	Standard volume in m ³
00302	12	3.1	0.016



Suction nozzle for prefabricated pools









00332CL144



FOR LINER AND PREFABRICATED POOLS

Outer 2" thread, internal Ø 50 mm. Made of white ABS. Comes with plug, gaskets and screws. Recommended for installation with wall conduit 15663.

	Code	Standard Pack	Standard weight in kg	Standard volume in m³
Standard return inlet				
White	00332	12	4.22	0.020
Beige	00332CL090	12	5.4	0.020
Light Grey	00332CL129	12	5.4	0.020
Anthracite Grey	00332CL144	12	5.4	0.020

Suction nozzles

Suction nozzle





00336CL129











00336CL144



FOR LINER AND PREFABRICATED POOLS

Outer 2" thread, Ø 50 mm inner wall. For prefabricated pools. Made of ABS. Comes with 11/2" threaded plug.

	Code	Standard Pack	Standard weight in kg	Standard volume in m³
White	00336	24	4.13	0.020
Beige	00336CL090	24	4.13	0.020
Light Grey Anthracite Grey	00336CL129 00336CL144	24 24	4.13 4.13	0.020 0.020



Suction nozzle for liner pools







FOR LINER AND PREFABRICATED POOLS

Made of ABS. Comes with gaskets, flanges and screws. Connections: outer 2" thread and Ø 50 mm inner.

	Code	Standard Pack	Standard weight in kg	Standard volume in m³
White	17382	20	6.0	0.020
Beige	17382CL090	20	6.0	0.020
Light Grey	17382CL129	20	6.0	0.020
Anthracite Grey	17382CL144	20	6.0	0.020



Suction nozzle for panel pools





FOR LINER AND PREFABRICATED POOLS

For installation in panel pools between 10 and 15 cm thick. Comes with gaskets. Connections: To be glued to Ø 50 mm piping and 11/2" BSP thread.



Code	Standard Pack	Standard weight in kg	Standard volume in m³
33092	8	3.35	0.021



Adjustable nozzles

Return inlet nozzle









FOR CONCRETE POOLS

In weatherproof, UV-resistant ABS. 3 adjustable positions. (100%, 65%, 35%). Maximum recommended flow rate compliant with standard EN 13451-1: 13.5 m³/h. Connection: outer Ø 63 mm wall.

Code	Standard Pack	Standard weight in kg	Standard volume in m ³
15863	24	3.4	0.020



Adjustable return inlet nozzle

ASTRALPOOL A





FOR LINER AND PREFABRICATED POOLS

Comes with gaskets, flange and screws. 3 adjustable positions: (100%, 65%, 35%). Flow rate: 13.5 m³/h. Outer Ø 63 mm connection.





Adjustable air impulsion inlet nozzle



FOR LINER AND PREFABRICATED POOLS





For air distribution by means of the blowers. Maximum flow rate 18 m³/h.

 Code	Standard Pack	Standard weight in kg	Standard volume in m³
49818	12	4.24	0.021



Lateral nozzles

Lateral nozzle





74121CL129







74121CL144

FOR POLYESTER POOLS

Suction nozzle specially designed for polyester pools. Nozzle that should be installed in the wall of the pool in the deepest area of the pool. Installation with 2" thread, gasket and nut. Made of ABS. Flow rate: 6m3/h.

	Code	Standard Pack	Standard weight in kg	Standard volume in m³
White	74121	24	4.5	0.021
Beige	74121CL090	24	4.5	0.021
Light Grey	74121CL129	24	4.5	0.021
Anthracite grey	74121CL144	24	4.5	0.021





ABS NOZZLES

Hydromassage kits

Hydromassage kit





FOR CONCRETE POOLS

Made up of a return inlet and wall conduit fitted with an air inlet and a venturi. Two wall conduit lengths available. \emptyset 50 mm water connection pipe and \emptyset 20 mm air suction pipe.

	Code	Standard Pack	Standard weight in kg	Standard volume in m³
Hydromassage kit for concrete pools: Length of wall conduit 190 mm White	32113	12	3.5	0.021
Length of wall conduit 280 mm White	32370	12	3.6	0.021
Hydromassage kit for concrete pools with a liner: Length of wall conduit 190 mm White	31443	12	3.5	0.021
Length of wall conduit 275 mm White	32371	8	3.5	0.021



Hydromassage kits

Hydromassage kit





FOR LINER AND PREFABRICATED POOLS

Made up of a return inlet and wall conduit fitted with an air inlet and a venturi. Two wall conduit lengths available. \emptyset 50 mm water connection pipe and \emptyset 20 mm air suction pipe.

	Code	Standard Pack	Standard weight in kg	Standard volume in m³
Hydromassage kit for prefabricated polyester pools: Length of wall conduit 190 mm				
White	32114	12	3.5	0.021
Length of wall conduit 275 mm				
White	32384	10	3.4	0.021
Hydromassage kit for prefabricated pools with liner: Length of wall conduit 190 mm				
White	32115	12	3.5	0.021
Length of wall conduit 275 mm White	32385	8	3.5	0.021

ABS NOZZLES

Accessories for ABS nozzles



Wall conduit for pool floor return

inlet nozzle with swivel joint (Net'n'Clean reduction piping)



DESCRIPTION

Diameter of the piping adjusted to glue in inlet 22353. Connection to piping for \emptyset 50 mm inner wall and \emptyset 63 mm outer wall.

Code	Standard Pack	Standard weight in kg	Standard volume in m³
21248	12	7.3	0.032

Accessories for ABS nozzles



Ø 90 mm wall conduit



DESCRIPTION

PVC wall conduit. Cutting area of 120 mm for fitting it to the pool wall or floor. \emptyset 63 or \emptyset 75 connection, as required.

For inlets:

BCN 03: 43586 - 43587 - 43588 - 43589

Return inlet/suction nozzle for high flow rates: 41518 - 41520 - 41521

	Code	Standard Pack	Standard weight in kg	Standard volume in m³
Ø 90/Ø 63-Ø 75 mm wall conduit	43590	9	7.3	0.033



Double gasket kit





FOR LINER AND PREFABRICATED POOLS

Kit made up of a double gasket and the screws necessary for the installation of nozzles in panel pools. Made of TPE, the kit enables the installation of various accessories in pool shells and protects the panelling from coming into contact with water. Easy to install. Prevents corrosion of the panelling in the area that has been die cut

We recommend to place this Kit on panel pools of metal sheet in nozzles 00330; 00332; 17382; 17383 and

	Code	Standard Pack	Standard weight in kg	Standard volume in m³
Inserts for nozzles	43455-0500	80	-	0.035



STAINLESS STEEL NOZZLES

STYLE nozzles



STYLE return inlet nozzle







FOR CONCRETE POOLS

Range of return inlet nozzles manufactured in full SS AISI-316L suitable with concrete and prefabricated pools (together with liner kit).

These inlet nozzles can be installed in any bushing with 1-1/2" BSP thread.

Compatible with the interchangeable equipment.

Recommended flow rate for a max of 4 m/s:

- Ø20 mm: 4.5 m³/h *According with EN standards if installed at a maximum of 500mm below pool water level
- Ø25 mm: 7 m³/h
- 4 x Ø7.8 mm: 2.9 m³/h

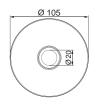




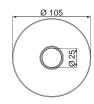




	Code	Standard Pack	Standard weight in kg	Standard volume in m³
Round - Ball 20mm - L35mm	75164	1	0.325	0.001
Round - Ball 20mm - L50mm	75165	1	0.415	0.001
Round - Ball 25mm - L35mm	75166	1	0.295	0.001
Round - Ball 25mm - L50mm	75167	1	0.385	0.001
Round Ball 4 x 7.8mm - L35mm	75168	1	0.305	0.001
Round Ball 4 x 7.8mm - L50mm	75169	1	0.395	0.001
Square - Ball 20mm - L35mm	75170	1	0.325	0.001
Square - Ball 20mm - L50mm	75171	1	0.415	0.001
Square - Ball 25mm - L35mm	75172	1	0.295	0.001
Square - Ball 25mm - L50mm	75173	1	0.385	0.001
Square - Ball 4 x 7.8mm - L35mm	75174	1	0.305	0.001
Square - Ball 4 x 7.8mm - L50mm	75175	1	0.395	0.001



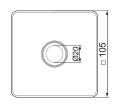
75164 (L35mm)



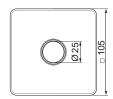
75166 (L35mm)



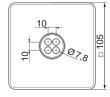
75168 (L35mm)



75170 (L35mm)



75172 (L35mm)



75174 (L35mm)



STYLE nozzles



STYLE suction nozzle









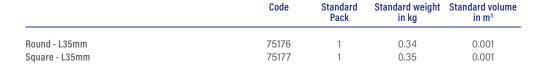
FOR CONCRETE POOLS

Range of suction inlet nozzles manufactured in full SS AISI-316L suitable with concrete and prefabricated pools (together with liner kit). These inlet nozzles can be installed in any bushing with 1-1/2" BSP thread. With

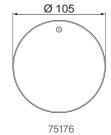
Compatible with the interchangeable equipment.


Pushing-fit connection 05684 required (see page 388).













STYLE liner adaptors



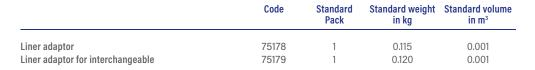




FOR LINER POOLS

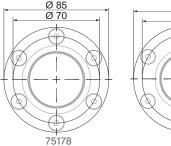
For use only with nozzles with connection length 35mm.

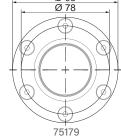




























Return inlet nozzles

Return inlet nozzle with Ø 20 mm ball





FOR CONCRETE POOLS

11/2" external thread. Manufactured in AISI-316L stainless steel. Maximum recommended flow of 4.5 m3/hour according to EN 16582-1 and EN 16713-2 standards if installed at a maximum of 500 mm below pool water



	Code	Standard Pack	Standard weight in kg	Standard volume in m³
Length 35 mm	32994	1	0.3	0.001
Length 50 mm	16325	1	0.3	0.001
Length 70 mm	16326	1	0.5	0.001



Return inlet nozzle

with Ø20 ball for liner pool





FOR LINER AND PREFABRICATED POOLS

11/2" external thread. Manufactured in AISI-316L stainless steel. Ø 20 mm ball. Comes with gaskets and screws. Maximum recommended flow of 4.5 m³/hour according to EN 16582-1 and EN16713-2 standards if installed at a maximum of 500 mm below pool water level.



 Code	Standard Pack	Standard weight in kg	Standard volume in m³
16327	1	0.5	0.001



Brushing return inlet nozzle

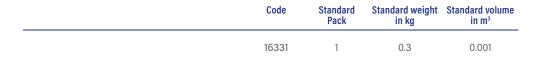
with Ø20 ball for liner pool





FOR LINER AND PREFABRICATED POOLS

Manufactured in AISI-316L stainless steel. Fits to 00344 and 00345 bushings and adapts to converter 26171. Comes with gaskets and screws. Install at a maximum of 500 mm below water level. Ball fitted using screws. Recommended flow rate: 4.5 m³/h.



Return inlet nozzles



Return inlet nozzle with Ø 25 mm ball

ASTRALPOOL



FOR CONCRETE POOLS

11/2" external thread. Manufactured in AISI-316L stainless steel. Maximum recommended flow according to EN 13451-3 standard: 7 m³/h. Ø 25 mm ball.







	Code	Standard Pack	Standard weight in kg	Standard volume in m³
Length 35 mm	69874	1	0.3	0.001
Length 50 mm	69875	1	0.3	0.001
Length 70 mm	69876	1	0.5	0.001



Return inlet nozzle

with 025 ball for liner pool

ASTRALPOOL 🔨



FOR LINER AND PREFABRICATED POOLS

11/2" external thread. Manufactured in AISI-316L stainless steel. Ø 25 mm ball. Comes with gaskets and screws. Recommended flow rate: 7 m³/h.







14 16582-1 EN 161
Complies with Standards
EN 16582-1
EN 16713-2

Code	Standard Pack	Standard weight in kg	Standard volume in m³
69877	1	0.5	0.001



Bushing return inlet nozzle

with Ø25 ball for liner pool

ASTRALPOOL



FOR LINER AND PREFABRICATED POOLS

Manufactured in AISI-316L stainless steel. Fits to 00344 and 00345 bushings and adapts to converter 26171. Comes with gaskets and screws. Ball fitted using screws. Recommended flow rate: 7 m³/h.





 Code	Standard Pack	Standard weight in kg	Standard volume in m ³
69878	1	0.3	0.001



STAINLESS STEEL NOZZLES

Adjustable nozzles

Adjustable return inlet nozzle

Manufactured in chrome-plated brass. Grille in AISI-304L stainless steel.













	Code	Standard Pack	Standard weight in kg	Standard volume in m³
Max. flow rate: 21 m ³ /h 2" inner thread	00312	12	7.0	0.013
Max. flow rate: 40 m ³ /h 3" inner thread	00313	6	10.0	0.014







Adjustable pool floor return inlet nozzle







DESCRIPTION

2" external thread. Made of AISI-316L stainless steel. Can be fitted in concrete and prefabricated pools. The water flow can be adjusted by loosening or tightening the central screw. Max. recommended flow rate complaint with standard EN 13451-3: 14 m³/h.

 Code	Standard Pack	Standard weight in kg	Standard volume in m ³
15839	1	0.9	0.002

STAINLESS STEEL NOZZLES

Suction nozzles

Suction nozzle











FOR CONCRETE POOLS

11/2" external thread. Manufactured in AISI-316L stainless steel. Push-fit connection 05684 required (see page

	Code	Standard Pack	Standard weight in kg	Standard volume in m³
Length 50 mm	16328	1	0.2	0.001
Length with cover: 50 mm	21644	1	0.3	0.001







Suction nozzle with sliding cover

ASTRALP00







Suction nozzles







FOR CONCRETE POOLS







Suction nozzle for liner pools



FOR LINER AND PREFABRICATED POOLS

In AISI-316L stainless steel. Comes with sealing gaskets, flange and screws. With 11/2" outer thread. Push-fit connection 06584 is needed.





Code	Standard Pack	Standard weight in kg	Standard volume in m ³
16330	1	0.5	0.001

STAINLESS STEEL NOZZLES

Adapter





Adapter for pool wall conduits



DESCRIPTION

11/2" external thread. Manufactured in AISI-316L stainless steel. For adapting concrete pool bushings to prefabricated pool ones. Must be used with stainless steel inlet 16331, 69878.

Code	Standard Pack	Standard weight in kg	Standard volume in m³
 26171	1	0.2	0.001





STAINLESS STEEL NOZZLES

Stainless Steel nozzles accessories

Embellisher for inlets in stainless steel









69172

DESCRIPTION

AISI-316L embellishers for ABS inlets. Includes flange, screws and gaskets.



74525

	Code	Standard Pack	Standard weight in kg	Standard volume in m³
Compatible with:				
ABS return inlet items 00330 and 56499	69171	1	0.31	0.001
ABS suction inlet item 00332	69172	1	0.41	0.001
ABS return inlet code 56499 and 00330	74525	1	0.38	0.001

CONNECTION BOXES

Connection boxes



75971CL144

AECOMMENTS OF THE PARTY OF THE

75972

UNIK connection box





DESCRIPTION

Manufactured in ABS, with a cover designed to be integrated in the pool surroundings.

Compatible to install in a Ø50 tube or hose.

The connection system is M-25 on the inside, which allows to manipulate it after its installation. The internal connection is with a M-25 cable gland and the external connection is 3/4 BSP.

	Code	Standard Pack	Standard weight in kg	Standard volume in m³
White	75971	8	4.65	0 030
Beige	75971CL090	8	4.65	0 030
Light Grey	75971CL129	8	4.65	0 030
Anthracite	75971CL144	8	4.65	0 030

Connection box







75972CL090



75972CL144

Manufactured in ABS.

DESCRIPTION

Compatible to install in a Ø50 tube or hose.

The connection system is M-25 on the inside, which allows to manipulate it after its installation. The internal connection is with a M-25 cable gland and the external connection is 3/4 BSP.

	Code	Standard Pack	Standard weight in kg	Standard volume in m³
White	75972	8	3.8	0 030
Beige	75972CL090	8	3.8	0 030
Light Grey	75972CL129	8	3.8	0 030
Anthracite	75972CL144	8	3.8	0 030



Interchangeable pool basin equipment

Interchangeable

pool basin equipment





FOR LINER AND PREFABRICATED POOLS

Bushing, return inlet, suction nozzle, flange assembly to be installed in concrete, prefabricated and liner pools The measurements of each item make it possible to interchange them with the stainless steel sets. The inlets can be installed in any bushing with a 1½" BSP thread. There is a flange set to install the inlets in pools with a liner. All items mainly made in plastic (ABS), except screws and gaskets. Each item can be assembled with the stainless steel sets. Interchangeable stainless steel/plastic codes.

	Code	Standard Pack	Standard weight in kg	Standard volume in m³
S. S. interchangeable return inlet	49758	1	0.33	0.021
ABS interchangeable return inlet				
White	49754	50 u	4.84	0.021
Beige	49754CL090	50 u	4.84	0.021
Light grey	49754CL129	50 u	4.84	0.021
Anthracite grey	49754CL144	50 u	4.84	0.021
ABS interchangeable return inlet				
circular vent	52681	50	4.84	0.021
Stainless Steel interchangeable				
suction nozzle	49759	1	0.16	0.021
Kit Base and nut -				
Connection to the base Ø50 mm, 2 "nut	74179	24 u	4.61	0.021
ABS interchangeable suction nozzle				
White	72672	50 u	4.84	0.021
Beige	72672CL090	50 u	4.84	0.021
Light grey	72672CL129	50 u	4.84	0.021
Anthracite grey	72672CL144	50 u	4.84	0.021
S. S. interchangeable flange inlet set	49760	1	0.16	0.021
ABS interchangeable flange inlet set	49756	50 u	4.84	0.021
Interchangeable bushing inlet set				
S. S. for threading	49761	1	0.70	0.021
Interchangeable bushing inlet set				
ABS for threading	49757	9	2.93	0.021
Interchangeable bushing inlet set		-		
ABS for gluing	49832	9	2.93	0.021
ADD for graining	73032	5	2.55	0.021

			0	0	000	
		Return nozzle	Suction nozzle	Flange	Wall conduits	
Stainless Steel	-	49758	49759	49760	49761	
ABS	74179	49754 52681*	72672	49756	49757 49832**	

^{*} Circular vent ** To glue



ABS wall bushings

Wall conduits in ABS





FOR CONCRETE POOLS



	Code	Standard Pack	Standard weight in kg	Standard volume in m³
Wall conduit in ABS with 2" rear male thread	l and Ø 50 mm	smooth inne	er wall	
2" front female thread nozzles	15658	15	4.3	0.040
Smooth Ø 59.3 mm front connection for nozzles to be glued to Ø 63 mm piping, 6-bar piping and MINI projector (33684)	15661	15	4.2	0.040
Wall conduit in ABS with smooth Ø 63 mm re	ear connection	and smooth	Ø 50 mm inner	wall
2" front female thread nozzles	15659	15	4.2	0.040
Smooth Ø 59.3 mm front connection for nozzles to be glued to Ø 63 mm piping, 6-bar piping and MINI projector (33684)	15660	15	5.6	0.040



Wall conduits in ABS







FOR LINER AND PREFABRICATED POOLS

Range of 300 mm long conduits for Ø 2" inlets and Multiflow that can be cut to different lengths, depending on the thickness of the pool wall. Made of ABS. The ribs of the end plates have holes for fitting the wall conduit to the pool structure, which makes assembly straightforward. The inlet's end plate ensures that it fits flush to the pool wall so that the liner remains flat against the wall and does not swell. This system is aesthetically pleasing as only the face plate can be seen.

	Code	Standard Pack	Standard weight in kg	Standard volume in m ³
Wall conduit with 2" rear male thread ar	nd Ø 50 mm smooth	n inner wall		
2" front female thread for nozzles with 2" male thread	15663	12	4.0	0.040
2" front female thread for nozzle with code number 06498 only	15664	14	4.2	0.040
Wall conduit with smooth Ø 63 mm rear	connection and sn	nooth Ø 50 ı	mm inner wall	
2" front female thread for for nozzles with 2" male thread	15662	12	5.0	0.040
2" front female thread for for nozzle 06498 only	15665	14	5.4	0.040

WALL BUSHINGS

PVC wall bushings

Wall conduits in PVC





FOR ALL TYPES OF POOLS

	Code	Standard Pack	Standard weight in kg	Standard volume in m³
Wall conduit in Grey PVC. 150 mm long 2" outer thread + Ø 50 mm inner,				
2" inner thread	00322	40	8.2	0.040
Wall conduit in Grey PVC. 300 mm long 2" female and male thread connection	00323	20	8.9	0.040
2" rear male thread pipe connection or smooth inner wall for MINI projector (33684)	00324	20	8.5	0.040
2" outer thread + Ø 50 mm inner, $1/2$ " inner thread	00325	20	8.4	0.040
2" outer thread + Ø 50 mm inner wall, Ø 50 mm inner wall specially for nozzles 00289, 07957, 00304, 00305 and 00306	00326	20	8.4	0.040

WALL BUSHINGS

Stainless Steel wall bushings

Wall conduits in Stainless Steel





FOR CONCRETE POOLS

Wall conduit in AISI-304L S.S. Both ends with 1½" inner thread. With earth connection.

	Code	Standard Pack	Standard weight in kg	Standard volume in m ³
Length 240 mm	00327	1	0.7	0.003
Length 340 mm	00328		0.8	0.005



Wall conduits in Stainless Steel





FOR LINER AND PREFABRICATED POOLS

Made in stainless steel. AISI-304L. Both ends have a 1½" female thread. With an equipotential outlet. For inlet 16331 (see page 143).

	Code	Standard Pack	Standard weight in kg	Standard volume in m³
Length 240 mm	00344	1	0.7	0.003
Length 340 mm	00345	1	0.9	0.005



EQUIPMENT PACKS

Pool shell equipment packs

Pool shell equipment packs



DESCRIPTION

Pack made up of: 2 skimmers, 3 multiflow return inlets, 1 suction nozzle, 1 round main drain.

	Code	Standard Pack	Standard weight in kg	Standard volume in m³
Pack for concrete pools	74349	1	5.20	0.074
Pack for liner pools	74350	1	10.78	0.158

Pack for concrete pools	Time	-	0	0
Contains the following products:		-		
	00249 x 2	56379 x 1	24413 x 3	24415 x 1
Pack for liner pools		8	0	
Contains the following products:		1		_
	01464 x 2	56382 x 1	00330 x 3	00332 x 1

ACCESSORIES

Winter accessories



Winter plugs

ASTRALPOOL 🔨

FOR ALL TYPES OF POOLS

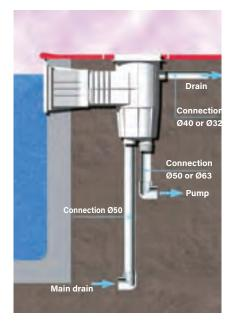
	Code	Standard Pack	Standard weight in kg	Standard volume in m³
For protect from freezing For covering 1½" inlets	53849			
For covering 2" inlets	06212	-	-	-



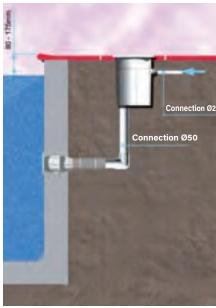
Installation diagrams

INSTALLATION DIAGRAMS

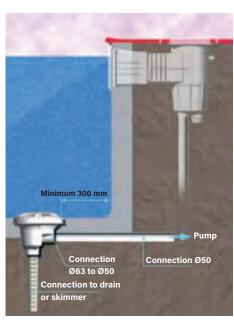
Skimmer installation




Water level regulator installation Main



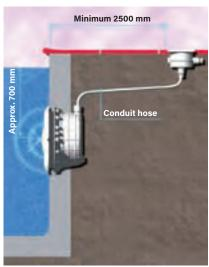
Main drain installation



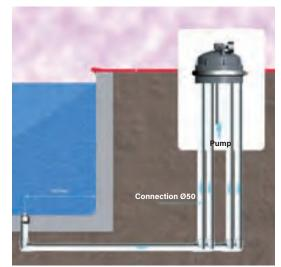
Nozzle installation



Underwater installation



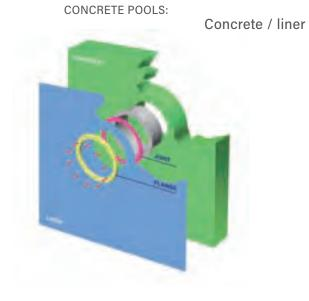
Net'n'Clean valve installation






Installation diagrams

INSTALLATION DIAGRAMS





FIBREGLASS POOLS:



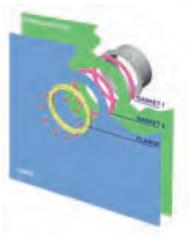
Threaded fibreglass




PANEL POOLS:









FILTRATION

ASTRALPOOL 🔨

156	FILTER FEATURES AND	170	HIGH-PERFORMANCE
	SELECTION		LAMINATED SAND FILTERS
		170	Norma filter
158	DIATOMACEOUS FILTERS	171	Delta 1200 & Delta 1000 filters
158	Clarity filter	174	Artic Plus & Artic filters
158	Diatomaceous earth	176	Aster high performance filters
159	NANOFIBER FILTER	177	BOBBIN-WOUND SAND FILTERS
100	NAITOT IDENT IEIEN	177	Berlin filter
160	CARTRIDGE FILTERS	.,,	Definit inter
160	Viron cartridge filter	178	MONOBLOCKS
100	viron cartriage inter	178	Galactic
161	PRE-FILTERS	179	SkyPool
161	Hydrospin & Hydrospin		
	Compact	180	COMPACTS WITH INTERIOR
			INSTALLATION
162	OC-1 FILTERS	180	Ramses in-ground compact
162	Aster OC-1 filter	181	Ramses Up above ground compact
163	INJECTION MOULDED SAND		
	FILTERS	181	COMPACTS WITHOUT INTERIOR
163	Cantabric filter		INSTALLATION
164	BLOW-MOULDED SAND FILTERS	182	MULTIPORT VALVES
164	Millennium filter		
	William Med	189	FILTRATION MEDIA AND
165	LAMINATED SAND FILTERS		ACCESSORIES
165	Atlas filter		
166	Europe Pro - Pro Long filters		
167	RapidPool filter		
400	A L CU		



Vesubio filter

192 FILTRATION RANGE

169

- 193 Cartridge filter CS
- 195 Sand filter MS
- 197 Filtering media Crystal Clear

FILTER SELECTION GUIDE

HOW DO YOU SELECT THE FILTER THAT YOU NEED?

A key factor in cleaning pool water is its passage through the filter. This process works in a fully closed circuit. The quality and type of filter are therefore two decisive aspects so that when the water circulates through the system it comes out completely clear.

A filter should be selected based on the following criteria:

1. Type of filter medium. This is a basic decision for setting the level of water clarity, characteristics of use and maintenance.

- **2. Tank manufacture technology.**This directly affects its resistance, durability and quality of finish.
- **3. Flow rate** (m³/h). Set according to the volume and recirculation time of each pool. Ensure that this matches the recommended flow rate when selecting the pump.
- 4. Features and added extras.

Remember to always check the space available in your facility to both access and run the filter once selected.



THERE ARE 3 MAIN TYPES OF FILTER

DIATOMACEOUS EARTH FILTERS

Filtration method that delivers maximum filtration fineness. However, this system requires more time for maintenance.

- · Excellent filtration quality
- · Compact solution
- · Expert installation and maintenance

CARTRIDGE FILTERS

One or more cartridges are used to deliver a high level of filtration fineness. This is also the ideal solution when there are restrictions on space, water consumption and water for filter backwashing.

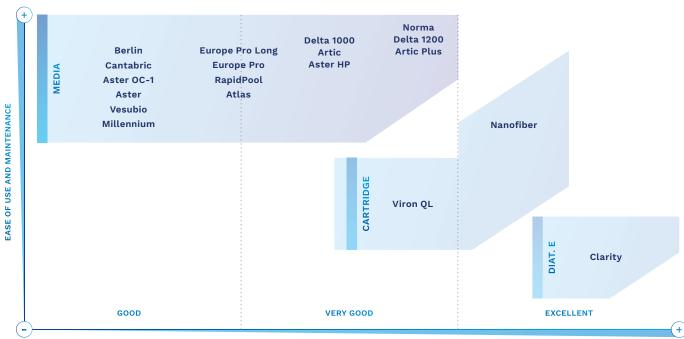
- · Very good filtration quality
- · Low water consumption
- · Compact solution

MEDIA FILTERS

Commonly called **sand filters**, as this is the most widely used filter medium in this type of filter. Other media can be used, such as glass and anthracite, which optimize their performance.

To obtain maximum filtration quality and performance, use filters with the highest filter bed, several layers of filter media and a low filtration speed.

- · Robust technology with a great capacity for recovering unkempt water
- · Easy to use and maintain
- · Value for money



WATER CLARITY

FILTER FEATURES AND SELECTION

	FILTER TANK			PRODUCT FEATURES				UCT FEATURES	
		Material and technology	Rob. & durab.*	Flow m³/h	Diameter	Filtration quality	Connec- tions	Warranty (t/c)**	Other
DIAT. E	Clarity	Polyester + FG Laminated	5	11-27	610	5	1½°-2" Lateral	2/2	Excellent filtration quality. Durability and reliability of body and components.
IDGE	anofiber	Injection- molded thermoplastic	3	10-18	402	5	2" Lateral	5/2	Single nanofiber cartridge filter and excellent filtration quality. Manual and automatic backwash using the multiport valve.
CARTRIDGE	Wron QL	Injection- molded thermoplastic	3	< 30	690	4	D50	5/2	Multi-cartridge filter. Long period between each cleaning of cartridges.
	Cantabric	Injection- molded thermoplastic	4	6-30	400-900	2	1½"-2½" Lateral/ Top	10/2	A flagship in filtration for residential pools. High quality and design for good performance over time.
	Berlin	Polyester + FG Bobbin- wound	6	9-56	500-1,200	2	1½"-D90 Lateral	2/2	Extraordinary reliability and durability due to its dual-layer body. Large cover in diameter to facilitate access.
	brma	Polyester + FG Laminated	5	10-34	650-1,200	4	D75-D140 Lateral	2/2	High performance in residential pools. Filter bed height of 1.2 m. Wide range of added extras and accessories.
	Delta 1200	Polyester + FG Laminated	5	13-45	650-1,200	4	1½"-D90 Lateral	2/2	High performance in residential pools. Filter bed height of 1.2 m. Wide range of added extras and accessories.
	tic Plus	Polyester + FG Laminated	5	16-56	650-1,200	4	1½"-4" Lateral	2/2	High performance in residential pools. Filter bed height of 1.2 m. Wide range of added extras and accessories.
	D elta 1000	Polyester + FG Laminated	5	8-45	500-1,200	4	1½"-D90 Lateral	2/2	High performance in residential pools. Filter bed height of 1.0m. Wide range of added extras and accessories.
	Artic	Polyester + FG Laminated	5	9-56	500-1,200	4	1½"-4" Lateral	2/2	High performance in residential pools. Filter bed height of 1.0m. Wide range of added extras and accessories.
MEDIA	Aster HP	Polyester + FG Laminated	5	9-31	500-900	4	1½"-2½" Lateral	2/2	Filter bed height of 0.8 m in all models with collector arms. Filter bed height of 0.6m in all models with nozzle plates.
BED OF	Atlas	Polyester + FG Laminated	6	9-30	500-900	3	1½"-2½" Lateral	10/2	Top quality and features in its category. Filter designed for the most exacting professionals.
	Lurope Pro	Polyester + FG Laminated	5	9-30	500-900	3	1½"-2½" Lateral	2/2	Easy to access thanks to its large cover in diameter. Transparent or polyester cover as options.
	Turope Pro	Polyester + FG Laminated	5	9-30	500-900	3	1½"-2½" Lateral	2/2	Easy to access thanks to its large cover in diameter. Transparent or polyester cover as options.
	RapidPool	Polyester + FG Laminated	5	6-24	400-800	5	1½°-2" Lateral	2/2	Rapid access cover. No need for tools to access inside.
	Aster	Polyester + FG Laminated	5	5-31	350-900	2	1½"-2½" Lateral/ Top	2/2	A classic in AstralPool's filtration with the widest range of choices. Robustness, user friendliness and reliability all in one.
	Aster OC-1	Polyester + FG Laminated	5	8-32	450-900	2	1½"-2½" Lateral	2/2	Filter specially designed for the cutting-edge medium, OC-1. Saves energy, water and time spent on maintenance.
	Vesubio	Polyester + FG Laminated	5	8-32	450-900	2	1½"-2½" Lateral/ Top	2/2	Excellent value for money in its category. A laminated filter suitable for any size of pool.
	Millennium	Blow- molded thermoplastic	2	6-17	380-660	2	1½" Lateral/ Top	2/2	Magnificent finish and resistance in the category of blow-molded filters. Cover all your filtration requirements with the Millennium monobloc.

 $[\]cdot$ All media filters in this table can work equally with sand or glass, except for the Aster OC-1 range.

 $[\]cdot$ Performance based on internal tests and comparisons.

^{*} Robustness and durability

^{**} Warranty for tank / components

ASTRALPOOL 🔨



Clarity filter

DIATOMACEOUS FILTERS



DESCRIPTION

Made in polyester and fibreglass. Supplied with pressure gauge, air vent and side mounted multiport valve. Filtration velocity $4.9~\rm{m}^3/h/m^2$.

	Code	Standard Pack	Standard weight in kg	Standard volume in m ³
Filters Ø 600 mm				
11000 I/h Outlet 11/2" Model DE-24	11619	1	34.0	0.410
16400 I/h Outlet 11/2" Model DE-36	11620	1	39.0	0.460
21800 I/h Outlet 2" Model DE-48	11621	1	44.0	0.550
27300 l/h Outlet 2" Model DE-60	11622	1	48.0	0.610





DESCRIPTION

Multiport valve for Clarity filter

ASTRALPOOL 🔨

This valve is valid only for the diatomaceous earth filter "Clarity".

	Code	Standard Pack	Standard weight in kg	Standard volume in m³
Multiport valve with filter connections (config. 2)				
For D.E. filter 11/2"	15385	6	15.5	0.079
For D.E. filter 2"	15389	6	22.7	0.158



Diatomaceous earth

ASTRALPOOL

DESCRIPTION

	Code	Standard Pack	Standard weight in kg	Standard volume in m³
Celatom FW-60. 20 Kgs bag	03247	1	20	0.60
Celite 545. 23 Kgs bag	03246		23	0.60

NANOFIBER FILTER

Nanofiber filter





DESCRIPTION

Filter for residential pools up to 90m³ characterised by its high-quality filtration: 5-8 microns, self-cleaning function, small size. The NanoFiber filter uses an innovative material that delivers better quality filtration due to its network of nanofibers.

- Easy to use
- Reliable
- Lower water consumption
- · Higher water filtration quality
- Compact
- Easy to clean
- Dirt slow to build up without limescale
- Compatible with current filter systems on the market
- Replacement filtration media





Complies with Standard EN 16713-01


	-	
	л	
d	6	10
м	-	1

Auto versions can be connected to a 07444 manual valve, or a 70769 automatic valve



	Code	Standard Pack	Standard weight in kg	Standard volume in m³
NanoFiber Auto 150 filter (10 m³/h)	67355-0100	1	10.68	0.116
NanoFiber Auto 180 filter (14 m³/h)	67356-0100	1	10.68	0.116
NanoFiber Auto 200 filter (18 m³/h)	67357-0100	1	10.68	0.116
Auto adaptor kit	67509	1	3.68	0.027
NanoFiber 150 filter (10 m³/h)	64837-0100	1	9.68	0.093
NanoFiber 180 filter (14 m³/h)	64838-0100	1	9.68	0.093
NanoFiber 200 filter (18 m³/h)	64839-0100	1	9.68	0.093
Replacement filtration media				
For Nanofiber 150	65383	1	1.58	0.022
For Nanofiber 180	65384	1	1.58	0.022
For Nanofiber 200	65385	1	1.58	0.022

TECHNICAL FEATURES						
Model	Filtration surface area (m²)	Flow rate (m³/h)	Max. pool volume (m³)			
NanoFiber 150	4,5	10	70			
NanoFiber 180	5,2	14	80			
NanoFiber 200	6,0	18	90			





CARTRIDGE FILTERS

Viron cartridge filter









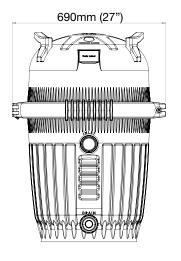


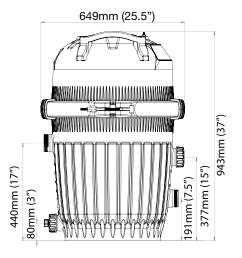
DESCRIPTION

- Manufactured in injection-moulded plastic and suitable for high-pressure applications.
- Easy-access closing system, filtration surfaces of 39m² or 50m² enabling prolonged intervals between each cleaning operation or cartridge replacement.
- Includes water purge, oil pressure gauge and connection accessories.
- 5-year guarantee on the tank.
- Complies with filtration requirements as per standard EN 16713-1.

	Code	Standard Pack	Standard weight in kg	Standard volume in m³
Viron QL 420 cartridge filter Viron QL 540 cartridge filter	76340 76341	1	48 50	0.252 0.355
Filter element -105 SQM. Replacement for 76340 (QL 420). 4un	74544	-	-	-
Filter element -135 SQM. Replacement for 76341 (QL 540). 4un	74545	-	-	-

TECHNICAL FEATURES							
Model	Filtration area	Maximum flow rate	Weight	Height			
Viron QL 420	39 m²	500 lpm	35 kg	943 mm			
Viron QL 540	50 m ²	500 lpm	40 kg	943 mm			









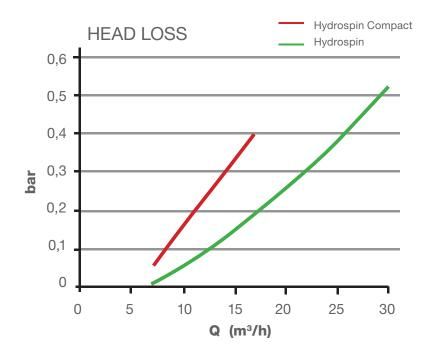




- Hydrocyclone pre-filters can be fitted to filtration systems in both new and old installations.
- Hydrospin is able to treat flows up to 30 m³/h with a maximum working pressure of 2.5 bars.
- It is fitted between the pump and the filter and separates out solids of up to 40 micra.
- Saves water reducing by half the amount of water consumed for cleaning the filtration system.
- Easy to use, it can be cleaned using just five liters of water without having to stop the pump.

	Code	Standard Pack	Standard weight in kg	Standard volume in m ³
Hydrospin	45289	1	7.8	0.088
Hydrospin Compact	53743	1	4.0	0.033
Kit for wall installation, for 45289	47158	4	4.2	0.117

TECHNICAL FEATURES						
	45289	53743				
Working pressure (bar)	2,5	2,5				
Connections	Ø 63	Ø 50 thread 21/4"				
Purge connection	1"	3/4				
Min. flow rate (m³/h)	5	3				
Max. flow rate (m³/h)	30	16.5				
Water for cleaning (I)	5	15				
Separate solids (micron)	40	60				
Floor support	Incl	Included				
Wall support	Accessory 47158	Included				









OC-1 FILTERS

Aster OC-1 filter





DESCRIPTION

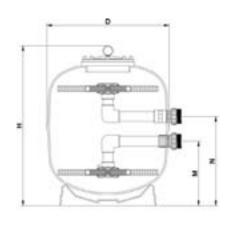
White laminated polyester and fibreglass filter. Internal parts with special sides for OC-1 media. Filter for side selector valve. ¼" air and water purge. Transparent lid with screws. Maximum temperature: 50°C Maximum pressure 2.5 bar. Maximum filtration speed 50m³/h/m². Filter for OC-1 filtration media. Not compatible with











TECHNICAL FEATURES							
	68642	68643	68644	68645	68646	68647	68648
0 D (mm)	450	500	600	650	750	900	900
H (mm)	845	855	900	955	1035	1100	1100
M (mm)	305	290	330	370	325	365	390
N (mm)	430	415	455	495	555	635	660
Connections	11/2"	1½"	1½"	1½"	2"	2"	2½"
Flow (m ³ /h) at 50 m ³ /h/m ²	8	10	14	17	22	32	32
Maximum pressure (kg/cm²)	2.5	2.5	2.5	2.5	2.5	2.5	2.5
Pool volume (m³)	64	72	112	120	168	240	240
Filtration surface (m²)	0.159	0.196	0.283	0.332	0.442	0.636	0.636
OC-1 volume (L)	44	59	78	125	181	313	313
OC-1 (kg)	9	12	16	25	36	63	63
Net weight (kg)	18	20	25	26	33	50	50



ASTRALPOOL A

INJECTION MOULDED SAND FILTERS

Optional: Standard American sizes

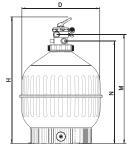


- Injection-moulded filter in technical plastics.
- Ivory. Thermal-welded joining of top and bottom filter parts.
- Fitted with a pressure gauge and manual water and air purge valves.
- Selector valve included.
- Maximum filtration speed (50 m³/h/m²).
- Maximum working pressure: 2.5 kg/cm².
- Sand and glass compatible (see page 189).
- Complies with filtration requirements as per standard EN 16713-1.

Cantabric top filter



ASTRALPOOL A



DESCRIPTION

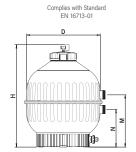
Top mounted multiport valve. Threaded filter locking ring in ABS.

	Code	Standard Pack	Standard weight in kg	Standard volume in m³
6000 l/h Ø 400 mm outlet 1½"	22399	1	10.7	0.23
9000 l/h Ø 500 mm outlet 1½"	15780	1	17.5	0.37
14000 l/h Ø 600 mm outlet 11/2"	15781	1	19.9	0.49
21000 l/h Ø 750 mm outlet 11/2"	20128	1	30.4	0.83
21000 l/h Ø 750 mm outlet 2"	23866	1	32.1	0.83

Side mounted Cantabric filter

DESCRIPTION

Clear lid & threaded locking ring in ABS, supplied with side mounted multiport valve.



	Code	Standard Pack	Standard weight in kg	Standard volume in m³
With multiport side valve				
6.000 l/h Ø 400 mm outlet 11/2"	22398	1	9.0	0.15
9,000 l/h Ø 500 mm outlet 11/2"	15782	1	15.8	0.29
14,000 l/h Ø 600 mm outlet 11/2"	15783	1	17.8	0.40
21,000 l/h Ø 750 mm outlet 2"	15784	1	29.0	0.67
Without multiport valve				
30,000 l/h Ø 900 mm outlet 2½"	22402	1	49.0	1.30

TECHNICAL FEATURES										
		1	Top mounte	d		Side mounted				
	22399	15780	15781	20128	23866	22398	15782	15783	15784	22402
0 D (mm)	400	500	600	750	750	400	500	600	750	900
H (mm)	894	1009	1069	1239	1250	715	800	875	1045	1215
M (mm)	744	829	894	1064	1098	380	415	445	575	675
N (mm)	680	765	830	1000	1023	255	290	320	345	405
Connections	11/2"	11/2"	11/2"	11/2"	2"	11/2"	11/2"	11/2"	2"	21/2"
Flow rate (m³/h)	6	9	14	21	21	6	9	14	21	30
Approx. pool volume (m³) (8 hours)*	48	72	112	168	168	48	72	112	168	240
Sand load (kg)	60	100	150	300	300	60	100	150	300	550
Grade 1 glass load (57011) (kg)	50	88	100	200	200	50	88	100	200	375
Grade 3 glass load (57013) (kg)	0	0	25	50	50	0	0	25	50	100
Net weight (kg)	8	14	15	23	25	7	12	14	24	34
Package volume (m³)	0.2	0.37	0.49	0.83	0.83	0.15	0.29	0.4	0.67	1.3

Fitted with sand dump port of Ø 2" in Ø 750 mm & Ø 900 mm models, and of $1\frac{1}{2}$ " in Ø 400, Ø 500 & Ø 600 mm models.

^{* 8} hours turnover rate



BLOW-MOULDED SAND FILTERS

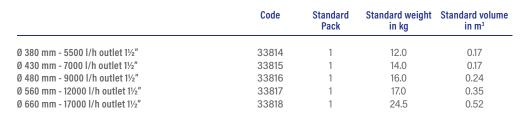
- Blow-moulded in a single seamless piece of plastic.
- Fitted with a pressure gauge and integrated air purge and manual water drain.
- Selector valve included.
- Maximum working pressure: 2.5 kg/cm² for filter Ø 380 mm, Ø 430 mm and Ø 480 mm, and 2 kg/cm² for filter Ø 560 mm and Ø 660 mm.
- Sand- and glass-compatible (see page 189).
- Complies with filtration requirements as per standard EN 16713-1.

Millennium filters with Top mounted valve





Optional: Standard American sizes



Code

35321

22497

22499

22501

28254

Standard

Pack

Millennium filters with side mounted valve



Standard volume

in m³

0.13

0.13

0.18

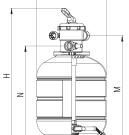
0.26

0.42









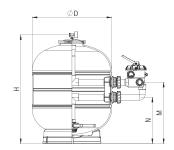
Ø 380 mm - 5500 l/h outlet 11/2"

Ø 430 mm - 7000 l/h outlet 11/2"

Ø 480 mm - 9000 l/h outlet 11/2"

Ø 560 mm - 12000 l/h outlet 11/2"

Ø 660 mm - 17000 l/h outlet 11/2"



TECHNIC	TECHNICAL FEATURES								
	Top monoblock	Side monoblock							
	28299	28301							
0 D (mm)	660	660							
Pump	Sena	Sena							
Power (HP)	1.25	1.25							
Voltage (V)	230 II	230 II							
Voltage (V)	50	50							

Standard weight

in kg

10.5

13.0

16.0

18.0

29.0

TECHNICAL FEATURES											
		A - To	p mounted	l filter		B - Side mounted filter					
	33814	33815	33816	33817	33818	35321	22497	22499	22501	28254	
0 D (mm)	380	430	480	560	660	380	430	480	560	660	
H (mm)	820	835	870	945	1050	615	655	682	770	900	
M (mm)	650	665	700	775	880	225	265	292	380	510	
N (mm)	585	600	635	710	815	100	140	167	255	385	
Length L (mm)	-	-	-	-	-	-	-	-	-	-	
Connections	11/2"	11/2"	11/2"	11/2"	11/2"	1½"	11/2"	11/2"	11/2"	11/2"	
Flow rate (m³/h)	5.5	7	9	12	17	5.5	7	9	12	17	
Pool volume approx. (m³)	up to 40	40-50	50-75	75-100	140	up to 40	40-50	50-75	75-100	140	
Sand load (kg)	± 40	± 60	± 80	± 110	± 180	± 40	± 60	± 80	± 110	± 180	
Grade 1 glass load (57011) (kg)	± 35	± 50	± 70	± 90	± 150	± 35	± 50	±70	± 90	± 150	
Grade 3 glass load (57013) (Kg)	0	0	0	0	25	0	0	0	0	25	
Maximum pressure (kg/cm²)	2.5	2.5	2.5	2	2	2.5	2.5	2.5	2	2	
Net weight (kg)	12	13.5	15	16.5	24	10	12	15	17.5	28	
Package volume (m³)	0.17	0.17	0.24	0.35	0.52	0.13	0.13	0.18	0.26	0.42	



LAMINATED SAND FILTERS

- Filters manufactured in fibreglass and polyester resin.
- With a gelcoat external finish. As a result, the body is highly resistant, durable and has an excellent finish.
- Internal components and accessories in high quality engineering plastics.
- Compatible with sand and glass, among others (see page 189).
- They comply with filtration requirements as per standard EN 16713-1.



Atlas filter





Sand and glass filters, among others, made from reinforced polyester. Complies with filtration requirements as per standard EN 16713-1.

Technical features:

- Made of polyester resin and fibreglass.
- Excellent finish with gel-coat colour RAL 8029.
- The filter has been designed with higher coefficient of security, to guarantee a perfect operation.
- The union of the two bodies of the filter is carried out through a seal specially reinforced with fibreglass and polyester resin.
- Transparent plastic cover highly resistant to chemicals.
- High reliability screw-in cover.
- Fitted with 1" collector arms and diffuser made from unplasticized PVC.
- Interior pipe with tubes of PN-16.
- 21/2" sand discharge outlet.
- Fitted with pressure gauge, air purge and manual water drain.
- Connections to multiport valve with six positions: filter, backwash, rinse, recirculate, waste and closed.
- Innovation by AstralPool: the filter has a built-in safety valve to prevent pressure surges.
- Maximum pressure: 2.5 kg/cm².

	Code	Standard Pack	Standard weight in kg	Standard volume in m³
Includes multiport valve				
Ø 500 mm outlet 1½"	36596	1	20	0.29
Ø 600 mm outlet 1½"	36597	1	25	0.41
Ø 750 mm outlet 2"	36598	1	33	0.77
Multiport valve not included				
Ø 900 mm outlet 21/2"	36599	1	51	1.23

^{*} Figures without valve

TECHNICAL FEATURES				
Code	36596	36597	36598	36599
0 Filter (mm)	500	600	750	900
Connections	11/2"		2"	21/2"
Filtering surface (m²)	0.19	0.30	0.44	0.64
Filtering velocity (m³/h/m²)	50			
Flow rate (m³/h)	9.5	15	22	30
Maximum pressure (kg/cm²)	2.5			
Sand load (kg)	120	190	360	580
Grade 1 glass load (57011) (kg)	100	150	225	375
Grade 3 glass load (57013) (kg)	0	0	50	100
Net weight (kg)	20	25	33	51









ASTRALPOOL 🔨

LAMINATED SAND FILTERS



ASTRALPOOL 🔨



64990

S III HI III S

64986



64998



64994







DESCRIPTION

Filters manufactured in fibreglass and polyester resin Complies with filtration requirements as per standard EN 16713-1. Sand and glass compatible (see page 189).

- Filter colour (Ral5015)
- 1/4" purge valve.
- 2 1/2" sand discharge
- Polyester or methacrylate cover with screws.
- Diameter of top access: 285 mm.
- Maximum pressure: 2.5 bar.

	Code	Standard Pack	Standard weight in kg	Standard volume in m³
Pro version				
With methacrylate cover				
9500 l/h Ø 500 mm output 1½"	64990	1	15	0.33
15000 l/h Ø 600 mm output 2"	64991	1	20	0.45
22000 l/h Ø 750 mm output 2"	64992	1	25	0.83
30000 l/h Ø 900 mm output 2½"	64993	1	46	1.43
With polyester cover				
9500 l/h Ø 500 mm output 1½"	64986	1	15	0.33
15000 l/h Ø 600 mm output 2"	64987	1	20	0.45
22000 l/h Ø 750 mm output 2"	64988	1	25	0.83
30000 l/h Ø 900 mm output 21/2"	64989	1	46	1.43
Pro Long version				
With methacrylate cover				
9500 l/h Ø 500 mm output 1½"	64998	1	23	0.33
15000 l/h Ø 600 mm output 2"	64999	1	26	0.45
22000 l/h Ø 750 mm output 2"	65000	1	34	0.83
30000 l/h Ø 900 mm output 21/2"	65002	1	65	1.43
With polyester cover				
9500 l/h Ø 500 mm output 1½"	64994	1	23	0.33
15000 l/h Ø 600 mm output 2"	64995	1	26	0.45
22000 l/h Ø 750 mm output 2"	64996	1	34	0.83
30000 l/h Ø 900 mm output 2½"	64997	1	65	1.43

^{*} Figures without valve

TECHNICAL FEATURES										
		Pro version				Pro Long version				
With methacrylate cover	64990	64991	64992	64993	64998	64999	65000	65002		
With polyester cover	64986	64987	64988	64989	64994	64995	64996	64997		
0 D (mm)	500	600	750	900	500	600	750	900		
Connection	1½"	2"	2"	21/2"	1½"	2"	2"	21/2"		
Selector valve code	00599	28476	28512	24837	00599	28476	28512	24837		
Filtration surface area (m²)	0.19	0.3	0.44	0.64	0.19	0.3	0.44	0.64		
Filtration velocity (m³/h/m²)		50 50					0			
Flow (m ³ /h) at 50 m ³ /h/m ²	9.5	15	22	30	9.5	15	22	30		
Maximum pressure (kg/cm²)		2.5				2	.5			
Sand load (kg)	120	190	360	580	155	240	430	615		
Grade 1 glass load (57011) (kg)	100	150	250	375	100	150	275	400		
Grade 3 glass load (57013) (kg)	0	0	50	100	25	50	75	100		
Net weight (kg)	15	20	25	46	20	25	33	51		
Depth of filter bed (mm)	390	445	530	645	520	565	620	680		

LAMINATED SAND FILTERS

RapidPool filter





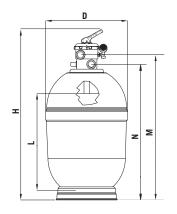


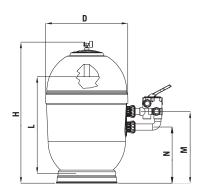
Filtration bed 0.6 m

DESCRIPTION

Laminated in reinforced polyester with fibreglass. Red, polypropylene base, screw-free lid, cap for sand and water discharge, pressure gauge and air purge incorporated in the lid and side selector valve. Maximum filtration speed 50/h/m². Maximum pressure: 2.5 bar. Sand and glass compatible (see page 189).

Top mounted valve version 6000 l/h Ø 400 mm outlet 1½" 32427 1 19 0.200 9000 l/h Ø 500 mm outlet 1½" 32428 1 25 0.355 15000 l/h Ø 650 mm outlet 1½" 32429 1 34 0.600 1000 l/h Ø 650 mm outlet 1½" 32429 1 34 0.600
9000 l/h Ø 500 mm outlet 1½" 32428 1 25 0.355 15000 l/h Ø 650 mm outlet 1½" 32429 1 34 0.600
15000 l/h Ø 650 mm outlet 1½" 32429 1 34 0.600
0.000 1/1 (0.000 11.1.0)
24000 l/h Ø 800 mm outlet 2" 33849 1 45 1.050
Side mounted valve version
6000 l/h Ø 400 mm outlet 1½" 00488 1 19 0.150
9000 l/h Ø 500 mm outlet 1½" 00489 1 25 0.280
15000 l/h Ø 650 mm outlet 1½" 00490 1 34 0.500
24000 l/h Ø 800 mm outlet 2" 00491 1 45 0.880





	With To	With Top mounted multiport valve				With multiport valve			
	32427	32428	32429	33849	00488	00489	00490	00491	
Ø Filter (mm)	400	500	650	800	400	500	650	800	
H (mm)	1020	1165	1285	1566	860	1032	1126	1272	
M (mm)	850	995	1115	1355	442	527	552	592	
N (mm)	790	935	1055	1279	317	402	427	362	
Connections	11/2"	1½"	1½"	2"	11/2"	11/2"	11/2"	2"	
Flow (m ³ /h) at 50 m ³ /h/m ²	6	9	15	24	6	9	15	24	
Pool volume (m³) (8 h)	48	72	120	120	48	72	120	192	
Sand load (kg)	60	130	255	445	60	130	255	445	
Grade 1 glass load (57011) (kg)	50	100	175	275	50	100	175	275	
Grade 3 glass load (57013) (kg)	0	0	25	75	0	0	25	75	
Sand height (mm)	545	571	650	785	545	571	650	785	
Maximum pressure (kg/cm²)	2.5	2.5	2.5	2.5	2.5	2.5	2.5	2.5	
Net weight (kg)	19	25	34	44	15	22	30	45	
Package volume (m³)	0.20	0.355	0.60	1.05	0.16	0.3	0.53	0.9	



Aster filter



Standard weight Standard volume



DESCRIPTION

Filter laminated in polyester and fibreglass. Grey, polypropylene base, screw-free lid, cap for sand and water discharge, pressure gauge and side selector valve. Maximum pressure 2.5 bar. Maximum filtration speed 50/h/ m². Complies with filtration requirements as per standard EN 16713-1. Sand and glass compatible (see page

Code

Standard Pack



With side mounted
32000 I/h Ø 900 mm outle
21000 l/h Ø 750 mm outle
13000 1/11 9 030 111111 00110

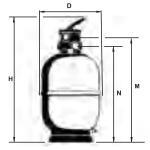
With top mounted multiport valve

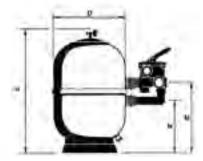


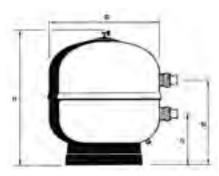
5000 l/h Ø 350 mm outlet 11/2"	30768	1	17	0.13
8000 l/h Ø 450 mm outlet 1½"	30769	1	20	0.23
9000 l/h Ø 500 mm outlet 1½"	30770	1	22	0.28
14000 l/h Ø 600 mm outlet 1½"	30771	1	27	0.39
15000 l/h Ø 650 mm outlet 1½"	30772	1	28	0.45
21000 l/h Ø 750 mm outlet 2"	33847	1	35	0.62
32000 l/h Ø 900 mm outlet 2"	33848	1	53	1.27
With side mounted				
multiport valve				
5000 l/h Ø 350 mm outlet 11/2"	00497	1	18	0.13
8000 l/h Ø 450 mm outlet 11/2"	00498	1	21	0.23
9000 l/h Ø 500 mm outlet 11/2"	19781	1	23	0.28
12000 l/h Ø 550 mm outlet 1½"	32706	1	27	0.28
14000 l/h Ø 600 mm outlet 1½"	00499	1	28	0.39
15000 l/h Ø 650 mm outlet 1½"	21071	1	29	0.45
18000 l/h Ø 680 mm outlet 1½"	28479	1	30	0.46
21000 l/h Ø 750 mm outlet 2"	00500	1	37	0.62
32000 l/h Ø 900 mm outlet 2"	08133	1	55	1.27
Without multiport valve				
31000 l/h Ø 900 mm outlet 2½"	00501	1	53	1.27



Complies with Standard EN 16713-01







TECHNICAL FEATURES																	
		With 1	op mou	ınted m	ultipor	t valve					With n	nultipor	t valve				Without valve
	30768	30769	30770	30771	30772	33847	33848	00497	00498	19781	32706	00499	21071	28479	00500	08133	00501
Ø D (mm)	350	450	500	600	650	750	900	350	450	500	550	600	650	680	750	900	900
H (mm)	910	965	960	1005	1060	1184	1344	780	795	770	825	850	880	915	945	1050	1050
M (mm)	740	795	790	835	890	973	1133	420	430	415	455	455	480	525	555	635	660
N (mm)	680	785	730	775	830	897	1057	295	305	290	330	330	355	400	325	365	390
Connections	11/2"	11/2"	11/2"	11/2"	11/2"	2"	2"	11/2"	11/2"	11/2"	11/2"	11/2"	11/2"	11/2"	2"	2"	21/2"
Flow (m ³ /h) at 50 m ³ /h/m ²	5	8	9	14	15	21	31	5	8	9	12	14	15	18	21	30	30
Pool volume (m³) (8 h)	40	64	72	112	120	168	240	40	64	72	96	112	120	144	168	240	240
Sand load (kg)	50	70	90	110	200	290	500	50	70	90	110	125	200	210	290	500	500
Grade 1 glass load (57011) (kg)	50	50	75	100	150	175	325	50	50	75	100	100	150	150	175	325	325
Grade 3 glass load (57013) (kg)	0	0	0	0	0	50	75	0	0	0	0	0	0	25	50	75	75
Maximum pressure (kg/cm²)	2.5	2.5	2.5	2.5	2.5	2.5	2.5	2.5	2.5	2.5	2.5	2.5	2.5	2.5	2.5	2.5	2.5
Net weight (kg)	17	20	22	27	28	35	53	18	21	23	27	28	29	30	37	55	53
Package volume (m³)	0.13	0.23	0.28	0.39	0.45	0.62	1.27	0.13	0.23	0.28	0.28	0.39	0.45	0.46	0.62	1.26	1.27

Standard weight Standard volume

16

20

23

32

48

97

97

130

140

19

23

26

40

56

0.200

0.260

0.357

0.595

1.003

2.052

2.052

2.450

2.430

0.280

0.350

0.480

0.787

1.276

LAMINATED SAND FILTERS





DESCRIPTION

Side mount version 8000 l/h Ø 450 mm outlet 50 mm

Top mount version 8000 l/h Ø 450 mm outlet 50 mm

9000 I/h Ø 500 mm outlet 50 mm

14000 l/h Ø 600 mm outlet 50 mm

22000 l/h Ø 750 mm outlet 63 mm

32000 l/h Ø 900 mm outlet 75 mm

43000 l/h Ø 1050* mm outlet 75 mm

43000 l/h Ø 1050** mm outlet 75 mm

56000 l/h Ø 1200* mm outlet 90 mm

56000 l/h Ø 1200** mm outlet 90 mm

9000 l/h Ø 500 mm outlet 50 mm

14000 l/h Ø 600 mm outlet 50 mm

22000 l/h Ø 750 mm outlet 63 mm

32000 l/h Ø 900 mm outlet 63 mm

The Vesubio range has been expanded to reach both the public and private pool sectors. Filters manufactured using simultaneous projection of resin and fibreglass. Threaded lid with high-resistance screws. Ø 210mm top mouth. \emptyset 1050mm and \emptyset 1200mm models also available with a top mouth of \emptyset 400mm. Maximum pressure 2.5 bar. Sand and glass compatible (see page 189).

Code

15785

19353

15786

15787

15788

15789

32391

15790

32392

32430

32431

32432

33850

33851

Standard



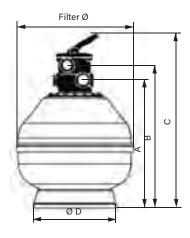


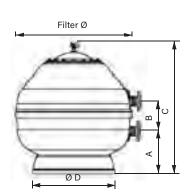


* Small upper lid of Ø 210 mm

^{**} Upper lid of Ø 400 mm







TECHNICAL FEATURES														
	With	Top mo	unted m	ultiport v	alve	With multiport valve								
	32430	32431	32432	33850	33851	15785	19353	15786	15787	15788	15789	32391	15790	32392
Ø Filter (mm)	450	500	600	750	900	450	500	600	750	900	1050	1050	1200	1200
A (mm)	650	690	790	837	987	265	305	325	300	325	435	410	490	490
B (mm)	710	750	850	913	1063	125	125	125	230	270	270	270	270	270
C (mm)	880	920	1020	1124	1274	725	765	865	895	1080	1110	1235	1235	1360
D (mm)	347	400	400	490	625	347	400	400	490	625	760	775	855	940
Filtration surface area (m²)	0.16	0.19	0.30	0.44	0.64	0.16	0.19	0.30	0.44	0.64	0.86	0.86	1.13	1.13
Connections	1½"	1½"	1½"	2"	2"	11/2"	11/2"	11/2"	2"	21/2"	21/2"	21/2"	90	90
Flow (m ³ /h) at 50 m ³ /h/m ²	8	9	14	22	32	8	9	14	22	32	43	43	56	56
Pool volume (m³) (8 hours)	64	72	112	176	256	64	72	112	176	256	344	344	448	448
Sand load (kg)	60	95	148	245	415	60	95	148	245	415	660	660	1000	1000
Grade 1 glass load (57011) (kg)	50	75	125	150	275	50	75	125	150	275	500	500	775	775
Grade 3 glass load (57013) (kg)	0	0	0	50	50	0	0	0	50	50	125	125	200	200



HIGH-PERFORMANCE LAMINATED SAND FILTERS

- Laminated filters with higher filter bed for enhanced performance and filtration quality, both for single-layer and multi-layer filters.
- There are various options to help choose the model that best suits usage and maintenance requirements.
- Compatible with sand, glass and anthracite, among others (see page 190).
- They comply with filtration requirements as per standard EN 16713-1.

Norma filter





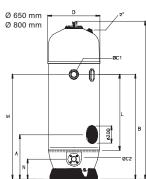
DESCRIPTION

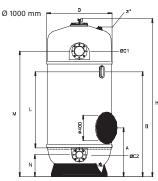
Filter laminated in fibreglass-reinforced polyester (FRP). For single layer or multilayer filling. Maximum pressure 2.5 bar. The Norma filter is designed according to Germany's DIN 19643/19605 standard. Available with a plate collector system (0.5 mm slot) including a manhole cover for inspection of the bottom. Fitted with a sight glass, Ø 200mm top lid for loading sand and Ø 200mm or Ø 400mm side mouth depending on model. Fitted with pressure gauge, air purge and manual water drain. Interiors in PVC and PP. A4 screws and EPDM gaskets. Standard colour: ivory. Options. Vinyl ester coating (ozone resistant, concentrations <0.4 ppm and max. temp 40°C). Sand and glass compatible (see page 189).

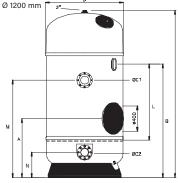
Code	Standard	Standard weight	Standard volume
	Pack	in kg	in m³

Maximum pressure: 2.5 kg/cm² Filtration velocity 30

Diameter	Outlet	Flow rate m ³ /h				
Ø mm	Ø mm	at 30 m ³ /h/m				
		40	001100		100	100
650	90-75	10	08142P	1	100	1.33
800	90-75	15	08143P	1	125	2.00
1.000	140-110	23	08144P	1	145	3.00
1.200	140-140	34	08145P	1	177	5.50
				Ø 1200	mm F at	_













EN 16/13-01

Filtration bed 1.2 m

		08142P	08143P	08144P	08145P
D (mm)		650	800	1000	1200
A (mm)		680	700	770	950
B (mm)		1660	1640	1655	1790
H (mm)		2480	2480	2490	2640
L (mm)		1200	1200	1200	1200
M (mm)		1650	1650	1980	1600
N (mm)		320	320	340	400
Ø C1 (mm)		90	90	140	140
Ø C2 (mm)		75	75	110	140
Flow (m³/h) at	30 m³/h/m²	10	15	23	33
	Anthracite 0.8 - 1.6 mm (I)	148	250	390	564
MULTILAYER	Sand 0.4 - 0.8 mm (Kg)	160	271	420	611
WIULTILAYEK	Gravel 1 - 2 mm (Kg)	46	78	120	175
	Gravel 3 - 5 mm (Kg)	46	78	120	175
	Sand load (kg)	451	767	1215	1763
	Gravel load (kg)	46	78	120	175
SINGLE LAYER	Grade 1 glass load (57011) (kg)	275	500	750	1125
	Grade 2 glass load (57012) (kg)	100	150	250	350
	Grade 3 glass load (57013) (kg)	100	175	275	375

HIGH-PERFORMANCE LAMINATED SAND FILTERS

Delta 1200 filter













emplies with Standar EN 16713-01

Filtration bed 1.2 m

DESCRIPTION

Filter laminated in polyester and fibreglass available in diameters of 650, 800, 1000 and 1200 mm. It has a 1.2-m filter bed and is available with an arm collector system and a plate collector system. Complies with filtration requirements as per standard EN 16713-1.

- DN 200 filter lid with quick-locking system for 650 and 800 models and DN 400 bolt down lid for 1000 and 1200 models.
- DN200 lateral manhole with bolt down cover.
- Filter interior left with natural resin finish.
- EASTAR sightglass as standard. Further sight glasses are available on request.
- Inner pipe and fittings in PVC, PP and ABS.
- Pressure gauge included in filter lid.
- Gaskets in EPDM and all screw fittings in stainless steel.
- Vinylester option. In this case, internal layer is manufactured from vinylester resin (and not only the top layer in contact with the water), to a maximum chemical resistance of 0.4 ppm of ozone dissolved and to a maximum temperature 50°.
- Comes in RAL 5024 blue.

			Code	Standard Pack	Standard weight in kg	Standard volume in m³
	pressure: 2.5 nal collector).3 mm					
Diameter	Outlet	Flow rate m ³ /h				
Ø mm	Ø mm	at 40 m ³ /h/m				
650	11/2"	13.3	36680	1	100	1.50
800	2"	20.1	36681	1	110	1.94
1000	21/2"	31.4	36682	1	120	2.31
1200	90	45.2	36683	1	160	3.54
	oressure: 2.5 ector plate. s 0.5 mm	5 kg/cm²				
Diameter	Outlet	Flow rate m ³ /h				
Ø mm	Ø mm	at 40 m ³ /h/m				
650	11/2"	13.3	36688	1	114	1.50
800	2"	20.1	36689	1	131	1.94
1000	21/2"	31.4	36690	1	150	2.31
1200	90	45.2	36691	1	200	3.54

^{*} Maximum flow and filtration velocity recommended

TECHNICAL FEATURES										
		Collect	or arms		Nozzle collector plate					
	36680	36681	36682	36683	36688	36689	36690	36691		
Sand load (kg)	451	767	1325	1763	451	767	1325	1763		
Gravel load (kg)	86	156	300	350	46	78	120	175		
Grade 1 glass load (57011) (kg)	325	500	850	1125	300	450	750	1050		
Grade 2 glass load (57012) (kg)	100	175	275	375	100	150	250	350		
Grade 3 glass load (57013) (kg)	100	175	300	400	100	175	275	375		









Filter laminated in polyester and fibreglass available in diameters of 650, 800, 1000 and 1200 mm. It has a 1-m filter bed and is available with an arm collector system and a plate collector system. Complies with filtration requirements as per standard EN 16713-1.

- DN 200 filter lid with quick-locking system for 650 and 800 models and DN 400 bolt down lid for 1000 and 1200 models.
- DN200 lateral manhole with bolt down cover.
- Filter interior left with natural resin finish.
- Optional methacrylate sight glass on the Delta 10 model. More than one sight glass can be placed if desired.
- Inner pipe and fittings in PVC, PP and ABS.
- Pressure gauge included in filter lid.
- Gaskets in EPDM and all screw fittings in stainless steel.
- Vinylester option. In this case, internal layer is manufactured from vinylester resin (and not only the top layer in contact with the water), to a maximum chemical resistance of 0.4 ppm of ozone dissolved and to maximum temperature 50°.
- Comes in RAL 5024 blue.









Complies with Standard

Filtration bed 1 m

			Code	Standard Pack	Standard weight in kg	Standard volume in m³
	oressure: 2.5 nal collector n.3 mm	•				
Diameter	Outlet	Flow rate m ³ /h				
Ø mm	Ø mm	at 40 m ³ /h/m				
500	11/2"	8	58682	1	80	1.34
650	11/2"	13.3	36676	1	80	1.34
800	2"	20.1	36677	1	90	1.71
1000	21/2"	31.4	36678	1	125	2.16
1200	90	45.2	36679	1	150	3.29
Nozzle coll	oressure: 2.5 ector plate. s slots 0.5 m					
Diameter	Outlet	Flow rate m3/h				
Ø mm	Ø mm	at 40 m ³ /h/m				
650	11/2"	13.3	36684	1	94	1.34
800	2"	20.1	36685	1	111	1.71
1000	21/2"	31.4	36686	1	155	2.16
1200	90	45.2	36687	1	190	3.29

^{*} Maximum flow and filtration velocity recommended

TECHNICAL FEATURES									
		Co	llector aı	Nozzle collector plate					
	58682	36676	36677	36678	36679	36684	36685	36686	36687
Sand load (kg)	245	400	640	990	1425	400	640	990	1425
Gravel load (kg)	60	86	156	300	350	46	78	120	175
Grade 1 glass load (57011) (kg)	175	275	450	725	1000	250	400	600	875
Grade 2 glass load (57012) (kg)	50	75	150	225	325	75	125	200	275
Grade 3 glass load (57013) (kg)	75	100	150	250	350	100	125	200	300

Delta filters

ASTRALPOOL 🔨

TECHNICAL FEATURES



Fast lid opening for diameters 500, 650 and 800



Collector arms detail



Lid D.400 for diameters 1000 and 1200



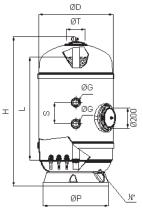
Nozzle plate detail







I

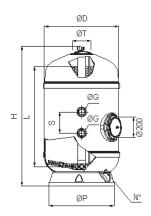


Delta 10 nozzle collector plate

ØD

ØT

De .



Delta 10 nozzle collector arms



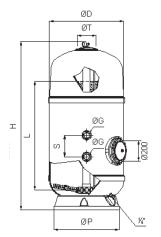






ØP ¼°

Delta 12 nozzle collector plate



Delta 12 nozzle collector arms

						DELTA 1	0							DEL	ΓA 12			
			Coll	ector a	rms		Noz	zle coll	ector p	late		Collect	or arms	;	Noz	zle coll	ector p	late
		58682	36676	36677	36678	36679	36684	36685	36686	36687	36680	36681	36682	36683	36688	36689	36690	36691
D (r	nm)	535	670	820	1.035	1.240	650	800	1.000	1.200	650	800	1.000	1.200	650	800	1.000	1.200
0 P	(mm)	400	490	625	890	1145	490	625	890	1145	585	700	890	1145	585	700	890	1145
1) H	nm)	1680	1702	1749	1840	1915	1770	1860	1870	1240	1920	1995	2010	2150	1920	1995	2010	2150
L (n	nm)	-	1000	1000	1000	1000	1000	1000	1000	1000	1200	1200	1200	1200	1200	1200	1200	1200
S (r	nm)	125	125	230	270	300	125	230	270	300	125	230	270	300	125	230	270	300
0 T		200	200	200	400	400	200	200	400	400	200	200	400	400	200	200	400	400
0 G		11/2"	11/2 11	2"	21/2"	3"	11/2"	2"	21/2"	3"	11/2"	2"	21/2"	3"	11/2"	2"	21/2"	3"
Flo	w rate m³/h at 30 m³/h/m²	5.88	9	15	23	34	9	15	23	34	9	15	23	34	9	15	23	34
Flo	w rate m³/h at 40 m³/h/m²	7,84	12	20	30	45	12	20	30	45	12	20	30	45	12	20	30	45
	Anthracite 0.8 - 1.6 mm (I)	-	-	-	-	-	-	-	-	-	148	250	387	564	148	250	387	564
85	Sand 0.4 - 0.8 mm (Kg)	-	-	-	-	-	-	-	-	-	160	271	419	611	160	271	419	611
MULTILAYER	Gravel 1 - 2 mm (Kg)	-	-	-	-	-	-	-	-	-	46	78	120	175	46	78	120	175
\equiv	Gravel 3 - 5 mm (Kg)	-	-	-	-	-	-	-	-	-	86	156	300	350	46	78	120	175
	Sand 0.4 - 0.8 mm (Kg)	245	400	640	990	1425	400	640	990	1425	451	767	1325	1763	451	767	1325	1763
	Gravel 1 - 2 mm (Kg)	60	86	156	300	350	46	78	120	175	86	156	300	350	46	78	120	175
AYER	Grade 1 glass load (57011) (kg)	175	275	450	725	1000	250	400	600	875	325	500	850	1125	300	450	750	1050
SINGLE LAYER	Grade 2 glass load (57012) (kg)	50	75	150	225	325	75	125	200	275	100	175	275	375	100	150	250	350
SIN	Grade 3 glass load (57013) (kg)	75	100	150	250	350	100	125	200	300	100	175	300	400	100	175	275	375



Artic Plus filter









Filtration bed 1.2 m



Nozzle plate detail



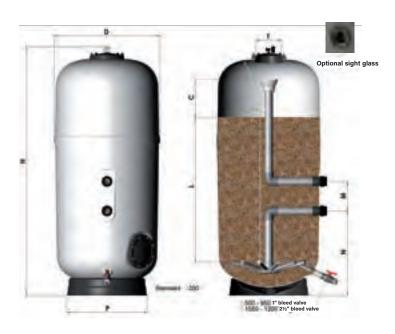
Collector arms detail

DESCRIPTION

Range of high-capacity retention filters with optimal backwash performance. Manufactured in polyester with an external gel-coat finish. Body of just two parts; ivory. Maximum working temperature of 50°C. Internal parts made from PVC plastic. Ø 400 lid to remove sand from bottom part of filter (optional) in Ø 1050 and Ø 1200 versions. Ø 650, 800, 950, 1050 and 1200 filters available with collector arms or nozzle plate. Compatible with sand and glass, among others (see page 189). Complies with filtration requirements as per standard EN 16713-1.

	Code	Standard Pack	Standard weight in kg	Standard volume in m³
Collector arms system				
Ø 650 mm connection 1½"	36053-0100	1	80	1.45
Ø 800 mm connection 2"	36054-0100	1	95	1.85
Ø 950 mm connection 2½"	41373	1	136	2.54
Ø 1050 mm connection 3"	36055	1	145	2.73
Ø 1200 mm connection 4"	36056	1	220	4.10

	36053	36054	41373	36055	36056
0 D (mm)	680	825	970	1090	1255
H (mm)	1900	1950	1960	2145	2170
M (mm)	125	230	270	270	270
N (mm)	730	670	665	665	665
L (mm)			1200		
C (mm)			300		
P (mm)	490	625	705	775	940
T (mm)		200		4(00
Connections	11/2"	2"	21/2"	3"	4"
Flow rate (m³/h)	16.5	25	35	43	56.5
Filtration area (m²)	0.33	0.50	0.70	0.86	1.13
Sand load (kg)	470	660	1015	1240	1665
Gravel load (kg)	100	165	260	320	410
Grade 1 glass load (57011) (kg)	325	475	725	875	1175
Grade 2 glass load (57012) (kg)	100	150	225	275	375
Grade 3 glass load (57013) (kg)	125	150	250	300	400
Maximum pressure (kg/cm²)			2.5		
Net weight (kg)	75	90	131	135	210
Water drain	1"	1"	1"	21/2"	21/2"
Injection-moulded plastic lid	Ø200	Ø200	Ø200	Ø400	Ø400





Artic filter









omplies with Standar EN 16713-01

Filtration bed 1 m



Nozzle plate detail




Collector arms detail

DESCRIPTION

Range of high-capacity retention filters with optimal backwash performance. Manufactured in polyester with an external gel-coat finish. Body of just two parts; ivory. Maximum working temperature of 50°C. Internal parts made from PVC plastic. Ø 400 lid to remove sand from bottom part of filter (optional) in Ø 1050 and Ø 1200 versions. Ø 650, 800, 950, 1050 and 1200 filters available with collector arms or nozzle plate. Compatible with sand and glass, among others (see page 189). Complies with filtration requirements as per standard EN 16713-1.

	Code	Standard Pack	Standard weight in kg	Standard volume in m³
Collector arms system				
Ø 500 mm connection 1½"	34029-0100	1	65	1.30
Ø 650 mm connection 1½"	34030-0100	1	70	1.34
Ø 800 mm connection 2"	34031-0100	1	75	1.67
Ø 950 mm connection 21/2"	41187	1	119	2.30
Ø 1050 mm connection 3"	41188	1	145	2.42
Ø 1200 mm connection 4"	41189	1	165	3.65

TECHNICAL FEATURES						
	34029	34030	34031	41187	41188	41189
Ø D (mm)	535	680	825	970	1090	1255
H (mm)	1650	1700	1750	1760	1895	1970
M (mm)	125	125	230	270	270	270
N (mm)	780	775	685	655	630	665
L(mm)			10	00		
C (mm)			3(00		
P (mm)	400	490	625	705	775	940
T (mm)		2	00		400	
Connections	11/2"	11/2"	2"	21/2"	3"	4"
Flow rate (m³/h)	9.5	16.5	25	35	43	56.5
Filtration area (m²)	0.19	0.33	0.50	0.70	0.86	1.13
Sand load (kg)	225	380	530	830	1015	1360
Gravel load (kg)	50	100	165	260	320	410
Grade 1 glass load (57011) (kg)	150	275	375	600	750	1000
Grade 2 glass load (57012) (kg)	50	75	125	200	250	325
Grade 3 glass load (57013) (kg)	50	100	150	225	275	350
Maximum pressure (kg/cm²)	2.5	2.5	2.5	2.5	2.5	2.5
Net weight (kg)	60	65	70	109	135	155
Water drain	1"	1"	1"	1"	21/2"	21/2"
Injection-moulded plastic lid	Ø200	Ø200	Ø200	Ø200	Ø400	Ø400





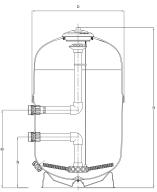








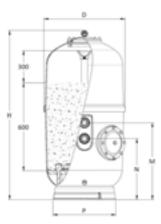
Filtration bed 0.8 m







Filtration bed 0.6 m



DESCRIPTION

Laminated filter made of fibreglass and polyester. Filter bed 800 mm in depth. Grey in colour, polypropylene base, fast open lid, water drainage plug, flowmeter and side multiport valve. Maximum pressure 2.5 bar. Top filtration speed of 50 m 3 /h/m 2 . The filter can be used with a single layer or a multi-layer combination of gravel with sand, glass or anthracite. Quick-release lid. Has a $2\frac{1}{2}$ " sand discharge out let at the bottom of the filter. Optional sand discharge outlet of 200 mm. Optional vinylester interior finish for treatment with ozone. Maximum temperature 50°.

	Code	Standard Pack	Standard weight in kg	Standard volume in m³
Ø 500 mm output 11/2"	24768-0100	1	30	0.44
Ø 600 mm output 1½"	24769-0100	1	40	0.64
Ø 750 mm output 2"	24770-0100	1	60	1.0
Ø 900 mm output 2"	10003-0100	1	90	1.6
Ø 900 output 2½"	10004	1	90	1.6

TECHNICAL FEATURES							
	24768-0100	24769-0100	24770-0100	10003-0100	10004		
Ø D (mm)	500	600	750	900	0		
H (mm)	1365	1370	1435	1400	1435		
M (mm)	605	605	665	825	865		
N (mm)	480	480	435	595	595		
Connections	1½"	1½"	2"	2"	21/2"		
Flow (m ³ /h) at 50 m ³ /h/m ²	9.5	16.5	21	31			
Pool volume (m³)	75	120	175	250			
Sand load (kg)	200	300	450	580			
Gravel load (kg)	16	35	65	135			
Grade 1 glass load (57011) (kg)	125	200	300	400			
Grade 3 glass load (57013) (kg)	25	25	50	75			
Maximum pressure (kg/cm²)		2.5					

Aster filter - high filtration with nozzle plate

ASTRALPOOL A

DESCRIPTION

Filter laminated in polyester and fibreglass. Optional Ø 200mm sand discharge at bottom. Black screw-down lid $\frac{1}{4}$ " water drain at bottom. Maximum pressure 2.5 bar. Maximum temperature 50°.

	Code	Standard Pack	Standard weight in kg	Standard volume in m³
Ø 500 mm output 2"	24768FT01-110 000	1	30	0.46
Ø 600 mm output 2"	24769FT01-110 000	1	40	0.63
Ø 750 mm output 2"	24770FT01-110 000	1	60	0.99
Ø 900 mm output 2"	10003FT01-110 000	1	90	1.29
Ø 900 output 2½"	10004FT01-110 000	1	90	1.29

	24768FT01 110 000	24769FT01 110 000	24770FT01 110 000	10003FT01 110 000	10004FT01 110 000	
0 D (mm)	500	600	750	91	00	
H (mm)	1365	1370	1435	1400	1435	
M (mm)	605	605	665	825	865	
N (mm)	480	480	435	595		
P (mm)	400	490	625	705		
Connections	11/2"	1½"	2"	2"	21/2"	
Flow (m ³ /h) at 50 m ³ /h/m ²	9.5	16.5	21	3	31	
Pool volume (m³)	75	120	175	2	50	
Sand load (kg)	200	300	450	58	80	
Gravel load (kg)	16	35	65	135		
Grade 1 glass load (57011) (kg)	125	200	300	400		
Grade 3 glass load (57013) (kg)	25	25	50	75		
Maximum pressure (kg/cm²)			2.5			



- Filters made of fiberglass and polyester resin with Internal components and accessories in high quality engineering plastics.
- Thanks to its double coating, the resulting body is extremely resistant, durable and reliable.
- Compatible with sand and glass, among others (see page 189).
- They comply with filtration requirements as per standard EN 16713-1.

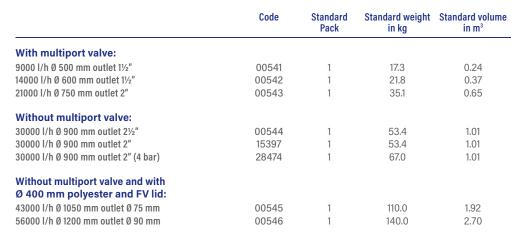
Berlin filter





DESCRIPTION

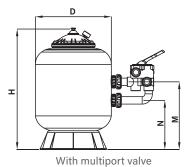
Ø 230mm screw-down lid, injection-moulded. Fitted with manual air and water bleed valves, a pressure gauge and a side mounted multiport valve. Maximum filtration speed (m³/h/m²) Complies with filtration requirements as per standard EN 16713-1. Sand and glass compatible (see page 189).

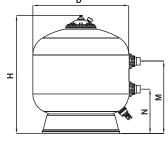












Without multiport valve

TECHNICAL FEATURES									
	With	With multiport valve			Without multiport valve				
	00541	00542	00543	00544	15397	28474	00545	00546	
0 D (mm)	500	600	750	900	900	900	1050	1200	
H (mm)	805	910	1050	1145	1135	1135	1300	1450	
M (mm)	450	505	610	685	635	635	810	870	
N (mm)	325	380	380	415	405	405	500	560	
Connections	11/2"	11/2"	2"	21/2"	2"	2"	*D75	**D90	
Flow (m ³ /h) at 50 m ³ /h/m ²	9	14	21	30	30	30	43	56	
Pool volume (m³)	50-75	75-115	115-170	170-240	-	-	240-350	350-450	
Sand load (kg)	100	175	300	525	525	525	575	800	
Gravel load (kg)	-	-	-	-	-	-	300	300	
Grade 1 glass load (57011) (kg)	75	150	200	350	350	350	600	825	
Grade 3 glass load (57013) (kg)	0	0	50	75	75	75	175	200	
Maximum pressure (kg/cm²)	2.5	2.5	2.5	2.5	2.5	4	2.5	2.5	
Net weight (kg)	15.3	19.8	33.1	51.4	51.4	51.4	100	130	
Package volume (m³)	0.35	0.37	0.65	1.01	1.01	1.01	1.92	2.70	









DESCRIPTION

Filter made made from high resistant blow-molded thermoplastic.

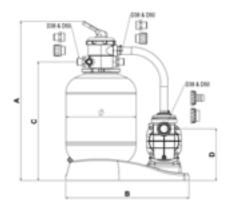
Includes 6-ways multiport valve, pressure gauge, manual air purge, water purge, compact self-priming pump with electrical cord and plug, hose, fittings, base and accessories to completely assembly the whole set.

Maximum working pressure 2,4 bars.

Fittings included, D38 and D50mm, for a maximum versatility to install.

Complies with filtration requirements as per standard EN 16713-1.

	Code	Standard Pack	Standard weight in kg	Standard volume in m³
Ø380 – 5 m³/h	74471	1	20	0.33
Ø400 - 6 m³/h	74472	1	20.5	0.33
Ø500 - 8 m³/h	74473	1	24	0.37
Ø500 - 10 m³/h	74474	1	25.5	0.37
Ø600 - 12 m³/h	74475	1	29	0.42
Ø600 - 14 m³/h	74476	1	30	0.42



TECHNICAL FEATURES						
	74471	74472	74473	74474	74475	74476
0 (mm)	380	400	500	500	600	600
A (mm)	860	905	975	975	1.030	1.030
B (mm)	710	710	830	830	830	830
C (mm)	635	650	740	740	816	816
D (mm)	295	295	295	295	295	295

TECHNICAL FEATURES								
							вох	
CODE	FLOW	Ø FILTER	PUMP POWER	Ø FITTINGS	SAND	WEIGHT	DIMENSIONS	
CODE	m³/h	mm	HP	mm	kg*	Kg	mm	
74471	5	380	1/3	38 / 50	40	20	700 000 700	
74472	6	400	1/3	38 / 50	40	20.5	790x600x700	
74473	8	500	1/2	38 / 50	100	24	870x600x715	
74474	10	500	3/4	38 / 50	100	25.5	870X000X713	
74475	12	600	3/4	38 / 50	150	29	070,400,400	
74476	14	600	1	38 / 50	150	30	870x600x800	

^{*} Sand not supplied.

MONOBLOCKS

SkyPool filter monoblock

with top outlet

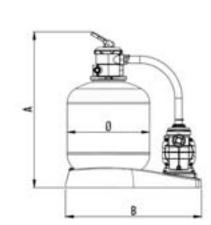




DESCRIPTION

Made from plastic with a clamp lid, multi-way valve, pressure gauge, manual air outlet and water purge. White. Injection-moulded black base. Maximum working pressure: 2 kg/cm². Complies with filtration requirements as per standard EN 16713-1.

	Code	Standard Pack	Standard weight in kg	Standard volume in m³
Ø 300 mm - P-XPERT-4	M00504	1	12	0.11
Ø 400 mm - P-XPERT-6	M00505	1	14	0.22
Ø 400 mm - P-XPERT-8	M00506	1	15	0.22
Ø 500 mm - P-XPERT-10	M00507	1	20	0.28
Ø 500 mm - P-XPERT-14	M00661	1	22	0.28



	ClarDool / D VDEDT								
		SkyPool / P-XPERT							
Top monobloc	M00504	M00505	M00506	M00507	M00661				
A (mm)	640	760	760	840	840				
B (mm)	520	830	830	830	830				
Ø (mm)	300	400	400	500	500				
Pump (HP)	P-XPERT4	P-XPERT6	P-XPERT8	P-XPERT10	P-XPERT14				
Connections	Ø 38	Ø 38	Ø 38	1½"	1½"				
Flow (m³/h)	4	6	7	9	11				
Power (W)	150	340	490	600	660				
Filtration speed (m³/m²/h)	60	50	60	50	60				
Sand 0.4-0.8 mm (Kg)	± 25	± 40	± 40	±100	± 100				
Weight (Kg)	12	14	15	20	22				
Volume (m³)	0.102	0,226	0,226	0,278	0.278				







Ramses in-ground compacts



DESCRIPTION

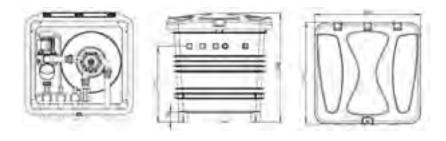
Embedded housing comprising an injection-moulded reinforced polymer body and lid. Complete and ready-assembled.

Connections: Ø50 PVC tube All pool types of up to 80m³

Components that include:

- 1 hp pump.
- Filter (according to model).
- 6-way top valve.
- Interior PVC connections and valves.

	Code	Standard Pack	Standard weight in kg	Standard volume in m³
Ramses with Aster 550 filter	41910	1	76	1.18
Ramses with Millennium 560 filter	69829	1	68	1.18





Ramses Up above-ground compacts



DESCRIPTION

Designed for outdoor installation. Lid with reinforced edge. Size: 149 x 82 x 120.

	Code	Standard Pack	Standard weight in kg	Standard volume in m³
With Aster 550 Sena 1 HP	61423AS55001	1	75	1.5

See our wide range of housing according to your filtration needs

in-ground compact housings

COMPACTS WITHOUT INTERIOR INSTALLATION



Supplied with openings for connections

DESCRIPTION

Stackable to facilitate shipping and storage; streamlined interior to obtain top performance in the smallest possible space. Light cover with reinforced hinges. Prefabricated in polyester and fibreglass with a gelcoat finish. Outside of the cover in green and inside of the housing in ivory.

	Code	Standard Pack	Standard weight in kg	Standard volume in m³
For filters Ø 350 mm	00615/1	1	175	2.02
For filters Ø 400-600 mm	00616/1	1	156.5	2.54
For filters Ø 650-800 mm	00618	1	126.0	3.87



Semi in-ground compact housings



DESCRIPTION

Prefabricated in polyester and fibreglass. Ivory. Fully opening cover.

	Code	Standard Pack	Standard weight in kg	Standard volume in m³
For filters Ø 400-600 mm	00619/1	1	80.0	2.7
For filters Ø 600-750 mm	00620/1	1	145.0	3.2



Above ground compact housings

ASTRALPOOL **∧**

DESCRIPTION

Designed for outdoor installation. Lid with reinforced edge. Size: 149 x 82 x 120.

	Code	Standard Pack	Standard weight in kg	Standard volume in m³
For filters Ø 400 - 600 mm	74970	1	25	0.400



MULTIPORT VALVES

- A wide range of valves which offers the New Generation series, the Classic series and Flat series with 11/2" and 2" valve configurations.
- The Magnum series with 21/2" and 3" valves completes the range.



Six positions multiport valve

ASTRALPOOL 🖍

DESCRIPTION

A six positions multiport valve able to perform several functions in a hydraulic circuit: filtration, empty, closed, backwashing and rinsing of the filter. Its extremely functional design means that it can be fitted up to any installation. All joints will be perfectly sealed and it is easy to operate.

Its minimum friction and resistance, maximum safety were decisive factors to choose the best materials of its components: ABS body, lid and handle, PPO distributor, EPDM gaskets, metal parts in stainless steel.

			Ne	w Generat	ion	Clas	ssic	Classi	ic Plus	Flat	Mag	num
Connection options Connection	Outlets	*	1	1	Į	5	4	5	4	4	Į.	
			1 ½" Eco	1½"	2"	1½"	2"	1½"	2"	1 ½"	2 ½"	3"
Configuration 1	Without	Threaded BSP			28509	11542	08938					
	connection	Smooth				00597						
Configuration 2	With	Threaded BSP										
Name of the last o	connection	Smooth				15385	15389					
	Without	Threaded BSP			28510	11366	08939					
	connection	Smooth										
	noted.	Threaded BSP										
Configuration 3	With connection	Smooth		20569	28512			73950	74862	34543	24837	
		Threaded NPT		22355	30788	06673-0700	09848				24840	
	Without	Threaded BSP		23108	28511			76148	76149	34544	24838	
•	connection	Smooth		20043				75285		34545		
		Threaded NPT		22356	30795	06595	07440				24839	30798
Configuration 4	Without	Threaded BSP			28513	11368	08940					
	connection	Smooth										
Configuration 5	Without	Threaded BSP			28514			76150	16151			28515
	connection	Smooth										
		Threaded BSP										
Тор	Without connection	Smooth	32583	20565	33968	65216	22490			34546		
	5011110011011	Threaded NPT		22358			22492					





Classic Plus

- Manual multiport valves with six channels to carry out different functions in an hydraulic circuit.
- Connection to filter through a sweep elbow instead of a 90° elbow and new design to offer a reduced pressure loss.
- Diverter gasket placed in the diverter instead of the body to improve performance and maintenance.

Classic Plus









	Code	Standard Pack	Standard weight in kg	Standard volume in m³
1½" and 2" multiport valve with filter connections				
1½" multiport valve - Configuration 3 2" multiport valve - Configuration 3	73950 74862	6 6	13 24	0.079 0.079
11/2" and 2" multiport valve without filter connections				
1½" multiport valve - Configuration 3 2" multiport valve - Configuration 3	76148 76149	6 6	-	0.079 0.079
1½" and 2" multiport valve with filter connections - WHITE 1½" multiport valve - Configuration 3 2" multiport valve - Configuration 3	74999 76146	6	13 24	0.079 0.079
1½" multiport valve without filter connections - smooth unions 1½" multiport valve - Configuration 3	75285	6	-	0.079
1½" multiport valve with filter connections - smooth unions - WHITE 1½" multiport valve - Configuration 3	76147	6	13	0.079
1½" and 2" multiport valve without filter connections 1½" multiport valve - Configuration 5 2" multiport valve - Configuration 5	76150 76151	6 6	13 13	0.079 0.079

CORRESPONDENCE CHART (VALVES COMPLETELY COMPATIBLE IN THE INSTALLATION)				
CLASSIC PLUS CODE	CLASSIC CODE (discontinued)			
73950	00599			
74862	07444			
76148	14909			
76149	07441			
74999	06563			
76146	11156			
75285	00598			
76147	61306			



MULTIPORT VALVES

Classic

- Manual multiport valves with six channels to carry out different functions in an hydraulic circuit.
- Its design, basically functional, offers a wide range of possibilities of connection to any installation, assuring perfect water-tightness and comfortable handling.



Classic



	Code	Standard Pack	Standard weight in kg	Standard volume in m³
1½" NPT multiport valve - Configuration 3 2" NPT multiport valve- Configuration 3	06673-0700 09848	6 6	15.5 22.7	0.079 0.150
2" multiport valve - Configuration 3 (special distance between con. 270mm - for filter 08133)	21263	6	22.2	0.165



Classic

11/2" and 2" multiport valve



	Code	Standard Pack	Standard weight in kg	Standard volume in m ³
1½" multiport valve - Configuration 1	00597	6	12.2	0.079
1½" NPT multiport valve - Configuration 3	06595	6	12.1	0.079
2" NPT multiport valve - Configuration 3	07440	6	19.9	0.150



Classic

2" TOP multiport valve





65216



22490

DESCRIPTION

6-way TOP multiport valve for residential pools. Body, cover and handle injected in ABS.

	Code	Standard Pack	Standard weight in kg	Standard volume in m³
Top 1½" Multiport valve	65216	6	14.6	0.123
Top 2" Multiport valve	22490	1	3.45	0.028
2" TOP multiport valve NPT	22492	1	3.45	0.028



New Generation

- Manual multiport valves which incorporate a bayonet closing system (replacing bolts).
- This eases dismantling for maintenance and prevents rust.
- The range includes the 1½" and 2" versions, including a "Top Eco" version available in 1½".



New generation

Selector valve with coupling to filter



	Code	Standard Pack	Standard weight in kg	Standard volume in m³
Configuration 3 - 1 ½"	20569	6	14.0	0.079
Configuration 3 - 2"	28512	6	26.4	0.165
Configuration 3 - 1 1/2" NPT	22355	6	14.0	0.079
Configuration 3 - 2" NPT	30788	6	26.4	0.165
Configuration 3 - 2" (special distance between con. 270mm - for filter 08133)	59968	6	24.6	0.165



11/2" and 2" multiport valve





	Code	Standard Pack	Standard weight in kg	Standard volume in m³
Multiport valve 1½" - Configuration 3	20043	6	11.5	0.079
Multiport valve 2":				
Configuration 1	28509	6	22.3	0.165
Configuration 2	28510	6	22.3	0.165
Configuration 3	28511	6	22.3	0.165
Configuration 4	28513	6	22.3	0.165
Configuration 5	28514	6	22.3	0.165
Multiport valve 1½" NPT - Configuration 3	22356	6	11.5	0.079
Multiport valve 2" NPT - Configuration 3	30795	6	22.3	0.165

New generation

11/2" and 2" multiport valve. Top Config.





	Code	Standard Pack	Standard weight in kg	Standard volume in m³
Top 1½" Multiport valve	20565	6	12.10	0.079
Top 2" Multiport valve	33968	1	3.95	0.028
Top 1½" NPT Multiport valve	22358	6	12.10	0.079
Top 1½" Multiport valve (for Aster filter)	31993	6	11.8	0.124
Top 2" Multiport valve (for Aster filter)	33969	1	3.85	0.028

New generation

11/2" multiport valve. Top ECO version





DESCRIPTION

6-way multiport valve for above ground pool filters where the pressure does not exceed 1.5 bar, of maximum diameter 380 mm. Bayonet closing system.

	Code	Standard Pack	Standard weight in kg	Standard volume in m³
1½" multiport valve. Top ECO version	32583	6	8.83	0.082



MULTIPORT VALVES

Flat

- Multiport valve which features a special compact look thanks to its singlelevel design (compared to the normal twin-level set-up in other multiport valves).
- This reduced size makes the equipment especially suitable in installations where space is at a premium, such as in filter housing or monoblocks.



Flat

11/2" lateral multiport valve with filter connections



	Code	Standard Pack	Standard weight in kg	Standard volume in m³
Configuration 3	34543	6	9.3	0.08



Flat

1½" lateral multiport valve - Flat

ASTRALPOOL 🔨

	Code	Standard Pack	Standard weight in kg	Standard volume in m³
Configuration 3 (bottom port threaded) Configuration 3 (bottom port solvent socket)	34544	6	9.3	0.08
	34545	6	9.3	0.08



Flat

11/2" TOP multiport valve - Flat

ASTRALPOOL A

Code	Standard Pack	Standard weight in kg	Standard volume in m³
34546	6	9.3	0.08

MULTIPORT VALVES

Magnum

- Specially designed to support high working pressures and connection to large filters which require special connections.
- Choose from the models offered: 2 ½", 3" and 4" multiport valves.



Magnum

21/2" multiport valve with filter connections



DESCRIPTION

Multiport valve wih filter connections.

	Code	Standard Pack	Standard weight in kg	Standard volume in m³
2½" multiport valve - Configuration 3	24837	1	9.5	0.060
2½" NPT multiport valve - Config. 3	24840	1	9.5	0.060



Magnum

21/2" multiport valve





DESCRIPTION

Filter inlet from the side and outlet from the bottom. With threaded outlets.

	Code	Standard Pack	Standard weight in kg	Standard volume in m³
2½" multiport valve - Configuration 3	24838	1	8.2	0.061
2½" NPT multiport valve - Config. 3	24839	1	8.2	0.061



Magnum 3" multiport valve

ASTRALPOOL A



DESCRIPTION

Side mounted multiport valve for connecting to filters. Body and cover injected in ABS with fiberglass. Handle injected in ABS. Sealing system by stainless steel screws. Supplied with two plugs so that the customer can adapt the valve to the most suitable configuration.





STRALPOOL

MULTIPORT VALVES

VRAC Flat

11/2" automatic multiport system valve





DESCRIPTION

Basic automatic multiport valve model that stands out for its easy operation.

Voltage 230/115 volts. Controls filtration, backwashing, rinsing and emptying.

	Code	Standard Pack	Standard weight in kg	Standard volume in m ³
TOP 1"½ mutliport valve with actuator SIDE 1"½ mutliport valve with actuator	43512	1	4.1	0.02
	43513	1	3.9	0.02



VRAC III

automatic multiport valve



DESCRIPTION

Improved automatic multiport valve operated via button keypad. It makes possible to control filtration, backwashing, rinsing, emptying, recirculation and closed positions.

Better features to the automatic multiport valve replacing the pressure switch for an analog pressure sensor.

- Easy program of the pressure set point for backwashing Pressing a button.
- · Avoid corrosion No metalic elements.
- Friendly set up Fluidra Connect Box System VRAC Basic III
- · Adaptable: For using in all devices with a media filter, and it is quick and easy to install.
- · Comfort: With a simple programming using the keypad, you will receive a fully automated filtration for
- Hygiene: You will obtain an optimal water quality for swimming, optimizing the wash cycles (daily, weekly or by pressure monitoring).

72434

· Safety: The automatic valve continuously monitors the filtration system and the valve, thus preventing potential breakdowns. New power surge protection. Spring coated to prevent rusting.

LED lights for quick look of basic information.

Basic 2" side mounted, Config. 3

	Code	Standard Pack	Standard weight in kg	Standard volume in m³
Basic 1½" side mounted, Config. 3	72433	1	4.27	0.023



A multiport safety valve (code 41898 or 41899) is recommended.

Substituted codes: 72433 in substitution of 70768 and 57186. 72434 in substitution of 70769 and 57187

Hydraulic safety valve



0.033

5.75



DESCRIPTION

The 1 1/2" hydraulic safety valve in the drain is specially designed for installation in the drain outlet of an automatic multiport valve on a pool sand filter.

Using it prevents water loss when the valve changes its working position or when the electricity flow fails and the valve remains in a position in which it could empty the pool.

It is recommended in installations with SYSTEM VRAC multiport valves.

	Code	Standard Pack	Standard weight in kg	Standard volume in m³
With 50 mm straight double connection With 1 ½" BSP double pipe connection	41898	2	1.8	0.02
	41899	2	1.8	0.02





Gauge panel unit



DESCRIPTION

Including air vents.



	Code	Standard Pack	Standard weight in kg	Standard volume in m³
With pressure gauges 3 kg/cm ²	00729	1	1	0.007
With pressure gauges 6 kg/cm ²	00730	1	1	0.007

OC-1 filtration media









DESCRIPTION

OC-1 filtration load: The future of pool filtration

OC refers to Open Cell and OC-1 is a mechanical filter that uses open-cell filtration technology to filter water with a high quality, increasing the water saving and energy potential. The filtration media is an extruded plastic compound comprising a base of High Density Polyethylene with Calcium Carbonate.

- Saves water: exclusive filtration method that reduces water consumption by more than 40%.
- Saves power: lets you use a smaller pump or lower the power to get the same flow you would with traditional filtration media.
- Saves time: OC-1 reduces backwash frequency to less than a third of traditional methods, meaning more leisure time for you.
- The OC-1 media has been tested in accordance with current European standard EN16713-1.

	Code	Standard Pack	Standard weight in kg	Standard volume in m³
OC-1 50L filtration media bag	69752	1	9.0	0.05
OC-1 20L filtration media bag	69753	1	3.6	0.02

Active Clear Glass









DESCRIPTION

AstralPool sells Active Clear Glass filtration material.

Active Clear Glass has the following benefits:

- More efficient and ecological filtration with water and energy savings.
- Higher filtration capacity with a cleaner bed that traps bacteria.

	Code	Standard Pack	Standard weight in kg	Standard volume in m ³
Granulomety				
0.5 mm - 1.0 mm	57011	1	25.0	0.667
1.0 mm - 3.0 mm	57012	1	25.0	0.667
3.0 mm - 7.0 mm	57013	1	25.0	0.667

TECHNICAL FEATURES				
			% Volume of	the filter bed
	Code	Range	Filters D < 900 mm	Filters D > 900 mm
Range 1	57011	0.5 - 1.0 mm	0.8	0.6
Range 2	57012	1.0 - 3.0 mm	0	0.2
Range 3	57013	3,0 - 7,0 mm	0.2	0.2







Silex

ASTRALPOOL 🔨

DESCRIPTION

Other silex grades available to order.

25 Kg bag.

	Code	Standard Pack	Standard weight in kg	Standard volume in m³
Granulometry 0.4 - 0.8 mm	00596	1	25	0.667

Gravel





DESCRIPTION

Please ask for a quotation for other grades.

25 Kg bag.

	Code	Standard Pack	Standard weight in kg	Standard volume in m³
Granulometry 1 - 2 mm	10697	1	25	0.667
Granulometry 3 - 5 mm	11346	1	25	0.667

Anthracite





DESCRIPTION

Please ask for a quotation for other grades.

25 Kg bag.

	Code	Standard Pack	Standard weight in kg	Standard volume in m ³
Granulometry 0.8 - 1.6 mm	03696	1	25	0.8



Zeolite





Natural porous material that has higher filtration qualities than the normal substrate. It can be compared to that of diatoms, at a much more competitive price and longer duration.



	Code	Standard Pack	Standard weight in kg	Standard volume in m³
Zeolite standard 0.5 - 1 mm	25845	1	25	-
Zeolite standard 1-2 mm	25846	1	30	0.023
Zeolite standard 2-5 mm	25847	1	30	0.023



Diatomaceous earth



	Code	Standard Pack	Standard weight in kg	Standard volume in m³
Celatom FW-60. 20 Kgs bag	03247	1	20	0.60
Celite 545. 23 Kgs bag	03246	1	23	0.60





FILTERS

A COMPLETE FILTRATION RANGE

> A FILTER FOR EVERY POOL

Central component of the filtration system, the filter contains a filtration medium (that may be sand, glass, cartridge or another material, depending on the filter type). So, debris and impurities are trapped in the filter tank.

An efficient filtration system is **essential for the effectiveness of water treatment.**

Zodiac® offers 2 filter ranges to best meet varying user needs:

> CS CARTRIDGE FILTERS

- + very compact filters that can be installed in confined technical rooms
- + ultra-fine filtration up to 15-20 µm for translucent water
- + saves water during maintenance (no backwash)
- + no need to connect to the drain













> MS MEDIA FILTERS

- + long-lasting glass-fibre reinforced polyester filters
- + designed to work with sand and filtration glass (Crystal Clear)
- + easy maintenance













Eco-friendly cartridge filters for fine filtration



Simple and long-lasting sand filters

MS

Warranty	5 years (tank) / 3 years	10 years (tank) / 3 years
Easy installation	Yes (VersaPlumb® kit)	-
Filtration medium	CS cartridge	Glass or sand
Filtration level	15 - 20 microns	20 - 50 microns
Number of models	2	5
Footprint	37 cm	47-95 cm
Max. pool volume	170 m³	200 m ³
Pressure gauge	Yes	Yes
Multiway valve	N/A	Yes
Drain	Yes (+ connection kit)	Yes, double (media + water)













- + Ultra fine filtering
- + Easy maintenance and water savings
- + Adapted to any pool pad

15-20 µm filtering cartridge 63/50mm union tailpieces 63/50mm union tailpieces Pressure gauge Air relief



OPTIONAL ACCESSORIES	ASSOCIATED PRODUCTS	
VersaPlumb® Kit	Cartridge CS 100	Cartridge CS 150
WF000026	R0462201	R0462301

PRODUCT REFERENCES				
Model	CS 100	CS 150		
Standard Model	WF000024	WF000025		

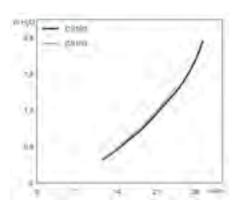
DESCRIPTION					
Model	CS 100	CS 150			
Tank material	Fiber glass reinforced polypropylene				
Pressure gauge position	Onto the	Onto the top cover			
Connections	63/50mm union tailpieces				
Drain	63mm, 63/50mm pl	lumbing kit provided			

Model	CS 100	CS 150	
Filtration capacity m³ (6 h/day)	130	170	
Max flow rate (m³/h)	22.7	28.4	
Filtering area (m²)	9.3	14	
Cartridge layers number	143	215	
Filtration speed (m³/h/m²)	2.4	2.1	
Filtration speed at 1 m/s	0.64 m ³ /h/m ²		
Working pressure (bar or kg/cm²)	0.2 - 0.8 (variable speed pump); 0.4 - 1.2 (single speed pump)		
Maximum pressure (bar or kg/cm²)	3.5		

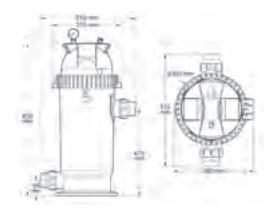


PERFORMANCE

- CS filter head losses expressed in meters of water: 1 m $H_2O = 0.1$ bar



DIMENSIONS AND WEIGHT				
Model	CS 100	CS 150		
Weight (filter + cartridge)	14 kg	13 kg		
Footprint (filter foot diameter)	33 cm			
Overall height (with pressure gauge)	92 cm			
Needed clearance (to replace cartridge)	44 cm above the filter			



INSTALLATION

- Optional Versa Plumb® kit allows a quick, compact and efficient connection between CS filter and any Zodiac FloPro $^{\text{TM}}$ pump.
- The Versa Plumb® sweep elbow is equipped with a 1/2" thread to install an earthing anode for example (see earthing anode kit in Water Treatment pages part R0673800).







FILTERS

MS



- + Easy to install
- + Efficient filtration
- + Easy maintenance



















"Classic" multiport valve kit

relief kit

Bolts kit

Media filling cap

ASSOCIATED PRODUCTS	
Crystal Clear 0,7/1,3 mm - Glass media	Crystal Clear 1,0/3,0 mm - Glass media
WF000063	WF000064

Model	MS 470	MS 530	MS 650	MS 800	MS 950
Standard Model	WF000094	WF000095	WF000096	WF000097	WF000098

DESCRIPTION					
Model	MS 470	MS 530	MS 650	MS 800	MS 950
Tank material	Fiberglass reinforced polyester				
Multiport valve	6-way side mount valve (filtration, backwash, rinse, drain, circulation, closed)				
Pressure gauge position		Onto the top cover using a T-shape adaptor threaded into the lid			
Connections	All coi	All connections are threaded for an easy maintenance (multiport valve & piping)			
Drain		3/8" (water) /	2 ½" (filter media, exce	pt for MS 470)	

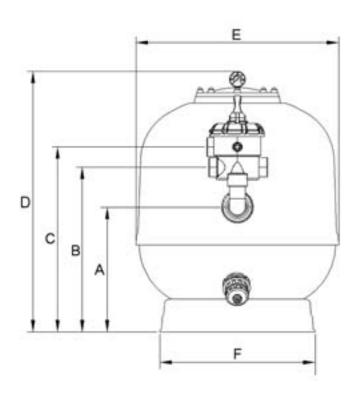
TECHNICAL SPECIFICATIONS					
Model	MS 470	MS 530	MS 650	MS 800	MS 950
Tank diameter (mm)	475	532	645	798	950
Max flow rate (m³/h)*	8	10	16	23.5	33
Filtering area (m²)	0.16	0.2	0.32	0.47	0.66
Filtration capacity m³ (6h/day)	48	60	96	140	200
Diameter of threaded connections	1½"			2'	II
Working pressure (bar or kg/cm²)		0.2 - 0.8 (variable s	speed pump); 0.4 - 1.4 (s	ingle speed pump)	
Maximum pressure (bar or kg/cm²)			2.5		
Total weight of Crystal Clear	75	90	135	270	420
Nbr of bags - Crystal Clear 1.0/3.0 mm	1 2 3			3	
Nbr of bags - Crystal Clear 0.7/1.3 mm	4	5	8	16	25
Total weight of sand	85	100	160	305	460

^{*:} For a 50 m³/h/m² filtration speed



DIMENSIONS AND WEIGHT						
	Model	MS 470	MS 530	MS 650	MS 800	MS 950
Clearance belo	ow valve*	310	320	375	390	420
A (mm)		340	350	405	430	460
B (mm)		465	475	530	660	690
C (mm)		529	539	594	736	766
D (mm)		705	745	815	984	1027
E external (mn	n)	475	532	645	798	950
E internal (mm	1)	450	510	635	770	920
F (mm)		347	400	490	625	705
	Height spacing	64	64	64	76	76
Valve connections	Width spacing	74	74	74	79	79
	Threaded ports	1½"	1½"	1½"	2"	2"
Complete filter	r net weight (kg)	15 kg	18 kg	21 kg	36 kg	58 kg

^{*:} Clearance below multiport valve elbow pipe to show clearance for pump installation







Crystal Clear





+ Optimum filtration efficiency

+ Long lasting: lasts 3 times longer than sand

+ Eco-friendly: up to 75% water savings









ASSOCIATED PRODUCTS		
MS filter	Hydroxinator® iQ	Hydroxinator®
WF000094/95/96/97/98	WW000172/173/174/175	(old model)

0
ECO-
FRIENDLY





PRODUCT REFERENCES				
Model	Crystal Clear 0,7/1,3 mm	Crystal Clear 1,0/3,0 mm		
Standard Model	WF000063	WF000064		

DESCRIPTION					
Model	Crystal Clear 0,7/1,3 mm	Crystal Clear 1,0/3,0 mm			
Contents	Filtering medium made o	f 100% pure glass crystals			
Form	Trans	Translucent			
Dosage	1,0/3,0mm : sufficient to	Total weight in the filter : 10% less than the equivalent in sand 1,0/3,0mm : sufficient to cover the filter laterals 0,7/1,3 mm : in addtion, to make up the total weight			
Filtration efficiency	77,9% turbidi	ity reduction*			
Bag dimensions (I x h)	45 x 6	65 cm			
Bag net weight	15 kg (= shipping unit, sku	s can be mixed on a pallet)			

^{*} Turbidity reduction test carried in a lab with Crystal Clear fine, under EN 16713-1 standard (test §7.2.4). Regulatory requirement is 50% min.





PUMPS



202 PUMP FEATURES AND SELECTION

205 VARIABLE SPEED PUMPS

205 Victoria Plus Silent VS

206 SELF-PRIMING PUMPS

206 Victoria Plus Silent

207 Verdon ES

208 Sena

209 CONTROL BOXES

213 COUNTERCURRENT SWIMMING EQUIPMENT - SELECTION & EQUIPMENT



224 PUMPS

228 FloPro™

230 E30iQ

232 FloPro™ VS

234 iQPUMP



236 PUMPS

236 SSP

237 VSP



RELIABILITY IN DESIGN AND MANUFACTURING



A 30-YEAR-OLD EXPERTISE

At AstralPool, we have more than 30 years of experience designing, manufacturing, and supervising every aspect of the whole process in-house.

With **our 5 worldwide R&D centers** and **factories in Europe**, we are giving the best of ourselves to produce high-quality pumps as our customers deserve nothing but the best.



Our expertise has led us to become one of the market leaders, **more than 0.5** million pumps delivered annually to the pool industry.

EUROPEAN ENGINEERING & MANUFACTURING

We use the latest technologies such as computer-aided design and engineering (CAD/CAE), flow and mechanical simulations (CFD/FEA) to deliver **high-performing**, reliable and efficient pumps.



Our more than a year long prototyping and industrialization processes, in which everything is adjusted to its detail, piece by piece, mould by mould, assure us that **all products are equally perfect.**

During all the processes, we ensure that the quality of our pumps meets our expectations. This is why we develop **with more than 500 R&D tests** and more than **200 endurance tests annually**. Additionally, **we test 100% of our pumps** produced in our own factory under the quality certification of ISO 9001.

BEST IN CLASS SERVICE

Our dedicated team is here to offer an **efficient & close service** to support our customers during the whole journey through a committed sales team, detailed product training, wide logistic network and all the organization focused on customer satisfaction.

Thanks to our more than **100 Fluidra Pro centers** and direct presence in more than 35 countries, we are committed to bringing **proximity**, **service**, **and flexibility**.





A WIDE RANGE TO MEET EVERY NEED



VARIABLE SPEED PUMPS

The sustainable solution, that ensures crystal-clear water and quietness while enabling great energy savings.



COMFORT SINGLE SPEED PUMPS

The widest range of pumps, able to fit any pool, that combines high performance and easy maintenance.



COMPACT SINGLE
SPEED PUMPS

Small sized to fit everywhere, suitable for small to medium pools.

A UNIQUE TRACK RECORD

Many emblematic institutions around the world have trusted us for their pumps. We provide pumps for all kind of installations: swimming pools, aquariums, wellness, spas, fountains and lagoons.







PUMP SELECTION GUIDE

HOW DO YOU SELECT THE PUMP THAT YOU NEED?

The selection of the pump is essential for running a pool's water treatment system.

The pump is the heart of a water facility and provides the power that makes the water circulate.

Its main use is to filter the water so that it is clear and to ensure its full recirculation. The main steps for selecting a pump are:

- → Setting the flow rate required depending on the pool's volume and dirt load. The flow rate must always be suitable for the filter fitted. It is very important that it neither be too slow nor too fast.
- → Setting the pressure required depending the hydraulic facility's features.
- → Taking into account any other units that may have been installed, such as salt chlorinators and heat pumps,

whenever they involve constraints on the flow rate or pressure. For example, if a minimum flow rate is required for a unit to run.

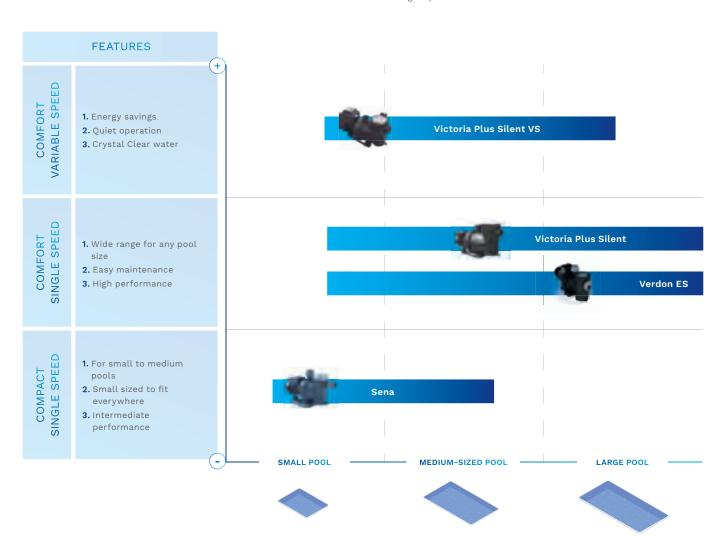
- → Selecting the pump ranges that supply this flow rate and pressure.
- → Choosing the pump with the features that are best suited to a pool's requirements and those of its owner.

Pumps also have other uses, such as running water features and massage jets. In such cases, read the specifications for each use and select the right pump.

Variable speed technology delivers the highest levels of comfort and features. It is without a doubt the best choice for the most exacting users.

PUMP RANGES AND MAIN ADVANTAGES

To select the right pump, you can use the following table that shows the features according to pool size.



PUMP FEATURES AND SELECTION

	VARIABLE SPEED COMFORT	SINGLE COMP	SINGLE SPEED COMPACT	
	VICTORIA PLUS SILENT VS	VICTORIA PLUS SILENT	VERDON ES	SENA
Range	100 - 200	50 - 300	50 - 300	33 - 125
Flow rate range (m³/h)	17.0 - 26.0	8.0 - 33.0	7.0 - 31.0	3.5 - 16.3
Power supply	1~	1~ and 3~ for all	1~ from 50 to 75 1~ & 3~ from 100 to 300	1~ from 33 to 50 1~ & 3~ from 75 to 125
Hydraulic fittings	D50 to D63 or 2"	D50 to D75 or 2"	D50 to D75	D50
Couplings included	Yes D50-D63 acc. to power	Yes D50-D75 acc. to power	Yes D50-D75 acc. to power	Yes D50
Full backward compatibility	Victoria Plus*	Victoria Plus*	ESPA Silen S2**	
Prefilter size (l)	3	3	3	0.9
Efficiency	****	****	****	** *
Noise (dBA)	62 - 47	61	64	62
Possible controls	Standalone Dry contacts Fluidra Connect remote control Automated system	On/Off	On/Off	On/Off
Program settings	Hourly 3 speeds			
User interface	LCD display Removable interface			
Automation compatible	Yes - Fluidra Connect			
Warranty	(1) (1) (1) (1) (1) (1) (1) (1)	342 ASSE (1)	GANATA BARDS	

- → Table of self-priming filtration pumps for residential pools.
- $\rightarrow \hbox{For details on backward compatibility in multi-compatibility ranges, see the product's technical specifications, catalogue or website. }$
- → Total efficiency (hydraulic power/electric power consumed). Comparison based on internal tests on the ranges shown in this table.
- → Noise. Based on internal tests. A 1 HP model for ranges with multiple powers.
- → Flow rates at 10 m.c.w. for Comfort ranges and at 8 m.c.w. for Compact ranges.
- * Full backward compatibility with pump-friendly installations.
- ** These are thrird-party brands that are not related to Fluidra
- (1) Check conditions for the warranty extension. Only available in selected countries.

VICTORIA
PLUS SILENT VS

Shhhhh... Relax and enjoy the silence of your pool

A NEW GENERATION OF FILTRATION PUMPS





Silent

At just 45 dB, it is amongst the most silent pumps in the market



User-friendly display

Easy to use and program with the added bonus that it can be installed on a wall



Savings

A variable speed pump that could see you save as 900€ in power consumption



Easy to replace

Compatible with all earlier Victoria models by AstralPool



Fluidra Connect connectivity

Download the app and program it from your mobile phone or tablet



Reliability

Cutting-edge engineering tested for a long, problem-free service life





Victoria Plus Silent VS





- + Excellence in energy savings
- + High comfort
- + Optimized filtration quality

DESCRIPTION

The Victoria Plus Silent pump for residential pools comes with two motor powers, has variable speeds and can be automatically controlled.

This pump has been designed for both new-build pools and as a replacement for pumps already fitted.

Significant power savings can be made thanks to the use of variable speeds and the timer.

The pump is compatible with the Fluidra Connect platform.

It has a built-in HMI controller with the possibility of mounting it on a wall for better usability.

Bathers experience a greater feeling of well-being due to the reduced noise level.

There are digital inputs and outputs for the smooth running of all pool units, such as the salt chlorinator and heat pump. It includes a power factor correction function for reducing current flow. It does not require an external power pack for Fluidra Connect.













Installation and control:





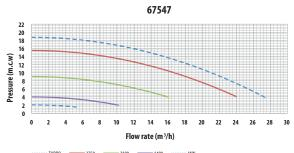
HMI control system on pump

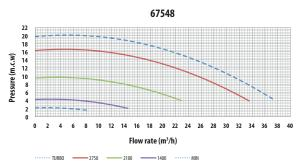
HMI control system on wall

	Code	Standard Pack	Standard weight in kg	Standard volume in m ³
Victoria Plus Silent VS 100	67547	1	19	0.087
Victoria Plus Silent VS 200	67548	1	22	0.087

		67547			67548		
	LOW	MEDIUM	HIGH	LOW	MEDIUM	HIGH	
Speed (rpm)	1400	2100	2750	1400	2100	2750	
Voltage (V)	220-240	220-240	220-240	220-240	220-240	220-240	
Frequency (Hz)	50/60	50/60	50/60	50/60	50/60	50/60	
Power (W)	170	470	1030	258	750	1560	
Current (A)	1	2.2	4.5	1.4	3.4	7.1	
Flow rate (m³/h)	8.2	12.4	16.7	11.1	18.8	25.5	
Pressure (m)	2.7	6.1	10	3.2	6.2	10	
Efficiency (I/Wh)	48.3	26.4	16.2	43	25	16.3	
Max. working pressure (m)	4	9	15.5	4	9.4	16.3	
Noise (dB)	45	53	61	51	58	66	

PERFORMANCE







Pre-set and adjustable speeds

10 18

Menu-driven adjustments

and settings

Intuitive weekly timer settings

Power consumption and savings display



^{*} Check conditions for the warranty extension. Only available in selected countries.



Victoria Plus Silent

- + Long service life
- + Superior performance
- + For all pools

DESCRIPTION

A self-priming pump with single-phase and three-phase motors. A prefilter is mounted on the body of the pump to prevent foreign bodies from entering it that may damage its hydraulic parts. The motors supplied come with an IP-55 protection rating and have been prepared to withstand hot environments and high levels of humidity. GS marking. The main characteristics of Victoria Plus Silent are:

- Low noise level: between 61 dB and 70 dB.
- Easy to use: Prefilter cap with 2 levers included (no spanner needed).
- Compatibility: Fully compatible in pools fitted with a Victoria Plus pump.
- · Larger front bearing for improved axial thrust.
- PVC accessories assembly included in pump.



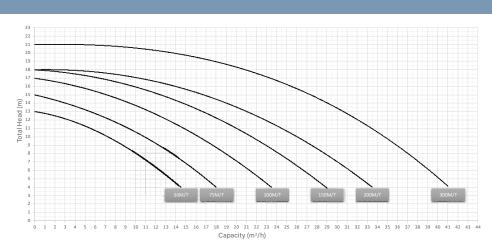
* Check conditions for the warranty extension. Only available in selected countries.

	Code	Standard Pack	Standard weight in kg	Standard volume in m³
Victoria Plus Silent 50M	65557	1	12	0.07
Victoria Plus Silent 50T	65558	1	12	0.07
Victoria Plus Silent 75M	65560	1	13	0.07
Victoria Plus Silent 75T	65561	1	13	0.07
Victoria Plus Silent 100M	65562	1	14	0.07
Victoria Plus Silent 100T	65563	1	14	0.07
Victoria Plus Silent 150M	65564	1	17	0.07
Victoria Plus Silent 150T	65565	1	17	0.07
Victoria Plus Silent 200M	65566	1	18	0.07
Victoria Plus Silent 200T	65567	1	19	0.07
Victoria Plus Silent 300M	65569	1	23	0.07
Victoria Plus Silent 300T	65570	1	19	0.07

TECHNICAL FEATURES Maximum Flow **Nominal** Maximum Maximum **Motor Rated Voltage Absorved Pipe Size** at H_N Head Head Flow **Output Power** REF MODEL Qn Ни Un Нмах. Q_{MAX}. P_{2N} P_{1MAX} D kW kW ٧ m³/h m m m³/h mm 65557 50M 230 7.5 10 13 14.5 0.38 0.58 D50 65558 50T 230/400 7.5 10 13 14.5 0.38 0.55 D50 65560 75M 230 11 10 15 18 0.56 0.72 D50 65561 75T 230/400 11 10 15 18 0.56 0.72 D50 65562 100M 16 10 17 23.5 0.75 0.98 D50 230 100T 230/400 16 10 17 23.5 0.75 D50 65563 1.02 1.12 65564 150M 230 21.5 10 18 29 1.40 D63 65565 150T 230/400 21.5 10 18 29 1.12 1.40 D63 65566 200M 230 26 10 18 33.5 1.49 1.80 D63 65567 200T 230/400 26 10 18 33.5 1.49 1.80 D63 65569 300M 230 35 10 21 41 2.24 D75 2.59 300T 230/400 35 10 21 41 2.24 D75 65570 2.40

Maximum flow at Head of 4 m.c.w

PERFORMANCE



SELF-PRIMING PUMPS

Verdon ES











- + Simple and reliable
- + For all pools
- + Easy maintenance

DESCRIPTION

Verdon ES is a wide range of self-priming pumps. Designed and produced to serve professional performance, to be reliable and with an exceptional value for money.

Ease of use and maintenance thanks to its large prefilter.

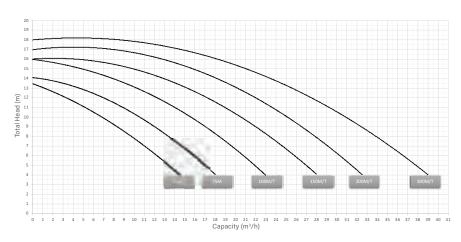
PVC accessories included in the pump.

	Code	Standard Pack	Standard weight in kg	Standard volume in m³
Verdon ES 50M	73676	1	12	0.07
Verdon ES 75M	73678	1	13	0.07
Verdon ES 100M	73680	1	14	0.07
Verdon ES 100T	73681	1	14	0.07
Verdon ES 150M	73682	1	17	0.07
Verdon ES 150T	73683	1	17	0.07
Verdon ES 200M	73684	1	18	0.07
Verdon ES 200T	73685	1	19	0.07
Verdon ES 300M	73686	1	23	0.07
Verdon ES 300T	73687	1	19	0.07

TECHNICAL	FEATURES								
REF	MODEL	Voltage	Flow at H _N	Nominal Head	Maximum Head	Maximum Flow	Motor Rated Output	Maximum Absorved Power	Pipe Size
		Un	Qn	Hn	Нмах.	Q _{MAX} .	P _{2N}	P _{1MAX}	D
		V	m³/h	m	m	m³/h	kW	kW	mm
73676	50M	230	7	10	13.5	14.5	0.38	0.56	D50
73678	75M	230	10.5	10	14	18	0.56	0.73	D50
73680	100M	230	15.5	10	16	23	0.75	0.96	D50
73681	100T	230/400	15.5	10	16	23	0.75	0.96	D50
73682	150M	230	20.5	10	16	28	1.12	1.42	D63
73683	150T	230/400	20.5	10	16	28	1.12	1.35	D63
73684	200M	230	25	10	17	32.5	1.49	1.85	D63
73685	200T	230/400	25	10	17	32.5	1.49	1.85	D63
73686	300M	230	31	10	18	39	2.24	2.56	D75
73687	300T	230/400	31	10	18	39	2.24	2.35	D75

Maximum flow at Head of 4 m.c.w

PERFORMANCE

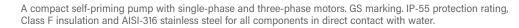


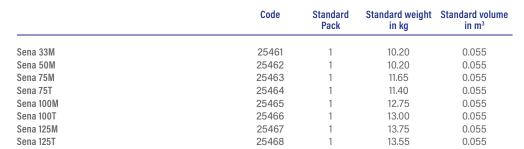


Sena + Simple and reliable

- + Small sized to fit everywhere
- + For small to medium sized pools

DESCRIPTION



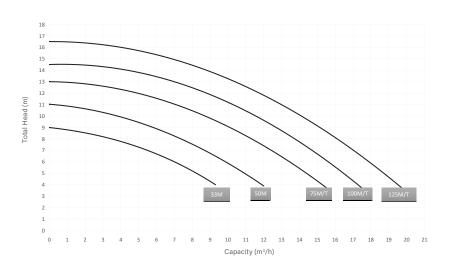


TECHNICAL FEATURES

REF	MODEL	Voltage	Flow at H _N	Nominal Head	Maximum Head	Maximum Flow	Motor Rated Output	Maximum Absorved Power	Pipe Size
		Un	Qn	Hn	Нмах.	Q _{MAX} .	P _{2N}	Pimax	D
		V	m³/h	m	m	m³/h	kW	kW	mm
25461	33M	230	3.5	8.0	9.0	9.3	0.25	0.46	D50
25462	50M	230	7.5	8.0	11.0	12.0	0.38	0.61	D50
25463	75M	230	11.2	8.0	13.0	15.3	0.56	0.91	D50
25464	75T	230/400	11.2	8.0	13.0	15.3	0.56	0.91	D50
25465	100M	230	13.8	8.0	14.5	17.3	0.75	1.14	D50
25466	100T	230/400	13.8	8.0	14.5	17.3	0.75	1.14	D50
25467	125M	230	16.0	8.0	16.5	19.5	0.94	1.19	D50
25468	125T	230/400	16.0	8.0	16.5	19.5	0.94	1.19	D50

Maximum flow at Head of 4 m.c.w

PERFORMANCE





CONTROL BOXES

- IP-65 protection.
- Glass panel with lock and key.
- All units are compatible with:
 - 220/240V 1-phase (P+N+T) 50Hz/60Hz
 - 380/415V 3-phase (3P+N+T) 50Hz/60Hz
 - 220/230V 3-phase (3P+T) 50Hz/60Hz
- 24h programming clock with hourly programming.
- Connection for remote control of pump (on/off,...) and for auxiliary equipment (cold detector, level control...).
- All products supplied with:
 - Electrical diagram
 - Connection diagram
 - Instructions for installation
 - CE conformity certificate
 - Stuffing box at every cable entrance
 - Screws and plugs (4) for fixing to wall
- The control box model should be selected according to the nominal voltage of the pump:

TECHNICAL FEATURES								
Туре	Intensity range	Power Range 1-phase 230V	Power Range 3-phases 400V	Power Range 3-phases 230V				
A	1.6A - 2.5A	1/4 HP	3/4 HP - 1 HP	1/2 HP				
В	2.5A - 4A	1/2 HP	1.5 HP - 2 HP	3/4 HP - 1 HP				
С	4A - 6.3A	3/4 HP - 1 HP	3 HP*	1.5 HP				
D	6A - 10A	1.5 HP	4 HP**	2 HP - 3 HP				

Control box for pump overload protection







DESCRIPTION

Thermal overload protection (1.6 to 10A), contactor, 24 hr programming clock, modular switch with 3 positions, Auto / 0 / Manual.

	Code	Standard Pack	Standard weight in kg	Standard volume in m³
Type A	25717	1	1.9	0.014
Type B	25718	1	1.9	0.014
Type C	25719	1	1.9	0.014
Type D	25720	1	1.9	0.014

Control box

for pump overload protection and underwater light





Thermal overload protection (1.6 to 10A), contactor, 24 hr programming clock, modular switch with 3 positions: Auto / 0 / Manual.

	Code	Standard Pack	Standard weight in kg	Standard volume in m³
Type A	25721	1	2.3	0.014
Туре В	25722	1	2.3	0.014
Type C	25723	1	2.3	0.014
Type D	25724	1	2.3	0.014



^{*} Also 3.5 hp 400V 3~ in plastic (code 08003) ** Also 4.5 and 5.5 hp 400 V 3~ in plastic (codes 08004, 08005)



Control box for pumps overload protection and underwater light with differential protection

ASTRALPOOL A

DESCRIPTION

Thermal overload protection (1.6 to 10A), contactor, 24 hr programming clock.

Three positions: Auto/0/manual. Protected 230 V 10 A output and controlled for underwater projectors. Single-phase.

	Code	Standard Pack	Standard weight in kg	Standard volume in m³
Type A	25725	1	2.1	0.014
Type B	25726	1	2.1	0.014
Type C	25727	1	2.1	0.014
Type D	25728	1	2.1	0.014



Control box for pump overload protection and underwater light with differential protection

ASTRALPOOL 🔨

DESCRIPTION

Thermal overload protection (1.6 to 10A), contactor, 24 hr programming clock.

Three positions: Auto/0/manual. Protected 230 V 10 A output and controlled for lights. Three phases. Three-phase.

	Code	Standard Pack	Standard weight in kg	Standard volume in m³
Type A	25729	1	2.4	0.015
Type B	25730	1	2.4	0.015
Type C	25731	1	2.4	0.015
Type D	25732	1	2.4	0.015



Control box for pump overload protection and 1 set of LED underwater lights

ASTRALPOOL 🔨

DESCRIPTION

Control box for pump overload protection and 1 set of LED underwater lights. Thermal overload protection (1.6 to 10A), contactor, 24 hr programming clock.

Three positions: Auto/0/manual. 12V 100VA. Protected output for 1 set of LED underwater lights.

	Code	Standard Pack	Standard weight in kg	Standard volume in m ³
Type A	74991	1	4.6	0.021
Type B	74992	1	4.6	0.021
Type C	74993	1	4.6	0.021
Type D	74994	1	4.6	0.021



CONTROL BOXES

Control box for pump overload protection

and 1 underwater light





DESCRIPTION

Control box for pump overload protection and 1 underwater light.
Thermal overload protection (1.6 to 10A), contactor, 24 hr programming clock.
Three positions: Auto/0/manual. 12 V 315. Protected output for 1 underwater light.

	Code	Standard Pack	Standard weight in kg	Standard volume in m³
Type A	69916	1	6	0.021
Type B	69917	1	6	0.021
Type C	69918	1	6	0.021
Type D	69919	1	6	0.021



Control box for pump overload protection

and 2 underwater lights



DESCRIPTION

Thermal overload protection (1.6 to 10A), contactor, 24 hr programming clock. Three positions: Auto/0/manual. 12 V 630. Protected output for 2 underwater lights.

	Code	Standard Pack	Standard weight in kg	Standard volume in m ³
Type A	69920	1	8	0.021
Type B	69921	1	8	0.021
Type C	69922	1	8	0.021
Type D	69923	1	8	0.021



Control box with overload protection for 2 pumps and control for 1 underwater light

ASTRALPOOL A

DESCRIPTION

Circuit breaker protection (2 pumps of 1.6 at 10 A), contactor and 24 h timer. Three positions: Auto/0/manual. Protected 230 V 10 A output for lights. Protected 12 V 315 VA output for 1 underwater light.

	Code	Standard Pack	Standard weight in kg	Standard volume in m ³
Type C + Type D	70429	1	7.5	0.024
Type D + Type D	70422	1	7.5	0.024

Control box with protection for

2 pumps and control for 2 underwater lights

DESCRIPTION

Thermal overload protection (1srt pump: 4 poles, 10 A max. / 2nd pump: 2 poles, 10 A max.), contactor, 24 hr. programming clock, modular switch "Auto / 0 / Manual". Transformer 230/12 V -600VA for 2 underwater light of 300W.

	Code	Standard Pack	Standard weight in kg	Standard volume in m ³
Type C + Type D	70423	1	9.5	0.024
Type D + Type D	70424	1	9.5	0.024



Control box with protection for 1 pump and control for 3 underwater lights

ASTRALPOOL 🔨

and control for 3 underwater lights

DESCRIPTION

Thermal overload protection (4 poles, 10 A max.), contactor, 24 hr. programming clock, modular switch "Auto / 0 / Manual". Transformer 230/12 V -600VA + 300VA for 3 underwater light of 300W.

	Code	Standard Pack	Standard weight in kg	Standard volume in m ³
Type A	70425	1	10.4	0.024
Type B	70426	1	10.4	0.024
Type C	70427	1	10.4	0.024
Type D	70428	1	10.4	0.024



Encapsulated security

transformer IP-65 for pool

ASTRALPOOL A

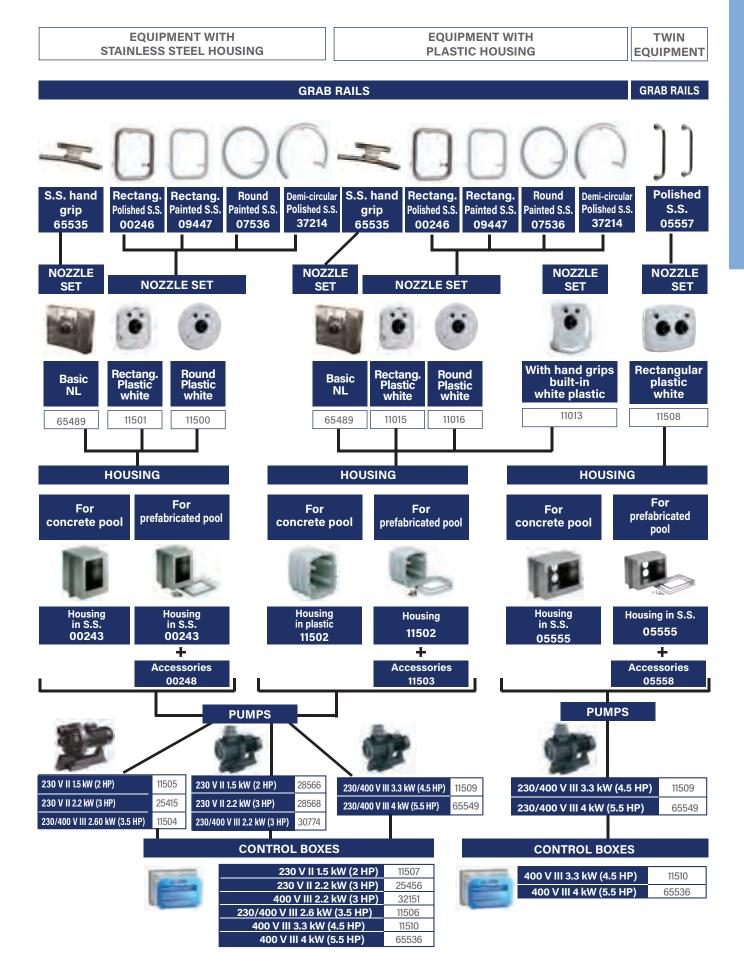
DESCRIPTION

Manufactured according to the rules UNE-EN 61558 and directive CE.

- IP-657 housing protection degree.
- Transformer Class II. total protection against electric shock.
- Self-extinguishing housing IEC 695-2-1.
- Frequency 50/60 Hz.

	Code	Standard Pack	Standard weight in kg	Standard volume in m ³
130 VA from 220-240V to 12 V	35807	1	3.2	0.02
400 VA to 220-240V to 12-17 V	35385	1	6.8	0.04
800 VA from 220-240V to 12-17 V	35386	1	10.4	0.04





Basic NL countercurrent nozzle set







DESCRIPTION

Countercurrent nozzle set in polished AISI-316L stainless steel front cover, interchangeable with nozzle sets 11499 and 11014, multi-directional water-air return nozzle, and suction capacity 60 m³/h, and on-off push button. Optional hand grip (code 65535).

	Code	Standard Pack	Standard weight in kg	Standard volume in m ³
Basic NL nozzle set for both stainless steel and plastic housing	65489	1	-	-



Basic ND countercurrent kit



DESCRIPTION

Countercurrent kit made up of:

- Return inlet (air-water) made of AISI-316 stainless steel.
- Illuminated ON-OFF piezoelectric push button made of AISI-316 stainless steel.
- Suction grille with a capacity of 60 m³/h made of polished AISI-316 stainless steel.
- 5.5 HP pump.
- Flow rate of 60 m³/h.
- Power control cabinet.

	Code	Standard Pack	Standard weight in kg	Standard volume in m ³
Basic ND unit for concrete pools	65498	1	-	-
Basic ND unit for liner pools	66044	1	-	-

Basic ND works only at 400 V III.



Advance ND countercurrent kit



DESCRIPTION

Countercurrent kit made up of:

- Return inlet (air-water) made of polished AISI-316 stainless steel.
- Illuminated ON-OFF and +/- piezoelectric push button made of AISI-316 stainless steel.
- Suction grille with a capacity of 60 m³/h made of polished AISI-316 stainless steel.
- 5.5 HP pump.
- Flow rate adjustable from 23 m³/h to 60 m³/h thanks to a variable-speed drive.
- Power control cabinet.

	Code	Standard Pack	Standard weight in kg	Standard volume in m³
Advance ND unit for concrete pools	65497	1	-	-
Advance ND unit for liner pools	66043	1	-	-

Advance ND works only at 400 V III

For all products on this page











with round front plate in white plastic



ASTRALPOOL 🧥



DESCRIPTION

Made up of: Front plate, nozzle assembly, on-off and air regulation remote control.

Components in AISI-316 stainless steel.

	Code	Standard Pack	Standard weight in kg	Standard volume in m ³
For stainless steel housing	11500	1	5.0	0.045
For plastic housing	11016	1	4.4	0.056



Nozzle assemblies

with rectangular front plate in white plastic





Made up of: Front plate, nozzle assembly, on-off and air regulation remote control.

Components in AISI-316 stainless steel.



	Code	Standard Pack	Standard weight in kg	Standard volume in m ³
For stainless steel housing	11501	1	5.0	0.045
For plastic housing	11015	1	3.9	0.039

Nozzle assemblies








DESCRIPTION

Made up of: Front plate, nozzle assembly, on-off and air regulation remote control.





Front suction

countercurrent unit hand grip





DESCRIPTION

Handrail made of AISI-316 stainless steel for assembly with Basic NL nozzle set (code 65489).

	Code	Standard Pack	Standard weight in kg	Standard volume in m³
Hand grip	65535	1	_	_



For all products on this page





ASTRALPOOL ∧ 🧥

COUNTERCURRENT SWIMMING EQUIPMENT

Rectangular hand grips

in painted AISI-316L Stainless Steel







DESCRIPTION

Specially designed for 11015 & 11501 nozzles. Nevertheless can be mounted on any of the other nozzle sets except for the 11013.

 Code	Standard Pack	Standard weight in kg	Standard volume in m ³
09447	1	1.4	0.013

Rectangular hand grips

in polished AISI-316L Stainless Steel





DESCRIPTION

Specially designed for 11015 and 11501 nozzles. Nevertheless can be mounted on any of the other nozzle sets except for the 11013.

Code	Standard Pack	Standard weight in kg	Standard volume in m ³
00246	1	1.48	0.01

Round Hand grips

in painted AISI-316L Stainless Steel





DESCRIPTION

Specially designed for 11016 & 11500 nozzles. Nevertheless can be mounted on any of the other nozzle sets except for the 11013.

Code	Standard Pack	Standard weight in kg	Standard volume in m ³
07536	1	1.6	0.02



Semicircular grab rail

in polished AISI-316L Stainless Steel





DESCRIPTION

AISI-316L polished stainless steel. Specially indicated for Marlin counter current swimming kit models; Marlin 30 II, Marlin 30 III and Marlin 45 III, although it may be mounted on any of the inlet sets, except for model

Code	Standard Pack	Standard weight in kg	Standard volume in m³
37214	1	1.62	0.018

For all products on this page













DESCRIPTION

In AISI-316L stainless steel. 240 mm in depth. Suitable for both, concrete and prefabricated pools. Supplied with sealing elements and 3 m cable conduit.



Code	Standard Pack	Standard weight in kg	Standard volume in m³
00243	1	7.79	0.04



Accessory for fitting

in liner and fibreglass pools





DESCRIPTION

In AISI-316L stainless steel, with seals and screws.

Code	Standard Pack	Standard weight in kg	Standard volume in m ³
00248	1	0.85	0.002



Housing





Made in unalterable plastic. Supplied with sealing elements and two conduits of 3 m each.

Code	Standard Pack	Standard weight in kg	Standard volume in m ³
11502	1	5.0	0.036



Accessory for fitting

in liner and fibreglass pools





DESCRIPTION

In plastic, with seals and screws.

Code	Standard Pack	Standard weight in kg	Standard volume in m³
11503	1	0.6	0.003



Massage hose





DESCRIPTION

To be fitted on to the discharge nozzle. Length: 1.5 m.

Code	Standard Pack	Standard weight in kg	Standard volume in m ³
00247	1	1.22	0.01



Pumps





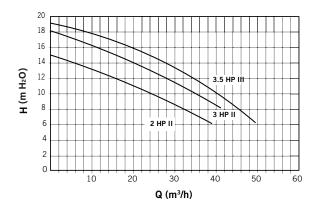
DESCRIPTION

Made of plastic. Double insulation motor shaft. IP-54 motor protection.

	Code	Standard Pack	Standard weight in kg	Standard volume in m ³
CCIH 200M	11505	1	27	0.098
CCIH 300M CCIH 350T	25415 11504	1 1	29 30.5	0.098 0.098



PERFORMANCE





CCIV vertical drive pumps

ASTRALPOOL 🔨

Ctandard waight Ctandard values

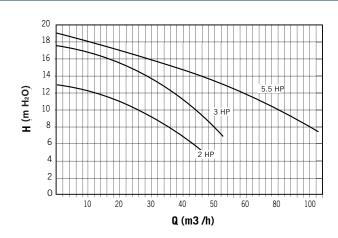
DESCRIPTION

Specially designed for countercurrent equipment with high performance output with larger diameter of discharge and suction. It is important not to add any special features to the installation as they may limit the performance significantly. All the pumps metal components in contact with water are manufactured in AISI-316L Stainless Steel, highly resistant to corrosion.



	Code	Pack	in kg	in m ³
CCIV 200M	28566	1	21.0	0.095
CCIV 300M	28568	1	22.6	0.095
CCIV 300T	30774	1	22.5	0.095
CCIV 550T	65549	1	-	-

PERFORMANCE



Control boxes







DESCRIPTION

Electro-pneumatic box. Pumps are operated through the nozzle faceplate buttons.

	Code	Standard Pack	Standard weight in kg	Standard volume in m ³
For 230 V II 1.5 kW (2 HP) pumps	11507	1	1.2	0.004
For 230 V II 2.2 kW (3 HP) pumps	25456	1	1.2	0.004
For 400 V III 2.2 kW (3 HP) pumps	32151	1	1.2	0.004
For 230/400 V III 2.6 kW (3.5 HP) pumps	11506	1	1.2	0.004
For 400 V III 4 kW (5.5 HP) pumps	65536	1	-	-



Nozzle assemblies

with rectangular front plate in white plastic











DESCRIPTION

Composed of: Faceplate, nozzle, On/OFF switch and air regulation knob. Components in AISI-316 Stainless

	Code	Standard Pack	Standard weight in kg	Standard volume in m³
Nozzle assemblies	11508	1	7.0	0.065



Grab rails



ASTRALPOOL A





Complies with Stand EN 13451-1-3



DESCRIPTION

In AISI-316L Stainless Steel. (2 units).

Twin Housing

	Code	Standard Pack	Standard weight in kg	Standard volume in m³
Grab rails	05557	1	1.9	0.01



DESCRIPTION

In AISI-316L stainless steel. 240 mm in depth. Suitable for both, concrete and prefabricated pools. Supplied with sealing elements and 3 m cable conduit.









Accessory for mounting

in prefabricated and liner pools



DESCRIPTION

In AISI-316L Stainless Steel. With gaskets and screws.



	Code	Standard Pack	Standard weight in kg	Standard volume in m ³
Accessory for mounting in prefabricated and liner pools	05558	1	1.35	0.01



Pumps

ASTRALPOOL 🔨

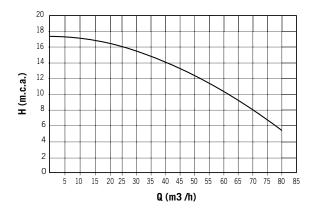
DESCRIPTION

Made of plastic. Double insulation motor shaft. IP-54 motor protection

	Code	Standard Pack	Standard weight in kg	Standard volume in m ³
CCIV 450T	11509	1	32.5	0.098



PERFORMANCE





Control boxes

ASTRALPOOL 🖍

DESCRIPTION

Electro-pneumatic box. Pumps are operated through the nozzle faceplate buttons.



	Code	Standard Pack	Standard weight in kg	Standard volume in m³
For 400 V III 3.3 kW (4.5 HP) pumps	11510	1	1.2	0.004

COUNTERCURRENT SWIMMING EQUIPMENT

Marlin XS countercurrent

swimming equipment



DESCRIPTION

Set nozzle Mini Eco counter current unit. Highly competitive in its hydraulic performance. It can be installed in both concrete and prefabricated pools. Manufactured in white plastic parts. Consists of front panel nozzle set, stop/start push button and housing. Supplied with installation kit. Does not include pump or control box.



	Code	Standard Pack	Standard weight in kg	Standard volume in m³
Marlin XS	45618	1	1.553	0.015



Marlin:

- + Inexpensive countercurrent swimming unit.
- + The innovative design and concept supplied as a kit (including face plate, housing, control box and pump) makes it a feature that will add significant value to your pool.
- + A highly competitive product thanks to its high performance hydraulic features, the Marlin countercurrent system is available in 3 models: the Marlin 30 II, the Marlin 30 III and the Marlin 45 III.
- + Grab rails and hydromassage hose may be added as optional features.

Marlin 30 II (single-phase)



DESCRIPTION

Consists of: Nozzle faceplate, plastic housing, control box and pump 2.2 kW (3 HP) 230 V II 50 Hz.

	Code	Standard Pack	Standard weight in kg	Standard volume in m ³
Marlin 30 II	35375	1	37.4	0.260

Marlin 30 III (three-phase)



DESCRIPTION

Consists of: Nozzle faceplate, plastic housing, control box and pump 2.2 kW (3 HP) 400 V III 50 Hz.

	Code	Standard Pack	Standard weight in kg	Standard volume in m³
Marlin 30 III	35376	1	37.4	0.260



Marlin 45 III (three-phase)



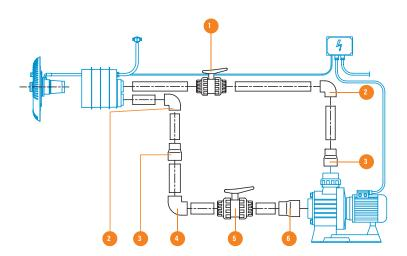
DESCRIPTION

Consists of: Nozzle faceplate, plastic housing, control box and pump 3.3 kW (4.5 HP) 400 V III 50 Hz.

	Code	Standard Pack	Standard weight in kg	Standard volume in m ³
Marlin 45 III	35377	1	42.2	0.260

Part 11503 required for liner pools.





ACCESSORIES (NOT INCLUDED IN THE KIT)					
Position	Quantity	Quantity Denomination			
1	1	PVC Ball valve Ø63 mm	02458		
2	2	PVC elbow 90° Ø63 mm	01717		
3	2	Conical reduction Ø90-75x63 mm	01993		
4	1	PVC elbow 90° Ø75 mm	01718		
5	1	PVC Ball valve Ø75 mm	02459		
6	1	Conical reduction Ø110-90x75 mm	01997		
-	-	PVC pipe Ø 63 mm PN-6	02692		
-	-	PVC pipe Ø75 mm PN-6	02693		



PUMPS

A COMPLETE RANGE TO SUIT EVERY NEED

> VARIABLE SPEED, THE NEW ECO-SILENT STANDARD

The variable speed pump can operate for a longer daily duration at a lower speed, while offering 4 essential advantages:

1) SILENT OPERATION

Zodiac® variable-speed pumps emit up to 24 dB(A)* less than a single-speed pump, which is equivalent to the noise level in a library.

Did you know?

A reduction of 3 dB(A) represents a noise that is perceived to be twice as quiet to the human ear.

2) ENERGY SAVINGS

Thanks to their TEFC** permanent magnet synchronous motors using ECM*** technology, Zodiac® variable-speed pumps help **reduce electric consumption by up to 90%**. So, in comparison with a single-speed pump, it pays for itself in just a few seasons.

3) OPTIMISED WATER TREATMENT

Operating at a slower speed and with the flexibility to adapt to all pools, the speed at which the water passes through the filter is reduced and **filtration is greatly improved**. This also reduces the chances of the filter clogging.

Did you know?

The combined use of a variable-speed pump and a cartridge filter gives you an eco-friendly system that consumes less water (no backwash).

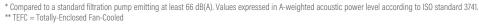
4) CONNECTIVITY

With the new iAqualink+ embedded connectivity and the iQPUMP Wi-Fi connecting device, it's now possible to **remotely manage Zodiac VS pumps thanks to the iAqualink+ and iAquaLink apps**.









**** ECM = Electronically Commutated Motor (= electronically controlled "brushless" motor)





















DESIGNED TO ATTRACT YOUR CLIENTS

Our pumps range has been created based on the needs expressed by a panel of consumers*. So, this new range and its specific advantages will be sure to win your customers over.

> STRONG GUARANTEES

86%* of consumers are looking for reliable, long-lasting products

 3-year warranty all parts, including wear parts (pre-filter basket, joints, etc.).



> EASY MAINTENANCE

75% of consumers favour the ease of maintenance

 All our pumps come fitted with a very large pre-filter basket (2.6 L) for easy maintenance, meaning you can wait longer between cleyears.



> ENERGY SAVINGS

66% of consumers want to take control of their energy consumption

- Our variable-speed pumps are incomparably energy-efficient.
- Our single-speed pumps are high-performance, which means you can use less powerful models (depending on the instalation).









EASY TO INSTALL

Our filtration range has been well thought-out to make your everyday life easier: simple, quick to install and easy to maintain.

> PUMPS THAT ARE EASY TO INSTALL, EVEN WHEN REPLACING

All Zodiac® filtration pumps are available from a unique platform that guarantees the same installation, replacement and maintenance advantages, for all models in our filtration range.

Strengths:

- Suction and discharge with **double thread** (external and 2" internal),
- 2 Exclusive 63/50 mm union connectors,
- Bases to elevate the pump
 (included with FloPro™ VS, optional for other models)



- Easy Retrofit:

Pumps can be installed without changing the piping and can be **easily fitted into the majority of existing installations, thanks to the bases.**

- Easy Retrofit system is valuable for both single speed and variable speed versions of a same pump model.
- Replacement compatibility based on data published by manufacturers. A tolerance of +/- 10 mm is acceptable if [intake pipe length] = 4x[pipe diameter], according to applicable hydraulics standards.

Pump models written in purple are Easy Retrofit compatible for both inlet and outlet.

Pump models written in blue are Easy Retrofit compatible for inlet only (slight outlet pipe modification needed).







UPDATED LIST

Pump to replace

Retrofit solution

Calpeda®: MPC 11, 21, 31 & 41 (without base)

Hayward®: TriStar, SuperPump, Max-Flo XL, Max-Flo,

SuperPool, SuPerPool II, Super II, RS II

Kripsol®: Koral-KSE / KSV, Caribe-CK, Ondina-OK, Epsilon-EP,

Prime-KPR / KPRV, KS Evo, KSX Pro

KSB®: Filtra N Pentair®: SuperFlo

Procopi®: Eurostar II, Eurostar Eco Touch Pro

PSH®: Mini.3, Lia S, ND.1, ND.2

Saci®: Optima

Speck: BADU Bettar / TOP / Magna, BADU Gamma, BADU Eco Touch-Pro / Eco Soft, BADU90, BADU Prime / Prime Eco VS

StaRite®: SuperMax, S5P1R
Waterco®: Aquamite, Supatuf

A Without base

Aqua Technix®: Aqua Master

DAB®: Swim, Euroswim & Europro 50, 75 & 100, E-Swim

Espa®: Silen Plus 1M, Silen Plus 2M / 3M, Silen S, Silen S2, Silver

Majestic®: Master Saci®: Winner, [e]Winner Speck®: BADU Profi Waterco®: Supasteam B A + thin base

AstralPool®: Europa

Davey®: Silensor SLS, Silensor SLL, SilensorPro VSD200,

SilensorPro VSD400

Pentair®: UltraFlow, UltraFlow Plus, Max-E-ProXF, 5PXF

Speck®: BADU EasyFit
Starite®: Ultra-Glas, S5P3R

C A + thin base + spacing

AstralPool®: Victoria Plus, Victoria Plus Silent, Glass Plus, Discovery, Niagara

Calpeda®: MPC 11, 21, 31 & 41 (avec son socle)
Pentair®: Challenger, WhisperFlo
StaRite®: WhisperPro, S5P5R

D A + thick base

StaRite®: 5P2R, S5P2R, 5P6R, SW5P6R, Max-E-Pro Waterco®: Lacronite, Lacronite ECO-V E A + thick + thin base



PUMPS

> SINGLE-SPEED PUMPS, LONG-LASTING AND EFFICIENT FOR ALL POOLS

FloPro™ pumps are designed with corrosion-resistant materials. The body of the pump is made of very thick polypropylene, which makes it long-lasting and silent.

Equipped with highly energy-efficient asynchronous motors, the range is available in 9 models (from 0.5 to 2.0 HP, available in mono- or tri-phase, except for the 0.5 HP model) to meet the needs of most pools.

The FloPro™ platform is compatible with most equivalent pumps on the market with no restrictions and no need to alter piping, thanks to the "Easy Retrofit" system.





















COMPARATIVE
TABLE OF
THE RANGE

COMPARATIVE	FloPro™ VS	FloPro™ VS AUT	E30iQ	FloPro™	
TABLE OF THE RANGE		peed pump, nergy efficiency	Variable-speed pump, simple and energy-efficient	Single-speed pumps, long-lasting and efficient for all pools	
Warranty	3 years	3 years	3 years	3 years	
"Easy retrofit" installation	•	•	•	•	
Pump bases for Easy Retrofit	•	•	Option	Option	
High capacity pre-filter	•	•	•	•	
Number of speeds	8	10	3	1	
Pump speed	600-34	150 RPM	40 - 100 %	2850 RPM	
Number of models	1	1	2	9	
Power (P2)	1,6	5 HP	1 and 2 HP	0,5 to 2 HP	
Max. pool volume	100	O m ³	150 m ³	150 m ³	
Optimum efficiency	30-8	80 m ³	15-120 m ³	N/A	
Removable user interface	•			N/A	
Dry contacts control	•		•	N/A	
App control	iAquaLink (with optional IQPUMP)		iAquaLink+		



SINGLE SPEED PUMPS







- + Built to last
- + High efficiency
- + Silent

ACCESSORIES INCLUDED IN THE PACK













OPTIONAL ACCESSOF	RIES	ASSOCIATED PRODUCTS				
Thin pump base	Large pump base	CS Cartridge Filter	MS Filter			
R0486701	R0546401	WF000024/25	WF000094/95/96/97 & 98			

FloPro™	50M	75M	75T	100M	100T	150M	150T	200M	200T
Standard Model	WP000147	WP000148	WP000149	WP000150	WP000151	WP000152	WP000153	WP000154	WP000155

DESCRIPTION									
FloPro™	50M	75M	75T	100M	100T	150M	150T	200M	200T
Operating mode(s)		Controlled by the filtration timer							
Nominal speed		2850 RPM							
Safety features		Automatic shut down in case of high amperage / overheat situation							
Filter basket volume		2.6 L							
Compatible pipework	DI	DN50 mm & DN63 mm (2" inlet & outlet threaded ports, 63/50mm union tailpieces provided)							
Use		Fresh water and salt water up to 6 g/L (6000 ppm)							

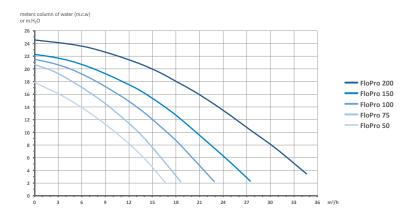
FloPro™	50M	75M	75T	100M	100T	150M	150T	200M	200T
Pump type		Self-priming water pump							
Motor type			Asyı	nchronous n	notor, TEFC*,	class F insul	ation		
Efficiency				> 80 %	(as per IE3 st	andard)			
Output power HP (P2)	0.5	0.75 1 1.5				2			
Output power Kw (P2)	0.37	0.	0.55 0.75 1			1	1.5		
Max amperage (A)	3.	.5	1.2	4.2	1.6	6	3.2	7.6	3.5
Power supply 50 HZ	Single	phase	3-phase	Single phase	3-phase	Single phase	3-phase	Single phase	3-phase
Flow rate at 10m head (m³/h)	10.3 m ³ /h	13.2	m³/h	15.8 m³/h		20.8 m ³ /h		27 m³/h	
Maximum flow rate (m³/h)	16.8 m³/h	18.6	m³/h	22.9 m³/h		27.4 m ³ /h		35.5m³/h	
Maximum manometric Head (m)	17.8 m	20.	20.7 m		5 m	22.3 m		24.5 m	
Maximum water temperature		35 °C							
Protection rating					IPX5				

^{*} TEFC = Totally Enclosed Fan Cooled

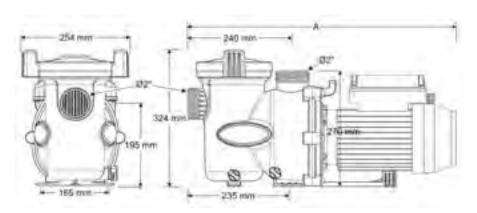


PERFORMANCE

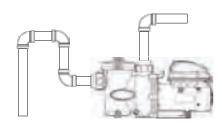
- Performance curves for FloProTM single speed pump range.
- Manometric pressure is expressed as "pump head" in meters of water:
 1 bar = 10.19 m.



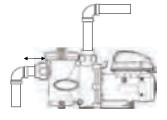
DIMENSIONS AND WEIGHT									
FloPro™	50M	75M	75T	100M	100T	150M	150T	200M	200T
Length (A)	58.3 cm 54.3 cm 58.3 cm 58.3 cm 56.8 cm				56.8 cm	58.3 cm			
Height		32.4 cm (without pump base)							
Width	25.4 cm								
Weight	16 kg		17 kg		18 kg	19 kg	20 kg	21	kg



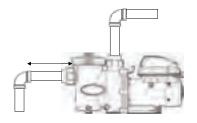
INSTALLATION



Incorrect: Air retention and risk of incorrect pre-filter filling.



Incorrect: Suction pipe too short, risk of cavitation.



Correct: Length of suction pipe = 4 x pipe diameter (20cm for 50mm and 25cm for 63mm)













- + Guaranteed energy saving
- + Silent
- + Full control anywhere, anytime

E30iQ 100

















PRODUCT REFERENCES Model



63/50mm union tailpieces

OPTIONAL ACCESSOF	RIES	ASSOCIATED PRODUCTS		
Thin pump base	Large pump base	CS Cartridge Filter	MS Filter	
R0486701	R0546401	WF000024/25	WF000094/95/96/97 & 98	

E30iQ 200

Standard Model	WP000221 WP000222						
DESCRIPTION							
Model	E30iQ 100	E30iQ 200					
User interface	1-line LCD so	creen (white)					
Operating mode(s)	Autonomous, connected to iAqualink	Autonomous, connected to iAqualink+ or extrenal control by dry contacts					
Clock / Timer	24h clock, 6 timers						
Number of speeds	3 programmable speeds. Factory settings: ECO (50%), CLEAN (75%) & BOOST (100%)						
Priming	Adjustable priming	Adjustable priming speed and duration					
Safety features	Automatic shut down in case	Automatic shut down in case of high amperage or overheat					
Filter basket volume	2.0	6 L					
Compatible pipework	DN50 mm & DN63 mm (2" inlet & outlet thread	ded ports, 63/50mm union tailpieces provided)					
Use	Fresh water and salt water	er up to 6 g/L (6000 ppm)					
App control	iAquaLink+						

Model	E30iQ 100	E30iQ 200				
Pump type	Self-priming water pump					
Motor type	Synchronous motor (ECM* techr	nology), TEFC**, class F insulation				
Efficiency	> 80 % (as pe	r IE3 standard)				
Output power HP (P2)	1	2				
utput power Kw (P2)	0,75	1,5				
ow rate at 10m head (m³/h)	15.5m³/h (at 100%)	25.1m³/h (at 100%)				
laximum flow rate (m³/h)	21 m³/h	31.5m³/h				
aximum manometric Head (m)	18m	20.5m				
aximum water temperature	35	°C				
peeds	40 - 100 % (adjustable by 1% increments)					
otection rating	IP	X5				
ower supply	230 VAC - 50/60 Hz					


^{*:} ECM = Electronically Commutated Motor **: Totally-Enclosed Fan-Cooled



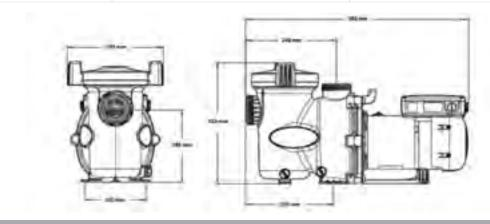


PERFORMANCE

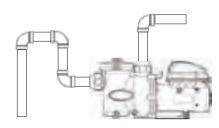
- Performance curves shown for example speeds (each speed has a unique curve).
- Manometric pressure is expressed as "pump head" in meters of water:
 1 bar = 10.19 m.



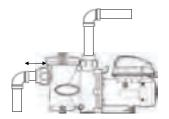
DIMENSIONS AND WEIGHT							
Model	E30iQ 100 E30iQ 200						
Length	59	59 cm					
Height	32.4 cm (witho	out pump base)					
Width	25.4 cm						
Weight	15 Kg	18 Kg					



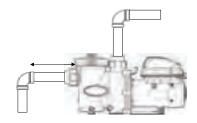
INSTALLATION



Incorrect: Air retention and risk of incorrect pre-filter filling.



Incorrect: Suction pipe too short, risk of cavitation.



Correct: Length of suction pipe = 4 x pipe diameter (20 cm for 50 mm and 25 cm for 63 mm).



VARIABLE SPEED PUMPS

+ Smart operation + Remote control

 $FloPro^{TM} VS$

WP000003

FloPro™ VS

+ Guaranteed energy savings and silence



















Standard Model



PRODUCT REFERENCES Model





ASSOCIATED PRODUCTS		
CS Cartridge Filter	iQPUMP	MS Filter
WF000024/25	WA000017	WF000094/95/96/97 & 98

FloPro™ VS AUT

WP000079

DESCRIPTION						
Model	FloPro™ VS	FloPro™ VS AUT				
User interface	1-line LCD screen (blue)	/				
Languages	6 (FR-EN-ES-	-DE-IT-NL)				
Operating mode(s)	Autonomous, connected to eXO iQ salt water chlorinator or by dry contacts	Connected to iQPUMP or to eXO iQ salt water chlorinator				
Clock / Timer	24h clock, timers (speeds 1 & 2), timeout mode (speeds 3 & 4)	Via iAquaLink™ app (up to 10 timers)				
Number of speeds	8 programmable and assignable speeds (+/- 10 RPM) 10 programmable speeds via iAqua					
Priming	Automatic at startup, adjustable priming speed and duration					
Safety features		Electronic freeze protection Automatic shut down in case of high or low tension				
Filter basket volume	2.6	2.6 L				
Compatible pipework	DN50 mm & DN63 mm (2" inlet & outlet threads	DN50 mm & DN63 mm (2" inlet & outlet threaded ports, 63/50mm union tailpieces provided)				
Use	Fresh water and salt water up to 6 g/L (6000 ppm)					

TECHNICAL SPECIFICATIONS				
Model	FloPro™ VS FloPro™ VS AUT			
Pump type	Self-priming water pump			
Motor type	Synchronous motor (ECM* techn	nology), TEFC**, class F insulation		
Efficiency	> 80 % (as per	r IE3 standard)		
Output power HP (P2)	1,6	65		
Output power Kw (P2)	1,23			
Flow rate at 10m head (m³/h)	24.1 m ³ /h (at 3450 RPM)			
Maximum flow rate (m³/h)	30.7 m³/h			
Maximum manometric Head (m)	21.5 m			
Maximum water temperature	35 °C			
Speeds	600 - 3450 RPM (adjustable by 10 RPM increments)			
Protection rating	IPX4			
Power supply	220-240 VAC - 50/60 Hz			
Connections for external controls	RS485 for connection to automation Zodiac or iQPUMP, dry contact for external activation (speeds 1 to 4)	RS485 for connection to Zodiac automation or iQPUMP		

^{*:} ECM = Electronically Commutated Motor **: Totally-Enclosed Fan-Cooled



1 RANGE, 3 SOLUTIONS

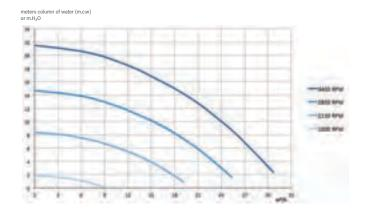
Pump model FloProTM VS AUT WP000079 Remote control eX0® iQ Range Hydroxinator® iQ



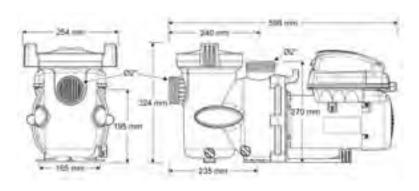


PERFORMANCE

- Performance curves shown for example speeds (each speed has a unique curve).
- Manometric pressure is expressed as "pump head" in meters of water:
 1 bar = 10.19 m.



DIMENSIONS AND WEIGHT				
Model	FloPro™ VS FloPro™ VS AUT			
Length	59.8 cm			
Height	32.4 cm (without pump base)			
Width	25.4 cm			
Weight	17 kg			













- + Easy configuration
- + Maximized energy efficiency



Wall mounting kit





EASY INSTALLATION

PRODUCT REFERENCES	
Model	iQPUMP
Standard Model	WA000017

DESCRIPTION			
Model	iQPUMP		
User interface	Quick control interface via buttons and Leds		
Mobile user interfaces	Free iAquaLink™ app for Android™ and Apple® smartphones and tablets		
Operating mode(s)	Wi-Fi connection for remote access and control using iAquaLink ^(tm) app User interface onto Wi-Fi device for initial setup and on-site manual control.		
Compatible with	FloPro™ VS AUT (dedicated model) FloPro™ VS pump (all manufacturing years are compatible)		

TECHNICAL SPECIFICATIONS			
Model	iQPUMP		
Protection rating	IPX4		
Power supply	Connected to the pump FloPro™ VS (RS485 cable provided)		
Wi-Fi connectivity	Wi-Fi 802.11b/g/n/ac *		
Wi-Fi range	Up to 150 m **		
Length of RS485 cable	4.3 m		
Dimensions (I x h x w)	13.7 x 31.0 x 3.2 cm		

^{*:} ECM = Electronically Commutated Motor **: Totally-Enclosed Fan-Cooled























DESCRIPTION

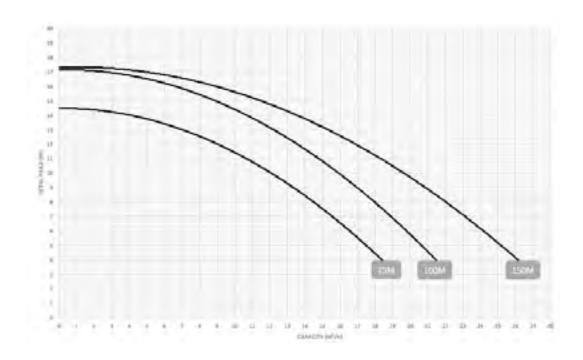
- Self-priming range of pumps for residential swimming pools
- Including a 1,6 liters prefilter and D50mm couplings
- Single-phase motors, IP-X5 protection and insulation class F
- Range of flows from 12,5 to 19,5 m3/h at 10 m.c.w.

PRODUCT REFERENCES			
Model SSP	75M	100M	150M
Product reference	75939	75940	75941

WEIGHT AND DIMENSIONS			
Model SSP	75M	100M	150M
Product reference	75939	75940	75941
Standard weight in Kg	9,3	10,4	11,8
Standard volume in m ³	0,0	54	0,056

Model SSP			75M	100M	150M
Product reference			75939	75940	75941
Voltage	Un	V		230	
Flow at H _N	Qn	m³/h	12,5	16	19,5
Nominal head	Ни	m		10	
Maximum head	H _{max}	m	14,7	17,1	17,3
Maximum flow	Qmax	m³/h	18,5	21,7	26,3
Motor rated output	P _{2N}	kW	0,55	0,75	1,10
Maximum absorved power	P _{1max}	kW	0,9	1,2	1,4
Pipe size	D	mm		D50	

Maximum flow at Head of 4 m.cw.















DESCRIPTION

- Self-priming range of pumps for residential swimming pools
- Variable speed technology with embedded inverter and user interface
- Including a 1,4 liters prefilter and D63mm couplings
- Suitable for swimming pools using electrolysis treatment
- Available in two versions: with or without dry contacts to be externally controlled

PRODUCT REFERENCES		
Model VSP	150	150C
Product reference	75946	75948


WEIGHT AND DIMENSIONS				
Model VSP 150 150C				
Product reference	75946	75948		
Standard weight in Kg	18,1			
Standard volume in m ³		0,053		

TECHNICAL FEATURES						
Model VSP			150	150C		
Product reference			75946	75948		
Voltage	Un	V	220-240 VAC			
Flow at H _N	Qn	m³/h	19,3			
Nominal head	Hn	m	10			
Maximum head	H _{max}	m	14,2			
Maximum flow	Qmax	m³/h	30,5			
Motor rated output	P _{2N}	kW	0,75			
Maximum absorved power	P _{1max}	kW	1,05			
Pipe size	D	mm	D63			

Features at full speed: 100%

VSP 150C pumps include dry contacts: digital inputs kit with 2,5m cable

Maximum flow at Head of 4 m.cw.





WATER TREATMENT PRODUCTS

ASTRALPOOL A blueriiot

040	0001	CHEM	10416

- 241 Regulators
- 242 **Disinfectants**
- 244 Algicides
- 247 Flocculants
- 248 Cleaners
- 252 Winterising products
- 253 Kit

254 **TESTERS**

- Blueriiot connected pool
 - assistants
- 255 **Blueriiot accessories**
- AstralPool water testers 256
- 261 Pocket gauges
- 262 Test kits and photometers



POOL CHEMICALS 268

- 268 Regulators
- 271 **Disinfectants**
- 280 Algicides
- 284 Flocculants
- 287 Cleaners
- 292 Maintenance Kit
- 293 Winterising products
- 296 SPA range

YOUR POOL CARE **STARTS HERE**

New AstralPool range



BALANCE 1 adjust water parameters (pH and alkalinity) **DISINFECTION 2** add chlorine

ALGICIDE 3 algae prevention

FLOCCULANT 4 keep water clean and clear

CLEANERS 5 cleaning of pool elements WINTER CARE 6 to maintain your pool in Winter

A GOOD MAINTENANCE IS THE BEST SOLUTION

However if something unexpected happens, RELAX!

CLOUDY WATER? GREEN WATER OF ALGAE? ITCHY EYES AND SMELL OF CHLORINE? **UNSTABLE PH?**









Granulate



Tablets



Liquid



Concentrated liquid



Powder

Duration

Efficacy in the water









Type of pools



All pools



Pools with skimmer

Dose

Dose per m³



Special sand filter



Special liner



Special tile



For minimum amounts, ask your dealer

Regulators

Solid pH Minor









Solid pH reducer. For adjusting the pH to between 7.2 and 7.6.

	Format	Code	Standard Pack	Standard weight in kg	Standard volume in m ³
Square packaging	1.5 kg	11384	18	600	-
Square packaging	5 kg	74651	4	720	-

Solid pH Plus









DESCRIPTION

Solid pH enhancer. For adjusting the pH to between 7.2 and 7.6.

	Format	Code	Standard Pack	Standard weight in kg	Standard volume in m³
Square packaging	1 kg	16538	18	400	-
Square packaging	5 kg	74896	4	720	

Liquid pH Minor















DESCRIPTION

Liquid pH reducer. Ideal for dosing with a pump.

Format		Code	Standard Pack	Standard weight in kg	Standard volume in m³
Liquid pH Minor					
for professional use	10 l	43290	1	480	-
for professional use	20 l	73140	1	600	-
for end users	10 l	73664	1	480	-
for end users	20 l	73674	1	600	-

Liquid pH Plus



DESCRIPTION

Liquid pH enhancer. Ideal for dosing with a pump.

 Format	Code	Standard Pack	Standard weight in kg	Standard volume in m ³
20	74863	1	600	-

Alkalinity enhancer



DESCRIPTION

Powder for increasing water alkalinity when it falls below 125 ppm.

	Format	Code	Standard Pack	Standard weight in kg	Standard volume in m³
Square packaging	6 kg	15976	4	864	-

ask your dealer



Chlorine Shock granulate

DESCRIPTION

Trichloride granules with 55% free available chlorine.

	Format	Code	Standard Pack	Standard weight in kg	Standard volume in m³
Square packaging	1 kg	11393	18	400	-
Square packaging	5 kg	11394	4	720	



These new codes only affect new formulas with low boric (European legislation)

Chlorine Shock 30g tablets

ASTRALPOOL 🔨

DESCRIPTION

Trichloride 30-g tablets with 50% free available chlorine.

	Format	Code	Standard Pack	Standard weight in kg	Standard volume in m³
Square packaging	1 kg	75156	18	432	-
Square packaging	5 kg	75157	4	720	-



Chlorine Lent granulate

ASTRALPOOL 🖍

DESCRIPTION

Trichloride granules with 90% free available chlorine.

	Format	Code	Standard Pack	Standard weight in kg	Standard volume in m ³
Square packaging	1 kg	11404 11405	18	400	-
Square packaging	5 kg 30 kg	11405	1	720 540	-





These new codes only affect new formulas with low boric (European legislation)

Chlorine Lent 250g tablets

DESCRIPTION

Slow-dissolving 250-g trichloride blocks with 90% free available chlorine.

	Format	Code	Standard Pack	Standard weight in kg	Standard volume in m ³
Square packaging	5 kg 25 Kg	75162 75163	4 1	720 450	-

For minimum amounts, ask your dealer

Disinfectants

Action 10





These new codes only affect new formulas with low boric (European legislation)

DESCRIPTION

250-g multipurpose tablets that perform the functions of the following 10 products: disinfectant, algicide, bactericide, algaestat, virucide, fungicide, flocculant-coagulant, pH reducer, stabilizer and descaler.

	Format	Code	Standard Pack	Standard weight in kg	Standard volume in m³
Square packaging	5 kg	75158	4	720	-

Multi-action granules







DESCRIPTION

Granules that act as a bactericide, algicide and flocculant.

Format	Code	Standard Pack	Standard weight in kg	Standard volume in m³
1 kg	15983	18	360	-
5 kg	15984	4	720	-
30 kg	15985	1	540	-

Multi-action 250-g tablet







These new codes only affect new formulas with low boric (European legislation)



DESCRIPTION

Slow-dissolving, 250-g tablet that acts as an algicide, bactericide and flocculant.

	Format	Code	Standard Pack	Standard weight in kg	Standard volume in m³
Square packaging	1 kg	75159	18	540	-
Square packaging	5 kg	75160	4	720	-
	25 kg	75161	1	450	-

Special multi-purpose tablet

for hard water





These new codes only affect new formulas with low boric (European legislation)

DESCRIPTION

Solid compound in tablet form, specially formulated so that a single dose will remove bacterias, viruses and microorganisms from pool water, which prevents algae from growing, limescale from forming and keeps the water crystal clear.

 Format	Code	Standard Pack	Standard weight in kg	Standard volume in m³
5 kg 25 kg	75154 75155	4 1	720 450	-

POOL CHEMICALS

Disinfectants

Bromine tablets

ASTRALPOOL 🖍



DESCRIPTION

Slow-dissolving 20-g bromine tablets for the continuous disinfection of pools and spas. Does not smell of chlorine. High tolerance to pH levels. Powerful disinfectant and oxidising agent.

Format	Code	Standard Pack	Standard weight in kg	Standard volume in m ³
5 kg	16550	4	400	-
20 kg	28740	1	540	-

Chlorine stabilizer





DESCRIPTION

Prevents the rapid breakdown of chlorine by the sun's UV rays.

	Format	Code	Standard Pack	Standard weight in kg	Standard volume in m³
Ī	4,5 kg	72812	4	648	-



Chlorine and bromine neutralizer





DESCRIPTION

For the removal of excess residual chlorine or bromine.

Format	Code	Standard Pack	Standard weight in kg	Standard volume in m ³
6 kg	16578	4	864	-



Algicides

Algicide





DESCRIPTION

Prevents the formation of algae in pools.

Pack	in kg	Standard volume in m ³
1	640	-
		1 640



POOL CHEMICALS

For minimum amounts. ask your dealer

Algicides

Algicide with brightener





DESCRIPTION

A powerful bactericide, algicide and fungicide.

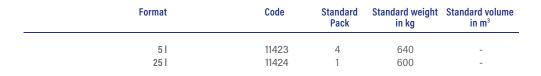
Algicide Extra

Format	Code	Standard Pack	Standard weight in kg	Standard volume in m³
51	11414	4	640	-
25 I	11415	1	600	-

DESCRIPTION

ASTRALPOOL 🔨







PhosFree





DESCRIPTION

Concentrated product that prevents the formation of algae as a result of chemicals, garden fertilizers and other contaminating agents. It removes the phosphates on which algae feed, thus inhibiting their growth.

Suitable for use in all types of pools, filters and disinfection treatment systems.

- Improves the performance of salt chlorinators.

Recommended use:

The concentration of phosphates should be kept below 125 ppb (parts per billion) to prevent the formation of algae.

Initial treatment for high phosphate levels:

- 1. Ensure the filter is clean and that the system is working properly.
- 2. Pour the required concentration of PhosFree in a container with water and spread the solution evenly across the surface of the pool.
- 3. Keep the filtration system running for at least 24 hours following application.
- 4. Test the phosphate level of your pool using a phosphate test kit 48 hours later. If necessary, repeat the treatment.

	Format	Code	Standard Pack	Standard weight in kg	Standard volume in m³
PhosFree	1 l	65957	12	480	-
Phosphate test strips	25 strips	64291	12	-	



Instantly removes what

algae feed on.

Concentrated product:

lasts for 13 weeks* * 80 ml a week for a 50 m³ pool.

TECHNICAL FEATURES

For a 50 m ³ po	0
----------------------------	---

Phosphate level of the pool	250 ppb	500 ppb	1000 ppb	1500 ppb
Phosfree ml	150	300	600	900

For minimum amounts. ask your dealer

Algicides

POOL CHEMICALS

Algicide Power









More power in each drop! **Concentrated product:** 25 weeks (1 l)

DESCRIPTION

A fast-acting compound formulated from surfactants that displays great properties as an algicide and fungicide, which therefore prevents the formation and growth of algae in pool water.

Prevention is better than cure:

Concentrated maintenance product that keeps pools free of all types of algae thanks to its powerful

The revolutionary dosing cap will enable you to add exactly the amount of the product you need, thus helping you to make savings and use it more efficiently.

Format	Code	Standard Pack	Standard weight in kg	Standard volume in m³
11	63124	12	480	-





Non-foaming. **Concentrated product:** 20 weeks (1 l)

Algicide Power Plus



DESCRIPTION

An extra strong, fast-acting algicide with micro-flocculant properties that makes it better able to prevent the appearance of algae that live suspended in the water. Non-foaming.

Concentrated maintenance product that keeps pools free of all types of algae thanks to its powerful properties.

The revolutionary dosing cap will enable you to add exactly the amount of the product you need, thus helping you to make savings and use it more efficiently.

Format	Code	Standard Pack	Standard weight in kg	Standard volume in m ³
11	63126	12	480	-



AlgiStop



DESCRIPTION

Antialgae concentrated recovery, removes all kinds of algae, even black. Fast-acting, recommended even for liner and polyester pools (does not stain).

Format	Code	Standard Pack	Standard weight in kg	Standard volume in m³
11	72824	5 l	640	-

TREATMENT

For minimum amounts, ask your dealer



Natural Flocculant









The natural way to make water clean and transparent.

Concentrated product: 25 weeks (1 l)

DESCRIPTION

This natural clarifier made from chitosan (crustacean shells) is the most effective weekly treatment for preventing the formation of foam and cloudiness in pool water. It removes all traces of body oils and lotions, as well as excess metal precipitates.

Suitable for use in all types of pools and filters.

- Keeps water crystal clear, which helps the filter collect dirt.
- Removes excess metal precipitates.
- Helps make cleaning filters quicker and easier.
- Improves the performance of salt chlorinators.

Recommended use:

To keep your pool water crystal clear, treat it with the recommended dose of Natural Flocculant once a week. For home pools that are used a lot or for public pools, treat the pool water with twice or three times the recommended dose.

į	Format	Code	Standard Pack	Standard weight in kg	Standard volume in m³
	11	65956	12	480	-



CrystalBlock - Single dose gel flocculant



DESCRIPTION

The easiest way to enjoy crystal clear water. No handling or complicated dosing systems required. It has never been easier to enjoy crystal clear water. Ideal for all pool types, except ones with cartridge or diatomaceous earth filters.

The single dose gel blocks will enable you to add the exact amount of the product with next to no effort. CrystalBlock collects colloidal particles and algae spores so that they are filtered better.

- Increases filter efficiency.
- Helps keep your pool water crystal clear.
- Improves the efficiency of disinfectants.

Format	Code	Standard Pack	Standard weight in kg	Standard volume in m³
36 UN	67558	72	10.800	-



G TO S

Liquid flocculant



DESCRIPTION

Clarifies water by eliminating the colloidal particles that cause cloudiness in water.

Format	Code	Standard Pack	Standard weight in kg	Standard volume in m ³
5 l	11388	4	640	-
25 l	11389	1	600	

^{* 40} ml a week for a 50 m³ pool.

For minimum amounts, ask your dealer

POOL CHEMICALS

Flocculants

Solid flocculant





DESCRIPTION

Long-lasting improvement of water transparency through permanent flocculation.

	Code	Standard Pack	Standard weight in kg	Standard volume in m³
1 kg of product in 8 bags1 kg (8 x 125 g) (8 bags of 125 g each)	11390	14	490	-

Claritab Plus





DESCRIPTION

Super concentrated dual action coagulant and flocculant tablets, specially formulated to obtain the best performance from sand filters. The slow dissolving and controlled action completely removes suspended particles in the water (metal ions, organic matter, etc.). Savings are made as fewer disinfectants are used.

		Code	Standard Pack	Standard weight in kg	Standard volume in m ³
Display 20 units	Unit: 5 x 20 g	72769	20	144	-

Cleaners

Surface cleaner





DESCRIPTION

Extra strong descaler. Acid.

Forma	t Code	Standar Pack	d Standard weight in kg	Standard volume in m ³
5	I 11391	4	640	-
25	I 11392	1	600	-



Surface cleaner

for polyester and fibreglass pools





DESCRIPTION

It combats limescale and grease without damaging pool lining.

Format	Code	Standard Pack	Standard weight in kg	Standard volume in m³
5 l	16558	4	640	-



For minimum amounts, ask your dealer

Cleaners



Gelamin

ASTRALPOOL A

DESCRIPTION

Gel descaler for pool walls and floors. Highly effective. Easy to use.

Format	Code	Standard Pack	Standard weight in kg	Standard volume in m³
51	15987	4	640	-



Water line degreaser

Non-foaming

ASTRALPOOL A

DESCRIPTION

A specially formulated compound for removing scum and dirt from pool edges and walls, and areas around them that may require cleaning.

Format	Code	Standard Pack	Standard weight in kg	Standard volume in m ³
51	11426	4	640	_
25	11427	1	600	-



Netoline

Water line

ASTRALPOOL 🔨



Powerful liquid descaler with degreasing properties for cleaning the water line.

Fe	ormat	Code	Standard Pack	Standard weight in kg	Standard volume in m³
	11	40931	12	480	-
	5 l	40932	4	640	-
	25 l	40934	1	600	-



Liquid Filnet

ASTRALPOOL A

DESCRIPTION

Liquid descaler specially designed for cleaning the inside of sand filters in public pools.

Format	Code	Standard Pack	Standard weight in kg	Standard volume in m ³
51	73557	4	640	_
25	73558	1	600	-



POOL CHEMICALS

For minimum amounts, ask your dealer

Cleaners

Solid Filnet

ASTRALPOOL 🖍

DESCRIPTION

A solid descaler for cleaning the inside of sand filters.

Format	Code	Standard Pack	Standard weight in kg	Standard volume in m³
1 kg	15988	18	600	-



Step 1 Polisher

ASTRALPOOL A

DESCRIPTION

Stainless steel polisher and rust remover.

Format	Code	Standard Pack	Standard weight in kg	Standard volume in m³
750 ml	72847	12	576	-



Step 2 Brightener

ASTRALPOOL 🔨

DESCRIPTION

Product designed to care and polish stainless steel.

Format	Code	Standard Pack	Standard weight in kg	Standard volume in m³
750 ml	72848	12	576	-



Stainless steel cleaner-polish

ASTRALPOOL 🛆

DESCRIPTION

Stainless steel cleaner-polish. It removes stains and degreases all types of stainless steel surfaces.

Format	Code	Standard Pack	Standard weight in kg	Standard volume in m³
11	72845*	12	480	-
5 I	72846*	4	640	-

 $[\]ensuremath{^{*}}$ New codes replace old codes 18713 and 16630.

POOL CHEMICALS

For minimum amounts, ask your dealer

Cleaners



Surf-Clean



DESCRIPTION

Surface sanitizer with a pleasant pine smell for all kinds of surfaces.

Format	Code	Standard Pack	Standard weight in kg	Standard volume in m³
11	73666	9	432	-
51	73667	4	640	-
25	73668	1	600	-



Descaler



DESCRIPTION

Prevents limescale.

Format	Code	Standard Pack	Standard weight in kg	Standard volume in m³
5	11431	4	640	-



Super descaler





O TO THE REAL PROPERTY.

DESCRIPTION

Highly efficient descaler. Prevents the precipitation of lime and the build-up of limescale. Prevents pipes from getting blocked.

Format	Code	Standard Pack	Standard weight in kg	Standard volume in m ³
5	16555	4	640	-

For minimum amounts, ask your dealer

POOL CHEMICALS

Winterising products

Winterizer







DESCRIPTION

Prevents the proliferation of algae and bacteria in the water. Prevents water from going stagnant and the build-up of limescale. Takes the strain out of spring cleaning. Non-foaming.

Format	Code	Standard Pack	Standard weight in kg	Standard volume in m³
5 I	11430	4	640	-

Winterizer copper free







More power in each drop!

Concentrated product: 0,5 L / 40 - 50 m³

DESCRIPTION

Prevents water putrefaction and slows the growth of algae and bacteria. Compatible with all treatments. Including the PHMB.

Format	Code	Standard Pack	Standard weight in kg	Standard volume in m ³
51	16553	4	640	-

0

More power in each drop!

Concentrated product: 0,5 L / 40 - 50 m³

Winterizer Power



DESCRIPTION

Concentrated winterizer specially formulated for liner and polyester pools that will enable you to keep your pool water in top condition during winter as it prevents the formation of algae and bacteria. Saves water as it can be used from one season to the next.

The revolutionary dosing cap will enable you to add exactly the amount of the product you need, thus helping you to make savings and use it more efficiently.

At the end of the bathing season before ending regular maintenance treatment, a super-chlorination should be performed using dichlor granules.

It is advisable to repeat the process halfway through the winter season.

Format	Code	Standard Pack	Standard weight in kg	Standard volume in m³
11	63165	12	480	-

WAIEK TREATMEN

For minimum amounts, ask your dealer

Winterising products

Inverlong





These new codes only affect new formulas with low boric (European legislation)

DESCRIPTION

Full treatment for pools in winter. Prevents the water from going stagnant and the proliferation of algae. Keeps the water crystal clear. Acts as a bactericide, algicide and flocculant. Comes with a floating dispenser.

Format	Code	Standard Pack	d Standard weight in kg	Standard volume in m³
1.75 kg	75151	8	128	_

Kit

KIT-Splash





DESCRIPTION

Children's pool maintenance kit. It contains 0.5 I of dichlor granules and 0.5 I of concentrated algicide.

Format	Code	Standard Pack	Standard weight in kg	Standard volume in m³
Kit	15986	14	294	-

TESTERS

Blueriiot connected pool assistants

Blue Check

blueriiot





DESCRIPTION

Smart test strips (50 strips) that can be used with Blueriiot app to get advices to better treat the pool.

- Free chlorine.
- Bromine.
- Total alkalinity.
- · Total hardness.
- · Cyanuric acid.
- Blueriiot Pool & spa Assistant free app.

Code	Standard Pack	Standard weight in kg	Standard volume in m³
71664*	1		_
71665*	1	-	-

*71664: Packaging in English, French, Dutch and German. *71665: Packaging in English, Spanish, Italian and Portuguese.

Blue Connect GO

blueriiot



The smart connected pool assistant to get essential water parameters and advices using the Blueriiot app.

• Temperature.

DESCRIPTION

- ORP (platinum sensor for use with fresh water).
- Works with Bluetooth & Sigfox (remote access from anywhere).
- Blueriiot Pool & spa Assistant free app.
- Compatible with chlorine and bromine pools and spas. Not compatible with salt chlorinator pools and spas.
- Blueriiot Premium available upon subscription (monthly or yearly).

Code	Standard Pack	Standard weight in kg	Standard volume in m³
73014	1	-	-

Blue Connect Plus

blueriiot





DESCRIPTION

The smart connected pool assistant to get all water parameters and premium advices using the Blueriiot app.

- Temperature.
- pH.
- · ORP (gold sensor for uses with fresh and salt water).
- Conductivity (Salinity).
- Works with Bluetooth & Sigfox (remote access from anywhere).
- Up to 20 automatical measurements.
- Blueriiot Pool & spa Assistant free app.
- Blueriiot Premium lifetime included.
- Blue Fit50.
- · Virtual Pool Care (pools management portal for pool pros) lifetime included.
- · Compatible with chlorine, bromine and salt chlorinator pools and spas.

Code	Standard Pack	Standard weight in kg	Standard volume in m³
71663	1	_	_

Blueriiot accessories



Fit blueriiot

DESCRIPTION

50 mm tapping saddle. For in-line installation onto plumbing (better integration and more accurate reading).

	Code	Standard Pack	Standard weight in kg	Standard volume in m³
50 mm tapping saddle	7015C002	1	-	-



Calibration Kit

blueriiot

DESCRIPTION

For Blue Connect sensor's calibration. The calibration is recommended once a year depending of the usage.

- 2 x 20ml packets of pH4.
- 2 x 20ml packets of pH7.
- 2 x 20ml packets of ORP 468 mV.

Code	Standard Pack	Standard weight in kg	Standard volume in m³
71666	6	-	-



Battery

blueriiot

DESCRIPTION

Battery for Blue Connect.

	Code	Standard Pack	Standard weight in kg	Standard volume in m³
71	015C001	1	-	-



Sensor

blueriiot

DESCRIPTION

Sensors for Blue Connect:

- 3-in-1 sensor Pt: Compatible with chlorine, bromine pools and spas.
- 4-in-1 sensor Au : compatible with chlorine, bromine and salt pools and spas.

	Code	Standard Pack	Standard weight in kg	Standard volume in m³
4-in-1 sensor Au	7015R002	1	-	-
3-in-1 sensor Pt	7015R003	1	-	-



Extender

blueriiot

DESCRIPTION

Wi-Fi bridge. With Blue Extender, use Blue Connect with a Wi-Fi network.

Code	Standard Pack	Standard weight in kg	Standard volume in m ³
7015C004	1	_	_

AstralPool water testers

Poplegit test drips

3-in-1 test strips



DESCRIPTION

Quick and easy test for free chlorine, pH and alkalinity. Contains 50 strips.

Code	Standard Pack	Standard weight in kg	Standard volume in m³
41925	10	0.6	0.005



6-in-1 test strips



DESCRIPTION

Quick and easy test for free chlorine, pH, alkalinity, bromine, water hardness and cyanuric acid. Contains 50 strips.

Code	Standard Pack	Standard weight in kg	Standard volume in m ³
45198	10	0.6	0.005



Reagent refills



DESCRIPTION

1 OTO and 1 phenol refill.

 Code	Standard Pack	Standard weight in kg	Standard volume in m³
38638	144	8	0.037



Basic pH and chlorine test kit

Basic Line



DESCRIPTION

With OTO and phenol.

Code	Standard Pack	Standard weight in kg	Standard volume in m³
38637	48	8	0.054

AstralPool water testers



Total chlorine and pH

comparison test kit



DESCRIPTION

Comes in a modern, practical design. Packaged in a blue plastic box. Comes with OTO and liquid phenol.

Code	Standard Pack	Standard weight in kg	Standard volume in m³
25353	25	4.8	0.019



Chlorine, bromine and pH

comparison test kit





DESCRIPTION

Comes in a modern, practical design. Packaged in a blue plastic box. Comes with phenol and DPD tablets.

 Code	Standard Pack	Standard weight in kg	Standard volume in m³
26155	25	4.8	0.019



Liquid active oxygen tester





DESCRIPTION

For testing the residual liquid active oxygen in the water.

Code	Standard Pack	Standard weight in kg	Standard volume in m ³
26082	1	15.4	0.0265



Reagent refills

	Format	Code	Standard Pack	Standard weight in kg	Standard volume in m³
OTO refill	15 cm ³	28050	50	2.1	0.020
Phenol refill	15 cm ³	28051	50	2.1	0.020
OTO refill	250 cm ³	16623	20	5.5	0.010
Phenol refill	250 cm ³	16624	20	5.5	0.010
1 OTO and 1 phenol refill	15 cm ³	16610	50	3.5	0.020



16623

16610

TESTERS

AstralPool water testers

Free chlorine and pH Pooltester







	Code	Standard Pack	Standard weight in kg	Standard volume in m³
Chlorine range: 0.1-3.0 mg/l pH range: 6.8-8.2	03253	12	2.2	0.007
Chlorine range: 0.5-6.0 mg/l ph range: 6.8-8.2	01419	12	2.2	0.007

Oxygen and pH Pooltester







Code	Standard Pack	Standard weight in kg	Standard volume in m³
03182	12	2.2	0.007









Bromine and pH Pooltester

	ASTRAL	POOL 🔨
--	--------	--------

 Code	Standard Pack	Standard weight in kg	Standard volume in m³
16374	12	2.2	0.007

Copper test kit



Code	Standard Pack	Standard weight in kg	Standard volume in m³
03258	1	0.2	0.004



Pooltester refill blister pack

ASTRALPOOL 🖍



20 DPD-1 tablets and 20 red phenol tablets.

_	Code	Standard Pack	Standard weight in kg	Standard volume in m³
	18854	30	1.4	0.010



AstralPool water testers



Reagent tablets



	Format	Code	Standard Pack	Standard weight in kg	Standard volume in m³
Phenol reagent tablets (pl	H)250 units	01426	1	0.1	0.004
DPD-1 reagent tablets	250 units	01424	1	0.1	0.004
DPD-2 reagent tablets	250 units	43409	1	0.1	0.004
DPD-3 reagent tablets	250 units	01425	1	0.1	0.004
DPD-4 reagent tablets	250 units	43408	1	0.1	0.004
MPS-OUT reagent tablets (test for the amount of chlorine in the presence of Oximines)	250 units	08677	1	0.1	0.004





codes 43409 and 43408

3-in-1 test strips: MPS







DESCRIPTION

Tests for potassium monopersulphate, pH and total alkalinity. Each pack contains 50 strips.

Code	Standard Pack	d Standard we in kg	ight Standard volume in m³
57500	_	_	_





4-in-1 test strips: free chlorine

ASTRALPOOL ^

DESCRIPTION

Quick and easy test for free chlorine, pH and total alkalinity in pools treated with chlorine. Each pack contains 50 strips.

Code	Standard Pack	Standard weight in kg	Standard volume in m ³
11732	-	-	-





4-in-1 test strips: bromine

DESCRIPTION

Quick and easy test for bromine, pH and total alkalinity in pools treated with bromine. Each pack contains 50

Code	Standard Pack	Standard weight in kg	Standard volume in m³
54467	-	-	-



TESTERS

AstralPool water testers

Salt test kit







DESCRIPTION

Salt test strips for checking salt levels. Salt levels must be checked on a regular basis as the water is renewed.

Code	Standard Pack	Standard weight in kg	Standard volume in m³
07937	_	_	_



TruTest test strips





50 TruTest 3-in-1 test strips (test for free chlorine and bromine, pH and total alkalinity).

Code	Standard Pack	Standard weight in kg	Standard volume in m ³
40817	-	-	-

Pocket gauges



Dissolved solids pocket gauge

ASTRALPOOL 🖍

DESCRIPTION

A small, practical pocket gauge for quickly measuring the solids dissolved in the water.

Code	Standard Pack	Standard weight in kg	Standard volume in m ³
41928	1	-	_



Redox pocket gauge



DESCRIPTION

A small, practical pocket gauge for quickly measuring the redox level in pool water.

Code	Standard Pack	Standard weight in kg	Standard volume in m ³
28583	1	-	-



pH pocket gauge



DESCRIPTION

A small, practical pocket gauge for quickly measuring the pH level in pool water.

Code	Standard Pack	Standard weight in kg	Standard volume in m ³
43447	1	-	-



Conductivity pocket gauge



DESCRIPTION

A small, practical pocket gauge for quickly measuring conductivity.

	Code	Standard Pack	Standard weight in kg	Standard volume in m ³
Range: 0.1-19.9 mS/cm.	43428	1	-	-



TESTERS

Test kits and photometers

3-in-1 photometer PC test kit

DESCRIPTION

- Chlorine range: 0.05-6.0 mg/l
- ph range: 6.5-8.4
- Cyanuric acid range: 0-80.0 mg/l





Code	Standard Pack	Standard weight in kg	Standard volume in m³
54567	1	1.0	0.049



Lumiso Pooltest 3



ASTRALPOOL 🖍

DESCRIPTION

Your ideal photometer for effective managment of Spas and outdoor pools.

Paramaters :

- Chlorine 0 5 mg/L
- Chlorine 0 10 mg/L
- Cyanuric Acid 0 150 mg/L
- pH Phenol Red 6.5 8.4

Features Included:

- Highly accurate electronic pool tester, ideal for monitoring outdoor pools
- Lightweight kit design, with all required accessories and reagents
- USB connectivity to enable data management and compliance
- Easy to operate and quick to deliver results

Code	Standard Pack	Standard weight in kg	Standard volume in m ³
74430	1	1.0	-





Test kits and photometers

Lumiso Pooltest 4





DESCRIPTION

Your ideal photometer for effective managment of Spas and indoor pools.

Paramaters:

- Bromine 0 10 mg/L
- Chlorine 0 5 mg/L
- Chlorine 0 10 mg/L
- pH Phenol Red 6.5 8.4
- Total Alkalinity 0 500 mg/L

Features Included

- Highly accurate electronic pool tester, ideal for monitoring indoor pools
- Lightweight kit design, with all required accessories and reagents
- USB connectivity to enable data management and compliance
- Easy to operate and quick to deliver results

Code	Standard Pack	Standard weight in kg	Standard volume in m³
74431	1	1.0	-



Lumiso Pooltest 6





DESCRIPTION

Simple and effective pool tedting for service engineers and pool managers .

Parameters:

- Bromine 0 10 mg/L
- Calcium Hardness 0 500 mg/L
- Chlorine 0 5 mg/L
- Chlorine 0 10 mg/L
- Cyanuric Acid 0 150 mg/L
- pH Phenol Red 6.5 8.4
- Total Alkalinity 0 500 mg/L

Features Included

- Maintain water balance with Lumiso high accuracy electronic meter
- Lightweight kit design, with all required accessories and reagents
- USB connectivity to enable data management and compliance
- Easy to operate and quick to deliver results

Code	Standard Pack	Standard weight in kg	Standard volume in m³
74432	1	1.0	-

Test kits and photometers

Pool-Control-Direct







DESCRIPTION

Multiparameter photometer that enables a wide range of tests to be performed that cover all pool water readings. Intended for pool dealers.

	Code	Standard Pack	Standard weight in kg	Standard volume in m³
Pool-Control-Direct	41922	1	1.9	0.023

Parameters tested (the reagents required can be ordered):

Alkalinity: 10 - 500 mg/l Aluminium: 0.02-0.5 mg/l Ammonia: 0.01-1.0 mg/l Cyanuric acid: 2-200 mg/l Biguanide: 2-100 mg/l Bromine: 0.04-10.0 mg/l Calcium hardness: 5-500 mg/l Chloride: 10-500 mg/l Free chlorine: 0.01-5.0 mg/l Total chlorine: 0.01-5.0 mg/l Free chlorine released: 0.01-10 mg/l Total chlorine released: 0.01-10 mg/l Total copper 0.03-5.0 mg/l Free copper: 0.03-5.0 mg/l Total hardness: 5-500 mg/l Phosphates: 0.03-4.0 mg/l Iron: 0.01-1.0 mg/l Manganese: 0.001-0.03 mg/l Nitrates: 0.02-20 mg/l Ozone: 0.01-2.0 mg/l

Hydrogen peroxide: 1-100 mg/l

pH: 6,8 - 8,4 Salt level: 0-10.000 mg/l Sulphates: 5-200 mg/l

Chlorine range: 1-250 mg/l

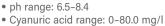


ASTRALPOOL A









DESCRIPTION

• Alkalinity range: 5-200 mg/l

• Chlorine range: 0.05-6.0 mg/l

• Calcium hardness range: 50-500 mg/l

Code	Standard Pack	Standard weight in kg	Standard volume in m³
54568	1	1.0	0.049



Test kits and photometers

Photometer reagents







	Format	Code	Standard Pack	Standard weight in kg	Standard volume in m³
Phenol reagent tablets (pH) DPD-1 reagent tablets DPD-3 reagent tablets	250 units 250 units 250 units	03019 03009 03014	1 1 1	0.1 0.1 0.1	0.004 0.004 0.004
MPS-OUT reagent tablets (test for the amount of chlorine in the presence of Oximines)	250 units	08679	1	0.1	0.004
Isocyanuric acid reagent tablets Other reagents	250 units	08345 Consult	1	0.1	0.004



Our formula is unique: care, technology, knowledge.

Now with a new design, clearer and more functional.



Balance

Maintains water parameters at optimal levels.

Disinfection

Disinfects water and kills microorganisms.

Prevents algae, preventing their appearance.

Crystal Water

Removes dirt and cloudiness, crystal clear water.

Take care of the elements of your pool for a perfect efficacy.

Cleaning products



Take care of your pool during Winter.

Winter products



And if any type of problem arises, or you need extra care, a complete range of CTX Solutions.



The caring formula ctxprofessional.com











CTX 10 pH Minus

DESCRIPTION

Reduces pH values over 7.6.

- Enhances bathing comfort, preventing irritation of the eyes and mucous membranes and destruction of the skin's natural protective layer.
- Optimizes disinfectant efficacy.
- Prevents limescale.

GRANULATED	EFFICACY	ALL T	YPES OF POO	LS D	DOSAGE	
· O.	IMMEDIATE			150g / -	0, 2 pH / 10m³	
	Format	Code	Standard Pack	Standard weight in kg	Standard volume in m³	
CTX 10 pH Minus CTX 10 pH Minus	1.5 kg 5 kg	03105 74650	18 4	600 720	-	

CTX 15 pH Minus





Reduces pH values over 7.6.

- Enhances bathing comfort, preventing irritation of the eyes and mucous membranes and destruction of the skin's natural protective layer.
- Optimizes disinfectant efficacy.
- Prevents limescale.
- Ideal for pump dosing.











LIQUID	EFFICACY	ALL T	ALL TYPES OF POOLS		ALL TYPES OF POOLS DOSAGE		OSAGE
\Diamond	IMMEDIATE	<u> </u>		325ml /	-0, 2 pH / 10m³		
	Format	Code	Standard Pack	Standard weight in kg	Standard volume in m³		
CTX 15 pH Minus CTX 15 pH Minus	10 I 20 I	73669 73670	1	600 480	-		



Regulators

CTX 20 pH Plus





DESCRIPTION

Increases pH values under 7.2.

- Enhances bathing comfort, preventing irritation of the eyes and mucous membranes, and destruction of the skin's natural protective layer.
- Optimizes disinfectant efficacy.
- Prevents metal corrosion.

GRANULATED	EFFICACY	ALL TYPES OF POOLS		LS D	OSAGE
	IMMEDIATE	<u>A</u>		150g / +	-0,2pH / 10m³
	Format	Code	Standard Pack	Standard weight in kg	Standard volume in m³
CTX 20 pH Plus CTX 20 pH Plus	1 kg 5 kg	16723 74895	18 4	400 720	-





CTX 25 pH Plus



DESCRIPTION

Increases pH values under 7.2.

- Enhances bathing comfort, preventing irritation of the eyes and mucous membranes, and destruction of the skin's natural protective layer.
- Optimizes disinfectant efficacy.
- Prevents metal corrosion.
- Ideal for pump dosing.

LIQUID	EFFICACY	ALL T	ALL TYPES OF POOLS		OSAGE
\Diamond	IMMEDIATE			350ml /	+0,2pH / 10m³
	Format	Code	Standard Pack	Standard weight in kg	Standard volume in m³
CTX 25 pH Plus	20	17182	1	480	-



Regulators

CTX 21 Alka Plus





DESCRIPTION

Alkalinity has an important role as a regulatory effect of pH changes, correcting an unstable pH in the case of low alkalinity.

- Prevents pH fluctuations when alkalinity is between 125-150 ppm.
- Shores up water balance.
- Enhances bathing comfort.



GRANULATED	EFFICACY	ALL TY	PES OF POOI	LS D	OSAGE
O.	IMMEDIATE	<u></u>		180g / +	10ppm / 10m³
	Format	Code	Standard Pack	Standard weight in kg	Standard volume in m³
CTX 21 Alka Plus	6 kg	03212	4	864	-



CTX 22 Calc +



DESCRIPTION

Increases water hardness at values below 175 ppm to prevent the corrosion of pool materials.

• Water hardness should be between 175 and 300 ppm.





GRANULATED	EFFICACY	ALL TYPES OF POOLS		.S D	OSAGE
i.	IMMEDIATE			150g / 1	Oppm / 10m³
	Format	Code	Standard Pack	Standard weight in kg	Standard volume in m³
CTX 22 Calc +	5 kg	03214	4	720	-



CTX 200/gr ClorShock





DESCRIPTION

Chlorine treatment for water recovery.

- Fast-dissolving.
- High water solubility makes it quick to obtain the necessary residual chlorine amount.
- Stable chlorine, lasts longer in the water.
- Does not modify pH.



GRANULATED	EFFICACY	ALL, S AN	PECIALLY LIN D POLIESTER	ER D	OSAGE
	IMMEDIATE	Ĺ		150	g / 10m³
	Format	Code	Standard Pack	Standard weight in kg	Standard volume in m³

	Format	Code	Standard Pack	Standard weight in kg	Standard volume in m ³
CTX 200gr Clor Shock	1 kg	03135	18	400	-
CTX 200gr Clor Shock	5 kg	03137	4	720	-
CTX 200gr Clor Shock	25 kg	10905	1	450	-



AUBLICK

These new codes only affect new formulas with low boric (European legislation)

CTX 250 ClorShock



DESCRIPTION

Chlorine treatment for water recovery.

- Fast-dissolving.
- The tablets have an effervescent effect ensuring swift rise in chlorine rate.
- Stable chlorine, lasts longer in the water.
- Does not modify pH.
- Recommended for use in tiled pools or in skimmer.

TABLET	EFFICACY	ALL T	YPES OF POO	LS	DOSAGE
30g	IMMEDIATE			7 ta	blet / 10m³
	Format	Code	Standard Pack	Standard weight in kg	Standard volume in m³
CTX 250 ClorShock	1 kg	75133	18	432	-
CTX 250 ClorShock	5 kg	75134	4	720	-
CTX 250 ClorShock	25 kg	75135	1	450	-



CTX 12 Chlorine-bromine neutralizer







Reduces chlorine or bromine residual excess.

• Quickly removes the disinfectant excess so bathers can enjoy the pool safely.

GRANULATED	EFFICACY	ALL T	YPES OF POOL	.S D	OSAGE	
·	IMMEDIATE	Ĺ		10g / -0	.5ppm / 10)m³
	Format	Code	Standard Pack	Standard weight in kg	Standard vo	lume
CTX 12 Chlorine-bromine neu	tralizer	6 kg	03211	4	576	C01



CTX 300 ClorLent



DESCRIPTION

Chlorine treatment for disinfecting the pool.

- Essential for ongoing pool treatment since the disinfectant is released as the water needs it.
- Stable chlorine, lasts longer in the water.
- Suitable for shock treatments and general maintenance.

EFFICACY	ALL T	ALL TYPES OF POOLS		DOSAGE	
DAILY			10	g / 10m³	
Format	Code	Standard Pack	Standard weight in kg	Standard volume in m³	
1 kg	03147	18	400	-	
5 kg	03149	4	720	-	
25 kg	19194	1	450	_	
	DAILY Format	DAILY Format Code 1 kg 03147 5 kg 03149	DAILY Code Standard Pack 1 kg 03147 18 5 kg 03149 4	DAILY Code Standard Pack Standard weight in kg 1 kg 03147 18 400 5 kg 03149 4 720	



CTX 300/gr ClorLent





DESCRIPTION

Chlorine treatment for disinfecting the pool.

- Essential for ongoing pool treatment since the disinfectant is released as the water needs it.
- Stable chlorine, lasts longer in the water.
- Suitable for shock treatments and general maintenance.

1 kg

5 kg

25 kg

GRANULATED	EFFICACY ALL TYPES OF POOLS DO		ALL TYPES OF POOLS		OSAGE
	DAILY	٢		10	g / 10m³
	Format	Code	Standard Pack	Standard weight in kg	Standard volume in m ³

03154

03156

19195

18

4

400

720

450



These new codes only affect new formulas with low boric (European legislation)

CTX 370 ClorLent



DESCRIPTION

CTX 300/gr ClorLent

CTX 300/gr ClorLent

CTX 300/gr ClorLent

Chlorine treatment for disinfecting the pool.

- Slow-dissolving and continuous disinfection.
- Stable chlorine, lasts longer in the water.
- Dosing from the skimmer or in a floating dosing device is advised. Avoid direct contact with pools made with a polyester or vinyl liner or painted pools as it can cause discolorations.

EFFICACY	ALL T	ALL TYPES OF POOLS		OSAGE	
WEEKLY	<u>A</u>		1 tab	1 tablet / 25m³	
Format	Code	Standard Pack	Standard weight in kg	Standard volume in m³	
1 kg	75136 75137	18 4	540 720	-	
	WEEKLY Format	WEEKLY Format Code 1 kg 75136	Format Code Standard Pack 1 kg 75136 18	WEEKLY 1 tab Format Code Standard Standard weight in kg	



CTX 370SB ClorLent boric free





- PureDrop technology:
 - 0% boric acid
- 50% long-lasting than standard tablets
- Leaves no residue in the water.
- Slow-dissolving and continuous disinfection.
- Stable chlorine, lasts longer in the water.
- . Dosing in the skimmer or in a floating dosing device is advised. Avoid direct contact with pools made with a polyester or vinyl liner or painted pools as it can cause discolorations.





CTX 120 Hypocal



Calcium hypochlorite treatment for disinfecting the pool.

- Fast-dissolving.
- Unstabilized chlorine, no cyanuric acid is added to the water.
- Suitable for shock treatments and general maintenance.

GRANULATED EFFICACY		ALL TYPES OF POOLS		DOSAGE	
O. DAILY			10	g / 10m³	
Format	Code	Standard Pack	Standard weight in kg	Standard volume in m³	
5 kg 25 kg	03130	4	360	-	
	DAILY Format	DAILY Code	Format Code Standard Pack	DAILY 10g Format Code Standard Standard weight in kg	









- Extends the disinfect action of chlorine since it prevents the rapid destruction caused by ultraviolet sunlight.
- Supplement for salt electrolysis or unstabilized chlorine treatments.
- For outdoor pools.
- Introduce the product in the skimmer or pump prefilter.

POWDER	EFFICACY	ALL TYPES OF POOLS		LS D	OSAGE	
	IMMEDIATE			40		g / 10m³
	Format	Code	Standard Pack	Standard weight in kg	Standard volume in m³	
CTX 400 ClorProtect	4.5 kg	73127	4	648	-	



CTX 161 ClorLiquid



DESCRIPTION

Liquid chlorine for continuous water disinfection.

- Unstabilized chlorine, no cyanuric acid is added to the water.
- Suitable for shock treatments and general maintenance.

LIQUID	EFFICACY	ALL T	ALL TYPES OF POOLS		OSAGE
\Diamond	DAILY	<u> </u>		500	ml / 10m³
	Format	Code	Standard Pack	Standard weight in kg	Standard volume in m³
CTX 161 ClorLiquid	20	47191	1	560	_



CTX 390 / gr Multiaction





DESCRIPTION

Multi-action, occasional-use chlorine treatment.

• Stable chlorine, lasts longer in the water.

GRANULATED	EFFICACY		ALL, SPECIALLY TILE POOLS		E	DOSAGE
.	DAILY		Ĺ		15	g / 10m³
	Format	(Code	Standard Pack	Standard weight in kg	Standard volume in m ³
CTX 390gr Multiaction CTX 390gr Multiaction	5 kg 25 kg	-)7897 9196	4 1	720 450	-



These new codes only affect new formulas with low boric (European legislation)

CTX 342 Multiaction 5



DOSAGE

DESCRIPTION

Multi-action chlorine treatment for pool maintenance.

• Slow and continuous dissolution.

TABLET

• Disinfection, antialgae, flocculant, coagulant, chlorine stabilizer.

		AN	D PULIESTER			
250g	WEEKLY	Д		1 tal	olet / 25m³	
	Format	Code	Standard Pack	Standard weight in kg	Standard volume in m³	
CTX 342 Multiaction 5	1 kg	75140	18	540	-	
CTX 342 Multiaction 5	5 kg	75141	4	720	-	
CTX 342 Multiaction 5	25 kg	75142	1	450	-	



CTX 393 Multiaction 5





These new codes only affect new formulas with low boric (European legislation)

DESCRIPTION

Multi-action chlorine treatment for pool maintenance.

- Slow and continuous dissolution.
- Disinfection, antialgae, flocculant, coagulant, chlorine stabilizer.

TABLET	EFFIC	ACY ALL	ALL TYPES OF POOLS		OSAGE
250g	WEE	KLY [olet / 25m³
	Format	Code	Standard Pack	Standard weight in kg	Standard volume in m³
CTX 393 Multiaction 5	1 kg	75143	18	540	-
CTX 393 Multiaction 5	5 kg	75144	4	720	-
CTX 393 Multiaction 5	25 kg	75145	1	450	-



These new codes only affect new formulas with low boric (European legislation)

CTX 379 Multiaction 5



DESCRIPTION

Multi-action chlorine treatment for pool maintenance.

- Slow and continuous dissolution.
- Disinfection, antialgae, flocculant, coagulant, chlorine stabilizer.

TABLET	EFFICACY	ALL Cart	ALL, SPECIALLY CARTIGE FILTERS		OSAGE
250g	WEEKLY	<u>Æ</u>	\mathbf{r}	1 tab	let / 25m³
	Format	Code	Standard Pack	Standard weight in kg	Standard volume in m³
CTX 379 Multiaction 5	5 kg	75146	4	450	-







These new codes only affect new formulas with low boric (European legislation)

CTX 391 Multiaction 10

DESCRIPTION

Multi-action chlorine treatment for pool maintenance.

- Slow and continuous dissolution.
- Disinfection, antialgae, algiastatic, flocculant, coagulant, chlorine stabilizer, antical, metal scavenger, corrosion protector, pH reducer.

TABLET	EFFICACY	ALL TYPES OF POOLS		.S D	OSAGE
2509	WEEKLY			1 tab	let / 25m³
	Format	Code	Standard Pack	Standard weight in kg	Standard volume in m³
CTX 391 Multiaction 10	5 kg	75147	4	720	-



CTX 393SB Multiaction 10 Boric Free



DESCRIPTION

Multi-action chlorine treatment for pool maintenance.

- Slow and continuous dissolution.
- · Disinfection, antialgae, algiastatic, flocculant, coagulant, chlorine stabilizer, antical, metal scavenger, corrosion protector, pH reducer.

Pure Drop technology:

- 0% boric acid
- 50% long-lasting than standard tablets
- Leaves no residue in the water.

TABLET	EFFICACY	ALL TYPES OF POOLS		LS D	OSAGE
250g	7-10 days	<u>_</u>		1 tab	let / 30m³
	Format	Code	Standard Pack	Standard weight in kg	Standard volume in m³
CTX 393SB Multi action 10	4 kg	69868	4	864	-



POOL CHEMICALS

DESCRIPTION

Disinfectants

CTX 230 Dosilong





Floating dosing device for multi-action treatment for pool maintenance.

- Ensures ongoing and constant dosing, keeping the water disinfected and promoting an algaecide and flocculant action.
- Specially designed for pools with a skimmer.
- Easy to use, no product handling.

FLOATING DISPENSE	R EFFICACY	ALL TYPES OF POOLS		LS D	OSAGE
	3-4 WEEKS			1 / 50r	
	Format	Code	Standard Pack	Standard weight in kg	Standard volume in m³
CTX 230 Dosilong	1.75 kg	75149	6	96	-

These new codes only affect new formulas with low boric (European legislation)

CTX 130 Bromine



DESCRIPTION

Bromine treatment to disinfect the pool.

- Very slow-dissolving and continuous disinfection.
- · Pleasant bathing, no odors.
- Does not irritate eyes.

TABLET	EFFICACY	ALL TY	ALL TYPES OF POOLS		OSAGE
20g	WEEKLY				- 3.0 ppm
	Format	Code	Standard Pack	Standard weight in kg	Standard volume in m³
CTX 130 Bromine CTX 130 Bromine	5 kg 20 kg	03183 27129	4 1	400 540	-



CTX 17 Genbrom





DESCRIPTION

Inorganic compound that transform the active chlorine generated by a salt electrolysis treatment into bromine to disinfect the pool and keep it clean and hygienically pure.

- Bromine disinfectant efficacy is not reduced in contact with organic matter.
- More pleasant bathing without irritating the eyes or unpleasant odors.
- Ideal for covered pools treated with salt electrolysis.

GRANULATED	EFFICACY	ALL TYPES OF POOLS		LS D	OSAGE
	IMMEDIATE	Ĺ		500)g / 10m³
	Format	Code	Standard Pack	Standard weight in kg	Standard volume in m³
CTX 17 Genbrom	5 kg	23117	4	720	-



Algicides

CTX 575 Algae destroyer



DESCRIPTION

Concentrated product that successfully removes all type of algae, including hard-to-budge black algae.

- Fast-working, long-lasting.
- Non-foaming.

LIQUID	EFF	ICACY	ALL, EXCEP	T LINER AND POLYE	STER	DOSAGE
CONCENTRATED	4 t	o 8h			200)ml / 10m³
	Format		Code	Standard Pack	Standard weight in kg	Standard volume in m ³
CTX 575 Algae destroyer CTX 575 Algae destroyer	1 l 3 l		71653 71654	12 6	480 576	-



Algicides

CTX Phosfree







Concentrated product to instantly remove algae-producing phosphates by inhibiting their growth.

- Prevents the appearance of algae.
- Compatible with all disinfectants.
- Enhances salt electrolysis output.
- With an easy-to-use dosing bottle.
- Phosphate concentration should be kept below 25ppb to prevent algae formation.

LIQUID	EFFICACY	ALL TY	PES OF POO	LS D	OSAGE
CONCENTRATED	WEEKLY	<u></u>		12 n	nl / 10m³
	Format	Code	Standard Pack	Standard weight in kg	Standard volume in m³
CTX Phosfree	11	63108	12	480	-



CTX 500C Algastop Power



Concentrated product that prevents algae formation and growth.

- High bactericide, algaecide, and fungicide power.
- Fast-working, long-lasting.
- With an easy-to-use dosing bottle.

LIQUID	EFFICACY	ALL T	PES OF POO	LS D	OSAGE
CONCENTRATED	WEEKLY	Д		8m	I / 10m³
	Format	Code	Standard Pack	Standard weight in kg	Standard volume in m³
CTX 500C Algastop Power	11	63120	12	480	_



Algicides

CTX 530C Algastop Ultra Power





DESCRIPTION

Concentrated product that prevents algae formation and growth, with a flocculant effect.

- High bactericide, algaecide, and fungicide power with a microflocculant power boosting its capacity to prevent the appearance of floating algae.
- Fast-working, long-lasting.
- Non-foaming, making it ideal for pools with counterflow systems or similar, water parks, etc.
- With an easy-to-use dosing bottle.

LIQUID	E	FFICACY	ALL TYP	ES OF POOL	.S D	OSAGE
CONCENTRATED	1	WEEKLY	<u> </u>		12 n	nl / 10m³
	Format		Code	Standard Pack	Standard weight in kg	Standard volume in m³
CTX 530C Algastop Ultra Pov	wer 11		63122	12	480	-



CTX 500 Algastop



DESCRIPTION

Prevents algae formation and growth.

- High bactericide, algaecide, and fungicide power.
- Fast-working, long-lasting.

LIQUID	EFFICACY	ALL TY	PES OF POO	LS D	OSAGE
\Diamond	WEEKLY				nl / 10m³
	Format	Code	Standard Pack	Standard weight in kg	Standard volume in m³
CTX 500 Algastop CTX 500 Algastop	5 I 25 I	03194 03195	4 1	640 600	-



Algicides











Prevents algae formation and growth.

- Clarifies the water, increasing transparency.
- Keeps water blue.

LIQUID	EFFICACY	ALL T	YPES OF POO	LS D	OSAGE
\Diamond	WEEKLY	<u> </u>		50 n	nl / 10m³
	Format	Code	Standard Pack	Standard weight in kg	Standard volume in m³
CTX 60 AlgaStop Cristal	5	03190	4	640	_



CTX 530 Algastop Ultra



DESCRIPTION

Prevents algae formation and growth.

- High bactericide, algaecide, and fungicide power.
- Fast-working, long-lasting.
- Non-foaming, making it ideal for pools with counterflow systems or similar, water parks, etc.



LIQUID EFFICACY		ALL T	PES OF POO	LS D	DOSAGE	
\Diamond	WEEKLY			25 n	nl / 10m³	
	Format	Code	Standard Pack	Standard weight in kg	Standard volume in m³	
CTX 530 Algastop Ultra	51	03204	4	640	-	
CTX 530 Algastop Ultra	25 l	03205	1	600	-	





CTX 39 Pool Gel







DESCRIPTION

Single-dose flocculant gel for crystal-clear water.

- Increases filter and disinfectant efficacy.
- Easy to use, no product handling.

MONODOSE		EFFICACY	ALL TY	PES OF POO	LS D	OSAGE
\Diamond		15 DAYS			1 MONODOS up to 60m	
	Format		Code	Standard Pack	Standard weight in kg	Standard volume in m³
CTX 39 Pool gel CTX 39 Pool gel (un)	Pack 36 un.		61363 61363UN	2	7200 -	-







DESCRIPTION

Multifunctional water-soluble film, single-dose.

- Stops water turning cloudy.
- Prevents algae growth.
- Prevents foam generation.
- Immediate effect.
- Efficacy unaltered by possible temperature rises or pH variations.



MONODOSE	EFFICACY	ALL TY	ALL TYPES OF POOLS		OSAGE
\Diamond	WEEKLY				NODOSE / to 50m³
	Format	Code	Standard Pack	Standard weight in kg	Standard volume in m³
CTX Care Pods CTX Care Pods (un)	35 g 35 g	73119 73119UN	-	816 816	-



Flocculants

CTX Natural Flocculant





DESCRIPTION

Naturally sourced concentrate that keeps water crystal-clear.

- Removes remains of body creams and oils, foam and excess metal.
- Suitable for salt electrolysis, boosting output.
- Compatible with all disinfectants.
- Easy-clean filter.
- With an easy-to-use dosing bottle.



LIQUID	EFFICACY	ALL T	YPES OF POO	LS D	OSAGE
\Diamond	WEEKLY				
	Format	Code	Standard Pack	Standard weight in kg	Standard volume in m³
CTX Natural Flocculant	11	63107	12	480	_



CTX 43 Flocculant Deluxe



DESCRIPTION

Removes the particles from the water that turn it cloudy.

- Clean, crystal-clear water.
- Fast flocculation, continuous clarification.
- Improves disinfectant output.

CARTIDGE	EFFICACY	ALL TY	PES OF POO	LS D	OSAGE
	10 DAYS				RIDGE / up to 50m³
	Format	Code	Standard Pack	Standard weight in kg	Standard volume in m³
CTX 43 Flocculant Deluxe	1 kg	46664	14	490	-



Flocculants

CTX 42 Flocculant





Removes the particles from the water that turn it cloudy.

- Improves water transparency.
- Coagulant action.

DESCRIPTION

• Place tablet in skimmer.

TABLET	EFFICACY	ALL T	YPES OF POO	LS [OSAGE
100g	10 DAYS	_			T UP TO 50m ³
	Format	Code	Standard Pack	Standard weight in kg	Standard volume in m³
CTX 42 Flocculant	5 kg	03119	4	480	-
CTX 42 Flocculant	25 kg	03120	1	450	-



CTX 37 Xtreme Floc



DESCRIPTION

Shock treatment to completely remove particles from the water.

- For crystal-clear water.
- Slow and controlled dissolution.
- Coagulant and flocculant action.
- Improves filter and disinfectant output.
- Removes metal ions like iron and manganese and eliminates organic matter



TABLET	EFFICACY	ALL TY	ALL TYPES OF POOLS		DOSAGE	
20g	8h	<u></u>			1 TABLET / 20m³	
	Format	Code	Standard Pack	Standard weight in kg	Standard volume in m³	
CTX 37 Xtreme Floc	20 un.	60044	8	144	-	



Flocculants

CTX 41 Flocculant





Shock treatment that removes the particles from the water that turn it cloudy.

- Clarifies the water, restoring transparency.
- Fast-acting.

DESCRIPTION

• Improves disinfectant output.

LIQUID	EFFICACY	ALL T	ALL TYPES OF POOLS		OSAGE
\Diamond	8h	<u> </u>			ml / 10m³
	Format	Code	Standard Pack	Standard weight in kg	Standard volume in m³
CTX 41 Flocculant CTX 41 Flocculant	5 I 25 I	03117 03118	4 1	640 600	-

Cleaners

CTX 51 WallCleaner Plus





DESCRIPTION

Cleans the pool basin.

• Detergent cleaner specially formulated to remove the limescale, organic residues, and mineral sediments that form over time and attach to pool surfaces.

LIQUID		FFICACT	ALL TYPES OF POULS		ى د.	USAUE
30min		30min			21	/ 10m³
	Format		Code	Standard Pack	Standard weight in kg	Standard volume in m³
CTX 51 WallCleaner Plus	5 I		03124	4	640	-
CTX 51 WallCleaner Plus	25 l		03125	1	600	-



CTX 53 WallCleaner Liner





DESCRIPTION

Cleans the pool basin.

- Detergent cleaner specially formulated to remove the limescale, organic residues, and mineral sediments that form over time and attach to pool surfaces.
- Special for liner or polyester pools.

LIQUID	EFFICACY	ALL TY	ALL TYPES OF POOLS		OSAGE
\Diamond	30min				
	Format	Code	Standard Pack	Standard weight in kg	Standard volume in m³
CTX 53 WallCleaner	5 l	07882	4	640	-



CTX 56 Netoline



DESCRIPTION

Cleans the waterline.

- Gel detergent specially formulated to remove oil, dirt, and limescale from pool edges, walls and surrounds
- Due to gel consistency it sticks to the walls, preventing splash-back.

GEL	EFFICACY	ALL T	ALL TYPES OF POOLS		OSAGE
	IMMEDIATE			SPONGE	
	Format	Code	Standard Pack	Standard weight in kg	Standard volume in m³
CTX 56 Netoline	5 I	38811	4	640	-





CTX 75 Waterline Cleaner



DESCRIPTION

Cleans the waterline.

• Gel detergent specially formulated to remove oil, dirt, and limescale from pool edges, walls and surrounds as required.

LIQUID	EFFICACY	ALL TYPES OF POOLS		LS D	OSAGE		
\Diamond	IMMEDIATE					S	PONGE
	Format	Code	Standard Pack	Standard weight in kg	Standard volume in m³		
CTX 75 Waterline Cleaner CTX 75 Waterline Cleaner	5 l 25 l	03222 03223	4 1	640 800	-		



CTX 70 Surfosan



DESCRIPTION

Sanitizer multi-surface.

- Does not alter water parameters.
- Respectful with the surface.

LIQUID	EFFICACY	ALL T	ALL TYPES OF POOLS		L TYPES OF POOLS DOSAGE		OSAGE
\Diamond	IMMEDIATE				SPONGE		
	Format	Code	Standard Pack	Standard weight in kg	Standard volume in m³		
CTX 70 Surfosan	11	73941	9	432	-		
CTX 70 Surfosan	5 I	05453	4	640	-		
CTX 70 Surfosan	25 l	05454	1	600	-		



CTX 600 Descaler





Prevents limescale.

DESCRIPTION

• Removes and prevents limescale. Helps stop filters from clogging up and corrosion of metal parts in the recirculation and filter system.

LIQUID	EFFICACY	ALL TY	ALL TYPES OF POOLS		OSAGE
\Diamond	IMMEDIATE			SPONGE	
	Format	Code	Standard Pack	Standard weight in kg	Standard volume in m³
CTX 600 Descaler	5	03229	4	640	-



CTX 700 Descaler Super



DESCRIPTION

Prevents limescale and iron stains.

- Prevents limescale formation on walls, ladders, bottoms and filters as a result of hard water.
- \bullet Keeps the water recirculation, pump, and heat-exchange circuits clean.
- Prevents stains forming on the basin as a result of iron in the water.
- Non-foaming.

LIQUID	EFFICACY	ALL TYPES OF POOLS		LS D	OSAGE
\Diamond	IMMEDIATE			S	PONGE
	Format	Code	Standard Pack	Standard weight in kg	Standard volume in m³
CTX 700 Descaler Super	5 l	03231	4	640	-



DESCRIPTION







Prevents the limescale produced by using liquid chlorine that clogs up dosing systems (dosing pumps, tubes, etc.).

• Prevents the corrosion of metal pool parts.

LIQUID	EFFICACY	ALL TY	ALL TYPES OF POOLS		OSAGE
\Diamond	DAILY	<u> </u>		500ml	/ 50 cl liquid
	Format	Code	Standard Pack	Standard weight in kg	Standard volume in m³
CTX 800 Inhibical	51	20265	4	640	-



CTX 35 Descaler electrolyte cells



DESCRIPTION

Removes limescale that forms and sticks to electrodes and reduces electrochlorinator output and performance.

• Extends electrochlorinator life.

LIQUID	EFFICACY	ALL TY	ALL TYPES OF POOLS		OSAGE
\Diamond	8h	<u></u>			ml / 10m³
	Format	Code	Standard Pack	Standard weight in kg	Standard volume in m³
CTX 35 Descaler	5 I	31127	4	640	-



CTX 57 Netalfilter





Cleans the inside of sand filters.

- Removes limescale caused by salts in the water and dirt deposited inside sand filters.
- Non-foaming.

DESCRIPTION

• For stainless steel or sand/polyester, silex or ecoglass.

LIQUID	EFFICACY	POOL	POOLS WITH SAND FILTER				OSAGE
\Diamond	4h / 8h				21/10kg		10kg sand
	Format	Code	Standard Pack	Standard weight in kg	Standard volume in m³		
CTX 57 Netafilter	5 I	08671	4	640	-		

Maintenance Kit

CTX 205 Baby Pool





DESCRIPTION

Complete kit for small inflatable or removable pools.

- Keeps the water clean without having to empty the pool
- It contains 0.5 I of dichlor granules and 0.5 I of concentrated algicide.

KIT	TYPES OF POOLS	DISINFECTION	EFFICACY	ALGICIDE	EFFICACY
with	Mini Pools		DAILY	\Diamond	WEEKLY
	Format	Code	Standard S Pack	tandard weight in kg	Standard volume in m³
CTX 205 Baby Pool	1 uni.	03176	14		-



Winterising products

CTX 550 WinterStar





DESCRIPTION

Complete treatment in winter.

- Prevents algae and bacteria proliferation.
- Prevents the formation of lime.
- Non-foaming.

LIQUID	EFFICACY	ALL T	YPES OF POO	LS	D	OSAGE
\Diamond	3 MONTHS				500	ml / 10m³
	Format	Code	Standard Pack		d weight kg	Standard volume in m³
CTX 550 WinterStar	51	03226	4	6	40	-
CTX 550 WinterStar	25 l	20906	1	6	00	-



CTX 551 WinterStar Liner



DESCRIPTION

Complete treatment in winter.

- Prevents algae and bacteria proliferation.
- · Non-foaming.

LIQUID	EFFICACY	ALL T	YPES OF POO	LS D	OSAGE
\Diamond	3 MONTHS	_		830	ml / 10m³
	Format	Code	Standard Pack	Standard weight in kg	Standard volume in m³
CTX 551 WinterStar Liner	51	17228	4	640	_



Winterising products

CTX 551C WinterStar Power





DESCRIPTION

Concentrated product for complete treatment in winter.

- Prevents algae and bacteria proliferation.
- Non-foaming.
- With an easy-to-use dosing bottle.

LIQUID	EFFICACY	ALL T	PES OF POOI	LS D	OSAGE
\Diamond	3 MONTHS	<u> </u>		2001	ml / 10m³
	Format	Code	Standard Pack	Standard weight in kg	Standard volume in m³
CTX 551C WinterStar Power	11	63163	12	480	-



These new codes only affect new formulas with low boric (European legislation)

CTX 235 Sleepy



DESCRIPTION

Floating dosing device for complete treatment in winter.

- Prevents algae and bacteria proliferation.
- Easy to use, no product handling.

FLOATING DISPENSER	EFFICACY	ALL T	PES OF POO	LS D	OSAGE
	3 MONTHS	<u> </u>		1m	I / 50m³
	Format	Code	Standard Pack	Standard weight in kg	Standard volume in m³
CTX 235 Sleepy	1.75 kg	75150	6	96	-





SPA sensations



The performance of CTX products now available for your spa





SPA range







CTX 911 pH Minus

DESCRIPTION

Granulated product to reduce the pH of the spa water. Fast dissolution without residues.

	Format	Code	Standard Pack	Standard weight in kg	Standard volume in m ³
CTX 911 pH Minus	1 kg	75976	9	324	-



CTX 912 pH Plus



DESCRIPTION

Granulated product to increase the pH of the spa water. Fast dissolution without residues.

	Format	Code	Standard Pack	Standard weight in kg	Standard volume in m³
CTX 912 pH Plus	1 kg	75977	9	324	-



CTX 913 Hardness Stabilizer



DESCRIPTION

Liquid to prevent limescale. Prevents stains and save water from becoming cloudy.

Fo	rmat	Code	Standard Pack	Standard weight in kg	Standard volume in m ³
CTX 913 hardness stabilizer	11	75978	9	324	-



CTX 921 Bromine Tablets



DESCRIPTION

Bromine tablets for water disinfection without smell and with a long-lasting effect.

	Format	Code	Standard Pack	Standard weight in kg	Standard volume in m ³
CTX 921 bromine tablets	1 kg	75979	9	324	-



SPA range

CTX 922 Granulate Chlorine







DESCRIPTION

Chlorine granules to disinfect and guarantee hygienic spa water.

Format	Code	Standard Pack	Standard weight in kg	Standard volume in m³
CTX 922 granulate chlorine 1 kg	75980	9	324	_



CTX 931 Clarifyer





Concentrated liquid to prevent cloudy water problems in the spa. For all types of filters.

	Format	Code	Standard Pack	Standard weight in kg	Standard volume in m ³
CTX 931 clarifyer	11	75981	9	324	-



CTX 932 Anti Foam





DESCRIPTION

CTX 941 filter cleaner

Liquid to remove spa foam. Fast and effective action.

	Format	Code	Standard Pack	Standard weight in kg	Standard volume in m³
CTX 951 anti foam	11	75985	9	324	-



CTX 941 Filter Cleaner



324

DESCRIPTION				
Liquid for cleaning cartridge filters.				
Format	Code	Standard Pack	Standard weight in kg	Standard volume in m³

75982





SPA range

CTX 942 Surface Cleaner





DESCRIPTION

Concentrated liquid for cleaning the interior lining of spas. For all types of surfaces.

	Format	Code	Standard Pack	Standard weight in kg	Standard volume in m ³
CTX 942 surface cleaner	11	75983	9	324	-



CTX 943 Pipework Cleaner



DESCRIPTION

Liquid to degrease and clean hydraulic circuit.

Format	Code	Standard Pack	Standard weight in kg	Standard volume in m³
CTX 943 Pipework Cleaner 11	75984	9	324	-



CTX 961 Test Strips



DESCRIPTION

Strips to determine the pH value, chlorine, bromine, alkalinity and hardness of the spa water..

	Format	Code	Standard Pack	Standard weight in kg	Standard volume in m³
CTX 961 test strips	-	75986	-	-	-



CTX 971 Kit Bromine



DESCRIPTION		
Kit for the disinfection	of spa water with bromin	10

	Format	Code	Standard Pack	Standard weight in kg	Standard volume in m³
CTX 971 Kit Bromine	-	75987	72	288	-





WATER TREATMENT EQUIPMENT



- 302 RESIDENTIAL POOLS WATER TREATMENT SOLUTIONS
- 303 SALT WATER ELECTROLYSIS RESIDENTIAL POOLS
 - 304 Elite Connect
 - 305 Smart Next
 - 306 Energy Sel
 - 306 Sel Clear
 - 306 Bering Sel
 - 307 Earthing anode
 - 307 Electrodes
- 309 AUTOMATIC UV DISINFECTION RESIDENTIAL POOLS
- 309 Neolysis 2
- 310 Heliox UV
- 311 Lyriox UV-C

- 314 PH & CHLORINE AUTOMATIC REGULATIONS RESIDENTIAL POOLS
- 314 Control Connect
- 315 Relay Box
- 315 Dual pH-EV Basic Control Plus
- 316 Control Basic Plus
- 316 Redox Basic EV Plus
- 317 Control Basic Next
- 317 Redox Basic EV Next



- 322 INTRODUCTION
 - 324 pH Expert
- 327 Chlor Expert
- 329 SALT WATER CHLORINATORS
- 330 Ei²
- 332 EiSalt
- 336 eXPERT
- 338 eXO® iQ & eXO® iQ LS
- 338 Hydroxinator® iQ
- 340 eXO® iO
- 342 eXO® iQ LS
- 344 pH Link & Dual Link

- 346 MAGNAPOOL® MAGNESIUM BASED CHLORINATOR
 - 348 Hydroxinator® iQ
 - 350 MagnaPool® Minerals
 - 351 Crystal Clear
- 352 MINERAL PURIFIER
 - 353 Nature² Spa



RESIDENTIAL POOLS WATER TREATMENT SOLUTIONS

- Disinfection management and pH management represent 20% of pool water treatment but 80% of daily in-store enquiries.
- Correctly managing disinfection and pH is then key for a perfect pool experience. AstralPool® offers 4 product families to relieve the pool owners from constraints.

HOW TO CHOSE THE MOST ADAPTED WATER TREATMENT SOLUTION?

Our water treatment product portfolio allows pool owners to adapt their equipment to their needs, from lowering maintenance constraints to increasing bathing comfort, connectivity or environmentally friendly solutions. The chart below will help you chose the best option for your pool.

For an optimal disinfection against pathogens (bacteria, viruses, fungi...), you may combine UV treatment with chlorinated treatment. It delivers a larger efficacy spectrum ensuring pool's water is disintected AND disinfectant.

Water treatment solutions mapping

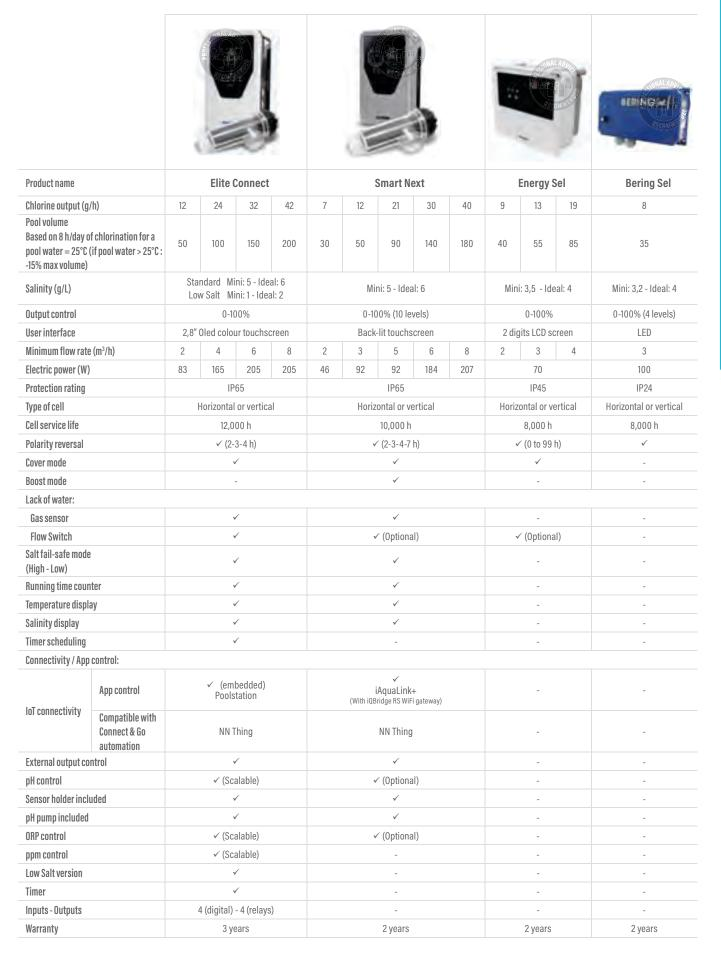


^{*} Depends on product range or model.

^{**} With optional iQBridge RS WiFi gateway.



MODEL COMPARISON



Elite Connect





Standard weight Standard volume





Connected product with built-in Ethernet port and PoolStation app (available on iOS & aOS).

chlorine regulations and built-in pool equipment control.

• NN Thing: Smart control within Fluidra Connect pool automation and NN app (available on iOS & aOS).

+ A connected and evolutive salt water chlorinator platform with pH &

- Scalable control functions with S-Driver® plug-in modules (pH, Rx and Cl ppm).
- 2.8" OLED colour touch screen with enhanced display
- Integrated timer scheduling for all controlled pool features.
- 4 digital inputs and 4 digital outputs (relays) to control filter pump, heater, lighting, etc.
- Equipped with a gas sensor, a flow switch and a compact sensor holder as standard.
- Equipped with high quality electrodes, with a service life of up to 12,000 hours under normal conditions.
- Output control from 0 to 100%.
- pH dosing pump included with pH option.
- Low-salt version (1-2 g/l).
- Optional VSP S-Driver® that can control 3-speed variable speed pumps and backwash piston valves.
- Optional Relay Box to ease the installation between Elite Connect and the controlled pool equipment. See

Code

Standard



















Possibility of upgrading the unit with S-Driver® modules

	Code	Pack	in kg	in m ³
Elite Connect				
Up to 50 m³ 12 g/h	70012	1	6.30	0.047
Up to 100 m ³ 24 g/h	70013	1	8.20	0.047
Up to 150 m ³ 32 g/h	70014	1	9.10	0.047
Up to 200 m ³ 42 g/h	70016	1	9.50	0.047
Elite Connect pH				
Up to 50 m³ pH 12 g/h	70019	1	7.70	0.047
Up to 100 m ³ pH 24 g/h	70021	1	9.50	0.047
Up to 150 m³ pH 32 g/h	70023	1	10.60	0.047
Up to 200 m³ pH 42 g/h	70025	1	10.90	0.047
Elite Connect pH/Rx				
Up to 50 m³ 12 g/h	70031	1	8.15	0.047
Up to 100 m ³ 24 g/h	70032	1	9.95	0.047
Up to 150 m ³ 32 g/h	70033	1	11.05	0.047
Up to 200 m ³ 42 g/h	70035	1	11.35	0.047
Elite Connect pH/ppm				
Up to 50 m³ 12 g/h	70361	1	13.80	0.080
Up to 100 m ³ 24 g/h	70363	1	14.90	0.080
Up to 150 m ³ 32 g/h	70365	1	16.60	0.080
Up to 200 m ³ 42 g/h	70369	1	16.90	0.080
Elite Connect LS				
LS. Up to 50 m ³ 12 g/h	70037	1	6.30	0.047
LS. Up to 100 m ³ 24 g/h	70039	1	8.20	0.047
LS pH. Up to 50 m ³ 12 g/h	70040	1	7.70	0.047
LS pH. Up to 100 m ³ 24 g/h	70042	1	9.50	0.047
LS pH/Rx. Up to 50 m ³ 12 g/h	70047	1	7.80	0.047
LS pH/Rx. Up to 100 m ³ 24 g/h	70048	1	8.90	0.047
LS pH/ppm. Up to 50 m ³ 12 g/h	70371	1	14.90	0.080
LS pH/ppm. Up to 100 m ³ 24 g/h	70372	1	16.60	0.080
Option				
Relay Box	72454	1	9,5	-
S-Driver® modules				
SD-pH	70049	1	0.80	0.06
SD-Pump (pH)	70054	1	0.80	0.06
SD-ORP	70051	1	0.80	0.06
SD-PPM	70052	1	6.00	0.051
0.00	70.474	4	0.00	0.000





SD-VSP





73471



0.002

0.80

70049 70054

70051

70052

73471







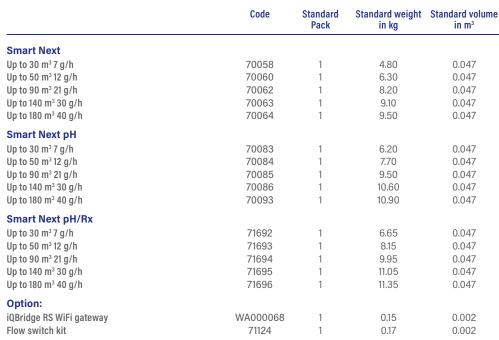




+ A salt water chlorinator with optional pH and ORP automated control.

DESCRIPTION

- Smart Next is available as a salt water chlorinator, or with regulations: pH only or pH & ORP for chlorination control.
- · Equipped with a gas sensor (optional flow switch) and compact sensor holder (pH and pH/Rx options) as standard.
- Monitors temperature and salinity.
- Equipped with high quality electrodes, with a service life of up to 10 000 hours under normal conditions.
- Output control from 0 to 100%.
- pH dosing pump included with pH and pH/Rx options.
- 24h Boost mode.
- "Bio pool" mode with specific pH & ORP setpoint thresholds.
- NN Thing: Smart control within Fluidra Connect pool automation and NN app (available on iOS & aOS).
- New: Now controllable via the iAquaLink+ app with the addition of the iQBridge RS WiFi gateway (available separately as an option).





pH accessories (provided with pH & pH/Rx models)



ORP accessories (provided with pH/Rx models)









AquaLink®



Optional iQbridge RS WiFi gateway for remote control with iAquaLink+ app









DID YOU KNOW?

Bring connectivity with iQBridge RS

Smart Next can be remotely controled with iAquaLink+ free app using the optional iQBridge RS for anytime & anywhere management. iQBridge RS is a plug & play WiFi gateway to easily connect Smart Next to the homeowner WiFi network and benefit from iAquaLink+ app control experience.

See "Internet of Pools" section for more details about iQBridge RS and iAquaLink+ app benefits.

Which models?

All Smart Next manufactured starting 2023. The power pack is equipped with a dedicated plug to connect iQBridge RS. Simply look for the "iAquaLink+ compatible" sticker on the Smart Next carton.

Energy Sel





Self-cleaning salt water chlorinator thanks to polarity reversal. Flat screen design. Easy to install and use. On / off push button located in the lower part to avoid involuntary disconnections. It is recommended for pools up to 85 m³. Relay for automatic cover. Optional flow switch (code 300227 includes D.63 collar; code 300228 includes D.50 collar).







		Code	Standard Pack	Standard weight in kg	Standard volume in m³
	Chlorine output:				
Up to 40 m ³	9 g/h	71650	1	3.50	0.025
Up to 55 m ³	13 g/h	71651	1	3.65	0.025
Up to 85 m ³	19 g/h	71652	1	3.70	0.025

Sel Clear

ASTRALPOOL A

DESCRIPTION

Self-cleaning salt water chlorinator thanks to polarity reversal. Easy to install and use. It is recommended for pools up to 85 m³. Relay for automatic cover. Optional flow switch (code 300227 includes D.63 collar; code 300228 includes D.50 collar).



		Code	Standard Pack	Standard weight in kg	Standard volume in m³
	Chlorine output:				
Up to 40 m ³	9 g/h	54041	1	3.50	0.025
Up to 55 m ³	13 g/h	54042	1	3.65	0.025
Up to 85 m ³	19 g/h	54043	1	3.70	0.025

BERING

Bering Sel

ASTRALPOOL A

DESCRIPTION

Self-cleaning salt water chlorinator thanks to polarity reversal. For pools up to 35 m³. Compact design. Manual output adjustment (from 0 to 100%). 3 indicators: solid green = running, solid red = in standby mode, flashing red = failure (lack of water, lack of salt).





		Code	Standard Pack	Standard weight in kg	Standard volume in m ³
	Chlorine output:				
Up to 35 m ³	8 g/h	64315	1	6.0	-



Salt test kit

ASTRALPOOL A

DESCRIPTION

Salt test strips for checking salt levels. Salt levels must be checked on a regular basis as the water is renewed.

	Code	Standard Pack	Standard weight in kg	Standard volume in m³
Salt test strips bottle	07937	1	0.8	0.001



SALI WATER ELECTROLYSIS - RESIDENTIAL POOL

Earthing anode



ASTRALPOOL

DESCRIPTION

Easy-to-install stainless steel earthing anode to remove roaming curents that might be present with salt water. Provided with saddle clamp kit.

	Code	Standard Pack	Standard weight in kg	Standard volume in m ³
For Ø 50 mm	25894	1	0.6	0.001
For Ø 63 mm	25895	1	0.6	0.001



Elite Connect electrodes



	Code	Standard Pack	Standard weight in kg	Standard volume in m³
Elite Connect 12 electrode (Codes 70012 / 70019 / 70031 / 70361)	60588	1	-	-
Elite Connect 24 electrode (Codes 70013 / 70021 / 70032 / 70363)	60589	1	-	-
Elite Connect 32 electrode (Codes 70014 / 70023 / 70033 / 70365)	60594	1	-	-
Elite Connect 42 electrode (Codes 70016 / 70025 / 70035 / 70369)	70316	1	-	-
Elite Connect 12 LS electrode (Codes 70037 / 70040 / 70047 / 70371)	70317	1	-	-
Elite Connect 24 LS electrode (Codes 70039 / 70042 / 70048 / 70372)	70318	1	-	-



Smart Next electrodes



	Code	Standard Pack	Standard weight in kg	Standard volume in m³
Smart Next 7 electrode (Codes 70058 / 70083 / 71692 / 74081)	60595	1	-	-
Smart Next 12 electrode (Codes 70060 / 70084 / 71693 / 74082)	60596	1	-	-
Smart Next 21 electrode (Codes 70062 / 70085 / 71694 / 74083)	70312	1	-	-
Smart Next 30 electrode (Codes 70063 / 70086 / 71695 / 74084)	70314	1	-	-
Smart Next 40 electrode (Codes 70064 / 70093 / 71696 / 74085)	70315	1	-	-



_



	Code	Standard Pack	Standard weight in kg	Standard volume in m³
Electrode 30: up to 40 m ³	54051	1	0.35	0.0055
Electrode 55: up to 55 m ³	54052	1	0.44	0.0055
Electrode 95: up to 85 m ³	54053	1	0.50	0.0055

Energy Sel / Sel Clear electrodes



Bering Sel electrode

ASTRALPOOL A	AST	RΔI	I PO	OΙ	A
--------------	-----	-----	------	----	---

	Code	Standard Pack	Standard weight in kg	Standard volume in m³
Electrode: up to 35 m³	72889	1	0.5	0.0070

MODEL COMPARISON









Product name		Neolysis	2	Heliox UV LP SS Heliox UV LP PE				Lyriox UV-C										
Туре	Hyb	rid UV + elec	trolysis	UV treatment			UV treatment			UV treatment								
Power range (rated UV Watt)	48	56	56	48	56	90	150	48	56	75	90	15	25	30	50	55	75	110
Chlorine output (g/h electrolysis)	12	24	32			_				_					-			
Salinity (g/L)	Standa Low S	ord Mini: 5 - alt Mini: 1 -	Ideal: 6 Ideal: 2			-				-					-			
Max pool volume (m³). Based on 8 h/day filtration for a pool water = 25° C (if temp > 25° C : - 15° M max volume)	50	100	150	50	60	90	140	50	60	75	90	15	25	30	50	55	75	110
Flow rate (m³/h for 30 mJ/cm² UV efficiency)	10	14	18	10	14	25	30	10	14	20	25	2	2	4	5	8	10	15
				U	/ reacto	r												

UV reactor

Body material	Polyethylene (PE)	AISI 316L Stainless Steel	Polyethylene (PE)	PVC
Compatible with salt water	✓	-	✓	✓
Max pressure (bar)	3,0	3,0	3,0	2,5
UV lamp service life (hours)	13.000	13.000	13.000	9.000
Electrolysis electrode service life (hours)	12.000	-	-	-

Power pack / Ballast casing

User interface	2,8" Oled touchscreen	LCD screen(s)	LCD screen(s)	-
UV lamp running time counter	✓	✓	✓	Reminder label
Ballast type	Integrated	Integrated	Integrated	Integrated
pH control	✓ (scalable)	√(depends on model)	√(depends on model)	-
pH dosing pump included	✓	✓	✓	-
Sensor holder included	✓	✓	✓	-
ORP control	✓ (scalable)	✓ (depends on model)	✓ (depends on model)	-
Timer schedules	✓	-	-	-
Polarity reversal	✓ (2-3-4 h)	-	-	-
Cover mode .	✓	-	-	-
Flow switch	✓	✓	✓	-
External output control	✓	-	-	-
Iputs - Outputs	4 (digital) - 4 (relays)	-	-	-

Connectivity / App control

	App control	✓ (embedded) Poolstation	-	-	-
IoT connectivity	Compatible with Connect & Go automation	NN Thing	-	-	-
Warranty		3 years	2 years	2 years	2 years



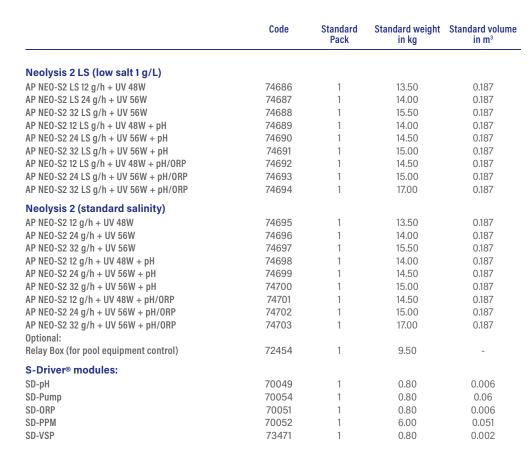
- + Neolysis 2 is the most advanced water treatment from AstralPool. It is a patented hybrid sanitation system combining UV treatment with salt water electrolysis to deliver an unrivalled efficiency against pathogens.
- + A connected and eco-friendly hybrid system with pH & chlorine regulations and built-in pool equipment control.







- · Water suitable for watering.
- Hybrid disinfection based on UV and electrolysis.
- Unbeatable water quality.
- · Sustainable and healthier treatment.
- · Connected product (Poolstation app) with pool equiplment control capability (4 inputs & 4 outputs).
- UV LP high quality lamps (13,000 h).
- High quality electrolysis electrodes (12,000 h).
- · Patented process.
- Optional Relay Box to ease the installation between Neolysis 2 and the controlled pool equipment. See page 315.























Possibility of upgrading the unit with S-Driver® modules



70049







70051

70052

73471

+ Heliox UV LP systems (LP = Low Pressure) are designed to be used in residential pools. They work on a wavelength of 254 nm, which is ideal for removing microorganisms. They will enable you to benefit from the latest ultraviolet light technology in the field of water treatment.

DESCRIPTION

- Stainless steel and polyethylene versions.
- Double lamp version (LP30 and LP30+).
- Plastic injection power box.
- Fluidra technology (design and manufacturing).
- Lamp "ON" indicator.
- Electronic counter for working time and ignitions (lamp lifetime control).
- Flow switch (optional, included in LP+ versions).
- LP+ versions come with a built-in pH/ORP controller (complete package).
- LP+ versions come with a flow switch, pH/ORP sensors and sensor holder (dosing pumps not included).











	Code	Standard Pack	Standard weight in kg	Standard volume in m³
Heliox UV LP S.S. (Stainless Steel)				
Heliox UV LP 10	52206	1	11.80	0.153
Heliox UV LP 14	52207	1	12.00	0.153
Heliox UV LP 25	52208	1	15.00	0.187
Heliox UV LP 30	52209	1	15.60	0.187
Version with pH/ORP Control (LP+)				
Heliox UV LP 10 +	52210	1	12.10	0.153
Heliox UV LP 14 +	52211	1	12.40	0.153
Heliox UV LP 25 +	52212	1	16.00	0.187
Heliox UV LP 30 +	52213	1	16.50	0.187







Heliox UV LP PE (PolyEthylene)

ASTRALPOOL 🖍

	Code	Standard Pack	Standard weight in kg	Standard volume in m³
Heliox UV LP PE (Polyethylene)				
Heliox UV LP P10	52214	1	7.90	0.153
Heliox UV LP P14	52215	1	8.10	0.153
Heliox UV LP P20	52216	1	9.20	0.187
Heliox UV LP P25	52217	1	9.60	0.187
Version with pH/ORP Control (LP+)				
Heliox UV LP P10 +	52218	1	8.10	0.153
Heliox UV LP P14 +	52219	1	8.30	0.153
Heliox UV LP P20 +	52220	1	10.80	0.187
Heliox UV LP P25 +	52221	1	11.15	0.187

TECHNICAL F	LATOTILS								
Material	Code	Model	Code	Model	Flow rate (30 mJ/cm ²)	Num. lamps	Rated / UV-C power	Total height (mm)	Ø reactor
Stainless steel	52206 & 52210	UV LP 10	52210	UV LP 10+	10 m³/h	1	48 / 13 W	790	204
Stainless steel	52207 & 52211	UV LP 14	52211	UV LP 14+	14 m³/h	1	56 / 18 W	790	204
Stainless steel	52208 & 52212	UV LP 25	52212	UV LP 25+	25 m³/h	1	90 / 30 W	1033	204
Stainless steel	52209 & 52213	UV LP 30	52213	UV LP 30+	30 m³/h	2	2 x 75 / 2 x 25 W	1033	204
PE	52214 & 52218	UV LP P10	52218	UV LP P10+	10 m ³ /h	1	48 / 13 W	735	200
PE	52215 & 52219	UV LP P14	52219	UV LP P14+	14 m³/h	1	56 / 18 W	735	200
PE	52216 & 52220	UV LP P20	52220	UV LP P20+	20 m³/h	1	75 / 25 W	978	200
PE	52217 & 52221	UV LP P25	52221	UV LP P25+	25 m³/h	1	90 / 30 W	978	200











- + Affordable & sustainable UV-C treatment solution for pools & spas.
- + Eco-friendly sanitation : drastically reduces the use of residual disinfection products.
- + Compact & easy to install.

DESCRIPTION

- Corrosion free: 100% made of PVC, hence suitable for use in combination with salt water
- Integrated ballast casing
- Also exists in a compact U-shape version for easier installation (50W model)
- UV-C high quality lamps (9 000 h).
- Provided with 50mm or 63mm unions (depending on model) to ease installation.



Code	Standard Pack	in kg	in m ³
82100	1	_	-
82101	1	-	-
82102	1	-	-
82103	1	-	-
82104	1	-	-
82105	1	-	-
82106	1	-	-
	82100 82101 82102 82103 82104 82105	82100 1 82101 1 82102 1 82103 1 82104 1 82105 1	Pack in kg 82100 1 - 82101 1 - 82102 1 - 82103 1 - 82104 1 - 82105 1 -










TECHNICAL F	EATURES					
Code	Flow rate for 30 mJ/cm ² (m ³ /h)	Max. flow rate (m³/h)	Rated UV-C power (Watt)	Piping Connection	Reactor material	Lamp service life
82100	2	7	15	50mm	PVC	9 000 h
82101	2	10	25	50mm	PVC	9 000 h
82102	4	15	30	50mm	PVC	9 000 h
82103	5	15	50	50mm	PVC	9 000 h
82104	8	20	55	50mm	PVC	9 000 h
82105	10	25	75	63mm	PVC	9 000 h
82106	15	25	119	63mm	PVC	9 000 h













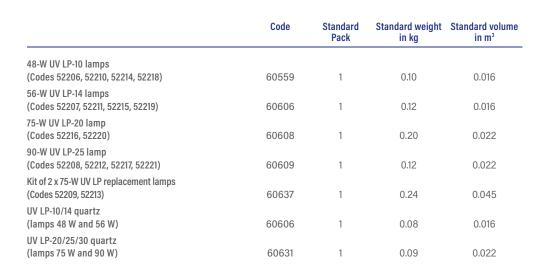
Neolysis & Neolysis 2 electrodes



	Code	Standard Pack	Standard weight in kg	Standard volume in m³
12 gr/h Neolysis LS electrode	61116	1	0.88	0.064
24 gr/h Neolysis LS electrode	61117	1	1.15	0.064
32 gr/h Neolysis LS electrode	61118	1	1.85	0.064
12 gr/h Neolysis (6 gr/l) electrode	67807	1	0.70	0.064
24 gr/h Neolysis (6 gr/l) electrode	67808	1	1.00	0.064
32 gr/h Neolysis (6 gr/l) electrode	67809	1	1.70	0.064

Heliox UV LP lamps







PH & CHLORINE AUTOMATIC REGULATIONS - RESIDENTIAL POOLS

MODEL COMPARISON



ASTRALPOOL ∧









Control Connect



DESCRIPTION

A fully automated multi-parameters control unit for a balanced and disinfected swimming pool. A range of models suitables to different needs with either pH & ORP automatic regulations and dosing or pH & PPM free chlorine automatic regulations.

- Connected product using built-in Ethernet port and PoolStation app (available on iOS & aOS).
- NN compatible: Smart control within Fluidra Connect pool automation and NN app (available on iOS &
- Available in stand-alone version (code 71537) or in a complete panel version with low flow chamber (codes 71538 & 71539).
- 2.8" TFT colour touchscreen.
- 4 digital inputs and 4 digital outputs (relays) to control the filter pump, heat pump, lighting, refill system,
- Water temperature reading as standard.
- Equipped with a flow switch as standard.
- Equipped with dedicated outputs for pH & chlorine dosing pumps.
- pH and chlorine dosing pumps NOT included to give maximum flexibility depending on pool type. Kit 70054 can be used (1.5 L/h peristaltic pumps).





	Code	Standard Pack	Standard weight in kg	Standard volume in m³
pH / ORP / Temp. stand-alone pH / ORP / Temp. complete panel pH / PPM / Temp. complete panel	71537 71538 71539	1 1 1	5.85 6.85 6.85	0.047 0.079 0.079
Optional: SD-Pump Relay Box (for pool equipment control)	70054 72454	1 1	0.80 9.50	0.06
S-Driver® modules: SD-VSP	73471	1	0.80	0.002



70054



72454



73471



71537 pH/ORP/Temp. stand-alone



71538 pH/ORP/Temp. complete panel



71539 pH/PPM/Temp. complete panel



Elite Connect, Neolysis 2, Control Connect









DESCRIPTION

Pre-wired cabinet that facilitates the installation between Elite Connect, Neolysis 2 or Control Connect and the pool equipment that can be controlled using 4 power outputs (filter pump, heater, lighting, etc.). See Elite Connect on page 304, Neolysis 2 on page 309 and Control Connect on page 314.

- IP55 watertight casing.
- All outputs are protected by a fuse.
- · Control features :
- 1 x 230 Vac output for:
- Filter pump up to 3 HP
- Or any device up to 10A / 2.3 kW
- 3 x 230 Vac outputs for:
- Filter pump up to 1/3 HP
- Any device up to 6.5A / 1.5 kW

	Code	Standard Pack	Standard weight in kg	Standard volume in m³
Relay Box	72454	1	9.5	-





Dual pH-EV Basic Control Plus



DESCRIPTION

The DUAL pH-EV Basic Control Plus dosing device has been specifically designed for automatically controlling pH and ORP levels. It is a must in home spas and pools. It can work with a salt chlorinator or chlorine tablets, as it has relay output for enabling the chlorinator, in addition to controlling a pool's pH levels though a peristaltic pump.

Small in size, it comes with all of the components required for proper installation. Depending on the device that has been connected, the control function can be set to the ON-OFF setting or proportional setting (ideal for solenoid valves).

General technical features

- Automatic pH or redox control and dosing system.
- Measurement range of 0-14 (pH) and 0-100 mV (redox).
- Includes full installation kit comprising a pH and Redox sensor, sensor holder, standard solutions, suction and blow pipes and suction- and blow-pipe fittings.
- ABS casing with IP65 protection rating.
- Digital screen that gives pH, redox (ORP) and temperature (optional Pt100) readings
- Remote on-off input (230 VAC) that keeps display lit up for calibration and programming.
- Chemical product level inlet.
- · Alarm relay.

	Code	Standard Pack	Standard weight in kg	Standard volume in m³
Dual pH-EV Basic Control 1.5 l/h compatible with Fluidra Connect (includes sensors)	66180	1	-	_
SPA pH-EV 0.4 I/h Dual Basic Control compatible with Fluidra Connect (includes sensors)	66181	1	-	-
Optional				
PT100 sensor	66758	-	-	-
Flange for PT100	66759	-	-	-



Control Basic Plus







Check sensors and installation kit on page

DESCRIPTION

Small in size, it has been designed to prevent siphoning, require little maintenance, be easy to install and is protected from the spraying of chemical products. The device automatically measures and checks a pool's pH

Supplied without sensors or calibration solutions. Installation kit included.

- Plastic housing with IP-65 protection rating
- Backlit LCD display comprising 2 lines and 16 characters.
- Self-calibration of sensors.
- · Quality control of sensors.
- Dosing pause during alarms and notification by a blinking LED.
- Proportional dosing.
- · Adjustable set point.
- Flow rate: 1,5 l/h or 5 l/h.
- Back pressure: 1.5 bar.
- pH measurement range: 0.00 to 14.00.
- Redox measurement range: -999 to + 999 mV.
- · Switch.
- · Alarm relay.
- Minimum chemical product level input.
- PT100 temperature inlet (optional sensor).

	Code	Standard Pack	Standard weight in kg	Standard volume in m ³
Control Basic 1,5 l/h	66159	1	2.2	0.01
Control Basic 5,0 l/h	66160	1	2.2	0.01
pH sensor with calibration solutions	36004	1	0.4	0.001
Redox sensor with calibration solutions	36005	1	0.3	0.001
Optional				
PT100 sensor	66758	-	-	-
Flange for PT100	66759	-	-	-





Check sensors and installation kit on page

Redox Basic EV Plus



DESCRIPTION

Small in size, it has been designed to prevent siphoning, require little maintenance, be easy to install and is protected from the spraying of chemical products. Recommended for use with any chlorinator without ORP

Supplied without sensors or calibration solutions. Installation kit included.

- Plastic housing with IP-65 protection rating
- Backlit LCD display comprising 2 lines and 16 characters.
- Self-calibration of sensors.
- · Quality control of sensors.
- Dosing pause during alarms and notification by a blinking LED.
- Proportional dosing.
- Adjustable set point.
- Redox measurement range: -999 to + 999 mV.
- Switch.
- Alarm relay.
- Output relay for external component.
- Minimum chemical product level input.
- PT100 temperature input (optional sensor).

	Code	Standard Pack	Standard weight in kg	Standard volume in m³
Redox Basic EV Plus, sensor not included	66161	1	2.1	0.01
Redox sensor with calibration solutions	36005	1	0.3	0.001
Optional				
PT100 sensor	66758	-	-	-
Flange for PT100	66759	-	-	-





Control Basic Next



DESCRIPTION

The Control Basic Next device has been specifically designed for the automatic control of pH and redox levels. It can be set to control whichever of these two functionalities is required.

It is the most simple control and dosing device in the market. Small in size, it has all of the components required for immediate installation.

General technical features

- Automatic pH or redox control and dosing system.
- Measurement range of 0-14 (pH) and 0-100 mV (redox).
- It comes with a full installation kit, made up of a pH or redox sensor (depending on the model), a sensor holder, standard solutions, suction and blow pipes, and suction and blow pipe fittings.
- ABS casing with IP65 protection rating.
- Digital display screen for both pH and redox readings.
- Remote on-off input (230 VAC) that keeps display lit up for calibration and programming.

	Code	Standard Pack	Standard weight in kg	Standard volume in m³
Control Basic pH 1.5 I/h NEXT (pH sensor included)	66162	1	-	-
Control Basic pH 3 l/h NEXT (pH sensor included)	66336	1	-	-
Control Basic ORP 1.5 I/h NEXT (ORP sensor included)	66163	1	-	-
Control Basic ORP 3 I/h NEXT (ORP sensor included)	66337	1	-	-
Control Basic pH 0.4 I/h NEXT SPA (pH sensor included)	66156	1	-	-
Control Basic ORP 0,4 I/h NEXT SPA (ORP sensor included)	66157	1	-	-



Redox Basic EV Next



DESCRIPTION

The Redox Basic EV Next device has been specifically designed for automatically controlling ORP levels. It is the most simple control and dosing device in the market. Small in size, it has all of the components required for immediate installation.

It can work with a salt chlorinator, a simple dosing pup or even chlorine tablets thanks to its relay output automatically enabling the sanitation feature when needed.

General technical features

- Automatic redox control and dosing system.
- Measurement range of 0-1000 mV.
- It comes with basic installation kit, made of an ORP sensor, a sensor holder and standard buffer solution (no piping kit as device is made to control a separate sanitizer appliance).
- · ABS casing with IP65 protection rating.
- Digital screen that gives redox readings.
- Remote on-off input (230 VAC) that keeps display lit up for calibration and programming.

	Code	Standard Pack	Standard weight in kg	Standard volume in m³
Redox Basic EV Next Includes redox sensor	66174	1	-	-

Installation kit	0	ě	D	€	ě	Sensors kits		September 3	
Control Basic Next						pH sensor with calibration solutions (Code: 36004)			
Redox Basic EV next						Redox sensor with calibration solutions (Code: 36005)		-	

Bracket for mounting above tank

DESCRIPTION

Optional support for mounting the OPTIMA series and pH Basic horizontally; for example, above chemical

Code	Standard Pack	Standard weight in kg	Standard volume in m³
36830	1	0.1	0.002



Peristaltic dosing pumps

ASTRALPOOL

DESCRIPTION

90/260V 50/60 Hz electrical connection.

The installation kit includes:

- Transparent glass-type flexible 2-m PVC suction pipe.
- Semi-rigid white polyethylene 2-m return pipe.
- 3/8" BSP m. injection valve.
- Pool floor filter.

	Code	Standard Pack	Standard weight in kg	Standard volume in m³
Peristaltic pump 4 l/h (3 bar)	57179	1	-	-
Peristaltic pump 12 l/h (1 bar)	57178	1	-	-



Polyethylene cylindrical tanks

ASTRALPOOL A

ASTRALPOOL 🔨

DESCRIPTION

To hold chemicals for dosage pumps.


Manual stirrer

	Code	Standard Pack	Standard weight in kg	Standard volume in m³
Capacity: 125 l	01314	1	4.5	0.120
Capacity: 250 I	01315	1	10.0	0.390
Capacity: 350 I	01316	1	14.0	0.510
Capacity: 500 I	01317	1	21.5	0.760
Capacity: 1000 I	28831	1	-	-
		-		



DESCRIPTION

For Polyethylene tanks.













Floating dispenser





36620 69668

DESCRIPTION

Allows for dosing and easy chemical product handling in the pool.



	Code	Standard Pack	Standard weight in kg	Standard volume in m³
Shark Series Floating dispenser for 200 g tablets	36620	12	8.0	0.14
Blue Line Dispenser with tablet level indicator	69668	12	3.8	0.067
Basic Line Floating dispenser for 200 g tablets Floating dispenser for 20 g tablets	38630 38629	12 12	4.0 4.0	0.079 0.030



Dossi-5 and Dossi-10 in-line

Bromine feeders

ASTRALPOOL A

DESCRIPTION

Bromine dispenser. Manufactured from unalterable plastic materials (ABS). With regulation valve, manual purge, Venturi automatic depression purge, and opening key. For pools up to 45 m³ with the Dossi-5 dispenser and up to 90 m³ Dossi-10 dispenser. Connections 1½". Ø 200 mm.

	Code	Standard Pack	Standard weight in kg	Standard volume in m³
Dossi-5 in-line. Height 486 mm Approximate capacity: 5 kg of tablets	21438	1	3.7	0.031
Dossi-10 in-line. Height 725 mm	21439	1	4.8	0.049
Approximate capacity: 10 kg of tablets				



Dossi-5 and Dossi-10 off-line

Chlorine and bromine feeder

ASTRALPOOL 🔨

DESCRIPTION

Bromine and chlorine feeder. Manufactured from unalterable plastic materials (ABS). Approximate capacity: 5 kg of tablets for Dossi-5 and 10 kg for Dossi-10. Supplied with two valves in order to stop the water flow. Height 486 mm and Ø 200 mm. Connections Ø 20 mm.

	Code	Standard Pack	Standard weight in kg	Standard volume in m³
Dossi-5 off-line for pools up to 100 m ³	01413	1	3.7	0.031
Dossi-10 off-line for pools up to 200 m ³	43998	1	4.86	0.048

TECHNICAL FEATURES					
	Volume of chlorine-treated pools	Volume of bromine-treated pools			
Dossi 5	20 m³ - 80 m³	4 m³ - 50 m³			
Dossi 10	20 m³ - 160 m³	4 m³ - 100 m³			



DOSING EQUIPMENT

3.5 kg Dossi-3

Chlorine and bromine feeder

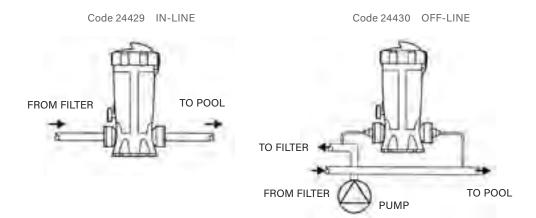




DESCRIPTION

Chlorine and bromine feeder. Manufactured from unalterable plastic materials (ABS). Approximate capacity: 3.5~kg of tablets. Lid closing with double safety system. Easy to operate regulation valves. For pools up to $60~m^3$ with Chlorine and up to $30~m^3$ with bromine. Height: 405~mm.

	Code	Standard Pack	Standard weight in kg	Standard volume in m³
Dossi-3 in-line For direct connection to pipework with 1½" connectors	24429	1	1.81	0.03
Dossi-3 off-line For by-pass connection with flexible tube	24430	1	1.90	0.031



WATER METERS & CONTROL DEVICES

Woltmann type turbine

flow meter











Axial turbine meter, Woltmann type, direct reading on numbered rollers. Dry dial counter, with magnetic drive. Clockwork and easily removable turbine.

Pre-equipment of pulse transmitter with plug and play system, with non-configurable pulse emitter. Meters between DN50 and DN125: 1 pulse each 100 liters and between DN150 and DN200: 1 pulse every 1000 litres. Ask for other configuration.

- No need for rectilinear sections, neither at the entrance nor at the exit of the meter. U0-D0.
- High precision in the measurement Metrology R160 horizontal position and vertical R100.
- Vacuum sealed dial(IP68).
- Cold water use 0,1 30°C.
- The Predator water meter can reach up to 16 bar.
- Potable water and irrigation type certificate.
- · Easy installation of the pulse emitter.
- Pulse transmitter cable not included (code 71721).

Code	Standard Pack	Standard weight in kg	Standard volume in m ³
71714	1	-	-
71715	1	-	-
71716	1	-	-
71717	1	-	-
71718	1	-	-
71719	1	-	-
71720	1	-	-
71721	1	-	-



Electrically driven plastic valves - Nylon







- Made of plastic with reinforced nylon.
- Stainless steel spring and screws.
- Working pressure 0.7 10 bar
- 2-way solenoid, internal control, 24 VAC /50Hz.



	Code	Standard Pack	Standard weight in kg	Standard volume in m³
11/2" connections	56115T	1	1.0	-
2" connections	56116T	1	0.7	-
3" connections	57641	1	1.1	-

24 Volt solenoids





DESCRIPTION

To install in electric valves.

	Code	Standard Pack	Standard weight in kg	Standard volume in m³
24 VAC Solenoid for valve 57641	56699	1	-	-
24 VAC Solenoid for 56115T and 56116T	56699T	1	-	-



5 RANGES OF WATER TREATMENT PRODUCTS

Water is an unstable and continually changing element, particularly in a swimming pool. Physico-chemical treatment of the water is therefore necessary to make it healthy, clear, balanced, disinfected and antibacterial.

Zodiac® offers 5 product families to free swimming pool owners from the burdens of water treatment:

- Stand-alone pH regulators to provide the optimum pH whatever the type of disinfection used,
- Stand-alone ORP regulators to manage chlorine disinfection automatically,
- Easy-to-Install, long-lasting and upgradeable salt chlorinators (specific models with regulations, or optional add-ons regulation modules on certain models), offered in 3 different levels of range,
- Patented exclusive MagnaPool® solution for a complete magnesium-based chlorination, focused on water clarity, bathing comfort
 and the environment (see specific pages),
- Nature² mineral purifier for spas disinfection with less chlorine.

POSSIBLE COMBINATIONS OF THE DIFFERENT SYSTEMS

Disinfection Water disinfection that adapts to every need and every budget. eXPERT **Chlor Expert** Ei² EiSalt eX0® iQ eX0® iQ LS Hydroxinator® iQ Standard, with pH or with pH/ORP regulations pH regulation The basis of water treatment, adapted to each Zodiac® disinfection or chlorinator solutions. pH Expert pH Link **Dual Link**

(pH/ORP)





PH REGULATION SYSTEMS

For perfect water balance

Zodiac pH regulation systems incorporate proportional dosing technology to **maintain an ideal pH automatically** for the comfort of bathers. For optimal water balance, it includes a function to adjust injection cycles depending on the total alkalinity (TAC) of the water. **A choice of 3 settings is available:**

Low alkalinityTAC < 10 °f (100 ppm CaCO₃)

Standard alkalinity
Default setting

EXCLUSIVE AUTO-ADAPTIVE DOSING

Pool with high pH - Acid dosing

High alkalinity TAC > 15 °f (150 ppm CaCO₃)

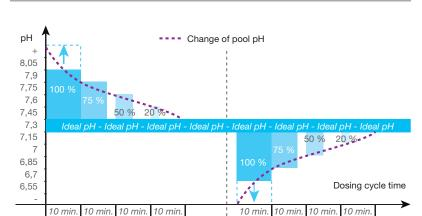
Pool with low pH - Alkaline dosing

> SAFE, AUTO-ADAPTIVE OPERATION

Depending on the value measured by the sensor, Zodiac® pH regulation systems automatically adjust the pH of the swimming pool up or down, using a peristaltic dosing pump.

The dosing time depends on the difference between the pH of the swimming pool and the ideal pH (set point value). The water balance in the swimming pool is maintained at the desired value without taking any action.

Zodiac® pH regulation systems are equipped with an exclusive overdosing safety device (called '0FA') to prevent excessive injection. The safety device is adjustable and operates in 3 steps to determine whether or not it is necessary to inject correcting product.



> FOR GREATER COMFORT

For the comfort of bathers, the pH of the swimming pool must be kept between 7.0 and 7.6:

- · Below this, the water is aggressive.
- Above this, larger doses of disinfectant are needed to maintain healthy water and combat the growth of algae.
- The ideal pH for the swimming pool water is also the average pH of the human body, and more especially the blood, which is between 7.35 and 7.45.

ACID IDEAL Installation to eyes and skin Corrosion of metal equipment Perfect bathing comfort. ACID IDEAL Atkaline Attention of disinfection efficiency Installation to eyes and skin Limescale disposits

DID YOU KNOW?

The pH must be controlled and adjusted, whatever the disinfection system used. As a result, Zodiac pH regulation systems can be used in all types of pools.











- + Automatic pH regulation
- + Accurate dosing
- + Anti-overdose protection









pH Sensor Buffer solutions kit Plumbing kit Wall mounting kit Suction Pipe

FOR WHICH POOL?	
Model	pH Expert
Volume of treated water (temperate climate)	150 m³
Dosage	Acid or alkaline
DESCRIPTION	

DESCRIPTION	
Model	pH Expert
Standard Model	W500708
User interface	1-line, backlit LCD screen
Languages	6 (FR-EN-ES-DE-IT-NL)
Calibration	Semi-automatic, 1 or 2 step(s) (Buffer solutions kit included)
Setpoints	Factory setting: pH = 7,4
Sensor position	Vertical
Safety	Configurable 'OFA' three-level over-feed alarm (settings from 0 to 6 h, default 4 h) Level sensor on intake pipe (equipped with anti-fumes cap)

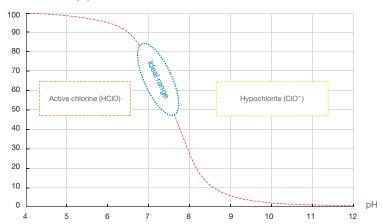
TECHNICAL SPECIFICATIONS				
Model	pH Expert			
Sensor type pH or ORP	Combined sensor, simple-junction and simple-porous, Ø12 mm glass body			
Reading scale	0,0 - 14,0 pH			
Reading accuracy	0,1 pH			
Sensor Tolerances	0-60 °C, water speed ≤ 2 m/s			
Maximum counter pressure (injection point)	1,5 bar			
Peristaltic pH pump flow	1,5 L/h			
ixing collar**	For 50 mm pipes (standard) or 63 mm (accessory)			
Protection index	IP65			
Size (I x h x p)	19,5 x 23,6 x 8,5 cm			
Power supply	220-240 VAC / 50-60 Hz			

^{*} Excluding consumable parts that have 1 year warranty (buffer solutions, peristaltic tube, one-way valve) ** not needed if the "POD Kit" option is used.



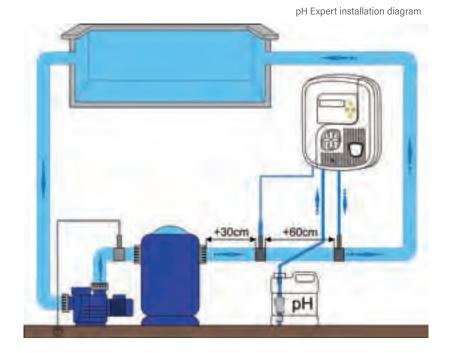
pH value is essential to maintain chlorine effectiveness:

Chlorine effectiveness (%)



ΙΝΟΤΑΙΙ ΔΤΙΩΝ

- The sensor must be placed more than 30 cm before or after any elbow fittings (otherwise, use the Pod Kit)
- The sensor must be installed vertically (maximum tolerance: 45°) Its cable (BNC type) is 5 m long.
- It is recommended to ground the pool water, so as to avoid parasitic currents.



OPTIONAL ACCESSORIES			
POD Kit	63mm saddle clamp	pH 4 and pH 7 buffer solutions (x6 + x6)	Earthing anode
R0534900	R0839600	R0824400	R0673800



ORP REGULATION SYSTEMS

For automated chlorination

Zodiac ORP regulation systems incorporate proportional dosing technology to **maintain an ideal chlorine level automatically** for the comfort of bathers. It uses the "ORP" method (also called Redox), otherwise known as measuring the "disinfectant capacity of the water".

> SAFE, AUTO-ADAPTIVE OPERATION

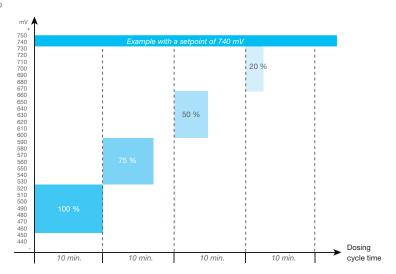
Depending on the ORP value measured by the sensor, Zodiac® ORP regulation systems will automatically adjust the chlorine level using a peristaltic dosing pump.

The dosing time depends on the difference between the ORP value of the swimming pool water and the optimum value (set point value). The quantities of liquid chlorine injected are automatically adjusted to meet the demand for disinfection.

Zodiac® ORP regulation systems are equipped with an exclusive overdosing safety device (called 'OFA') to prevent excessive injection.

The safety device is adjustable and operates in 3 steps to determine whether or not it is necessary to inject liquid chlorine.

EXCLUSIVE AUTO-ADAPTIVE DOSING



> FOR GREATER COMFORT

- For the comfort of bathers, the ORP level of the water must be between 600 mV and 750 mV; this is equivalent to about 1.0 mg/L free chlorine at pH 7.4 (variable depending on the stabiliser concentration).
- To maintain optimum water quality, the pH regulation system (pH Expert) is the essential partner to the ORP regulation system. **In this case the** 'PODkit' will be the ideal option for a simple installation and accurate measurement.



DID YOU KNOW?

ORP (and by extrapolation, the chlorine level) can vary depending on several parameters.

For optimum treatment, 5 values must be met:

- pH = 7.0 to 7.6
- TAC (alkalinity) = 8 to 15 °f (or 80 to 150 ppm CaCO $_3$)
- Cyanuric acid (stabilizer) < 30 ppm
- Water temperature = 20°C to 28°C
- Borehole water and rainwater prohibited

It is essential to check and adjust these parameters, as necessary, to ensure optimum operation of the ORP regulation system.





AUTOMATICAL REGULATORS

Chlor Expert



- + Automatic chlorine regulation
- + Accurate dosing
- + Anti-overdose protection







ACCESSORIES	INCLUDED IN THE PA	CK		
	Ser security	160	11	7
ORP Sensor	Buffer solutions kit	Plumbing kit	Wall mounting kit	Suction Pipe

Model	Chlor Expert	
Volume of treated water (temperate climate)	20 - 150 m³	
Dosage	Liquid chlorine	

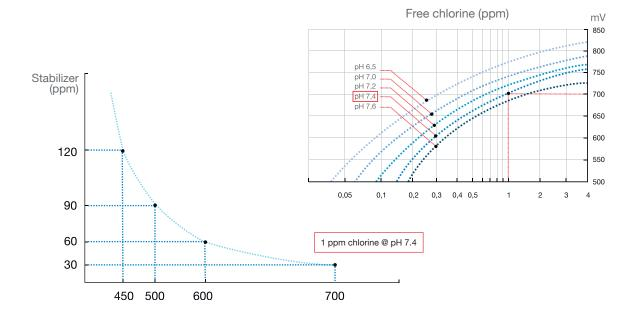
DESCRIPTION	
Model	Chlor Expert
Standard Model	W500709
User interface	1-line, backlit LCD screen
Languages	6 (FR-EN-ES-DE-IT-NL)
Calibration	Semi-automatic, 1 step (Buffer solutions kit included)
Setpoints	Factory setting : ORP = 650 mV
Sensor position	Vertical
Safety	Configurable 'OFA' three-level over-feed alarm (settings from 0 to 6 h, default 4 h) Level sensor on intake pipe (equipped with anti-fumes cap)

TECHNICAL SPECIFICATIONS				
Model	Chlor Expert			
Sensor type pH or ORP	Combined sensor, simple-junction and simple-porous, Ø12 mm glass body			
Reading scale	0 - 1000 mV			
Reading accuracy	10 mV			
Sensor Tolerances	0-60 °C, water speed ≤2 m/s			
Maximum counter pressure (injection point)	1,5 bar			
Peristaltic pH pump flow	1,5 L/h			
Fixing collar**	For 50 mm pipes (standard) or 63 mm (accessory)			
Protection index	IP65			
Size (I x h x p)	19,5 x 23,6 x 8,5 cm			
Power supply	220-240 VAC / 50-60 Hz			

^{*} Excluding consumable parts that have 1 year warranty (ORP sensor, buffer solution, peristaltic tube, one-way valve)
** not needed if the "POD Kit" option is used.

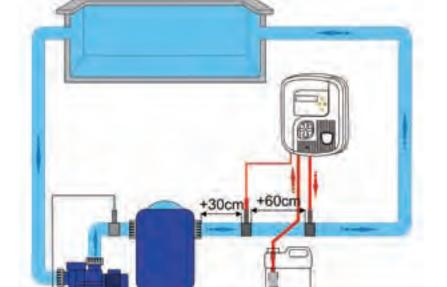


pH effect on ORP, and influence of CHLORINE STABILIZER:



INSTALLATION

- \cdot The minimum pool volume required to use ORP treatment is 20 m 3 .
- The sensor must be placed more than 30 cm before or after any elbow fittings (otherwise, use the Pod Kit)
- The sensor must be installed vertically (maximum tolerance: 45°) Its cable (BNC type) is 5 m long.
- It is recommended to ground the pool water, so as to avoid parasitic currents.
- Chlorine stabiliser (cyanuric acid) concentration MUST BE LOWER THAN 30 ppm.



Chlor Expert installation diagram

OPTIONAL ACCESSORIES			
POD Kit	63mm saddle clamp	470 mV ORP buffer solutions (x6)	Earthing anode
R0534900	R0839600	R0824500	R0673800



SALT WATER CHLORINATORS

Automatic, easy and efficient disinfection

Simple to install and use, salt water chlorinators provide complete treatment with reduced maintenance.

> HOW DOES IT WORK?

The principle of salt electrolysis is simple. The swimming pool water is very slightly saline (from 2 to 4 g/L, meaning from 9 to 18 times less than sea water). By an electrolysis reaction across the cell of the system, chloride ions - from the salt dissolved in the water - are converted to chlorine gas, a powerful disinfectant that dissolves in the water instantaneously. The resulting active chlorine (HOCl) destroys all the micro-organisms in the cell and provides an adequate level of free chlorine in the pool. The active chlorine, which is removed by combining with organic matter and under the effect of UV rays in sunlight, is continuously renewed by the cell without action by the user.

For optimum efficiency of the chlorinator, the pH of the swimming pool must be kept between 7.0 and 7.6.

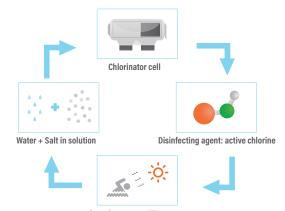
All Zodiac® chlorinators have cells with **high quality, long-lasting titanium electrodes,** ensuring peace of mind for the user.



REFERENCE POINT

Zodiac® control units and salt chlorinator cells will be repaired or exchanged during the guarantee period, whatever the causes of damage.

CYCLIC REACTION OF SALT ELECTROLYSIS



Organic matter + UV rays

	Ei²	EiSalt	eXPERT	eXO®iQ	eXO®iQ LS
SELECTION GUIDE	8				
Volume of water treated in m ³ (temperate climate, filtration 8 h/day)	50 / 90 / 110	50 / 90 / 140	30 / 50 / 90 / 140 / 180	40 / 70 / 100 / 160	40 / 70
Chlorine production in g/h	12 - 20 - 25	12 - 21 - 30	7 - 12 - 21 - 30 - 40	10 - 18 - 22 - 35	10 - 18
Salinity in g/L (min / required / max)	3,0 / 4,0 /10	3,5 / 5,0 /10	3,5 / 4,0 /10	3,3 / 4,0 /13	1,6 / 2,0 /10
Cell type	Quick Fix	L shape	L shape	Inverted U	Inverted U
Working life of cell*	7 500 h	8 000 h	10 000 h	10 000 h	10 000 h
Polarity reversal	5 h	2 / 3 h	2/3/4/7h	2 to 8 h	2 to 8 h
Unit protection rating	IPX5	IPX4	IP65	IP43	IP43
User interface	LEDs	LEDs	Touch-screen & LCD	Backlit LCD screen	Backlit LCD screen
Number of interface languages	N/A	N/A	N/A	11	11
Boost mode / Low mode (=cover contact)	- / J	-/ ✓	J / J	J / J	J / J
Timers	-	√	-	J	√
User information	LEDs	LEDs	Warning icons	Messages + LEDs	Messages + LEDs
Flow rate detection	Gas sensor	Gas sensor	Flow switch	Flow switch	Flow switch
pH regulation	-	-	Yes (specific model)	Optional pH Link module	Optional pH Link module
pH & ORP regulation	-	-	Yes (specific model)	Optional Dual Link module	Optional Dual Link module
Connectivity / App control	-	-	iAquaLink+ (with optional iQBridge RS)	✓ (embedded) iAquaLink	√ (embedded) iAquaLink
Unconditionnal warranty (Power pack & Cell)	2 years	2 years	2 years	3 years	3 years
Optional accessories	Winterizing cap Locking ring wrench	-	• iQBridge RS WiFi gateway	• pH Link module • Dual Link module	• pH Link module • Dual Link module

^{*} Under good operating conditions.











- + Long lasting
- + Suitable for all installations
- + Easy to install

ACCESSORIES INCLUDED IN THE PACE





















FOR WHICH POOL?				
Model	Ei ² 12	Ei ² 20	Ei ² 25	
Volume of treated water (temperate climate, 8h/day filtration)	50 m³	90 m³	110 m³	
Nominal Chlorine production	12 g/h	20 g/h	25 g/h	
Nominal output Amps	2,5 A	4,0 A	5,0 A	

DESCRIPTION				
Model	Ei ² 12	Ei ² 20	Ei² 25	
Standard Model	WW0000244	WW0000245	WW0000246	
User interface		Leds		
Operating modes	Norma	Normal; Low (Adjustable cover mode from 0 to 20 %)		
Timer	Controlled by filtration timer			
Polarity reversal	Yes : 5 h			
Required salt level - minimum	4 g/L - 3,0 g/L minimum			
Safety	Low salt' indicator light: Reduced production to protect the electrode 'No flow' indicator light: Production is interrupted as long as conditions are not ideal			
Cell position	Horizontal or vertical			
Plumbing compatibility	DN50 mm, DN63 mm, 1 ½" (48 mm)			



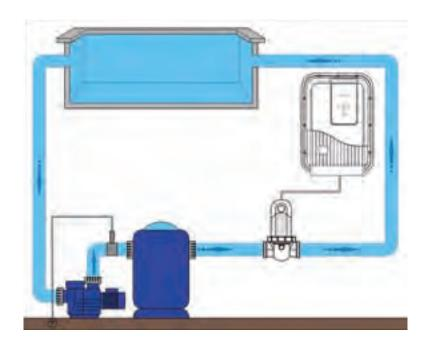
TECHNICAL SPECIFICATIONS					
Model	Ei ² 12 Ei ² 20 Ei ² 25				
Power supply	220-240 VAC	C / 50 Hz (mains power cable with mo	oulded plug)		
Working life of cells*	7 500	h (titanium plates, SC6 ruthenium coa	ating)		
Electric power	70 W	110 W	140 W		
Minimum flow rate (needed to purge air from the cell)	5 m³ / h				
Maximum flow rate (limited by pressure drops in the pipe)	18 m³/h (Bypass mandatory over this level)				
Maximum authorised cell pressure	2,75 bar (KPa)				
Maximum water temperature	40 °C				
Minimum water temperature	5 ℃				
Length of the cell cable	1,8 m				
Protection index	IPX5				
Cell size (L x w x h)	16,5 x 22,5 x 12,5 cm				
Control box size (L x w x h)		28,5 x 40,5 x 12,5 cm			

^{*} Under good operating conditions.

INSTALLATION

- With an IPX5 rating, the casing can be installed anywhere, including in the pool area (see IEC 60529 standard).
- ${\boldsymbol{\cdot}}$ The distance between the control unit and the cell is 1.5 m.
- The control unit MUST be linked to the filtration unit. Power supply is cut off when the filter pump is turned off.





OPTIONAL ACCESSORIES	
Locking ring wrench	Winterizing cap
R0769900	R0770100















+ Long lasting

SALT WATER CHLORINATORS

- + Suitable for all installations
- + Safety first

















FOR WHICH POOL?				
Model	EiSalt 12	EiSalt 21	EiSalt 30	
Volume of treated water (temperate climate, 8h/day filtration)	50 m³	90 m³	140 m³	
Nominal Chlorine production	12 g/h	21 g/h	30 g/h	
Nominal output Amps	6,0 A	3,5 A	6,0 A	

Model Figulate Figulate Tribulate Tr					
Model	EiSalt 12	EiSalt 21	EiSalt 30		
Standard Model	75460	75461	75462		
User interface	Leds				
Operating modes	Normal; Low (cover at 10 %)				
Timer	Controlled by filtration timer				
Polarity reversal	Yes: adjustable (2 or 3h)				
Required salt level - minimum	5 g/L - 3,5 g/L minimum				
Safety	Low salt' indicator light: Reduced production to protect the electrode All indicators blinking: Production is interrupted as long as conditions are not ideal				
Cell position	Horizontal or vertical				
Plumbing compatibility	DN63 mm, DN50 mm (using reducers)				

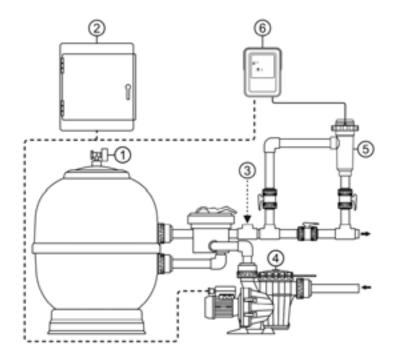
^{*} Under good operating conditions.



Model	EiSalt 12	EiSalt 21	EiSalt 30	
Power supply		220-240 VAC / 50 Hz		
Vorking life of cells*	8 000) h (titanium plates, SC6 ruthenium co	pating)	
Electric power	90 W	100 W	180 W	
Ainimum flow rate (needed to purge ir from the cell)	5 m3 / h			
Maximum flow rate (limited by presure drops in the pipe)	18 m3/h (Bypass mandatory over this level)			
laximum authorised cell pressure	1 bar (kg/cm²)			
laximum water temperature	40 °C			
linimum water temperature		5 °C		
ength of the cell cable	1,5 m			
rotection index	IPX4			
ell size (L x w x h)		21 x 34 x 11,6 cm		
Control box size (L x w x h)		20 x 30 x 13 cm		

INSTALLATIO

- The control unit is installed in the plant room or beneath a shelter.
- The distance between the control unit and the cell is 1.5 m.
- The control unit MUST be linked to the filtration unit. Power supply is cut off when the filter pump is turned off.





eXPERT

Versatile salt water treatment





EASE OF USE

With a large touchscreen and oversized fonts, eXPERT makes it easy to set up and adjust. Check your pool's status at-a-glance with the user-friendly information display.

MAXIMUM VERSATILITY

Available in a wide range of options to treat pool volumes up to 180 m³, eXPERT guarantees long-lasting water treatment thanks to its sturdy cell.

AUTONOMOUS WATER QUALITY

eXPERT provides full water treatment features with water balance management (pH regulation) and automatic regulation of chlorination (ORP regulation)*.

* Depending on the model.



> DID YOU KNOW?

BRING CONNECTIVITY WITH IQBRIDGE RS

eXPERT can be remotely controled with iAquaLink+ free app using the optional iQBridge RS for anytime & anywhere management . iQBridge RS is a plug & play WiFi gateway to easily connect eXPERT to the homeowner WiFi network and benefit from iAquaLink+ app control experience.

See "Internet of Pools" section for more details about iQBridge RS and iAquaLink+ app benefits.





WHICH MODELS?

All eXPERT manufactured starting 2023. The power pack is equipped with a dedicated plug to connect iQBridge RS.

Simply look for the "iAquaLink+ compatible" sticker on the eXPERT carton.

> A UNIQUE INTERFACE TO ADAPT TO EACH NEED

BOOST MODE LOW MODE (COVER)

WATERTIGHT POWER PACK

CHLORINE OUTPUT FROM 7 UP TO 40 g/h



LARGE TOUCH PANEL
WITH OVERSIZE FONTS

AquaLink's

REMOTE CONTROL WITH IAQUALINK+ APP USING OPTIONAL IQBRIDGE RS

AVAILABLE WITH pH OR pH/ORP REGULATION(S), USING HIGH QUALITY GLASS SENSORS





> 1 RANGE, 3 SOLUTIONS



1. Salt water chlorinator

Autonomous pool disinfection





2. Salt Water chlorinator + pH regulation

In addition to the autonomous disinfection, this model automatically manages water balance. It injects pH corrective product if needed





3. Salt water chlorinator + pH & ORP regulations

In addition to pH management, this model automatically manages the chlorination thanks to its ORP regulation for a complete water treatment.

SELECTION GUIDE	eXPERT 7	eXPERT 12	eXPERT 21	eXPERT 30	eXPERT 40		
Chlorine output (g/h)	7	12	21	30	40		
Maximum treated pool volume (temperate climate with water up to 28°C, disinfection capacity linked to the daily filtration time, here for 8 h/day) (m³)	30 m³	50 m³	90 m³	140 m³	180 m³		
Recommended salinity (& min-max threshold)			4 g/L (4 - 10 g/L)		'		
Salinity reading	Yes						
Water temperature reading	Yes						
Boost mode	24 hours shock chlorination						
Low (cover) mode		Reduced chlorination when pool cover is closed (adjustable)					
Flow safety		Mechanical flow switch					
pH regulation and dosing			Yes, specific "pH" models				
ORP regulation		Yes, specific "pH/ORP" models					
App control	iAquaLink+ (with optional iQBridge RS WiFi gateway)						
Warranty, power pack & cell	2 years, unconditional						
Warranty, sensors		2 years (p	H sensor) / 1 year (ORP go	old sensor)			









eXPERT





- + Ease of use
- + Maximum versatility
- + Autonomous water quality
- + New: Now controllable via the iAquaLink+ app with the addition of the iQBridge RS WiFi gateway (available separately as an option).

pH sensor kit

with buffer

solutions







NEW IN 2023







ACCESSORIES INCLUDED IN THE PACK







pH and pH/ORP versions: pH pump kit



pH/ORP version: pH & ORP sensors kit with buffer solutions



Free app control (with optional iQBridge RS)

AquaLink o

FOR WHICH POOL?					
Model	eXPERT 7	eXPERT 12	eXPERT 21	eXPERT 30	eXPERT 40
Volume of treated water (temperate climate, 8h/day filtration)	30 m³	50 m³	100 m ³	140 m³	180 m³
Nominal Chlorine production	7 g/h	12 g/h	21 g/h	30 g/h	40 g/h
Nominal output Amps	0,2 A	0,4	1 A	0,8 A	0,9 A

Model	eXPERT 7	eXPERT 12	eXPERT 21	eXPERT 30	eXPERT 40	
Standard Model	74183	74184	74185	74186	74187	
pH model	74188	74189	74190	74191	74192	
pH/ORP model	74193	74194	74195	74196	74197	
Connected Model with iQBridge RS	eXPERT 7 +WA000068	eXPERT 12 +WA000068	eXPERT 21 +WA000068	eXPERT 30 +WA000068	eXPERT 40 +WA000068	
User interface	Touch-screen and LCD					
App control	iAquaLink+ (with optional iQBridge RS)					
Calibration	Semi-automatic at 2 points pH 4 and pH 7 & ORP 470 mV (buffer solutions included)					
Setpoints	Factory setting: pH = 7,2 / ORP = 700 mV					
Sensor position		Vertical, on the sensor-holder (provided)				
Operating modes	Norm	al, Boost (100% during	24h) & Low (adjustable	cover mode from 10 to 9	90 %)	
Timer		C	ontrolled by filtration tim	er		
Polarity reversal		Ye	s : 2, 3, 4 or 7 h (default 2	h)		
Required salt level - minimum	5 g/L - 4 g/l	5 g/L - 4 g/L minimum 4 g/L - 3.5 g/L minimum				
Safety	"Flow" indic	"Flow" indicator light: lack of flow, production is interrupted as long as conditions are not ideal "g/L": Salt level too high or too low "High" & "Low" indicators for pH & ORP values				
Cell position			Horizontal or vertical			
Plumbing compatibility			DN50 mm, DN63 mm			

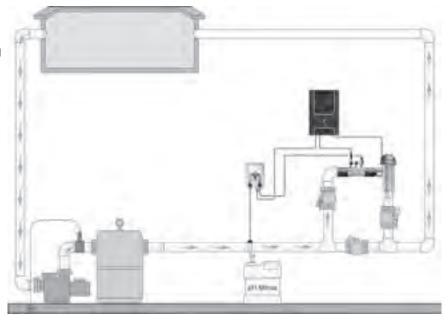


Model	eXPERT 7	eXPERT 12	eXPERT 21	eXPERT 30	eXPERT 40	
Sensor type pH or ORP	Com	bined sensor, simple	-junction and simple-p	orous, Ø12 mm glass k	oody	
Reading scale	0.0 - 9.9 pH 0 - 999 mV					
Reading accuracy		0.1 pH 1 mV				
Sensor Tolerances		0-6	60 °C, water speed ≤ 2	m/s		
Maximum counter pressure (injection point)	1,5 bar					
Peristaltic pH pump flow	1,5 L/h					
Power supply	230 VAC / 50-60 Hz					
Working life of cells*	10 000 h (titanium plates, SC6 ruthenium coating)					
Electric power	46 W	92	2 W	184 W	207 W	
Minimum flow rate (needed to purge air from the cell)	3 m ³	/ h	5 m³ / h	6 m³ / h	8 m³ / h	
Maximum authorised cell pressure			1 bar (kg/cm²)			
Maximum water temperature			40°C			
Minimum water temperature			10°C			
Length of the cell cable	1,5 m					
Protection index			IP65			
Cell size (L x w x h)			33 x 16 x 17 cm			
Control box size (L x w x h)			23 x 34 x 12 cm			

^{*} Under good operating conditions.

INSTALLATION

- With an IP65 rating, the casing can be installed anywhere, including in the pool area (see IEC 60529 standard).
- The distance between the control unit and the cell is 1.5 m.
- The control unit should be controlled by the filter pump time-clock.



OPTIONAL ACCESSORIES

iQBridge RS WiFi gateway

WA000068





eXO® iQ & eXO® iQ LS

WATER CONTROL WITH A DOSE OF SERENITY

The eXO® salt water chlorinator solutions

The eXO® platform is an efficient and automatic disinfection solution. Easy to use, it offers complete water treatment, controlling the pool's equipment for optimal water quality.





All-in-one contro

All pool water quality management functions are centralised in a single interface:

- automatic pH and chlorination regulation (Redox method) with the complementary pH Link & Dual Link modules
- pool device control: filter pump, heater, lighting, etc.



Peace of mind

With its long-lasting electrode and high-quality sensors, the eXO® solution offers optimal water quality all the time. As proof of reliability, the chlorinator comes with a 3-year unconditional warranty⁽¹⁾.



Built-in Wi-Fi

The iAquaLink™ app allows you to have remotely and real-time control of your water quality and your pool's equipment⁽²⁾ from you smartphone or tablet.

(1) 3 years unconditional (device), 2 years (pH sensor), 1 year (ORP sensor)

(2) Connected to the eXO® solution.



Hydroxinator® iQ

INCOMPARABLY GENTLE, PURE AND CRYSTAL CLEAR WATER

Exclusive magnesium-based chlorinator solution

This solution combines the properties of MagnaPool® magnesium-based minerals with an exceptionally fine filtration system for a natural and incomparably crystal clear water.



Hydroxinator° iQ



Gentle water for skin and eyes

MagnaPool® naturally slows the development of chloramines, so you can enjoy gentle water without unpleasant smells or skin and eyes irritation.



A pure crystal clear swimming pool

MagnaPool® provides exceptionally clear water without adding any sanitizing chemicals.



Environmentally-friendly water treatment

Crystal Clear filter media for MagnaPool® swimming pools consists of thousands of pure glass crystals. It is not receptive to bacteria and only requires a short filter backwash.



> A UNIQUE INTERFACE FOR PERFECT CONTROL





> TECHNICAL CARACTERISTICS

Maximum volume treated

(temperate climate with water up to 28°C, disinfection capacity linked to the daily filtration time, here for 8hrs/day)

Treatment type

Recommended concentration

(measured in the wate

eXO® iQ

150 m³

Salt water chlorination

4 g/L

eXO® iQ LS

70 m³

Salt water chlorination Low Salinity

2 g/L

Hydroxinator® iQ

150 m³

MagnaPool® Magnesium mineral chlorination

4 g/L

Optional pH regulation

Optional pH and ORP regulation

pH Link "Plug & Play" module

Dual Link "Plug & Play" module

Connectivity / App control

Boost mode

Cover mode

Water temperature indicator

Equipment control

Security - Low water flow sensor

Self-cleaning cell

(polarity reversal)

Warranty – Device

Warranty - Sensors

iAquaLink Embedded WiFi

24h shock chlorination

Reduced chlorination when the electric cover is closed Automatic or manual activation (0 to 30% adjustable chlorination output)

Yes, with cell protection function

Up to 3 programmable equipment:

Filter pump: single or variable speed (Zodiac®)
 Heater: Heat pump, heater...

- Lighting: White or color (Zodiac®)
- Any other device

Mechanical flow switch

Adjustable every 2 to 8 hours

(allows to adpat the cell revesal to water hardness)

3 years, unconditional

2 years (pH sensor) / 1 year (ORP sensor)

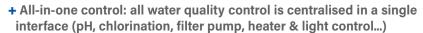












- + Peace of mind: long lasting electrodes, high-end sensors
- + Built-in Wi-Fi: remote control with the iAquaLink™ app

















ACCESSORIES INCLUDED IN THE PACK







Wall mounting kit

Temperature Flow switch kit sensor kit

Reducing bushes kit

Free app control







FOR WHICH POOL?				
Model	eXO® iQ 10	eXO® iQ 18	eXO® iQ 22	eXO® iQ 35
Volume of treated water (temperate climate, 8h/day filtration)	40 m³	70 m³	100 m³	160 m³
Nominal Chlorine production	10 g/h	18 g/h	22 g/h	35 g/h
Nominal output Amps	2,8 A	3,6 A	5,0 A	7,2 A

DESCRIPTION							
Model	eXO® iQ 10	eXO® iQ 18	eXO® iQ 22	eXO® iQ 35			
Standard Model	WW000162	WW000163	WW000164	WW000165			
User interface		4-line, backlit LCD screen					
Languages		11 (FR-EN-DE-ES-IT-N	NL-PT-CZ-SL-HU-SW)				
App control		iAqu	aLink				
Operating modes	No	rmal, Boost (100 %); Low (Adju	stable cover mode from 0 to 3	0 %)			
Equipement control	2 auxiliaries outputs for: he	Filter pump (single or Zodiac® variable speed) 2 auxiliaries outputs for: heater control (temp setpoint and heating priority), light control (with dedicated Zodiac® LED color selection) any other device					
Timer		24 h clock / 2 chlorination timers 2 single speed or 4 Zodiac variable speed filter pump timers 1 timer per additional equipment					
Polarity reversal		Yes: adjustable from 2 to	8h (Factory setting= 5h)				
Required salt level - minimum		4 g/L - 3,3 g/L minimum					
Safety	'Lov	Temperature sensor: Chlorine production lowered in case of cold water to protect the electrode 'Low salt' indicator light: Reduced production to protect the electrode 'No flow' message: Production is interrupted as long as conditions are not ideal Mechanical flow switch					
Cell position		Horizontal					
Plumbing compatibility		DN50 mm, DN63	mm, 1 ½" (48 mm)				

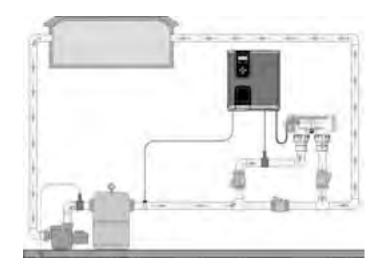


Model	eXO® iQ 10	eXO® iQ 18	eXO [®] iQ 22	eXO® iQ 35	
Power supply		220-240 VA	C / 50-60 Hz		
Working life of cells*		10 000 h (titanium plates	s, SC6 ruthenium coating)		
Electric power		Max 2	200 W		
Minimum flow rate (needed to purge air from the cell)	5 m³ / h				
Maximum flow rate (limited by pressure drops in the pipe)	18 m³/h (Bypass mandatory over this level)				
Maximum authorised cell pressure	2,75 bar (KPa)				
Maximum water temperature	40 °C				
Minimum water temperature	5 ℃				
Length of the cell cable	1,8 m				
Protection index	IP43				
Cell size (L x w x h)	32,0 x 13,5 x 11,0 cm				
Control box size (L x w x h)		32.0 x 37	,0 x 12 cm		

^{*} Under good operating conditions.

INSTALLATION

- The control unit is installed in the plant room or beneath a shelter.
- The distance between the control unit and the cell is 1.5 m (the cell cable is 1.8 m long)
 The control unit should be permanently
- The control unit should be permanently connected to an electrical source (by using internal timers)



OPTIONAL ACCESSORIES		
pH Link Module	Dual Link Module	
WW000176	WW000177	











+ Low salinity chlorinator

ACCESSORIES INCLUDED IN THE PACK

- + All-in-one control: all water quality control is centralised in a single interface (pH, chlorination, filter pump, heater & light control...)
- + Built-in Wi-Fi: remote control with the iAquaLink™ app























Wall mounting kit

Flow switch kit

Temperature sensor kit

Reducing bushes kit

Free app control







FOR WHICH POOL?			
Model	eXO® iQ LS 10	eXO® iQ LS 18	
Volume of treated water (temperate climate, 8h/day filtration)	40 m³	70 m³	
Nominal Chlorine production	10 g/h	18 g/h	
Nominal output Amps	2,8 A	3,6 A	

DESCRIPTION		vee to to to		
Model	eXO® iQ LS 10	eXO® iQ LS 18		
Standard Model	WW000170	WW000171		
User interface	4-line, backl	lit LCD screen		
Languages	11 (FR-EN-DE-ES-IT-I	NL-PT-CZ-SL-HU-SW)		
App control	iAqu	uaLink		
Operating modes	Normal, Boost (100 %); Low (Adju	ustable cover mode from 0 to 30 %)		
Equipement control	2 auxiliaries outputs for: heater control (temp setpoint and LED colo	Filter pump (single or Zodiac® variable speed) 2 auxiliaries outputs for: heater control (temp setpoint and heating priority), light control (with dedicated Zodiac® NL LED color selection) any other device		
Timer	24 h clock / 2 chlorination timers 2 single speed or 4 Zodiac variable speed filter pump timers 1 timer per additional equipment			
Polarity reversal	Yes: adjustable from 2 to 8h (Factory setting= 5h)			
Required salt level - minimum	2 g/L - 1,6 g	2 g/L - 1,6 g/L minimum		
Safety	Temperature sensor: Chlorine production lowered in case of cold water to protect the electrode 'Low salt' indicator light: Reduced production to protect the electrode 'No flow' message: Production is interrupted as long as conditions are not ideal Mechanical flow switch			
Cell position	Hori	izontal		
Plumbing compatibility	DN50 mm, DN63	3 mm, 1 ½" (48 mm)		

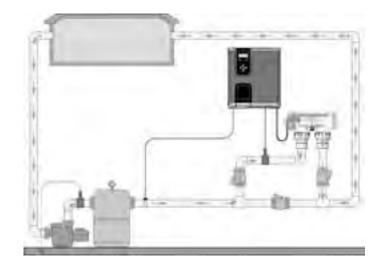


TECHNICAL SPECIFICATIONS					
Model	eXO® iQ LS 10 eXO® iQ LS 18				
Power supply	220-240 VAC / 50-60 Hz				
Working life of cells*	10 000 h (titanium plates	, SC6 ruthenium coating)			
Electric power	Max 2	200 W			
Minimum flow rate (needed to purge air from the cell)	5 m	³ / h			
Maximum flow rate (limited by pressure drops in the pipe)	18 m³/h (Bypass mandatory over this level)				
Maximum authorised cell pressure	2,75 bar (KPa)				
Maximum water temperature	40 °C				
Minimum water temperature	5 '	°C			
Length of the cell cable	1,8 m				
Protection index	IP43				
Cell size (L x w x h)	32,0 x 13,5 x 11,0 cm				
Control box size (L x w x h)	32,0 x 37,0 x 12 cm				

^{*} Under good operating conditions.

INSTALLATION

- The control unit is installed in the plant room or beneath a shelter.
- ${\scriptstyle \bullet}$ The distance between the control unit and the cell is 1.5 m (the cell cable is 1.8 m long)
- The control unit should be permanently connected to an electrical source (by using internal timers)



OPTIONAL ACCESSORIES		
pH Link Module	Dual Link Module	
WW000176	WW000177	



SALT WATER CHLORINATORS

pH Link & Dual Link









- + Automatic regulation
- + Accurate & easy reading (high quality glass sensor in a POD)











FOR WHICH POOL?		
Model	pH Link	Dual Link
Volume of treated water (temperate climate)	160 m³	Depending on the chlorinator's output power
Dosage	Acid	Acid

DESCRIPTION				
Model	pH Link	Dual Link		
Standard Model	WW000176	WW000177		
User interface	Device's interface (4-li	ne, backlit LCD screen)		
Calibration	Semi-automatic at 2 points pH 4 and pH 7 & ORP 470 mV (buffer solutions included)			
Setpoints	Factory setting: pH = 7,2 / ORP = 700 mV			
Sensor position	Vertical, on the POD (provided)			
Safety	Overdosing safety, low measures, unpl	ugged sensor, broken sensor (pH Link)		

TECHNICAL SPECIFICATIONS					
Model	pH Link	Dual Link			
Sensor type pH or ORP	Combined sensor, simple-junction ar	nd simple-porous, Ø12 mm glass body			
Reading scale	0,0 -12,0 pH 100 - 1000 mV				
Reading accuracy	0,1 pH	10 mV			
Sensor Tolerances	0-60 °C, water speed ≤ 2 m/s				
Maximum counter pressure (injection point)	1,5 bar				
Peristaltic pH pump flow	1,2 L/h				
Cell size (L x w x h)	30,5 x 18,1 x 11,5 cm				

 $^{{\}rm *Excluding\ consumable\ parts\ that\ have\ 1\ year\ warranty\ (ORP\ sensor,\ buffer\ solution,\ peristaltic\ tube,\ one-way\ valve)}$

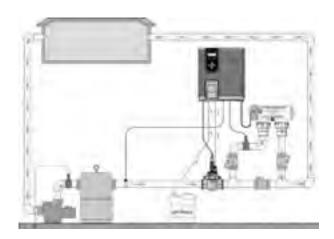


INSTALLATION

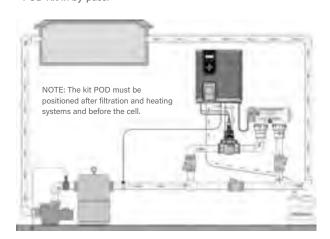
- Connect the unit directly to the chlorinator's control unit.
- The distance between the module and the sensor cell is 1,5m (3 m extension cable is optional).
- The POD MUST be installed so that the sensor(s) is/are vertical, to ensure accurate measurement.

pH Link & Dual Link Modules installation diagram:

Kit POD on line:



POD Kit in by-pass:



OPTIONAL ACCESSO	DRIES				
Intake pipe	pH 4 and pH 7 buffer solutions (x6 + x6)	470 mV ORP buffer solutions (x6)	Winterizing cap	3m BNC cable extension	Earthing anode
R0808000	R0824400	R0824500	R0770100	R0635800	R0673800





PATENTED MAGNESIUM WATER TREATMENT

For incomparably gentle, crystal clear water

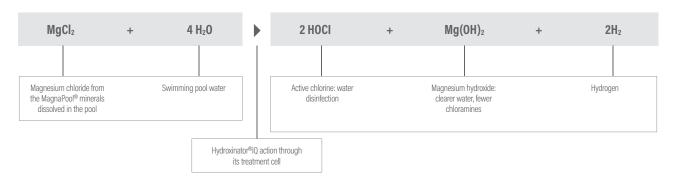
The patented MagnaPool® solution combines the clarifying properties of magnesium with a filtration system of exceptional quality, for a perfectly healthy and balanced, mineral-enriched swimming pool.

> HOW DOES IT WORK?

The MagnaPool® solution combines natural minerals, magnesium and potassium (diluted in the pool), to purify the water while providing an incomparable bathing exerience.

This water treatment solution naturally converts magnesium minerals to magnesium hydroxide, a gentle and silky substance that acts as a clarifier in order to retain all the impurities, even the finest, in the water. Without impurities, bacteria no longer grow and are removed from the pool.

The MagnaPool® Hydroxinator® iQ then generates non-synthetic (or inorganic) chlorine: **this phenomenon is hydroxination.** The resulting chlorine, without addition of chemical products, protects the integrity and quality of the water, without harming the environment in which it is used.



DID YOU KNOW?

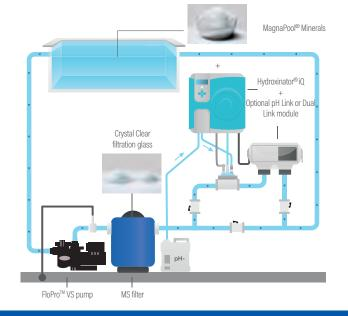
MagnaPool® minerals do not contain any sodium chloride («salt» or NaCl). The MagnaPool® minerals do not produce soda, a very basic element that affects negatively the water balance.

STANDARD INSTALLATION

The patented MagnaPool® solution comprises a Hydroxinator®iQ with its treatment cell, Crystal Clear glass filter medium and MagnaPool® minerals. Each of these elements is needed

for the MagnaPool® solution to function; they cannot be sold separately.

To obtain a complete MagnaPool® eco-system, the assembly can be combined with Zodiac MS filter and variable speed pump.





REFERENCE POINT

The MagnaPool® solution comprises the Hydroxinator® iQ, MagnaPool® minerals and the Crystal Clear filtration crystals. Zodiac® equipment is compatible with and/or additional to the MagnaPool® system. Identify all the products in the MagnaPool® ecosystem using this pictogram.





> THE BENEFITS OF THE MAGNAPOOL® SOLUTION



A PURE, CRYSTAL CLEAR SWIMMING POOL

MagnaPool® provides exceptionally clear water without adding chemical disinfection products.

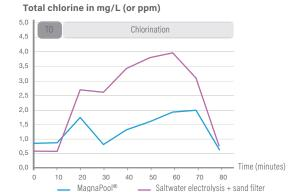
This intense clarity is made possible by combining two innovative factors. Firstly, the powerful natural clarifying properties of magnesium in MagnaPool® minerals. And secondly, exceptionally fine filtration using Crystal Clear filtration media.



Mineral Pool Science

GENTLE WATER FOR SKIN AND EYES

Compared with conventional water treatment systems (manual chlorine addition or salt electrolysis + sand filter), MagnaPool® naturally slows the development of chloramines, molecules that can cause an unpleasant chlorine smell and eye or skin irritation.



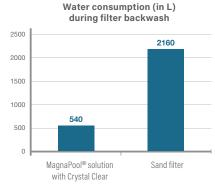
Zodiac laboratory measurement of chloramines (or combined chlorine) after adding organic matter to two pools at the same time, one treated with salt electrolysis + sand filter and the other with MagnaPool®.



ENVIRONMENTALLY-FRIENDLY WATER TREATMENT

Crystal Clear filter media for MagnaPool® swimming pools consist of thousands of pure glass crystals. Unlike sand, it is not receptive to bacteria and only requires a short filter backwash.

Thus, water consumption is reduced by up to 75%.



Value for a pool equipped with a 640 mm filter and a 1.0 HP (or 0.75 kW) pump.

DID YOU KNOW?

Magnesium takes part in more than 300 enzymatic reactions and cell growth in the human body, such as nerve transmission, skin renewal and cell relaxation.

The chlorophyll molecule, basic plant component, is formed around a magnesium atom.





MAGNAPOOL®

Hydroxinator® iQ



- + Unrivalled swimming comfort
- + Crystal-clear water: clarifying effect of magnesium and glass media
- + Eco-friendly: use less water and energy, fewer chemical additives
- + Upgradable: optional pH / ORP regulations (pH Link or Dual Link modules)















Wall mounting kit





Temperature

sensor kit



Reducing bush kit



Free app control











FOR WHICH POOL?				
Model	Hydroxinator® iQ 10	Hydroxinator® iQ 18	Hydroxinator® iQ 22	Hydroxinator® iQ 35
Volume of treated water (temperate climate, 8h/day filtration)	40 m³	70 m³	100 m ³	160 m³
Nominal Chlorine production	10 g/h	18 g/h	22 g/h	35 g/h
Nominal output Amps	2,8 A	3,6 A	5,0 A	7,2 A

Model	Hydroxinator® iQ 10	Hydroxinator® iQ 18	Hydroxinator® iQ 22	Hydroxinator® iQ 35	
Standard Model	WW000172	WW000173	WW000174	WW000175	
User interface		4-line, backl	it LCD screen		
Languages		11 (FR-EN-DE-ES-IT-N	NL-PT-CZ-SL-HU-SW)		
App control		iAqu	aLink		
Operating modes	norr	mal, Boost (100 %); Low (Adju	stable cover mode from 0 to 3	0 %)	
pH Regulation		Yes, option (pH Link)			
ORP Regulation		Yes, option (Dual Link)			
Equipement control	2 auxiliaries outputs for: hea	Filter pump (single or Zodiac® variable speed) 2 auxiliaries outputs for: heater control (temp setpoint and heating priority), light control (with dedicated Zodiac® NL LED color selection) any other device			
Timer		24 h clock / 2 chlorination timers 2 single speed or 4 Zodiac variable speed filter pump timers 1 timer per additional equipment			
Polarity reversal		Yes: adjustable from 2 to 8h (Factory setting= 5h)			
Recommended minerals rate - minimum*		4 g/L - 3,3 g/L minimum			
Safety	'Low	Temperature sensor: Chlorine production lowered in case of cold water to protect the electrode 'Low salt' indicator light: Reduced production to protect the electrode 'No flow' message: Production is interrupted as long as conditions are not ideal Mechanical flow switch			
Cell position		Horizontal			
Plumbing compatibility		DN50 mm, DN63 mm, 11/2" (48 mm)			

^{*} Mineral levels are measured using the usual salinity testers. Add 5 x 10kg bags per 10 m3 to measure a concentration of 4 g/L (4000 ppm).

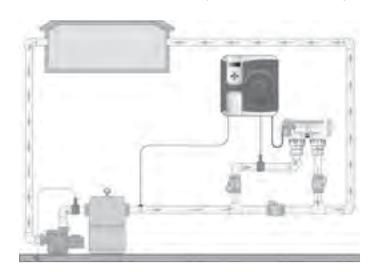


TECHNICAL SPECIFICATIONS				
Model	Hydroxinator® iQ 10	Hydroxinator® iQ 18	Hydroxinator® iQ 22	Hydroxinator® iQ 35
Working life of cells*	1	0 000h (titanium plates, spe	cific SC6 ruthenium coating	j)
Electric power		Max 2	200 W	
Minimum flow rate (needed to purge air from the cell)		5 m	³ / h	
Maximum flow rate (limited by pressure drops in the pipe)		18 m³/h (Bypass mandatory over this level)		
Maximum authorised cell pressure	2,75 bar (KPa)			
Maximum water temperature	40 °C			
Minimum water temperature	5 °C			
Length of the cell cable	1,8 m			
Protection index	IP43			
Cell size (L x w x h)	32,0 x 13,5 x 11,0 cm			
Control box size (L x w x h)	32,0 x 37,0 x 12,0 cm			
Power Supply	220-240 VAC / 50-60 Hz			

INSTALLATION

- The control unit is installed in the plant room or beneath a shelter.
- ${\scriptstyle \bullet}$ The distance between the control unit and the cell is 1.5 m (the cell cable is 1.8 m long)
- The control unit should be permanently connected to an electrical source (by using internal timers)





ASSOCIATED PRODUCTS		ASSOCIATED MINERALS			
pH Link Module Dual Link Module		MagnaPool® Minerals Crystal Clear Crystal Cl 0.7/1.3 mm 1,0/3,0 m			
WW000176	WW000177	WC000163	WF000063	WF000064	





MagnaPool® Minerals





- + Exclusive: patented MagnaPool® minerals specifically for MagnaPool® pools
- + Crystal-clear water, less chloramines
- + Eco-friendly: salt-free formulation (no sodium chloride)
- + Easy: easy handling with 10 kg packaging







PRODUCT REFE	RENCES
Model	MagnaPool® Minerals
Standard Model	WC000163





DESCRIPTION				
Model	MagnaPool® Minerals			
Contents	Patented MagnaPool® minerals			
Formulation	Magnesium chloride and potassium chloride			
Form	Tablet/powder mixture			
Dosage*	5 kg/m³			
Bag dimensions (I x h)	40 x 50 cm			
Bag net weight	10 kg			
Palletization	72 bags per pallet (minimum order quantity = 10 bags)			
Pallet net weight*	720 kg			
Usage indication	1 x 720 kg pallet is enough to start up 1 or 2 MagnaPool® swimming pools (depending on volume)			

ASSOCIATED PRODUCTS ASSOCIATED GLASS MEDIA			
Hydroxinator® iQ	Hydroxinator®	Crystal Clear 0,7/1,3 mm	Crystal Clear 1,0/3,0 mm
WW000172/173/174/175	(old model)	WF000063	WF000064

^{*} Mineral levels are measured using the usual salinity testers. Add 5 x 10kg bags per 10 m³ to measure a concentration of 4 g/L (4000 ppm).



FILTERING MEDIA

Crystal Clear





+ Optimum filtration efficiency

+ Long lasting: lasts 3 times longer than sand

+ Eco-friendly : up to 75% water savings















PRODUCT REFERENCES				
Model	Crystal Clear 0,7/1,3 mm	Crystal Clear 1,0/3,0 mm		
Standard Model	WF000063	WF000064		

DESCRIPTION					
Model	Crystal Clear 0,7/1,3 mm	Crystal Clear 1,0/3,0 mm			
Contents	Filtering medium made of 100% pure glass crystals				
Form	Translucent				
Dosage	Total weight in the filter : 10% less than the equivalent in sand 1,0/3,0mm : sufficient to cover the filter laterals 0,7/1,3 mm : in addtion, to make up the total weight				
Filtration efficiency	77,9% turbidity reduction*				
Bag dimensions (I x h)	45 x 65 cm				
Bag net weight	15 kg (= shipping unit, skus	s can be mixed on a pallet)			

ASSOCIATED PRODUCTS				
MS filter	Hydroxinator® iQ	Hydroxinator®		
WF000094/95/96/97/98	WW000172/173/174/175	(old model)		

 $^{^{*}}$ Turbidity reduction test carried in a lab with Crystal Clear fine, under EN 16713-1 standard (test #7.2.4). Regulatory requirement is 50% min.



NATURE² MINERAL PURIFIERS

Zodiac® mineral purifiers treat and clarify water using fewer chemical products.

> HOW DOES IT WORK?

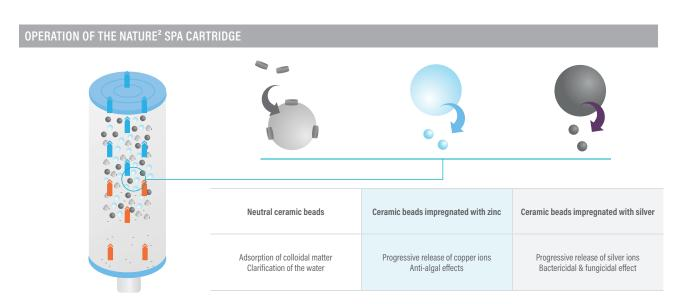
Nature² technology combines **recognized disinfection and purification efficiency of certain mineral components** and the unique properties of a material used in high-tech industries: ceramic (micro-porous material).

The ceramic beads retain micro-particles (colloidal matter) not stopped by the filter, to clarify the swimming pool water.

Zinc particles, coated on some ceramic beads, give Nature² cartridges algicidal properties.

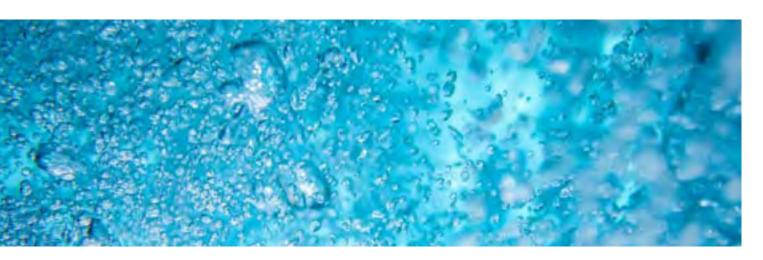
Silver particles, coated on other ceramic beads, offer bactericidal and fungicidal (disinfection) properties.

The combined action of these 3 properties enables Nature² systems to use **up to 4 times less chlorine** compared to conventional manual treatment: 0.5 ppm free chlorine is enough (depending on conditions of use).



> AN ENHANCED BATHING EXPERIENCE

- Requiring up to 4 times less disinfectant, Nature² systems clearly enhance bathing (less odour, no more unpleasant sensations on the skin, etc.).
- By using fewer chemical products, pH is potentially less disturbed. The water balance, a measure of efficient disinfection treatment, is consequently more stable.
- Depending on models and needs, Nature² can also be used with chlorine, active oxygen, a UV system or ozonator.





MINERAL PURIFIERS

Nature² Spa





- + Ready to use
- + Autonomous
- + Enhanced bathing experience

ACCESSORIES INCLUDED IN THE PACK









FOR WHICH POOL?	
Model	Nature ² Spa Cartridge - 6-packs display
Volume of treated water (temperate climate)	0 - 4 m³

DESCRIPTION				
Model	Nature ² Spa Cartridge - 6-packs display			
Standard Model	WN000001			
Type of disinfectant to use	Stabilised organic chlorine, "dichlor" or "trichlor" type (tablets or granules), calcium hypochlorite inroganic chlorine, liquid chlorine, active oxygen (liquid or powder) or UV treatment may be used. Compatible with salt water chlorination.			
Cartridge life-span	6 months from the time the cartridge is placed in the purifier			
Compatibility	Nature ² Spa is not compatible with bromide and its derivatives, chlorine free disinfectants of the PHMB types (or "biguanides"), products containing copper, stain remover products and metal blockers.			

TECHNICAL SPECIFICATIONS				
Model	Nature ² Spa Cartridge - 6-packs display			
Water flow minimum / maximum	Adapted to all spa flow rates			
Maximum operating temperature (water)	35 ℃			
Installation	Inside the spa cartridge filter			
Cartridge weight	100 g			
Minimum order quantity	1 x 6-pack display			

INSTALLATION

• The Nature2 cartridge slides straight into the spa's cartridge filter. Use the positioning pins if necessary, so that the cartridge is positioned in the middle of the filter.



Before any use, ensure it is really needed, especially in places frequented by the general public.

Whenever possible, give preference to alternative methods and products presenting the lowest risk to human and animal health and to the environment. Biocidal product: H400 / H410



CLEANING

CLEANING



050	D		
356	Pへへ	cleaner accessor	ıΔe
JJU		Cicarioi accessor	

- 356 Suction automatic pool cleaners
- 357 Manual pool cleaners Blue Line Range
- 359 Manual pool cleaners Shark Range
- 360 Manual pool cleaners Classic
- 364 Net'n'Clean Integrated Cleaning System
- 366 Hoses



368 ELECTRICAL CLEANERS

374 Tornax

377 Voyager™

385 Alpha iQ™ PRO

395 SPA CLEANERS

395 Spabot™

397 Spa Wand

398 HYDRAULIC CLEANERS



403 PRESSURE CLEANERS

- 404 280&380 platforms
- 406 3900 platform
- 407 Quattro platform
- 408 TailSweep PRO
- 409 Booster pump & Electrical cabinet





POOL CLEANER ACCESSORIES

Pump caddy

for stand-alone pool cleaners



DESCRIPTION

Made of anodized aluminium tube and a 460 mm x 370 mm plastic platform. Face plate in AISI-304 stainless steel.

Code	Standard Pack	Standard weight in kg	Standard volume in m ³
04648	1	8.06	0.12

SUCTION AUTOMATIC POOL CLEANERS

Splasher





DESCRIPTION

Splasher is an hydraulic suction cleaner. It's using the pool filtration system to work and collect the debris in the pump pre-filter.

It is simply connected to the skimmer vacuum plate and works at the same time than the pool filtration.

Its membrane system ensures an optimum and quieter performance.

- Cleaning areas: floor and walls.
- Pool floors types: flat or gentle slopes.
- Pool size: up to 9m length.
- Filter pump minimum required pressure: ½ HP.
- Included in pack: 9,6m hose.

	Code	Standard Pack	Standard weight in kg	Standard volume in m³
Splasher suction cleaner	66281	1	5.6	0.05



Mamba



DESCRIPTION

Mamba is an hydraulic suction cleaner. It's using the pool filtration system to work and collect the debris in the pump pre-filter.

It is simply connected to the skimmer vacuum plate and works at the same time than the pool filtration.

The Mamba's dual suction design ensures the pump and filter are never starved of water. The adjustable bypass valve allows for operation from small to large capacity filtration pumps.

- Cleaning areas: floor and walls.
- Pool floors types: flat or gentle slopes.
- Pool size: up to 9m length.
- Filter pump minimum required pressure: ½ HP.
- Included in pack : 12 x 80 cm hose sections, flow regulator, universal adapter.

	Code	Standard Pack	Standard weight in kg	Standard volume in m³
Mamba suction cleaner	60092	1	7	0.061

ASTRALPOOL 🖍

Blue Line

manual suction cleaner - wing-nut fastening

MANUAL POOL CLEANERS - BLUE LINE RANGE







	Code	Standard Pack	Standard weight in kg	Standard volume in m ³
1 ½" 350 flexible pool cleaner	69661	6	6.6	0.053
1 ½" 350 aluminium pool cleaner	69673	6	-	-
Triangular pool cleaner	69663	6	-	-
Oval pool cleaner	69664	6	-	-





69663

69664



Blue Line

wall brush - wing-nut fastening







69669

	Code	Standard Pack	Standard weight in kg	Standard volume in m³
Adjustable handle wall brush (48 cm)	69656	12	2.5	0.04
Fixed handle wall brush (50 cm)	69658	12	3.9	0.04
Multifunction manual brush	69669	24	-	-

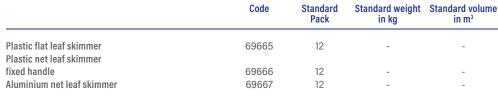


ASTRALPOOL 🖍

69665

Blue Line leaf skimmer - wing-nut fastening









Complete kit for the pool maintenance





Code	Standard Pack	Standard weight in kg	Standard volume in m³
73122		-	-



Blue Line handles - wing-nut fastening

ASTRALPOOL A

	Code	Standard Pack	Standard weight in kg	Standard volume in m³
1.8-3.6 m easy regulation aluminium handle 2.4-4.8 m easy regulation	69659	12	-	-
aluminium handle	69660	12	-	-



Blue Line cleaning material wall bracket

ASTRALPOOL A

	Code	Standard Pack	Standard weight in kg	Standard volume in m³
Cleaning material wall bracket	69662	6	-	-



Blue Line floating dispenser

ASTRALPOOL ^

	Code	Standard Pack	Standard weight in kg	Standard volume in m³
Floating dispenser for 200g tablets	69668	12	-	-



Shark pool cleaner - wing-nut or wishbone fixing



	Code	Standard Pack	Standard weight in kg	Standard volume in m ³
Shark Flexo pool cleaner	36618	6	9,9	0.04
Shark Oval pool cleaner	40997	5	6.4	0.04
Shark Injected Aluminium pool cleaner	41625	4	6.5	0.035
Shark Triangular pool cleaner	36619	4	5.2	0.04



36618







Shark brushes - wing-nut or wishbone fixing



	Code	Standard Pack	Standard weight in kg	Standard volume in m³
Shark special bottom curved brush	36615	10	3.7	0.04
Shark bottom/walls curved brush	36616	15	4.2	0.04
Shark corner suction brush	36617	12	2.4	0.04

Shark leaf skimmers - wing-nut or wishbone fixing



	Code	Standard Pack	Standard weight in kg	Standard volume in m³
Shark water surface leaf skimmer	36613	15	6.2	0.14
Shark deep water leaf skimmer	36614	15	6.5	0.14

38422 - 38423

36614

36616

36613

36615

Shark telescopic pole - wing-nut or wishbone fixing



	Code	Standard Pack	Standard weight in kg	Standard volume in m³
Shark 1.8 - 3.6 m telescopic pole	38422	10	11.7	0.05
Shark 2.4 - 4.8 m telescopic pole	38423	10	14.4	0.06



Shark floating dispenser for 5 tablets



	Code	Standard Pack	Standard weight in kg	Standard volume in m³
Floating dispenser for 5 tablets 200 g Shark	36620	12	6.6	0.14



Shark submergible analogue thermometer

ASTRAL POOL	Δ

	Code	Standard Pack	Standard weight in kg	Standard volume in m³
Shark submergible analogue thermometer	36622	10	2.8	0.04





01355 - 01356

Classic pool cleaner - wing-nut fastening



	Code	Standard Pack	Standard weight in kg	Standard volume in m³
Classic extruded aluminium pool cleaner 1 ½" connection 350 mm	01355	4	10.2	0.04
Classic extruded aluminium pool cleaner 2" connection 450 mm	01356	4	12.2	0.06



Classic Flexo pool cleaner

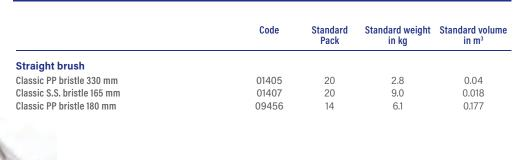


	Code	Standard Pack	Standard weight in kg	Standard volume in m³
Wishbone fixing	01351	4	7.2	0.04
Wing-nut fixing	01352	4	7.2	0.04



Classic brushes - wing-nut fastening



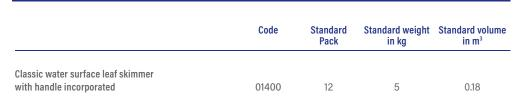




09456

Classic brush holder - wing-nut fastening







Classic fixed handle - wing-nut fastening



	Code	Standard Pack	Standard weight in kg	Standard volume in m³
Classic fixed handle 2.5 m	01365	12	10.2	0.06



Classic pool cleaner - wishbone fixing





01353-01354-08661

	Code	Standard Pack	Standard weight in kg	Standard volume in m³
Extruded aluminium pool cleaner				
1 ½" connection 350 mm	01353	4	11.8	0.04
2" connection 450 mm	01354	4	15.5	0.06
1 1/2" connection 450 mm	08661	4	15.5	0.06





Classic



public pool aluminium pool cleaner - wishbone fixing

	Code	Standard Pack	Standard weight in kg	Standard volume in m³
Length: 800 mm				
Drag with cable (00210 not included) With nozzle	01357 16601	1 1	13.0 13.0	0.03 0.03
Length: 450 mm With nozzle 1 ½" - 2" connection	01358	4	13.6	0.05





Classic brushes - wishbone fixing



	Code	Standard Pack	Standard weight in kg	Standard volume in m³
PP bristle 330mm straight brush	01406	20	2.8	0.04
Bottom/walls curved brush	01404	20	4	0.05
Floating line brush	11789	20	3.8	0.03



01396

Classic leaf skimmers



	Code	Standard Pack	Standard weight in kg	Standard volume in m³
Wishbone fixing				
Water surface leaf skimmer	01398	20	4.2	0.12
Deep water leaf skimmer	01396	20	4.3	0.12
Wing-nut fixing				
Water surface leaf skimmer	01399	20	4.3	0.12
Deep water leaf skimmer	01397	20	4.4	0.12

WANUAL POOL CLEANERS - CLASSIC RANGE

Classic fixed handle - wishbone fixing







ASTRALPOOL 🧥

Shark telescopic pole - wing-nut or wishbone fixing

	Code	Standard Pack	Standard weight in kg	Standard volume in m³
Classic 1.8 - 3.6 m telescopic pole	01359	12	13.4	0.05
Classic 2.4 - 4.8 m telescopic pole	01360	12	16.2	0.06

Classic reinforced telescopic pole - Public pools



ASTRALPOOL 🔨



DESCRIPTION

Reinforced telescopic pole, aluminium

	Code	Standard Pack	Standard weight in kg	Standard volume in m³
2.5 - 5 m	01361	5	16.0	0.04
3.75 - 7.5 m	15838	1	6.0	0.01
5 - 10 m	01362	1	6.5	0.02
6.5 - 13 m	01363	1	8.4	0.02

Hose adapter





DESCRIPTION

For connecting wing nut assembly to clip hose or clip assembly to wing nut hose.

	Code	Standard Pack	Standard weight in kg	Standard volume in m³
Adapts the wishbone handle connection to wing-nut connection Adapts the reinforced pole	08465	35	2.55	0.01
connection to wing-nut connection	17937	38	2.66	0.01



Hose adapter



DESCRIPTION

For connecting wing nut assembly to clip hose or clip assembly to wing nut hose.

	Code	Standard Pack	Standard weight in kg	Standard volume in m³
Adapts the connection hose clip to wing nuts	14592	48	3.36	0.01





Thermometers



DESCRIPTION

Celsius & Fahrenheit scale.

Code	Standard Pack	Standard weight in kg	Standard volume in m³
20594	20	2.1	0.032



ZOO floating thermometers



DESCRIPTION

Celsius & Fahrenheit scale.

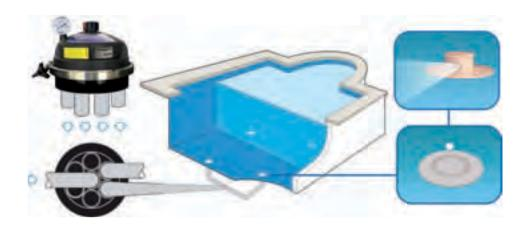






Integrated cleaning system

- The Net'N'Clean is an efficient cleaning system, consisting of a six outlet distributor valve that receives clean water from the filter and distributes it sequentially to a series of nozzles installed on the pool floor.
- This type of distribution from the bottom keeps the particles in suspension so they are collected by the skimmer and main drain and retained by the filter. It helps improve the use and efficiency of chemical products injected in the return piping and reduces heating costs by returning hot water along the bottom.





Net'n'Clean distributor valve Ø 50 mm

ASTRALPOOL A

DESCRIPTION

Six way distribution valve. This valve is part of the Net'n'Clean cleaning system which is integrated in the pool floor. It distributes water sequentially through its various branches. Made of plastic and AISI 316L it has high resistance to salt water. Maximum working pressure: 1.4 bars. Maximum flow: 15 m³/h. Connections: 7 x Ø 50 mm. 2 pop-up nozzles for branch recommended.



	Code	Standard Pack	Standard weight in kg	Standard volume in m ³
Net'n'Clean distributor valve: European model	21257	1	1.7	0.015



Net'N'Clean distributor valve Ø 63 mm

ASTRALPOOL A

DESCRIPTION

Distributor valve optimized for greater hydraulic performance. Maximum working pressure of 1.5 bars. Maximum flow of 25 m 3 /h. Connections: 7 x Ø 63 mm or 7 x Ø 75 mm. From 2 to 5 nozzles per branch.



	Code	Standard Pack	Standard weight in kg	Standard volume in m³
Net'N'Clean distributor valve Ø 63 mm	35079	1	5.6	0.031





Net'N'Clean reducing wall conduit for nozzles



DESCRIPTION

Reducing conduit to install concrete Net'N'Clean nozzles (26985). Made in white PVC. Ø 50 mm inside & Ø 63 mm outside connections.

	Code	Standard Pack	Standard weight in kg	Standard volume in m³
Reducing wall conduit for nozzles	21248	12	7.3	0.032



Ø 90 mm wall conduit



DESCRIPTION

PVC wall conduit. Cutting area of 120 mm for fitting it to the pool wall or floor. Ø 63 or Ø 75 connection, as required.

	Code	Standard Pack	Standard weight in kg	Standard volume in m ³
Ø 90/Ø 63-Ø 75 mm wall conduit	43590	9	7.3	0.033

For inlets:

Net'N'Clean: 43584

BCN 03: 43586 - 43587 - 43588 - 43589

Return inlet/suction nozzle for high flow rates: 41518 - 41519 - 41520 - 41521



Concrete



Concrete



Fibreglass



Net'N'Clean nozzles



DESCRIPTION

Range of Net'N'Clean nozzles with four different outlets. S4 is recommended for pool floor and S1 or S2 for steps. Designed for concrete pools with glass tiling, liner pools and polyester pools. For in-ground pools, both adjustable and fixed nozzles are available, and for liner pools there are self-tapping nozzles or nozzles with metal inserts.

	Code	Standard Pack	Standard weight in kg	Standard volume in m³
Nozzles				
For concrete pools:				
With swivel joint	26985	12	4.14	0.02
Fixed	26986	12	3.78	0.02
For polyester pools:				
Fixed	21209	12	4.14	0.02
For liner pools:				
Fixed, with PN10 metal insert	28500	12	5.05	0.034
Adjustable, with INSERTS	43584	12	5.64	0.033
Bodies				
For concrete pools:				
With swivel joint	65230	12	4.44	0.02
Fixed	65231	12	4.44	0.02
For polyester pools:				
Fixed	65232	12	4.44	0.02



Inner assembly kit






65234CL144



DESCRIPTION

Colours can be selected with the minimum number of parts. Existing pools can be renewed without any effort.

	Code	Standard Pack	Standard weight in kg	Standard volume in m³
Inner assembly kit				
White	65234	12	4.4	0.031
Beige	65234CL090	12	4.4	0.031
Light grey	65234CL129	12	4.4	0.031
Anthracite grey	65234CL144	12	4.4	0.031





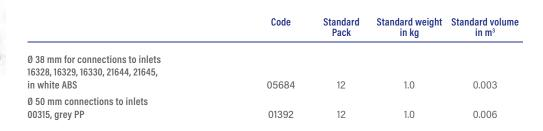




HOSES

Hose connectors







Hose fitting



DESCRIPTION

White ABS plastic.

	Code	Standard Pack	Standard weight in kg	Standard volume in m³
For Ø 38 mm hose, male thread 1½"	01393	12	1.0	0.006

ASTRALPOOL 🖍



Hose cuffs



	Code	Standard Pack	Standard weight in kg	Standard volume in m³
Made in flexible blue PVC				
For Ø 38 mm (01372) hose				
Only for vac inlets 24415	07958	12	2.0	0.003
For Ø 38 mm hose (01372)	01385	12	2.0	0.003
For Ø 50 mm hose (01373)	01386	12	3.0	0.010
Made in flexible white PVC For Ø 38 mm hose (01374-01375				
01376-01377-01378)	01387	12	2.0	0.030
For Ø 50 mm hose (01379)	01388	12	3.0	0.010



Floating suction hose



DESCRIPTION

Transparent blue Polyethylene hose.

	Code	Standard Pack	Standard weight in kg	Standard volume in m ³
Ø 38 mm (1½")	01372	30 m	8.0	0.108
Ø 50 mm (2")	01373	30 m	14.0	0.192



Floating suction hose



DESCRIPTION

Made of blue polyethylene. Includes terminals, except in the 30-m hose (01374, 01379).

	Code	Standard Pack	Standard weight in kg	Standard volume in m³
Ø 38 mm (1½")				
30 m	01374	1	12.0	0.192
15 m	01375	1	5.6	0.192
12 m	01376	1	4.5	0.192
10 m	01377	1	3.0	0.192
8 m	01378	1	3.0	0.192
Ø 50 mm (2")				
30 m	01379	1	15.0	0.240



Hose roller



DESCRIPTION

For hoses of up to 15 metres.

	Code	Standard Pack	Standard weight in kg	Standard volume in m³
Hose roller	66042	1	2.4	0.05



3 TECHNOLOGIES FOR POOL CLEANING

To clean a pool, multiple parameters must be considered when **chosing an automatic cleaning equipment**: shape and lining of the pool, pool size, cleaning expectations, etc.

High technology Zodiac® cleaners match the different features of a pool, the cleaning time and every budget.

3 types of technologies are currently available: electric cleaning, hydraulic cleaning and pressure cleaning.

> ZODIAC® ELECTRIC ROBOTIC CLEANERS: A HIGH-PERFORMANCE, STAND-ALONE SYSTEM

Separate from the filtration system and simply connected to the mains power, they are Plug&Play and **stand-alone equipment.**

With no action required and **programmable** (cleaning time, area to be covered, etc.), they reach every corner of the pool, climb the walls, clean the water line and collect impurities in their own filter basket.

There are different models for all types of pools and spas.





> ZODIAC® HYDRAULIC ROBOTIC CLEANERS: A SIMPLE AND AFFORDABLE SOLUTION

Hydraulic robotic cleaners can be easily installed in the pool filtration system. In fact, they work on the energy produced by your pump.

Vacuum cleaners capture debris by suction and accumulate it in the pump pre-filter.

More affordable than electric cleaners, hydraulic cleaners are connected to a pool vacuum point or a skimmer and are **particularly suitable for the simplest pools** (with a flat floor or gentle slope or above-ground pools).

> AUTOMATIC POLARIS® CLEANERS: The power of a high-pressure clean

These cleaners use the swimming pool's filtration pump as a power source for even more efficient and precise high-pressure cleaning. Instead of being connected to the suction, pressure cleaners are connected to the pool water return, using the vacuum point converted to discharge. In this way, the pool skimmers remain active and maintain full surface filtration capacity.

Pressure cleaners work with a booster pump and have a canister that collects debris sucked in, preventing the pump pre-filter from becoming blocked.



To optimise the efficiency of these accessories, it is essential to **ensure they are compatible with the pool lining**, filtration equipment, environment, etc.



ELECTRIC POOL CLEANERS

A stand-alone and efficient solution

The electric robots combine the best of Zodiac® technology.

Thanks to the embedded cyclone suction, a patented Zodiac[®] technology, **the cleaning performance is maintained throughout the cleaning cycle**. They even capture the finest debris without filter clogging.

Separate from the filtration system, these Plug&Play devices trap debris in their own filter basket, making them stand-alone.



> TORNAX, EFFICIENCY PURE & SIMPLE

The Tornax robotic cleaner guarantees **efficient cleaning** of your pool, completely autonomously, thanks to its smart movement and its rotating brush, which removes debris before collecting it. Tornax is the **lightest** (5.5 kg) of all the Zodiac® robotic cleaners. It is feather-light, meaning it is quick, easy and **effortless** to operate. Tornax is designed not only to be easy to use but also easy to maintain, as the filter can be accessed from the top so it can be rinsed without touching the debris.



> VOYAGER™, EXCEPTIONAL AGILITY

With its patented cyclonic suction, VOYAGER™ range adapts to all pools and all coatings. Thanks to **embedded sensors** such as gyroscope or accelerometer, the robotic cleaner offers **excellent coverage of each pool**. Also remotely accessible via the iAqualink® application. Its helical brushes, its **dual-stage filter canister** (60 and 150 microns) and its large suction inlet of 23cm allow a thorough cleaning of all areas of the pool.



> VORTEX™ PRO 4WD, ULTIMATE POWER IN A 4 X 4 VERSION

Robotic cleaners from the Vortex[™] PRO 4WD range are equipped with Zodiac[®] patented **extra-powerful and long-lasting suction**. Equipped with **4-wheel drive**, these robotic cleaners are truly all-terrain: they adapt to all kinds of surfaces, perfectly grip the walls and get over obstacles more easily. Most of Vortex[™] PRO 4WD robotic cleaners also come with **Lift System** technology, so they are lighter when being removed from water (20% less effort).



> ALPHA iQ™, ULTRA-EFFICIENCY COMBINED WITH INTELLIGENCE

With its Sensor Nav System^{\mathbb{M}}, the ALPHA $iQ^{\mathbb{M}}$ range identifies the configuration of your pool **to optimise movements** and cleaning time. The patented cyclone suction garantees **extremely powerful and long-lasting suction**. Thanks to its patented **Lift System**, ALPHA $iQ^{\mathbb{M}}$ is lighter when removing it from the water. Monitor cleaning progress at any time through the **intuitive interface** of the iAqualink[®] application. ALPHA $iQ^{\mathbb{M}}$ is **upgradeable** thanks to possible optimisations and automatic remote updates.





CYCLONIC SUCTION

Patented technology for powerful cleaning

> HOW DOES IT WORK?

Thanks to its unique design, Vortex cleaners feature Cyclonic Suction : the flow is **keeping debris in suspension inside the filter** and allows a longer lasting suction while limiting the clogging.

Robotic cleaners equipped with cyclonic suction can be found here: VOYAGER™, Alpha iQ™





LIFT SYSTEM

Patented innovation for easier removal from the water

> 20% LESS EFFORT

The robotic cleaner positions itself on the chosen wall and cleans right up to the water line. Then a powerful waterjet propels it from the water: which means you can remove the robot from the water with just 20% of the effort.

> Robotic cleaners equipped with Lift system: RE 4600 iQ, RE 4700 iQ, RA 6300 iQ, RA 6500 iQ, RA 6700 iQ, RA 6800 iQ and RA 6900 iQ





SENSOR NAV SYSTEM™


Smart navigation system for efficient and customized cleaning

> PERSONALISED CLEANING OF EACH POOL

Sensor Nav System™ gathers different embedded features which enable the robotic cleaners to learn all about each pool and to adapt its cleaning in the smartest way.

- · Recognition and analysis of the pool dimensions and shape to provide an optimized navigation pattern and cleaning time for each pool.
- · Focusing on common dirty areas such as bottom of the walls or flat areas of the pool

Robotic cleaners equipped with Smart Nav system™: Alpha iQ™







SWIVEL

Avoid cable tangling

> HOW DOES IT WORK?

Automatic swivel system prevents cable tangling during cleaner operation in the pool.

The cleaner efficiency is optimized and the cable storage is easier.

Robots equipped with Swivel: **RE 4700 iQ, RA 6300 iQ, RA 6500 iQ, RA 6700 iQ, RA 6800 iQ** and **RA 6900 iQ**





4-WHEEL DRIVE (4WD)

Effective cleaning of all surfaces

> GETTING OVER OBSTACLES MORE EASILY

Equipped with **4-wheel drive**, robots from the **Vortex™ PRO 4WD** and **ALPHA iQ™** ranges adapt to all situations.

> OPTIMAL COVERAGE AND PERFECT GRIP

Thanks to their excellent grip, robots from the Vortex™ PRO 4WD and ALPHA iQ™ ranges get into the tiniest corners of the pool and clean all kinds of surface. The robots ensure the pool is cleaned perfectly.

Robotic cleaners equipped with 4 Wheel-drive:

RA 6300 iQ, RA 6500 iQ, RA 6700 iQ, RA 6800 iQ and RA 6900 iQ





DUAL STAGE FILTRATION

Finer filtration and long lasting suction


> 2 FILTERS FOR LONG LASTING SUCTION AND FINER DEBRIS PICK UP

These 2 combined filters offer a larger mesh surface that a standard filter which allows to postpone the clogging effects. This unique design also allows the ability to use the larger mesh filter alone, which can be very useful at the beginning of the season

> HOW DOES IT WORK?

2 imbricated filters : the dirty water flows through a coarse layer first (150 μ) and a finer one after (60 μ). The coarse filter will retain the larger debris and the finer one will then allow a finer filtration.

Robotic cleaners equipped with Dual-stage filtration: **RE 4300, RE 4400 iQ, RE 4600 iQ, RE 4700 iQ, RA 6800 iQ** and **RA 6900 iQ**





A stand-alone and efficient solution

	COMPARATIVE TABLE	RT 2100	RT 3200	RE 4100	RE 4200	RE 4300	RE 4400 iQ	RE 4600 iQ
	OF RANGES TECHNICAL SPECIFICATIONS							
	Surfaces	Liner, polyester hull, reinforced PVC, painted concrete, Tiles *	Liner, polyester hull, reinforced PVC, painted concrete, Tiles *	Tiles, liner, polyester hull, reinforced PVC, painted concrete				
Types of pools	Shapes	Rectangular, oval, free shape	Rectangular, oval, free shape	Rectangular, oval, free shape	Rectangular, oval, free shape	Rectangular, oval, free shape	Rectangular, oval, free shape	Rectangular, oval, free shape
Types	Bottom	Flat, gentle slope, composite slope	Flat, gentle slope, composite slope	Flat, gentle slope, composite slope, diamond shape				
	Size	8 x 4 m (14 m cable)	9 x 4 m (16,5m cable)	9 x 4 m (15m cable)	10 x 5m (15m cable)	10 x 5m (15m cable)	12 x 6 m (18m cable)	12 x 6 m (18m cable)
	Traction	Tracks - 1 motor	Tracks - 1 motor	Tracks - 2 motors				
	Cleaning areas	Floor	Floor / walls	Floor / walls / waterline				
	Cyclonic Suction	-	-	V	V	J.	J	√
9 0	Filtering level	100μ	100μ	100μ	100μ	150/60µ	150/60µ	150/60µ
Performance	Filter capacity	3 L	3 L	4 L	4 L	4 L	4 L	4 L
Perf	Swivel	-	-	-	-	-	-	-
	Sensor Nav System™	-	-	-	-	-	-	-
	Remote control	-	-	-	-	-	-	√ via the app
	Type of brush	Standard	Standard	Helix shaped				
	Number of cycles	1	1	1	2	2	2	2
Cycles	Cleaning cycles	Floor	Floor / walls	Floor / walls / waterline	Floor only Floor / walls / waterline	Floor only Floor / walls / waterline	Floor only Floor / walls / waterline	Floor only Floor / walls / waterline
	Manual cleaning time adjustment	-	-	-	-	-	-	v
	iAqualink® app control	-	-	-	-	-	V	v
	Lift System	-	-	-	-	-	-	√
	7-day timer	-	-	-	-	-	-	-
nse	Full filter indicator	-	-	-	-	-	-	-
Ease of use	Transparent window	-	v	-	v	v	V	v
	Illuminated filter	-	-	-	-	-	J	V
	Type of filter	Rigid Filter canister / Top access	Rigid Filter canister / Top access	Rigid Filter canister / Top access	Rigid Filter canister / Top access	Rigid Filter canister / Top access	Rigid Filter canister / Top access	Rigid Filter canister / Top access
	Trolley	-	-	-	-	-	-	√
ed app	Water tempera- ture display	-	-	-	-	-	-	-
Advanced app features	Spot cleaning mode	-	-	-	-	-	-	-
	Warranty	2 years	2 years	2 years	2 years	2 years	3 years**	3 years**

^{*}For optimal cleaner behavior in some tile pools, it might be necessary to use the specific tile brush accessory.

^{**2} years + 1 year if the cleaner is paired to iAqualink®




	COMPARATIVE TABLE OF RANGES	RE 4700 iQ	RA 6300 iQ	RA 6500 iQ	RA 6700 iQ	RA 6800 iQ	RA 6900 iQ
	TECHNICAL SPECIFICATIONS						
	Surfaces	Tiles, liner, polyester hull, reinforced PVC, painted concrete	Tiles, liner, polyester hull, reinforced PVC, painted concrete	Tiles, liner, polyester hull, reinforced PVC, painted concrete	Tiles, liner, polyester hull, reinforced PVC, painted concrete	Tiles, liner, polyester hull, reinforced PVC, painted concrete	Tiles, liner, polyester hull, reinforced PVC, painted concrete
slood J	Shapes	Rectangular, oval, free shape	Rectangular, oval, free shape	Rectangular, oval, free shape	Rectangular, oval, free shape	Rectangular, oval, free shape	Rectangular, oval, free shape
Types of pools	Bottom	Flat, gentle slope, composite slope, diamond shape	Flat, gentle slope, composite slope, diamond shape	Flat, gentle slope, composite slope, diamond shape	Flat, gentle slope, composite slope, diamond shape	Flat, gentle slope, composite slope, diamond shape	Flat, gentle slope, composite slope, diamond shape
	Size	12 x 6 m (18m with Swivel cable)	12 x 6 m (18m with Swivel cable)	12 x 6 m (18m with Swivel cable)	15 x 7 m (21m with Swivel cable)	15 x 7 m (21m with Swivel cable)	20 x 10 m (25m with Swivel cable)
	Traction	Tracks - 2 motors	4 wheel drive - 2 motors	4 wheel drive - 2 motors	4 wheel drive - 2 motors	4 wheel drive - 2 motors	4 wheel drive - 2 motors
	Cleaning areas	Floor / walls / waterline	Floor / walls / waterline	Floor / walls / waterline	Floor / walls / waterline	Floor / walls / waterline	Floor / walls / waterline
	Cyclonic Suction	✓	√	✓	✓	✓	√
Performance	Filtering level	150/60µ	60µ	60µ	60µ	150/60µ	150/60µ
erforn	Filter capacity	4 L	5 L	5 L	5 L	5 L	5 L
	Swivel	√	√	√	√	√	V
	Sensor Nav System™	-	V	√	√	√	v
	Remote control	√ via the app	-	√ via the app	√ via the app	√ via the app	√ via the app
	Type of brush	Helix shaped	Contact +	Contact +	Contact +	Contact +	Contact +
	Number of cycles	2	2	Multiple	Multiple	Multiple	Multiple
							Multiple from 0h30 to
Cycles	Cleaning cycles	Floor only Floor / walls / waterline	Quick floor only Smart floor/ walls / waterline (calculated time)	Quick floor only Smart floor/ walls / waterline (calculated time) Ultra floor / walls / waterline	Quick floor only Smart floor/ walls / waterline (calculated time) Ultra floor / walls / waterline Waterline only	Quick floor only Smart floor/ walls / waterline (calculated time) Ultra floor / walls / waterline Waterline only	6h with preset cycles Quick floor only Smart floor/ walls / waterline (calculated time) Ultra floor / walls / waterline Waterline only
Cycles	Cleaning cycles Manual cleaning time adjustment	Floor / walls /	Smart floor/ walls / waterline (calculated	Smart floor/ walls / waterline (calculated time) Ultra floor / walls /	Smart floor/ walls / waterline (calculated time) Ultra floor / walls / waterline	Smart floor/ walls / waterline (calculated time) Ultra floor / walls / waterline	Quick floor only Smart floor/ walls / waterline (calculated time) Ultra floor / walls / waterline
Cycles	Manual cleaning	Floor / walls / waterline	Smart floor/ walls / waterline (calculated	Smart floor/ walls / waterline (calculated time) Ultra floor / walls / waterline	Smart floor/ walls / waterline (calculated time) Ultra floor / walls / waterline Waterline only	Smart floor/ walls / waterline (calculated time) Ultra floor / walls / waterline Waterline only	Quick floor only Smart floor/ walls / waterline (calculated time) Ultra floor / walls / waterline Waterline only
Cycles	Manual cleaning time adjustment iAqualink® app	Floor / walls / waterline	Smart floor/ walls / waterline (calculated time)	Smart floor/ walls / waterline (calculated time) Ultra floor / walls / waterline	Smart floor/ walls / waterline (calculated time) Ultra floor / walls / waterline Waterline only	Smart floor/ walls / waterline (calculated time) Ultra floor / walls / waterline Waterline only	Quick floor only Smart floor/ walls / waterline (calculated time) Ultra floor / walls / waterline Waterline only
Cycles	Manual cleaning time adjustment iAqualink® app control	Floor / walls / waterline	Smart floor/ walls / waterline (calculated time)	Smart floor/ walls / waterline (calculated time) Ultra floor / walls / waterline	Smart floor/ walls / waterline (calculated time) Ultra floor / walls / waterline Waterline only	Smart floor/ walls / waterline (calculated time) Ultra floor / walls / waterline Waterline only	Quick floor only Smart floor/ walls / waterline (calculated time) Ultra floor / walls / waterline Waterline only
	Manual cleaning time adjustment iAqualink® app control	Floor / walls / waterline	Smart floor/ walls / waterline (calculated time)	Smart floor/ walls / waterline (calculated time) Ultra floor / walls / waterline	Smart floor/ walls / waterline (calculated time) Ultra floor / walls / waterline Waterline Waterline only	Smart floor/ walls / waterline (calculated time) Ultra floor / walls / waterline Waterline Waterline only	Quick floor only Smart floor/ walls / waterline (calculated time) Ultra floor / walls / waterline Waterline only
	Manual cleaning time adjustment iAqualink® app control Lift System 7-day timer	Floor / walls / waterline	Smart floor/ walls / waterline (calculated time)	Smart floor/ walls / waterline (calculated time) Ultra floor / walls / waterline	Smart floor/ walls / waterline (calculated time) Ultra floor / walls / waterline Waterline Waterline only	Smart floor/ walls / waterline (calculated time) Ultra floor / walls / waterline Waterline only	Quick floor only Smart floor/ walls / waterline (calculated time) Ultra floor / walls / waterline Waterline only
Ease of use Cycles	Manual cleaning time adjustment iAqualink® app control Lift System 7-day timer Full filter indicator	Floor / walls / waterline	Smart floor/ walls / waterline (calculated time)	Smart floor/ walls / waterline (calculated time) Ultra floor / walls / waterline	Smart floor/ walls / waterline (calculated time) Ultra floor / walls / waterline Waterline Waterline only	Smart floor/ walls / waterline (calculated time) Ultra floor / walls / waterline Waterline Waterline only	Quick floor only Smart floor/ walls / waterline (calculated time) Ultra floor / walls / waterline Waterline only
	Manual cleaning time adjustment iAqualink® app control Lift System 7-day timer Full filter indicator Transparent window	Floor / walfs / waterline	Smart floor/ walls / waterline (calculated time) - - - - - - - - - - - - -	Smart floor/ walls / waterline (calculated time) Ultra floor / walls / waterline	Smart floor/ walls / waterline (calculated time) Ultra floor / walls / waterline Waterline Waterline only	Smart floor/ walls / waterline (calculated time) Ultra floor / walls / waterline Waterline only	Quick floor only Smart floor/ walls / waterline (calculated time) Ultra floor / walls / waterline Waterline only
Ease of use	Manual cleaning time adjustment iAqualink® app control Lift System 7-day timer Full filter indicator Transparent window Illuminated filter	Floor / walls / waterline	Smart floor/ walls / waterline (calculated time) - - - - - - - - - - - - -	Smart floor/ walls / waterline (calculated time) Ultra floor / walls / waterline	Smart floor/ walls / waterline (calculated time) Ultra floor / walls / waterline Waterline Waterline only	Smart floor/ walls / waterline (calculated time) Ultra floor / walls / waterline Waterline Waterline only	Quick floor only Smart floor/ walls / waterline (calculated time) Ultra floor / walls / waterline Waterline only
Ease of use	Manual cleaning time adjustment iAqualink® app control Lift System 7-day timer Full filter indicator Transparent window Illuminated filter	Floor / walls / waterline	Smart floor/ walls / waterline (calculated time) - - - - - - - - - - - - -	Smart floor/ walls / waterline (calculated time) Ultra floor / walls / waterline	Smart floor/ walls / waterline (calculated time) Ultra floor / walls / waterline Waterline Waterline only	Smart floor/ walls / waterline (calculated time) Ultra floor / walls / waterline Waterline Waterline only	Quick floor only Smart floor/ walls / waterline (calculated time) Ultra floor / walls / waterline Waterline only
	Manual cleaning time adjustment iAqualink® app control Lift System 7-day timer Full filter indicator Transparent window Illuminated filter Type of filter Trolley Water temperature	Floor / walls / waterline	Smart floor/ walls / waterline (calculated time) - - - - - - - - - - - - -	Smart floor/ walls / waterline (calculated time) Ultra floor / walls / waterline	Smart floor/ walls / waterline (calculated time) Ultra floor / walls / waterline Waterline Waterline only	Smart floor/ walls / waterline (calculated time) Ultra floor / walls / waterline Waterline Waterline Vaterline only	Quick floor only Smart floor/ walls / waterline (calculated time) Ultra floor / walls / waterline Waterline only

^{**2} years + 1 year if the cleaner is paired to iAqualink®
*** 3 years + 1 year if the cleaner is paired to iAqualink®



TORNAX

Efficiency, pure and simple



	COMPARATIVE	RT 2100	RT 3200
	TABLE OF RANGES TECHNICAL SPECIFICATIONS		
sloo	Surfaces	Liner, polyester hull, reinforced PVC, painted concrete, Tiles *	Liner, polyester hull, reinforced PVC, painted concrete, Tiles *
of po	Shapes	Rectangular, oval, free shape	Rectangular, oval, free shape
Types of pools	Size	8 x 4 m (14 m cable)	9 x 4 m (16,5m cable)
	Traction	Tracks - 1 motor	Tracks - 1 motor
	Cleaning areas	Floor	Floor / walls
Φ	Cyclonic Suction	-	-
Performance	Filtering level	100μ	100μ
erfori	Filter capacity	3 L	3 L
	Swivel	-	-
	Sensor Nav System™	-	-
	Remote control	-	-
"	Number of cycles	1	1
Cycles	Cleaning cycles	Floor	Floor / walls
O	Manual cleaning time adjustment	-	-
	iAqualink® app control	-	-
	Lift System	-	-
	7-day timer	-	-
of use	Full filter indicator	-	-
Ease of use	Transparent window	-	✓
ш	Illuminated filter	-	-
	Type of filter	Rigid Filter canister / Top access	Rigid Filter canister / Top access
	Trolley	-	-
	Warranty	2 years	2 years

^{*}For optimal cleaner behavior in some tile pools, it might be necessary to use the specific tile brush accessory.



RT 2100 - TORNAX PRO





EFFICIENCY, PURE AND SIMPLE

- + Efficient floor cleaning
- + Lightweight for effortless handling
- + Easy clean filter

REFERENCE PRICE	
Standard Model	WR000092



ACCESSORIES INCLUDED IN THE PACK		
	-	0
Control box	Fine Filter canister 100µ	Control box base

FOR WHICH TYPE OF POOLS?	
Types of pools	Private in-ground pools and above-ground pools with rigid walls, maximum 8 x 4 m
Pool shapes	Rectangular, oval, free shape
All Floors	Flat, gentle slope, composite slope
Pool surfaces	Liner, polyester hull, reinforced PVC, painted concrete, Tiles *

DESCRIPTION		
Cleaning areas Floor		
Number / Length of cleaning cycles	1 cycle - Floor : 2h30	
Power supply	Autonomous, connected to 230V mains supply before the transformer	
Steering	Pre-programmed	
Drive system	Tracks - 1 motor	
Transmission	Gear transmission	
Brushes	Yes - front brush	
Transparent window	No	
Safety	Deck system, out of water safety, diagnostic, electronic motor protector	
Filtration system / access	Rigid Filter canister with access over the cleaner	
Units / pallet	36	

OPTIONAL ACCESSORIES (NOT INCLUDED)				
Ultra-fine filter canister 60µ	Fine filter canister 100µ	Large debris filter canister 200µ	Trolley	Special tile brush (unit)
R0763100	R0762900	R0763000	R0767600	R0774900

 $[\]mbox{*For optimal cleaner behavior in some tile pools, it might be necessary to use the specific tile brush accessory.}$

TECHNICAL SPECIFICATIONS		
Number of motors	2	
Control box supply	100-240 VAC ; 50 / 60 Hz	
Power supply	30 VDC	
Operating power	100 W	
Cable length / Hose length	14 m	
Cleaner size (L x W x h)	37 x 29 x 30 cm	
Packaging size (L x W x h)	56 x 37 x 38 cm	
Cleaner weight	5,5 kg	
Packaging weight	10 kg	
Filtering surface and level	480 cm ² / 100μ	
Filtering capacity	3 L	
Inlet suction size	17 cm	





RT 3200 - TORNAX PRO





EFFICIENCY, PURE AND SIMPLE

- + Efficient floor and walls cleaning
- + Lightweight for effortless handling
- + Easy clean filter

REFERENCE PRICE	
Standard Model	WR000093



ACCESSORIES INCLUDED IN THE PACK		
	ST.	0
Control box	Fine Filter canister 100µ	Control box base

FOR WHICH TYPE OF POOLS?	
Types of pools	Private in-ground pools and above-ground pools with rigid walls, maximum 9 x 4 m
Pool shapes	Rectangular, oval, free shape
All Floors	Flat, gentle slope, composite slope
Pool surfaces	Liner, polyester hull, reinforced PVC, painted concrete, Tiles *

DESCRIPTION		
Cleaning areas	Floor / walls	
Number / Length of cleaning cycles	1 cycle - Floor / walls : 3h	
Power supply	Autonomous, connected to 230V mains supply before the transformer	
Steering	Pre-programmed	
Drive system	Tracks - 1 motor	
Transmission	Gear transmission	
Brushes	Yes - front brush	
Transparent window	Yes	
Safety	Deck system, out of water safety, diagnostic, electronic motor protector	
Filtration system / access	Rigid Filter canister with access over the cleaner	
Units / pallet	36	

OPTIONAL ACCESSORIES (NOT INCLUDED)				
Ultra-fine filter canister 60µ	Fine filter canister 100µ	Large debris filter canister 200µ	Trolley	Special tile brush (unit)
R0763100	R0762900	R0763000	R0767600	R0774900

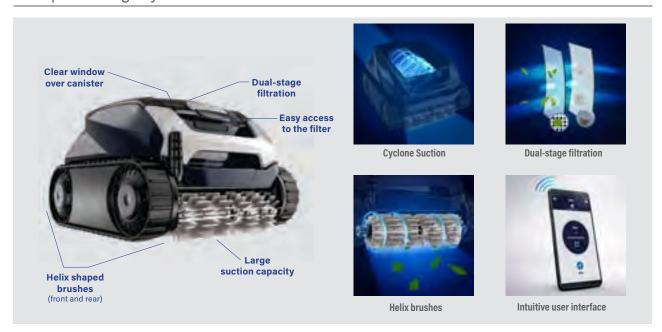
^{*}For optimal cleaner behavior in some tile pools, it might be necessary to use the specific tile brush accessory.

TECHNICAL SPECIFICATIONS		
Number of motors	2	
Control box supply	100-240 VAC ; 50 / 60 Hz	
Power supply	30 VDC	
Operating power	100 W	
Cable length / Hose length	16,5m	
Cleaner size (L x W x h)	37 x 29 x 30 cm	
Packaging size (L x W x h)	56 x 37 x 38 cm	
Cleaner weight	5,5 kg	
Packaging weight	11 kg	
Filtering surface and level	480 cm ² / 100μ	
Filtering capacity	3 L	
Inlet suction size	17 cm	



VOYAGERTM

Exceptional Agility



COMPARATIVE TABLE OF RANGES TECHNICAL SPECIFICATIONS		RE 4100	RE 4200	RE 4300	RE 4400 iQ
	Surfaces	Tiles, liner, polyester hull, reinforced PVC, painted concrete	Tiles, liner, polyester hull, reinforced PVC, painted concrete	Tiles, liner, polyester hull, reinforced PVC, painted concrete	Tiles, liner, polyester hull, reinforced PVC, painted concrete
pood	Shapes	Rectangular, oval, free shape	Rectangular, oval, free shape	Rectangular, oval, free shape	Rectangular, oval, free shape
Types of pools	Bottom	Flat, gentle slope, composite slope, diamond shape	Flat, gentle slope, composite slope, diamond shape	Flat, gentle slope, composite slope, diamond shape	Flat, gentle slope, composite slope, diamond shape
-	Size	9 x 4 m (15m cable)	10 x 5m (15m cable)	10 x 5m (15m cable)	12 x 6 m (18m cable)
	Traction	Tracks - 2 motors	Tracks - 2 motors	Tracks - 2 motors	Tracks - 2 motors
	Cleaning areas	Floor / walls / waterline	Floor / walls / waterline	Floor / walls / waterline	Floor / walls / waterline
	Cyclonic Suction	✓	✓	✓	✓
nce	Filtering level	100μ	100μ	150/60µ	150/60μ
Performance	Filter capacity	4 L	4 L	4 L	4 L
Perf	Swivel	-	-	-	-
	Sensor Nav System™	-	-	-	-
	Remote control	-	-	-	-
	Type of brush	Helix shaped	Helix shaped	Helix shaped	Helix shaped
	Number of cycles	1	2	2	2
Cycles	Cleaning cycles	Floor / walls / waterline	Floor only Floor / walls / waterline	Floor only Floor / walls / waterline	Floor only Floor / walls / waterline
	Manual cleaning time adjustment	-	-	-	-
	iAqualink® app control	-	-	-	✓
	Lift System	-	-	-	-
0	7-day timer	-	-	-	-
Ease of use	Full filter indicator	-	-	-	-
ase	Transparent window	-	✓	√	√
	Illuminated filter	-	-	-	✓
	Type of filter	Rigid Filter canister / Top access	Rigid Filter canister / Top access	Rigid Filter canister / Top access	Rigid Filter canister / Top access
	Trolley	-	-	-	-
p p res	Water temperature display	-	-	•	-
Advanced app features	Spot cleaning mode	-	-	-	-
	Warranty	2 years	2 years	2 years	3 years*

^{*2} years + 1 year if the cleaner is paired to iAqualink®



	COMPARATIVE	RE 4600 iQ	RE 4700 iQ
	TABLE OF RANGES TECHNICAL SPECIFICATIONS		
	rfaces	Tiles, liner, polyester hull, reinforced PVC, painted concrete	Tiles, liner, polyester hull, reinforced PVC, painted concrete
Sha	apes	Rectangular, oval, free shape	Rectangular, oval, free shape
Sha Bott	ttom	Flat, gentle slope, composite slope, diamond shape	Flat, gentle slope, composite slope, diamond shape
Size	е	12 x 6 m (18m cable)	12 x 6 m (18m cable)
Trac	ction	Tracks - 2 motors	Tracks - 2 motors
Clea	aning areas	Floor / walls / waterline	Floor / walls / waterline
Cyc	clonic Suction	✓	√
g Filte	tering level	150/60μ	150/60μ
Filte Filte Swin	ter capacity	4 L	4 L
Swi	ivel	-	✓
	nsor Nav System™	-	-
Rem	mote control	√ via the app	√ via the app
Тур	pe of brush	Helix shaped	Helix shaped
	mber of cycles	2	2
Clea	aning cycles	Floor only Floor / walls / waterline	Floor only Floor / walls / waterline
	nual cleaning time adjustment	✓	✓
iAqı	ualink® app control	✓	✓
Lift	System	✓	✓
7-da	ay timer	-	-
Full Tran	I filter indicator	-	-
g Tran	nsparent window	✓	✓
Illur	minated filter	✓	✓
Тур	pe of filter	Rigid Filter canister / Top access	Rigid Filter canister / Top access
Troll	lley	✓	✓
Advanced app features Spot	ter temperature display	-	•
Advo	ot cleaning mode	-	-
War	rranty	3 years*	3 years*

^{*2} years + 1 year if the cleaner is paired to iAqualink $^{\!\otimes}$





EXCEPTIONAL AGILITY

RE 4100 - VOYAGER™





- + Optimal cleaning performance: Patented cyclonic suction / Helix shaped brush / Large suction capacity
- + Optimal coverage: Designed to work on all type of surface / Tracks / accelerometer & gyroscope sensors
- + Ease of use: Top access filter

REFERENCE PRICE



WR000498



2023



ACCESSORIES INCLUDED IN THE PACK







Control box Fine Filter canister 100µ

Control box base

FOR WHICH TYPE OF POOLS?	
Types of pools	Private in-ground pools and above-ground pools with rigid walls, maximum 9 x 4 m
Pool shapes	Rectangular, oval, free shape
All Floors	Flat, gentle slope, composite slope, diamond shape
Pool surfaces	Tiles, liner, polyester hull, reinforced PVC, painted concrete

DESCRIPTION	
Cleaning areas	Floor / walls / waterline
Number / Length of cleaning cycles	1 cycle : - Floor / walls / waterline : 2h
Cleaning cycles	1
Timer	No
Power supply	Autonomous, connected to 230V mains supply before the transformer
Steering	Pre-programmed
Drive system	Tracks - 2 motors
Transmission	Gear transmission
Pressure sensor	No
Brushes	Yes - front brush
Lift System	No
Transparent window	No
Full filter indicator	No
Remote control	No
Water temperature measurement	No
Safety	Deck system, out of water safety, diagnostic, electronic motor protector
Filtration system / access	Rigid Filter canister / Top access
Units / pallet	20

Number of motors	3
Control box supply	200-240 VAC ; 50 / 60 Hz
Power supply	30 VDC
Operating power	150 W
Cable length / Hose length	15m
Cleaner size (L x W x h)	43 x 40 x 30 cm
Packaging size (L x W x h)	56 x 56 x 37 cm
Cleaner weight	8 kg
Packaging weight	14kg
Filtering surface and level	526 cm ² / 100μ
Filtering capacity	4L
Inlet suction size	23 cm

TECHNICAL SPECIFICATIONS

OPTIONAL ACCESSORIES (NOT INCLUDED)				
Main canister 200µ for single filter	Main canister 150µ for dual stage filter	Over canister 60µ for dual stage filter	Protective cover	Trolley
R0897700	R0897600	R0898100	R0568100	R0639500



RE 4200 - VOYAGER™





EXCEPTIONAL AGILITY

- + Optimal cleaning performance : Patented cyclonic suction / Helix shaped brushes / Large suction capacity
- + Integrated agility: Designed to work in all pool shapes or surfaces / Tracks / accelerometer & gyroscope sensors
- + Ease of use: Top access filter / transparent window

2	
YEAR	
WADDANTY	



REFERENCE PRICE	
Standard Model	WR000331

ACCESSORIES INCLUDED IN THE PACK







Control box

Fine Filter canister 100µ

Control box base

FOR WHICH TYPE OF POOLS?	
Types of pools	Private in-ground pools and above-ground pools with rigid walls, maximum 10 x 5m
Pool shapes	Rectangular, oval, free shape
All Floors	Flat, gentle slope, composite slope, diamond shape
Pool surfaces	Tiles, liner, polyester hull, reinforced PVC, painted concrete

DESCRIPTION	
Cleaning areas	Floor / walls / waterline
Number / Length of cleaning cycles	2 cycles : - Floor only : 1h30 - Floor / walls / waterline : 2h30
Timer	No
Power supply	Autonomous, connected to 230V mains supply before the transformer
Steering	Pre-programmed
Drive system	Tracks - 2 motors
Transmission	Gear transmission
Pressure sensor	No
Brushes	Yes - front brushes
Lift System	No
Transparent window	Yes
Full filter indicator	No
Remote control	No
Water temperature measurement	No
Safety	Deck system, out of water safety, diagnostic, electronic motor protector
Filtration system / access	Rigid Filter canister / Top access
Units / pallet	20

OPTIONAL A	CCESSORIES (N	IOT INCLUDED)		
Main canister 200µ for single filter	Main canister 150µ for dual stage filter	Over canister 60µ for dual stage filter	Protective cover	Trolley
R0897700	R0897600	R0898100	R0568100	R0639500

TECHNICAL SPECIFICATIONS		
Number of motors	3	
Control box supply	200-240 VAC ; 50 / 60 Hz	
Power supply	30 VDC	
Operating power	150 W	
Cable length / Hose length	15m	
Cleaner size (L x W x h)	43 x 40 x 30 cm	
Packaging size (L x W x h)	56 x 56 x 37 cm	
Cleaner weight	8 kg	
Packaging weight	14kg	
Filtering surface and level	526 cm ² / 100μ	
Filtering capacity	4L	
Inlet suction size	23 cm	



RE 4300 - VOYAGER™





EXCEPTIONAL AGILITY

- + Optimal cleaning performance : Patented cyclonic suction / Helix shaped brushes / Progressive dual stage filtration 150/60µ
- + Integrated agility: Designed to work in all pool shapes or surfaces / Tracks / accelerometer & gyroscope sensors
- + Ease of use: Top access filter / transparent window

7	
	YEAR
WAR	ΥΤΝΔΩ





REFERENCE PRICE	
Standard Model	WR000449

ACCESSORIES INCLUDED IN THE PACK







Control box

Dual Filter canister 60µ / 150µ

Control box base

FOR WHICH TYPE OF POOLS?	
Types of pools	Private in-ground pools and above-ground pools with rigid walls, maximum 10 x 5m
Pool shapes	Rectangular, oval, free shape
All Floors	Flat, gentle slope, composite slope, diamond shape
Pool surfaces	Tiles, liner, polyester hull, reinforced PVC, painted concrete

DESCRIPTION	
Cleaning areas	Floor / walls / waterline
Number / Length of cleaning cycles	2 cycles : - Floor only : 1h30 - Floor / walls / waterline : 2h30
Cleaning cycles	2
Timer	No
Power supply	Autonomous, connected to 230V mains supply before the transformer
Steering	Pre-programmed
Drive system	Tracks - 2 motors
Transmission	Gear transmission
Pressure sensor	No
Brushes	Yes - front brushes
Lift System	No
Transparent window	Yes
Full filter indicator	No
Remote control	No
Water temperature measurement	No
Safety	Deck system, out of water safety, diagnostic, electronic motor protector
Filtration system / access	Rigid Filter canister / Top access
Units / pallet	20

OPTIONAL ACCESSORIES (NOT INCLUDED)			
Main canister 100μ for single filter Main canister 200μ for single filter Protective cover Trolley			
R0897500	R0897700	R0568100	R0639500

TECHNICAL SPECIFICATIONS		
Number of motors 3		
Control box supply	200-240 VAC ; 50 / 60 Hz	
Power supply	30 VDC	
Operating power	150 W	
Cable length / Hose length	15m	
Cleaner size (L x W x h)	43 x 40 x 30 cm	
Packaging size (L x W x h)	56 x 56 x 37 cm	
Cleaner weight	8 kg	
Packaging weight	14kg	
Filtering surface and level	1066 cm² 150/60μ	
Filtering capacity	4L	
Inlet suction size	23 cm	





RE 4400 iQ - VOYAGER™





EXCEPTIONAL AGILITY

- + Optimal cleaning performance : Patented cyclonic suction / Helix shaped brushes / progressive dual stage filtration 150/60µ
- + Integrated agility: Designed to work in all pool shapes or surfaces / Tracks / accelerometer & gyroscope sensors
- + Control via iAqualink® app: basic features
- + Ease of use: Top access filter / transparent window











ACCESSORIES INCLUDED IN THE PACK







Dual Filter canister 60µ and 150µ



Control box base

TECHNICAL SPECIFICATIONS

Number of motors

Control box supply

Power supply

Operating power Cable length / Hose length

Cleaner weight

Packaging weight

Filtering capacity

Inlet suction size

Cleaner size (L x W x h)

Packaging size (L x W x h)

Filtering surface and level



Free app

3

200-240 VAC ; 50 / 60 Hz 30 VDC

150 W

18m

43 x 40 x 30 cm 56 x 56 x 37 cm

8 kg

14kg 1066 cm²

150/60µ

4L

23 cm

FOR WHICH TYPE OF POOLS?	
Types of pools	Private in-ground pools and above-ground pools with rigid walls, maximum 12 x 6 m
Pool shapes	Rectangular, oval, free shape
All Floors	Flat, gentle slope, composite slope, diamond shape
Pool surfaces	Tiles, liner, polyester hull, reinforced PVC, painted concrete

DESCRIPTION	
Cleaning areas	Floor / walls / waterline
Number / Length of cleaning cycles	2 cycles : - Floor only : 1h30 - Floor / walls / waterline : 2h30
Timer	No
Power supply	Autonomous, connected to 230V mains supply before the transformer
Steering	Pre-programmed
Drive system	Tracks - 2 motors
Transmission	Gear transmission
Pressure sensor	No
Brushes	Yes - front and rear brushes
Lift System	No
Transparent window	Yes
Full filter indicator	No
Remote control	No
Water temperature measurement	No
Safety	Deck system, out of water safety, diagnostic, electronic motor protector
Filtration system / access	Rigid Filter canister / Top access
Units / pallet	20

OPTIONAL ACCESSORIES (NOT INCLUDED)			
Main canister 100μ for single filter Main canister 200μ for single filter Protective cover Trolley			
R0897500	R0897700	R0568100	R0639500

^{* 2} years + 1 year if the cleaner is paired to iAqualink®



RE 4600 iQ - VOYAGERTM





EXCEPTIONAL AGILITY

- + Optimal cleaning performance : Patented cyclonic suction / Helix shaped brushes / progressive dual stage filtration 150/60µ
- + Integrated agility: Designed to work in all pool shapes or surfaces / Tracks / accelerometer & gyroscope sensors
- + Control via iAqualink® app: advanced features
- + Ease of use: Top access filter / transparent window / trolley









REFERENCE PRICE	
Standard Model	WR000323

ACCESSORIES INCLUDED IN THE PACK









Trolley

Control box

Dual Filter canister 60µ and 150µ

TECHNICAL SPECIFICATIONS

Number of motors

Control box supply

Power supply

Operating power Cable length / Hose length

Packaging weight

Filtering capacity

Inlet suction size

Cleaner size (L x W x h)

Packaging size (L x W x h) Cleaner weight

Filtering surface and level

Free app

3

200-240 VAC; 50 / 60 Hz 30 VDC

150 W

18m

43 x 40 x 30 cm 56 x 56 x 47 cm

8 kg

15 kg 1066 cm²

150/60μ

4L

23 cm

FOR WHICH TYPE OF POOLS?	
Types of pools	Private in-ground pools and above-ground pools with rigid walls, maximum 12 x 6 m
Pool shapes	Rectangular, oval, free shape
All Floors	Flat, gentle slope, composite slope, diamond shape
Pool surfaces	Tiles, liner, polyester hull, reinforced PVC, painted concrete

DESCRIPTION		
Cleaning areas	Floor / walls / waterline	
Number / Length of cleaning cycles	2 cycles : - Floor only : 1h30 - Floor / walls / waterline : 2h30	
Timer	No	
Power supply	Autonomous, connected to 230V mains supply before the transformer	
Steering	Pre-programmed	
Drive system	Tracks - 2 motors	
Transmission	Gear transmission	
Pressure sensor	No	
Brushes	Yes - front and rear brushes	
Lift System	Yes	
Transparent window	Yes	
Full filter indicator	No	
Remote control	Yes via the app	
Water temperature measurement	No	
Safety	Deck system, out of water safety, diagnostic, electronic motor protector	
Filtration system / access	Rigid Filter canister / Top access	
Units / pallet	16	

OPTIONAL ACCESSORI	ES (NOT INCLUDED)	
Main canister 100µ for single filter	Main canister 200µ for single filter	Protective cover
R0897500	R0897700	R0568100

OPTIONAL ACCESSORIES (NOT INCLUDED)		
Main canister 100µ for single filter	Main canister 200µ for single filter	Protective cover
R0897500	R0897700	R0568100

^{* 2} years + 1 year if the cleaner is paired to iAgualink®







RE 4700 iQ - VOYAGER™









- + Optimal cleaning performance: Patented cyclonic suction / Helix shaped brushes / Progressive dual stage filtration 150/60µ / Swivel
- + Integrated agility: Designed to work in all pool shapes or surfaces / Tracks / accelerometer & gyroscope sensors
- + Control via iAqualink® app: advanced features
- + Ease of use: Top access filter / transparent window

YEAR	2
WARRANTY*	
WARRAITII	











KEF	EKE	NCE	PKI	CE

Standard Model WF	R000499
-------------------	---------

ACCESSORIES INCLUDED IN THE PACK









Free app

TECHNICAL SPECIFICATIONS



Trolley

Control box

Dual Filter canister 60µ / 150µ

Number of motors

Control box supply

Power supply

Operating power Cable length / Hose length

Cleaner weight

Packaging weight

Filtering capacity Inlet suction size

Filtering surface and level

Cleaner size (L x W x h) Packaging size (L x W x h)

Swivel

3

200-240 VAC; 50 / 60 Hz 30 VDC

150 W

18m 43 x 40 x 30 cm

56 x 56 x 47 cm

8 kg

15 kg 1066 cm²

150/60µ 4L

23 cm

FOR WHICH TYPE OF POOLS?		
Types of pools	Private in-ground pools and above-ground pools with rigid walls, maximum 12 x 6 m	
Pool shapes	Rectangular, oval, free shape	
All Floors	Flat, gentle slope, composite slope, diamond shape	
Pool surfaces	Tiles, liner, polyester hull, reinforced PVC, painted concrete	

DESCRIPTION	
Cleaning areas	Floor / walls / waterline
Number / Length of cleaning cycles	2 cycles : - Floor only : 1h30 - Floor / walls / waterline : 2h30
Cleaning cycles	2
Timer	No
Power supply	Autonomous, connected to 230V mains supply before the transformer
Steering	Pre-programmed
Drive system	Tracks - 2 motors
Transmission	Gear transmission
Pressure sensor	No
Brushes	Yes - front and rear brushes
Lift System	Yes
Transparent window	Yes
Full filter indicator	No
Remote control	Yes via the app
Water temperature measurement	No
Safety	Deck system, out of water safety, diagnostic, electronic motor protector
Filtration system / access	Rigid Filter canister / Top access
Units / pallet	16

OPTIONAL ACCESSORIES (NOT INCLUDED)			
Main canister 100 µ for single filter Main canister 200 µ for single Frotective cover			
R0897500	R0897700	R0568100	

^{* 2} years + 1 year if the cleaner is paired to iAqualink®



ALPHA IQ™

Ultra-efficiency combined with intelligence





ALPHA iQ™ PRO

Ultra-efficiency combined with intelligence





Personalised cleaning Sensor Nav Sytem™



Patented Cyclone suction



Lift System: Easy-to-use and lighter removal from the water



Intuitive Wi-Fi connected control

COMPARATIVE
TABLE
OF RANGES

TECHNICAL SPECIFICATIONS



Alpha 63 iQ Bio



RA 6300 iQ



4 years*

RA 6500 iQ





4 years*

RA 6700 iQ

				A 10	and A
slo	Surfaces	Tiles, liner, polyester hull, reinforced PVC, painted concrete	Tiles, liner, polyester hull, reinforced PVC, painted concrete	Tiles, liner, polyester hull, reinforced PVC, painted concrete	Tiles, liner, polyester hull, reinforced PVC, painted concrete
of po	Shapes	Rectangular, oval, free shape	Rectangular, oval, free shape	Rectangular, oval, free shape	Rectangular, oval, free shape
Types of pools	Size	Natural and biological swimming pools, maximum 12 x 6 m (18m with Swivel cable)	12 x 6 m (18m with Swivel cable)	12 x 6 m (18m with Swivel cable)	15 x 7 m (21m with Swivel cable)
	Traction	4 wheel drive - 2 motors	4 wheel drive - 2 motors	4 wheel drive - 2 motors	4 wheel drive - 2 motors
	Cleaning areas	Floor / walls / waterline	Floor / walls / waterline	Floor / walls / waterline	Floor / walls / waterline
	Cyclonic Suction	✓	✓	✓	✓
e	Filtering level	400μ	60μ	60μ	60µ
Performance	Filter capacity	5 L	5 L	5 L	5 L
erforr	Swivel	✓	✓	✓	✓
Pe	Sensor Nav System™	✓	✓	✓	✓
	Remote control	-	-	(with app)	(with app)
	Pressure Sensor	-	-	✓	✓
	Type of brush	Contact +	Contact +	Contact +	Contact +
	Number of cycles	2	2	Multiple	Multiple
Cycles	Cleaning cycles	Quick floor only Smart floor/ walls / waterline (calculated time)	Quick floor only Smart floor/ walls / waterline (calculated time)	Quick floor only Smart floor/ walls / waterline (calculated time) Ultra floor / walls / waterline	Quick floor only Smart floor/ walls / waterline (calculated time) Ultra floor / walls / waterline Waterline only
	Manual cleaning time adjustment	-	-	✓	✓
	iAqualink® app control	✓	V	✓	✓
	Lift System	✓	✓	✓	✓
٥	7-day timer	-	-	√	✓
Ease of use	Full filter indicator	✓	✓	√	✓
ase	Transparent window	✓	✓	✓	✓
ш	Illuminated filter	✓	✓	✓	✓
	Type of filter	Rigid Filter canister / Top access	Rigid Filter canister / Top access	Rigid Filter canister / Top access	Rigid Filter canister / Top access
	Trolley	✓	✓	V	✓
ced	Water temperature display	-	-	-	√ (info in app)
Advanced app features	Spot cleaning mode	-	-	-	√

^{* 3} years + 1 year if the cleaner is paired to iAqualink®

4 years*



	COMPARATIVE TABLE OF RANGES TECHNICAL SPECIFICATIONS	RA 6800 iQ	RA 6900 iQ
<u>s</u>	Surfaces	Tiles, liner, polyester hull, reinforced PVC, painted concrete	Tiles, liner, polyester hull, reinforced PVC, painted concrete
ood j	Shapes	Rectangular, oval, free shape	Rectangular, oval, free shape
Types of pools	Size	15 x 7 m (21m with Swivel cable)	20 x 10 m (25m with Swivel cable)
	Traction	4 wheel drive - 2 motors	4 wheel drive - 2 motors
	Cleaning areas	Floor / walls / waterline	Floor / walls / waterline
	Cyclonic Suction	✓	✓
ø	Filtering level	150 and 60µ	150 and 60µ
Performance	Filter capacity	5 L	5 L
rforr	Swivel	✓	✓
Pe	Sensor Nav System™	√	✓
	Remote control	(with app)	(with app)
	Pressure Sensor	✓	✓
	Type of brush	Contact +	Contact +
Cycles	Number of cycles	Multiple	Multiple
	Cleaning cycles	Quick floor only Smart floor/ walls / waterline (calculated time) Ultra floor / walls / waterline Waterline only	Multiple from 0h30 to 6h with preset cycles Quick floor only Smart floor/ walls / waterline (calculated time) Ultra floor/ walls / waterline Waterline only
	Manual cleaning time adjustment	√ .	✓
	iAqualink® app control	√ .	✓
	Lift System	✓	✓
Ф	7-day timer	✓	✓
Ease of use	Full filter indicator	✓	✓
ase	Transparent window	✓	✓
Ш	Illuminated filter	✓	✓
	Type of filter	Rigid Filter canister / Top access	Rigid Filter canister / Top access
	Trolley	✓	✓
p p lres	Water temperature display	√ (info in app)	√ (info in app)
Advanced app features	Spot cleaning mode	✓	✓
	Warranty	4 years*	4 years*

^{* 3} years + 1 year if the cleaner is paired to iAqualink®



Alpha 63 iQ Bio ALPHA iQ™ PRO















ULTRA-EFFICIENCY COMBINED WITH INTELLIGENCE FOR NATURAL AND BIOLOGICAL SWIMMING POOLS

- + Sensor Nav Sytem™: intelligent and personalised cleaning
- + Ultra-powerful & long lasting suction
- + Effortless removal from water
- + Wi-fi connected: intuitive interface and advanced functionalities in app from everywhere

REFERENCE PRICE	
Standard Model	WR000277

ACCESSORIES INCLUDED IN THE PACK











TECHNICAL SPECIFICATIONS

Number of motors

Control box supply

Cable length / Hose length

Packaging size (L x W x h)

Filtering surface and level

Cleaner size (L x W x h)

Power supply Operating power

Cleaner weight

Packaging weight

Filtering capacity

Inlet suction size



200-240 VAC; 50 / 60 Hz

30 VDC

150 W

18m with Swivel

43 x 48 x 27 cm

56 x 56 x 46 cm

10 kg

19,7 kg

1180 cm² / 400µ

5 L

24,5 cm

Trolley

Control box

Filter canister 400µ

Contact + Brushes

Swivel Free app

FOR WHICH TYPE OF POOLS?		
Types of pools	natural and biological swimming pools, maximum 12 x 6 m	
Pool shapes	Rectangular, oval, free shape	
All Floors	Flat, gentle slope, composite slope, diamond shape	
Pool surfaces	Tiles, liner, polyester hull, reinforced PVC, painted concrete	

DESCRIPTION			
Cleaning areas	Floor / walls / waterline		
Number / Length of cleaning cycles	2 cycles - Quick: floor only 1h15 - Smart: floor/ walls / waterline (calculated time)		
Timer	No		
Power supply	Autonomous, connected to 230V mains supply before the transformer		
Steering	Pre-programmed		
Drive system	4 wheel drive - 2 motors		
Transmission	Gear transmission		
Pressure sensor	No		
Brushes	Yes (Contact + Brushes)		
Lift System	Yes		
Transparent window	Yes		
Full filter indicator	Yes		
Remote control	No		
Water temperature measurement	No		
Safety	Deck system, out of water safety, diagnostic, electronic motor protector		
Filtration system / access	Rigid Filter canister with access over the cleaner		
Units / pallet	16		

OPTIONAL ACCESSORIES (NOT INCLUDED)				
Ultra-fine filter canister 60µ	Fine filter canister 100µ	Large debris filter canister 200µ	Protective cover	
R0863500	R0863600	R0863700	R0568100	

^{* 3} years + 1 year if the cleaner is paired to iAqualink®





RA 6300 iQ - ALPHA iQ™ PRO





ULTRA-EFFICIENCY COMBINED WITH INTELLIGENCE

- + Sensor Nav Sytem™: intelligent and personalised cleaning
- + Ultra-powerful & long lasting suction
- + Effortless removal from water
- + Wi-fi connected: intuitive interface and advanced functionalities in app from everywhere









REFERENCE PRICE	
Standard Model	WR000199











TECHNICAL SPECIFICATIONS

Number of motors Control box supply

Power supply

Operating power Cable length / Hose length

Cleaner weight

Packaging weight

Inlet suction size

Cleaner size (L x W x h)

Packaging size (L x W x h)

Filtering surface and level Filtering capacity



200-240 VAC ; 50 / 60 Hz

30 VDC 150 W

18m with Swivel

43 x 48 x 27 cm

56 x 56 x 46 cm

10 kg

19,7 kg 1180 cm² / 60µ

5 L

24,5 cm

Trolley

Control box Ultra-Fine Filter canister 60µ

Contact + Brushes

Swivel Free app

FOR WHICH TYPE OF POOLS?	
Types of pools	Private in-ground pools and above-ground pools with rigid walls, maximum 12 x 6 m
Pool shapes	Rectangular, oval, free shape
All Floors	Flat, gentle slope, composite slope, diamond shape
Pool surfaces	Tiles, liner, polyester hull, reinforced PVC, painted concrete

DESCRIPTION		
Cleaning areas	Floor / walls / waterline	
Number / Length of cleaning cycles	2 cycles - Quick: floor only 1h15 - Smart: floor/ walls / waterline (calculated time)	
Timer	No	
Power supply	Autonomous, connected to 230V mains supply before the transformer	
Steering	Pre-programmed	
Drive system	4 wheel drive - 2 motors	
Transmission	Gear transmission	
Pressure sensor	No	
Brushes	Yes (Contact + Brushes)	
Lift System	Yes	
Transparent window	Yes	
Full filter indicator	Yes	
Remote control	No	
Water temperature measurement	No	
Safety	Deck system, out of water safety, diagnostic, electronic motor protector	
Filtration system / access	Rigid Filter canister with access over the cleaner	
Units / pallet	16	

OPTIONAL ACCESSORIES (NOT INCLUDED)			
Ultra-fine filter canister 60µ	Fine filter canister 100µ	Large debris filter canister 200µ	Protective cover
R0863500	R0863600	R0863700	R0568100

* 3 years + 1 year	if the cleaner is paired	to iAqualink®



RA 6500 iQ - ALPHA iQ™ PRO





- + Sensor Nav Sytem™: intelligent and personalised cleaning
- + Ultra-powerful & long lasting suction
- + Effortless removal from water
- + Wi-fi connected : intuitive interface and advanced functionalities in app from everywhere









ACCESSORIES INCLUDED IN THE PACK











WR000198



ZODIAC°

Trolley Control box

Ultra-Fine Filter canister 60µ

Contact + Brushes

Swivel Free app

FOR WHICH TYPE OF POOLS?	
Types of pools	Private in-ground pools and above-ground pools with rigid walls, maximum 12 x 6 m
Pool shapes	Rectangular, oval, free shape
All Floors	Flat, gentle slope, composite slope, diamond shape
Pool surfaces	Tiles, liner, polyester hull, reinforced PVC, painted concrete

DESCRIPTION	
Cleaning areas	Floor / walls / waterline
Number / Length of cleaning cycles	Multiple from 0h30 to 3h30 with preset cycles: - Quick: floor only 1h15 - Smart: floor/ walls / waterline (calculated time) - Ultra: floor / walls / waterline (2h45)
Timer	7-days
Power supply	Autonomous, connected to 230V mains supply before the transformer
Steering	Pre-programmed
Drive system	4 wheel drive - 2 motors
Transmission	Gear transmission
Pressure sensor	Yes
Brushes	Yes (Contact + Brushes)
Lift System	Yes
Transparent window	Yes
Full filter indicator	Yes
Remote control	Remote control mode (with app)
Water temperature measurement	No
Safety	Deck system, out of water safety, diagnostic, electronic motor protector
Filtration system / access	Rigid Filter canister with access over the cleaner
Units / pallet	16

OPTIONAL ACCESSORIES (NOT INCLUDED)			
Ultra-fine filter canister 60µ	Fine filter canister 100µ	Large debris filter canister 200µ	Protective cover
R0863500	R0863600	R0863700	R0568100

TECHNICAL SPECIFICATIONS		
Number of motors 3		
Control box supply	200-240 VAC ; 50 / 60 Hz	
Power supply	30 VDC	
Operating power	150 W	
Cable length / Hose length	18m with Swivel	
Cleaner size (L x W x h)	43 x 48 x 27 cm	
Packaging size (L x W x h)	56 x 56 x 46 cm	
Cleaner weight	10 kg	
Packaging weight	19,9 kg	
Filtering surface and level	1180 cm ² / 60μ	
Filtering capacity	5 L	
Inlet suction size	24,5 cm	



RA 6700 iQ - ALPHA iQ™ PRO





ULTRA-EFFICIENCY COMBINED WITH INTELLIGENCE

- + Sensor Nav Sytem™: intelligent and personalised cleaning
- + Ultra-powerful & long lasting suction
- + Effortless removal from water
- + Wi-fi connected: intuitive interface and advanced functionalities in app from everywhere

























TECHNICAL SPECIFICATIONS

Number of motors **Control box supply**

Cable length / Hose length

Cleaner size (L x W x h)

Packaging size (L x W x h)

Filtering surface and level

Power supply Operating power

Cleaner weight

Packaging weight

Filtering capacity

Inlet suction size



200-240 VAC ; 50 / 60 Hz 30 VDC

150 W

21m with Swivel

43 x 48 x 27 cm

56 x 56 x 46 cm

10 kg

20,2 kg

1180 cm² / 60µ

5 L

24,5 cm

Trolley

Control box

Ultra-Fine Filter canister 60µ

Contact + Brushes

Swivel Free app

FOR WHICH TYPE OF POOLS?	
Types of pools	Private in-ground pools and above-ground pools with rigid walls, maximum 15 x 7 m
Pool shapes	Rectangular, oval, free shape
All Floors	Flat, gentle slope, composite slope, diamond shape
Pool surfaces	Tiles, liner, polyester hull, reinforced PVC, painted concrete

DESCRIPTION		
Cleaning areas	Floor / walls / waterline	
Number / Length of cleaning cycles	Multiple from 0h30 to 3h30 with preset cycles: - Quick: floor only 1h15 - Smart: floor/ walls / waterline (calculated time) - Ultra: floor / walls / waterline (2h45) - Waterline only: 0h45	
Timer	7-days	
Power supply	Autonomous, connected to 230V mains supply before the transformer	
Steering	Pre-programmed	
Drive system	4 wheel drive - 2 motors	
Transmission	Gear transmission	
Pressure sensor	Yes	
Brushes	Yes (Contact + Brushes)	
Lift System	Yes	
Transparent window	Yes	
Full filter indicator	Yes	
Remote control	Remote control mode (with app)	
Water temperature measurement	Yes (info in app)	
Safety	Deck system, out of water safety, diagnostic, electronic motor protector	
Filtration system / access	Rigid Filter canister with access over the cleaner	
Units / pallet	16	

OPTIONAL ACCESSORIES (NOT INCLUDED)				
Ultra-fine filter canister 60µ	Fine filter canister 100µ	Large debris filter canister 200µ	Protective cover	
R0863500	R0863600	R0863700	R0568100	

* 3 years + 1 year if the cleaner is paired to iAqualink®

JO	ÖÖ	IUU	J		
	3	9	1		





RA 6800 iQ - ALPHA iQ™ PRO



ULTRA-EFFICIENCY COMBINED WITH INTELLIGENCE

- + Sensor Nav Sytem™: intelligent and personalised cleanin
- + Ultra-powerful & long lasting suction
- + Dual-Stage filtration
- + Effortless removal from water
- + Wi-fi connected : intuitive interface and advanced functionalities in app from everywhere









REFERENCE PRICE		
Standard Model	WR000295	







ACCESSORIES INCLUDED IN THE PACK













Trolley

Control box

Dual-Stage filter 150 + 60μ (with possibility to use 150μ alone)

Contact + Brushes

Swivel Free app

FOR WHICH TYPE OF POOLS	?
Types of pools	Private in-ground pools and above-ground pools with rigid walls, maximum 15 x 7 m
Pool shapes	Rectangular, oval, free shape
All Floors	Flat, gentle slope, composite slope, diamond shape
Pool surfaces	Tiles, liner, polyester hull, reinforced PVC, painted concrete

DESCRIPTION	
Cleaning areas	Floor / walls / waterline
Number / Length of cleaning cycles	Multiple from 0h30 to 3h30 with preset cycles: - Quick: floor only 1h15 - Smart: floor/ walls / waterline (calculated time) - Ultra: floor / walls / waterline (2h45) - Waterline only: 0h45
Timer	7-days
Power supply	Autonomous, connected to 230V mains supply before the transformer
Steering	Pre-programmed
Drive system	4 wheel drive - 2 motors
Transmission	Gear transmission
Pressure sensor	Yes
Brushes	Yes (Contact + Brushes)
Lift System	Yes
Transparent window	Yes
Full filter indicator	Yes
Remote control	Remote control mode (with app)
Water temperature measurement	Yes (info in app)
Safety	Deck system, out of water safety, diagnostic, electronic motor protector
Filtration system / access	Rigid Filter canister with access over the cleaner
Units / pallet	16

TECHNICAL SPECIFICATIONS		
Number of motors	3	
Control box supply	200-240 VAC ; 50 / 60 Hz	
Power supply	30 VDC	
Operating power	150 W	
Cable length / Hose length	21m with Swivel	
Cleaner size (L x W x h)	43 x 48 x 27 cm	
Packaging size (L x W x h)	56 x 56 x 46 cm	
Cleaner weight	10 kg	
Packaging weight	20,5 kg	
Filtering surface and level	1827 cm ² / 150 and 60µ	
Filtering capacity	5 L	
Inlet suction size	24,5 cm	

OPTIONAL ACCESSORIES (NOT INCLUDED)					
Coarse filter 150µ for stand alone or Dual-Stage use	Ultra-fine filter 60µ for Dual-Stage use	Fine filter canister 100µ	Large debris filter canister 200µ	Ultra-fine filter canister 60µ	Protective cover
R0913300	R0913400	R0863600	R0863700	R0863500	R0568100

^{* 3} years + 1 year if the cleaner is paired to iAqualink®





RA 6900 iQ - ALPHA iQ™ PRO



ULTRA-EFFICIENCY COMBINED WITH INTELLIGENCE

- + Sensor Nav Sytem™: intelligent and personalised cleaning
- + Ultra-powerful & long lasting suction
- + Dual-Stage filtration
- + Effortless removal from water
- + Wi-fi connected: intuitive interface and advanced functionalities in app from everywhere









REFERENCE PRICE		
Standard Model	WR000296	







ACCESSORIES INCLUDED IN THE PACK













Trolley

Control box

Dual-Stage filter 150 + 60μ (with possibility to use 150μ alone)

Contact + Brushes

Swivel Free app

FOR WHICH TYPE OF POOLS	?
Types of pools	Private in-ground pools and above-ground pools with rigid walls, maximum 20 x 10 m
Pool shapes	Rectangular, oval, free shape
All Floors	Flat, gentle slope, composite slope, diamond shape
Pool surfaces	Tiles liner polyester hull reinforced PVC painted concrete

DESCRIPTION	
Cleaning areas	Floor / walls / waterline
Number / Length of cleaning cycles	Multiple from 0h30 to 6h with preset cycles: - Quick: floor only 1h15 - Smart: floor/ walls / waterline (calculated time) - Ultra: floor / walls / waterline (2h45) - Waterline only: 0h45
Timer	7-days
Power supply	Autonomous, connected to 230V mains supply before the transformer
Steering	Pre-programmed
Drive system	4 wheel drive - 2 motors
Transmission	Gear transmission
Pressure sensor	Yes
Brushes	Yes (Contact + Brushes)
Lift System	Yes
Transparent window	Yes
Full filter indicator	Yes
Remote control	Remote control mode (with app)
Water temperature measurement	Yes (info in app)
Safety	Deck system, out of water safety, diagnostic, electronic motor protector
Filtration system / access	Rigid Filter canister with access over the cleaner
Units / pallet	16

TECHNICAL SPECIFICATIONS				
Number of motors	3			
Control box supply	200-240 VAC ; 50 / 60 Hz			
Power supply	30 VDC			
Operating power	150 W			
Cable length / Hose length	25m with Swivel			
Cleaner size (L x W x h)	43 x 48 x 27 cm			
Packaging size (L x W x h)	56 x 56 x 46 cm			
Cleaner weight	10 kg			
Packaging weight	20,9 kg			
Filtering surface and level	1827 cm ² / 150 and 60µ			
Filtering capacity	5 L			
Inlet suction size	24,5 cm			

OPTIONAL ACCESSO	ORIES (NOT INCL	_UDED)			
Coarse filter 150µ for stand alone or Dual-Stage use	Ultra-fine filter 60µ for Dual-Stage use	Fine filter canister 100µ	Large debris filter canister 200µ	Ultra-fine filter canister 60µ	Protective cover
R0913300	R0913400	R0863600	R0863700	R0863500	R0568100

^{* 3} years + 1 year if the cleaner is paired to iAqualink®



DIAGNOSTIC TOOLS

DIAG BOX

- + Simple system with display for off-line use (without a PC)
- + Possible out-of-water testing in off-line mode
- + Can be connected to a PC for full diagnostic check
- + Multiple light panel provided with colour coding for all products

WHICH PRODUCTS?

All Vortex[™] products (including Vortex[™]1) All Tornax[™]
All CyclonX[™] products
Lazernaut NT, Cybernaut[™] NT (2010 ONWARDS)

TESTED ELEMENTS?

In off-line mode: box/motor block/cable/remote control

Voyager/XA Type/CNX, Alpha iQ platforms cannot be diagnose with the Diag Box.

The diagnostic must be performed with its own control box (by entering in Diagnostic mode. See details in the technical procedure or with an Alpha iQ control box which diag Alpha iQ & Voyager/XA Type/CNX models too).



PRODUCT REFERENCE

Product reference: R0685300

Robot type	Elements to be tested	Type of cable to be connected
CyclonX™	Robot	GREY adapter
	Control unit	BLUE adapter -
Vortex™ TornaX	Motor block	BROWN adapter
	Robot	Robot floating cable
	Control unit	GREEN adapter
Vortex [™] 1	Robot	RED adapter
azernaut, Cybernaut™ NT (>2010)	Robot (via robot control unit)	YELLOW adapter

DIAG CABLE MOTOR BLOCK FOR SELF-DIAGNOSABLE PLATFORMS

WHICH PRODUCTS?

Brown adapter (identical to the one supplied in the Diag box) to diagnose the motor block of models of Alpha iQ™ range by connecting the motor **directly to the control box of the cleaner.**



PRODUCT REFERENCE

Product reference: R0616900

WHICH PRODUCTS?

White adaptator (identical to the one supplied in the Diag box) to diagnose the motor block of models of Voyager/XA Type/CNX ranges by connecting the motor directly to the control box of the cleaner

PRODUCT REFERENCE

Product reference: R0616900





SPABOTTM

THE FIRST AUTOMATIC CLEANER FOR SPAS





EFFORTLESS SPA CLEANING

The very first automatic cleaner for residential spas. Spabot is a cordless robot that is operating thanks to a rechargeable Lithium-Ion battery. The LEDs indicate the level of charge and the state of the cycle.



OPTIMAL COVERAGE

Spabot cleans efficiently the floor, seats and waterline within 60 minutes. It is equipped with a 1L filter basket that provides a filtration of 100 microns, to capture all types of debris.



EASE OF USE

With a weight of 2,5 kg, Spabot is compact and light for easy handling and retrieval from the spa. It floats at the end of its cycle so that you can easily grab it. The transparent window allows a good visibility of the debris, and you can easily remove the filter canister thanks to its top access.









ELECTRIC CORDLESS

RS 0800 - SPABOT™





- + Effortless spa cleaning
- + Optimal performance
- + User friendly

REFERENCE PRICE

Standard Model WR000288











Charger



FOR WHICH TYPE OF SPAS?	
Types of spas	Private in-ground and above-ground spas, maximum 3 x 3 m
Spas shapes	All shapes
Spas surfaces	All surfaces

DESCRIPTION		
Cleaning areas	Floor / seats / walls	
Number / Length of cleaning cycles	1 cycle - Floor / seats / walls : 60 min	
Cleaning cycles	1	
Steering	Pre-programmed	
Drive system	Wheels	
Transmission	Geared / Magnetic coupler	
Brushes	Yes - front brush	
Transparent window	Yes	
Safety	Out of water safety, electronic motor pro- tector	
Filtration system / access	Rigid Filter canister with access over the cleaner	
Units / pallet	48	

TECHNICAL SPECIFICATIONS		
Number of motors	3	
Battery Type	Rechargeable Lithium-lon battery	
Battery capacity	6 600 mAh	
Operating power	50 W	
Cleaner size (L x W x h)	28 x 25,5 x 23 cm	
Packaging size (L x W x h)	32 x 28 x 26 cm	
Cleaner weight	2,5 kg	
Packaging weight	3,4 kg	
Filtering surface and level	123 cm ² / 100µ	
Filtering capacity	1 L	
Inlet suction size	7,4 cm	



Spa Wand





- + Targeted cleaning of small volumes : spa, steps...
- + Efficient and easy to use handheld brush and no connection required
- + Debris are collected in a separate stainless steel filter








REFERENCE PRICE	
Standard Model	W9320018

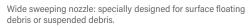
ACCESSORIES INCLUDED IN THE PACK Steel filter 2 sweeping nozzles Wall bracket

FOR WHICH TYPE OF POOLS?		
Types of pools	Private above ground and above-ground pools with rigid walls, spas, steps, overflow gutters, integrated filtering blocks	
Pool shapes	Rectangular, oval, free shape	
All Floors	Flat, gentle slope, composite slope	
Pool surfaces	Tiles, liner, polyester hull, reinforced PVC, painted concrete	

DESCRIPTION	
Power supply	Manual brush
Filtration system / access	Suction line or skimmer
Debris collection	Dust, insects, gravel, leaves,

TECHNICAL SPECIFICATIONS		
Cleaner size (L x W x h)	7 x 7 x 144 cm	
Packaging size (L x W x h)	8 x 9 x 146 cm	
Cleaner weight	1,2 kg	
Packaging weight	1,7 kg	









Double function nozzle: specially designed for debris at the bottom and corners.



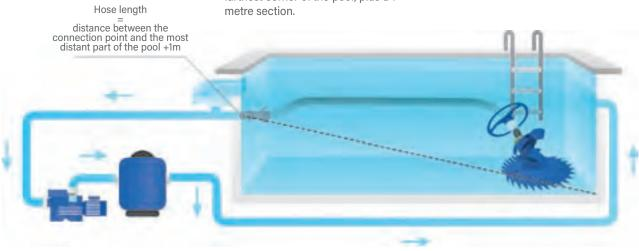
A simple and affordable solution

	T3®	T5 [®] Duo	MX9 [®]
COMPARATIVE TABLE OF RANGES			THE STATE OF THE S
Pool Dimension max.	9 x 5 m	12 x 6 m	12 x 6 m
Number of pipes 1 m - Twist Lock pipe	10	12	12
Motion	Diaphragm	Diaphragm	Mechanical
Suction	-	-	2 turbines with brushes
Pool floors			
Rectangular			
Oval			
Round			
Free shape			
Floor only			
Floor and walls			
Flat			
Gentle slope			
Composit slope			
Diamond shape			
Minimum power required from the filtration pump	1/2 HP	3/4HP	3/4 HP*
Warranty	2 years	2 years	2 years

^{*1} HP needed for tile pools

STANDARD INSTALLATION

- The suction cleaner is connected directly to the vacuum point or skimmer. No electrical connection required.
- The ideal hose length for the pool equals the greatest distance that the cleaner can cover in the pool from the connection point (skimmer) to the farthest corner of the pool, plus a 1 metre section.
- For optimal installation, perform a flow test and adjust the flow rate using an adjusting valve.





T3TN





- + DiaCyclone Diaphragm: even more powerful suction
- + Finned disc: optimum mobility of the cleaner

REFERENCE PRICE	
Standard Model	W70674





ACCESSORIES INCLUDED IN THE PACK









Twist Lock Hoses

Wheel deflector

Flow gauge

Flowkeeper valve (skimmer)

FOR WHICH TYPE OF POOLS?		
Types of pools	Private in-ground pools and above-ground pools with rigid walls, maximum 9 x 5 m	
Pool shapes	Rectangular, oval	
All Floors	Flat, gentle slope	
Pool surfaces	Tiles, liner, polyester hull, reinforced PVC, painted concrete	

DESCRIPTION	
Cleaning areas	Floor
Cleaning cycles	Recomended 6h filtering in three 2h sessions
Power supply	Filtering group
Steering	Random
Filtration system / access	Suction line or skimmer
Suction	Diacyclone Diaphragm
Debris collection	Fine and medium
Units / pallet	27

TECHNICAL SPECIFICATIONS		
Cable length / Hose length	10 sections of 1 m	
Cleaner size (L x W x h)	41 x 36 x 28 cm	
Packaging size (L x W x h)	102,8 x 41,5 x 22,4 cm	
Cleaner weight	1,2 kg	
Packaging weight	6,8 kg	
Filtering surface and level	Pool filtering circuit	
Inlet suction size	30 cm	
Displacement speed	6,5 m/min	
Minimum required filter pump power	1/2 HP	

OPTIONAL ACCESSORIES (NOT INCLUDED)

6 section of 1m Twist Lock hoses
W78055



T5™Duo





- + DiaCyclone Diaphragm: even more powerful suction
- + Flexible Duo Traction Control disc in 2 parts: optimum grip







REFERENCE PRICE	
Standard Model	W78046

ACCESSORIES INCLUDED IN THE PACK









Twist Lock Hoses

Wheel deflector

Flow gauge

Flowkeeper valve (skimmer)

FOR WHICH TYPE OF POOLS?	
Types of pools	Private in-ground pools and above-ground pools with rigid walls, maximum 12 x 6 m
Pool shapes	Rectangular, oval, free shape
All Floors	Flat, gentle slope, composite slope
Pool surfaces	Tiles, liner, polyester hull, reinforced PVC, painted concrete

DESCRIPTION	
Cleaning areas	Floor and walls
Cleaning cycles	Recomended 6h filtering in three 2h sessions
Power supply	Filtering group
Steering	Random
Filtration system / access	Suction line or skimmer
Suction	Diacyclone Diaphragm
Debris collection	Fine and medium
Units / pallet	24

TECHNICAL SPECIFICATIONS	
Cable length / Hose length	12 sections of 1 m
Cleaner size (L x W x h)	44 x 43 x 22 cm
Packaging size (L x W x h)	99 × 45,5 × 29,5 cm
Cleaner weight	1,4 kg
Packaging weight	8,4 kg
Filtering surface and level	Pool filtering circuit
Inlet suction size	44 cm
Displacement speed	6 m/min
Minimum required filter pump power	3/4 HP

OPTIONAL ACCESSORIES (NOT INCLUDED)		
6 section of 1m Twist Lock hoses	Cyclonic™ Leaf Catcher	
W78055	W37110	











- + Pre-programmed X-Drive navigation system : methodical cleaning of
- + Turbo aspiration: a powerful turbine and two peripheral propellers with brushes
- + Exclusive cleaning mode thanks to scrubbing brushes
- + Traction using notched tracks: for perfect stability and total movement
- + Twist Lock Hoses : easy and safe connection

REFERENCE PRICE	
Standard Model	WS000033





ACCESSORIES INCLUDED IN THE PACK

Cyclonic scrubbing brushes Twist Lock Hoses In-ground valve cuff Twist Lock Hoses Cuff T

FOR WHICH TYPE OF POOLS?	
Types of pools	Private in-ground pools and above-ground pools with rigid walls, maximum 12 x 6 m
Pool shapes	Rectangular, oval, free shape
All Floors	Flat, gentle slope, composite slope
Pool surfaces	Tiles, liner, polyester hull, reinforced PVC, painted concrete

DESCRIPTION	
Cleaning areas	Floor and walls
Cleaning cycles	Recomended 6h filtering in three 2h sessions
Power supply	Filtering group
Steering	Random
Filtration system / access	Suction line or skimmer
Suction	Mechanical suction : turbine
Debris collection	Fine and medium
Units / pallet	30

OPTIONAL ACCESSORIES (NOT INCLUDED)	
6 section of 1m Twist Lock hoses	Cyclonic™ Leaf Catcher
W78055	W37110

TECHNICAL SPECIFICATIONS	
Cable length / Hose length	12 sections of 1 m
Cleaner size (L x W x h)	41 x 19 x 22 cm
Packaging size (L x W x h)	102 x 23 x 37 cm
Cleaner weight	3,2 kg
Packaging weight	9,5 kg
Filtering surface and level	Pool filtering circuit
Inlet suction size	36cm
Displacement speed	8 m/min
Minimum required filter pump power	3/4 HP (1 HP forTile pools)





Cyclonic[™] Leaf Catcher ZODIAC •



- + Cyclone suction system: constant suction and dirt remains in suspension
- + no pressure on the pump
- + Large, transparent, easy-to-empty filter basket
- + Fits all hose types

REFERENCE PRICE	
Standard Model	W37110



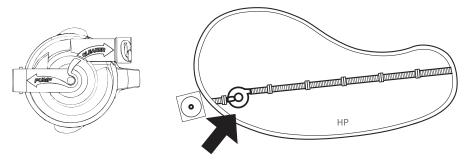
ACCESSORIES INCLUDED IN THE PACK



Standard hose and Twist Lock hose adaptors

DESCRIPTION	
Filtration system / access	Suction line or skimmer
Debris collection	All debris

TECHNICAL SPECIFICATIONS		
Cleaner size (L x W x h)	23 x 19 x 28 cm	
Packaging size (L x W x h)	24 x 20 x 29 cm	
Cleaner weight	1 kg	
Packaging weight	1,3 kg	



Install at the first hose connection closest to skimmer/or suction line. Ensure correct orientation using guides (Pump/Cleaner) on Leaf Catcher lid.




> **Polaris**

The high pressure cleaner

The cleaner sucks in debris using a physical principle called **'Venturi effect'**, which is produced inside the machine and **converts the incoming water into a powerful suction current.**

This characteristic provides maximum efficiency in the minimum time.

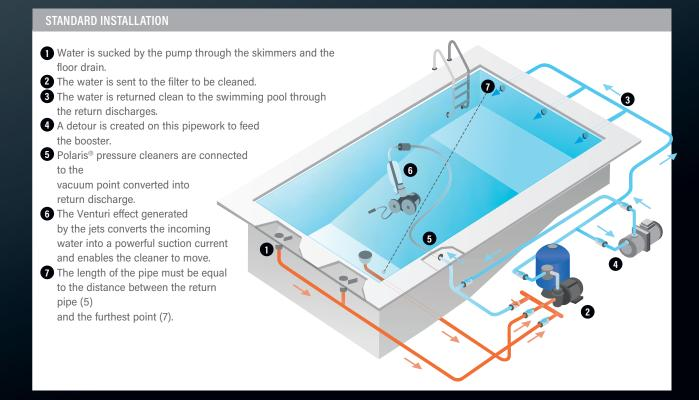


EQUIPMENT NEEDED

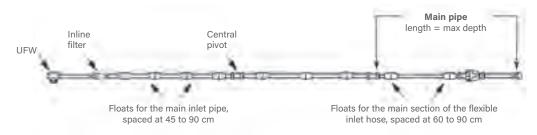
- The pipes of the vacuum point must be made of RIGID 16 bar PVC and not flexible material
- Booster, minimum 1 HP coupled to filtration

For optimum operation, advise your customers to equip their pools with an electrical programming box and a Polaris® booster. This guarantees complete compatibility and ideal suction power.

• Minimum operating pressure 1.8 bar



INSTALLATION OF THE PIPE



♦Polaris



PRESSURE CLEANER

2 jets, ultra-powerful suction Wide suction aperture Automatic back-up valve, anti-jamming.

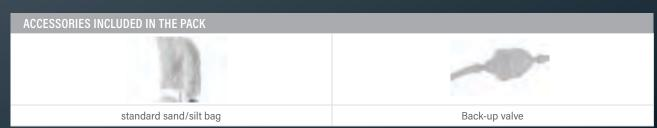
REFERENCE PRICE

Standard Model

W7220000







FOR WHICH TYPE OF POOLS?	
Types of pools	Private in-ground pools
Pool shapes	All shapes
All Floors	Flat bottom, gentle slope, composed slope, diving pit, diamond point
Pool surfaces	Liner

DESCRIPTION	
System type	Pressure cleaner
Steering	Random and automatic reverse
Power supply	Booster pump coupled to filtering
Suction	2 jets Venturi system
Debris collection	Filter bag + sweep hose scrubber

TECHNICAL SPECIFICATIONS		
Required equipment*	1 HP booster pump	
Operating pressure	2,2 bars	
Specific brush socket line	Fixed hose 16 bars	
Speed	15 m / min	
Suction size	7 cm	
Hose length	9,60 m	
Weight	3,2 kg	
Units / pallet	36	

OPTIONAL ACCESSORIES (NOT INCLUDED)				
	Disposable bags (EZ Bag) (packs of 6)	Standard silt bag	Leaf bag	Ultra fine bag
Ref. Polaris	K-52	K-13	K-15	K-14
Ref. Zodiac	W7230114	W7230102	W7230104	W7230103

^{*}Depending on the distance to the technical room





3 jets, ultra-powerful suction Hight speed cleaning Automatic back-up valve, anti-jamming.

REFERENCE PRICE	
Standard Model	

rd Model W7320000

ACCESSORIES INCLUDED IN THE PACK





standard sand/silt bag

Back-up valve

FOR WHICH TYPE OF POOLS?		
Types of pools	Private in-ground pools	
Pool shapes	All shapes	
All Floors	Flat bottom, gentle slope, composed slope, diving pit, diamond point	
Pool surfaces	Liner	

DESCRIPTION	
System type	Pressure cleaner
Steering	Random and automatic reverse
Power supply	Booster pump coupled to filtering
Suction	3 jets Venturi system
Debris collection	Filter bag + sweep hose scrubber

TECHNICAL SPECIFICATIONS		
Required equipment*	1 HP booster pump	
Operating pressure	1,8 bars	
Specific brush socket line	Fixed hose 16 bars	
Speed	20 m / min	
Suction size	6 cm	
Hose length	9,60 m	
Weight	2,5 kg	
Units / pallet	16	

OPTIONAL ACCESSORIES (NOT INCLUDED)			
	Standard silt bag	Leaf bag	Ultra fine bag
Ref. Polaris	9-100-1021	9-100-1012	9-100-1015
Ref. Zodiac	W7330105	W7330101	W7330103

*Depending on the distance to the technical room



3 jets, ultra-powerful suction 3 wheel drive fitted with wide tyres Automatic back-up valve, anti-jamming Stainless steel chain, highly reliable gear system.

REFERENCE PRICE

Standard Model

W7620000





ACCESSORIES INCLUDED IN THE PACK







Ultra-fine filter bag



Back-up valve



Tail Sweep Pro

FOR WHICH TYPE OF POOLS?	
Types of pools	Private in-ground pools
Pool shapes	All shapes
All Floors	Flat bottom, gentle slope, composed slope, diving pit, diamond point
Pool surfaces	Liner

DESCRIPTION		
System type	Pressure cleaner	
Steering	Random and automatic reverse	
Power supply	Booster pump coupled to filtering	
Suction	3 jets Venturi system	
Debris collection	Filter bag + sweep hose scrubber	

TECHNICAL SPECIFICATIONS		
Required equipment*	1 HP booster pump, 1.5 HP booster pump and greater **	
Operating pressure	2,2 to 2,6 bars max	
Specific brush socket line	Fixed hose 16 bars	
Speed	20 m / min	
Suction size	6 cm	
Hose length	9,60 m	
Weight	3,5 kg	
Units / pallet	16	

OPTIONAL ACCESSORIES (NOT INCLUDED)					
	Disposable bags (EZ Bag) (packs of 6)	Standard, double capacity silt bag	Standard silt bag	Leaf bag	Ultra fine bag
Ref. Polaris	K-52	39-310	K-23	K-15	K-18
Ref. Zodiac	W7230114	W7610000	W7230111	W7230104	W7230109

^{*}Depending on the distance to the technical room
**For a technical room at a distance of more than 15 m. For a perfect use of your pressure cleaner,
we recommend to use it with a 1.5 HP booster pump and greater



3 jets, ultra-powerful suction Large debris intake Multi-directional navigation Dual-stage filtration

REFERENCE PRICE

Standard Model

WE000028





ACCESSORIES INCLUDED IN THE PACK



Dual stage filter canister 3.5L

FOR WHICH TYPE OF POOLS?	
Types of pools	Private in-ground pools
Pool shapes	All shapes
All Floors	Flat bottom, gentle slope, composed slope, diving pit, diamond point
Pool surfaces	Liner, polyester hull, reinforced PVC, painted concrete*

DESCRIPTION		
System type	Pressure cleaner	
Steering	Random and multi-directional	
Power supply	Booster pump coupled to filtering	
Suction	3 jets Venturi system	
Debris collection	Rigid dual canister / access over the cleaner	

TECHNICAL SPECIFICATIONS		
Required equipment*	1 HP booster pump, 1.5 HP booster pump and greater **	
Operating pressure	2,2 bars	
Specific brush socket line	Fixed hose 16 bars	
Speed	16 m / min	
Suction size	7 cm	
Hose length	9,60 m	
Weight	6.8 kg	
Units / pallet	20	

OPTIONAL ACCESSORIES (NOT INCLUDED)		
	All-purpose filter canister	Fine filter canister
Ref. Polaris	-	-
Ref. Zodiac	R0836300	R0836400

^{*} For better grip of your cleaner on slippery surfaces, replace the 2 original rear tires with Positrax tires ** For a technical room at a distance of more than 15 m. For a perfect use of your pressure cleaner, we recommend to use it with a 1.5 HP





Optimized removal of debris in the pool Reduced water spraying around the pool Easy to install at the end of the flexible hose of Polaris® robot cleaners Suitable for all models of Polaris® pressure cleaners

YEAR	



	18 units Display	Case of 12 units
REFERENCE PRICE		
Standard Model	W7220031	W7220032

ACCESSORIES INCLUDED IN THE PACK Foam brush Tail sweep

TECHNICAL SPECIFICATION	S
Dimensions of the accessory (L x D x h)	10 x 5 x 5 cm
Packaging dimensions (L x D x h)	11 x 5 x 5 cm
Weight of the accessory	21 g
Packaged weight	39 g

Weight of the accessory Packaged weight 39 g GENERAL SPECIFICATIONS Installation By the user, on the end of the flexible hose of the pressure cleaner



In the water:

The Trail Sweep Pro® side inlets are used to suck in the water which is re-injected by Venturi effect into the diffuser :

- Increased flow rate
- Optimised removal of debris



Diffuser for water dispersion

Out of the water:

As soon as these inlets emerge from the water, the air which is sucked in cuts the injection of water to avoid water being sprayed outside the pool.



Polaris Booster Pump & Control box

- All water treatment adapted (sea water, chlorine water, demineralized water...)
- Distance from the pool up to 20 meters
- **Connection kit "Quick Connect" includ in the BPK pack**

	Booster pump without connexion kit	Booster pump with connexion kit
REFERENCE PRICE		
Standard Model	BP / W4530247	BPK / W4530248



GENERAL		
Power	1 CV single phase	
Туре	Multicellular	
Body and turbine	Noryl [®]	
Composition	Pump + Kit Quick Connect (BPK)	
Weight	11 kg	
Guarantee	2 ans	

TECHNICAL SPECIFICATIONS		
Supply voltage	220-240 V	
Consumption	0,75 kW	
Turbine shaft	Inox AISI 420	
RPM	2800 rpm	
Bust of AMP	5,3 A	
Protection index	Watertightness IP-55	



- + Ideal to be combined with Polaris Cleaners
- + Easy to program
- + Magnetic-thermal breaker to protect the system

	Electric box
REFERENCE PRICE	
Standard Model	045550POLARIS

GENERAL	
Size	L. 220 x l. 200 x H. 200 mm
Weight	1 kg
Guarantee	2 ans

TECHNICAL SPECIFICATIONS				
Electrical supply	1 ph 230 V / 50 Hz			
Circuit breaker	4 to 6,3 A			
Switch main power	Auto / stop / manual			
Protection index	Watertightness IP-65			
Installation	30 mA			



POOL LIGHTING







412	NEW ENERGY EFFICIENCY LABEL	434	AQUASPHERE - OTHER LED LIGHTS
413	ASTRALPOOL LUMIPLUS - LED LIGHTING		
413	Lighting selection guides for pools	436	ZODIAC LED NL
417	LED LumiPlus Flexi		
420	LED LumiPlus Flexi Mini	438	LIGHTS NEW LEGISLATION
422	3		
423		439	HALOGEN LIGHTING
424	·		
426		441	NICHES
429	Lighting selection guides for spa		
430		444	TRANSFORMERS AND
431	Control system selection guide		ACCESSORIES
432	LED lighting - Control systems		
		448	OUTDOOR LIGHTING
		449	AQUARMONY UNDERWATER MUSIC SYSTEM




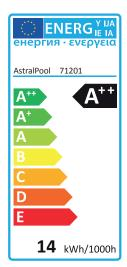
NEW ENERGY EFFICIENCY LABEL FOR LIGHTING

The European Union launches the European Regulation EU 2019/2015 on new energy efficiency labeling in lamps and projectors that starts on September 1st, 2021 and repeals the European Regulation EU 874/2012.

The new Energy Efficiency label allows:

- Providing more information to the installer and customer. Thanks to the new QR code will access the European EPREL base, where the characteristics of the product are available.
- Carrying out a new energy classification promotes evolution of lighting technology.
- Greater control of products manufactured in the EU, with the QR code.





New label

Old label

The new classification must be marked on the unit packagings with the label, and in catalogs and product data sheets with the symbol below.



Lighting selection guide LumiPlus WHITE LIGHT AC projectors

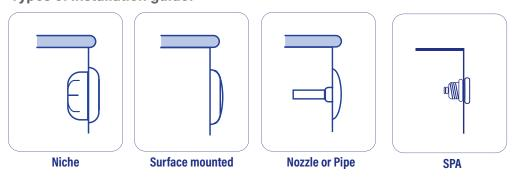


Lumiplus white light AC projectors are 12Vac.

To complete the installation of these projectors it is needed to choose the support, that is the niche, inlet, or corresponding fixation. You will find them in page 441

				POOL	BASIN				STA	IIRS
		LumiF	Plus V2		LumiPlus V1			LumiPlus V2	LumiPlus V1	Micro
	0	0	0		0	0	0	40	40	(
	Flexi Niche	Flexi Slim	Flexi Rapid	Design	Flexi Niche	Flexi Slim	Flexi Rapid	Flexi Mini V2	Flexi Mini V1	Micro
Type of installation										
Luminous flux	4 320 lm	4 320 lm	4 320 lm	4 320 lm	1 485 lm	1 485 lm	1 485 lm	900 lm	450 lm	315 lm
Consumption	32 W (42VA)	32 W (42VA)	32 W (42VA)	32 W (35VA)	14,5 W (20VA)	14,5 W (20VA)	14,5 W (20VA)	7,2 W (10,5 VA)	3,5 W (6VA)	4 W (6VA)
Energy efficiency	A D	Å D	Å D	A D	E	Å E	A E	A D	A D	Å F
Light color temperature	W WW 5.700K 3.000K	W WW 5.700K 3.000K	W WW 5.700K 3.000K	W WW 5.700K 3.000K	W WW 5.700K 3.000K	W WW 5.700K 3.000K	W WW 5.700K 3.000K	W WW 5.700K 3.000K	W WW 5.700K 3.000K	W WW 5.700K 3.000K
Decorative ring color	White Beige Grey Anthracite S. steel	White Beige Grey Anthracite	White Beige Grey Anthracite	White S. Steel Effect	White Beige Grey Anthracite S. steel	White Beige Grey Anthracite	White Beige Grey Anthracite	White Beige Grey Anthracite S. steel	White Beige Grey Anthracite S. steel	White S. steel
Lighting area		25m² x	projector		2	0m² x project	or	FlexiMini V2 12m ²		ini VI 6m²

Types of installation guide:





ASTRALPOOL LUMIPLUS - LED LIGHTING

Lighting selection guide

LumiPlus HIGH EFFICIENCY WHITE LIGHT DC projectors

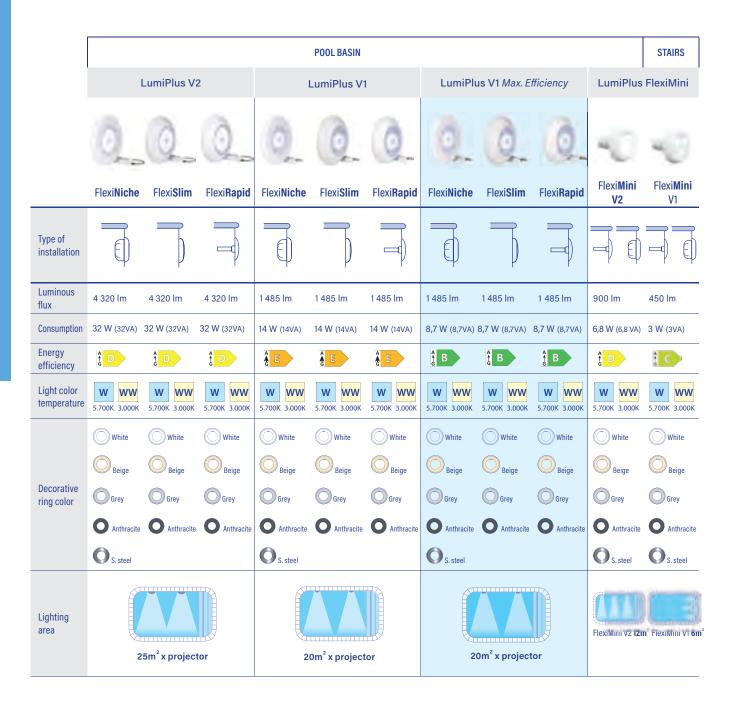


Lumiplus white light DC projectors are 24Vac.

Advantages of DC vs AC projectors:

- High energy efficiency
- Incudes power pack
- -Voltage drop reduction, the section of the electrical cable can be smaller than the AC projectors
- -Supplied power pack protects projectors from power surges

To complete the installation of these projectors it is needed to choose the support, that is the niche, inlet, or corresponding fixation. You will find them in page 441.





Lighting selection guide LumiPlus RGB LIGHTS projectors



Lumiplus RGB light AC projectors are 12Vac.

To complete the installation of these projectors it is needed to choose the support, that is the niche, inlet, or corresponding fixation. You will find them in page 441.

On page 431 you will find various control systems to be able to change the color, color sequence, automatic shutdown, etc, of any projector that is mentioned below.

				P00	L BASIN		STAIRS			
		LumiPlus V2				LumiPlus V1			LumiPlus FlexiMini & Micro	
	0	0	0		0	0	0	40	40	()
	Flexi Niche	Flexi Slim	Flexi Rapid	Design	Flexi Niche	Flexi Slim	Flexi Rapid	Flexi Mini V2	Flexi Mini V1	Micro
Type of installation										
Luminous flux	2 544 lm	2 544 lm	2 544 lm	2 544 lm	1 100 lm	1100 lm	1100 lm	600 lm	300 lm	186 lm
Consumption	43 W (54VA)	43 W (54VA)	43 W (54VA)	32 W (42VA)	22 W (29VA)	22 W (29VA)	22 W (29VA)	8 W (11,5 VA)	3.8 W (6,5VA)	4 W (7VA)
Energy efficiency	ĜG	ĝ G	â G	Ĝ G	ĝ G	∱ G	ĝ G	Å F	Å F	Å G
	White	White	White	White	White	White	White	White	White	White
	Beige	Beige	Beige	Efecto inox	Beige	Beige	Beige	Beige	Beige	O _{S. steel}
Decorative ring color	Grey	Grey	Grey		Grey	Grey	Grey	Grey	Grey	
	Anthracite	Anthracite	Anthracite		Anthracite	Anthracite	Anthracite	Anthracite	Anthracite	
	S. steel				S. steel			O S. steel	S. steel	
Lighting area		20m² x	projector			15 m ² x project	or	FlexiMini V2 8m	FlexiMin Micro 3	ni VI 4m² m²



ASTRALPOOL LUMIPLUS - LED LIGHTING



AstralPool LumiPlus is the most extensive family in the market of underwater spotlights for public, commercial and residential pools.

The entire LumiPlus range is made of high-quality LEDs and electronic components, and is manufactured entirely in the EU to European quality standards.

The AstralPool LumiPlus family delivers:

- Greater energy efficiency.
- High performance projectors with top quality lighting (TQL) technology.
- Enhanced energy efficiency in pools thanks to the use of LumiPlus DC lamps and projectors run from a direct current power source (24 V DC).
- Great control over the range with the inclusion of the Internet of Pools (IoP) concept by Fluidra Connect.
- IP68 protection rating.
- L70 50000 hours lifespan.



LumiPlus Flexi & FlexiMini

The LED solution that adapts to every type of pool

The LumiPlus projectors, Flexi & FlexiMini, are characterised by their more stylish finish and their great adaptability to any type of new-build or existing pool, whether a liner or concrete pool, that can be fitted to niches on the surface or in bushings.

"AstralPool's LumiPlus Flexi & FlexiMini system delivers top flexibility"

Flexi

Flexi Mini





LumiPlus Flexi

The LED solution that adapts to all types of pool



The family of LumiPlus Flexi spotlights – FlexiNiche, FlexiSlim and FlexiRapid – is characterized by its great adaptability to any type of new-build or existing pool, whether a liner or concrete pool, that can be fitted to niches, on the surface or in bushings. The LumiPlus Flexi system delivers top flexibility.

Its configuration is carried out in two steps in new pools. You need to choose:

- 1. The color of the light.
- The faceplate color that best matches your pool, between white, beige, Light grey, anthracite grey and stainless steel (this one only for the FlexiNiche version).

The FlexiNiche version with his unique system of screws can adapt to any niche from diameter 180 up to 230 mm.

FlexiSlim version is compatible with the brackets for Flat, Extraflat and Slim Projectors by AstralPool.

FlexiRapid is compatible with any bushing with 1"1/2 internal thread.



Dimensions

Lu	miPlus	FlexiNiche	LumiPlus FlexiSlim	LumiPlus Flexif	Rapid	
Ni	che Ø 1	80-230 mm	Walls	Inlets		
ABS		Full stainless steel				
0294	49 20	0310	77.A 28	0.200	0.937	48



Dimensions

Spotlight LumiPlus Flexi



How to install them?

LumiPlus FlexiNiche LumiPlus

LumiPlus FlexiRapid







Spotlight features

	Codes	Color of lamp	Consumption	Color temperature	Control system	Efficiency
	71200	White AC	14.5 W (20VA)	5 700K	ON / OFF	E
W	71200WW	Warm White AC	14.5 W (20VA)	3 000K	ON / OFF	E
V1	71201	White DC	14 W	5 700K	ON / OFF	E
WHITE: 1485 lm	71201WW	Warm White DC	14 W	3 000K	ON / OFF	E
RGB: 1100 lm	71236	White DC high efficiency	8.7 W	5 700K	ON / OFF	В
AC - 12V AC / DC - 24V DC	71203	RGB AC	22 W (29 VA)	-	LumiPlus ECO / LumiPlus Top / Fluidra Connect / WIFI LED App	G
	71205	RGB WIR AC	22 W (29 VA)	-	Wireless Control Motion	G
	71233	White AC	32W (42VA)	5 700K	ON / OFF	D
V2	71233WW	Warm White AC	32W (42VA)	3 000K	ON / OFF	D
WHITE: 4320 lm	71202	White DC	32 W	5 700K	ON / OFF	D F
RGB: 2544 lm	71202WW	Warm White DC	32 W	3 000K	ON / OFF	D
AC - 12V AC / DC - 24V DC	71204	RGB AC	43W (54VA)	-	LumiPlus ECO / LumiPlus Top / Fluidra Connect / WIFI LED App	G
	71208	DMX RGB AC	43W (54VA)	-	LumiPlus RGB DMX	G





LumiPlus Flexi projectors

Components required to install a LumiPlus Flexi







Choose amongst the components according to your requirements:

- New-build pools
- Replacement without changing niche

	LumiPlus Flexi is made up of 2 components			
1	2			
Spotlight	Decorative ring			
The 2 components are required				

Spotlight		Code	Code
		V1	V2
400	White AC LumiPlus Flexi spotlight	71200	71233
E 6	Warm White AC LumiPlus Flexi spotlight	71200WW	71233WW
E03 E83	White DC LumiPlus Flexi spotlight	71201	71202
	Warm White DC LumiPlus Flexi spotlight	71201WW	71202WW
	White DC LumiPlus Flexi spotlight High Efficiency	71236	
400	RGB AC LumiPlus Flexi spotlight (1)	71203	71204
P20	Wireless AC LumiPlus Flexi spotlight (2)	71205	
(C:100.3)	Wireless AC 1 PL LumiPlus Flexi spotlight + 1 Control Motion (2)	71206	
	Wireless AC 2 PL LumiPlus Flexi spotlight + 1 Control Motion (2)	71207	
	RGB DMX AC LumiPlus Flexi spotlight (1)		71208

All spotlights come with a 2.5 m power cable. Power cables of 5 m, 10 m and 15 m available on request.

(1) Choose the most suitable control system (see control systems section). (2) Compatible with ABS trim solutions.

Decorative ring with fitting		Code				
	FLEXINICHE decorative ring for installing in niches					
	White	71209				
	Beige	71209CL090				
	Light Grey	71209CL129				
	Anthracite grey	71209CL144				
	Stainless steel AISI 316-L embellisher with ABS body	71209CLSS				
	Full Stainless Steel AISI 316-L	73440				
	FLEXISLIM decorative ring for installing in wall					
THE PERSON NAMED IN	White	71210				
10 Pt 10 Pt 3	Beige	71210CL090				
	Light Grey	71210CL129				
	Anthracite grey	71210CL144				
	FLEXIRAPID decorative ring for installing in nozzles					
1000	White	71211				
10 NO 10 NO 10	Beige	71211CL090				
	Light Grey	71211CL129				
	Anthracite grey	71211CL144				

	KITS: DECORATIVE RING + SPOTLIGHT	Code	Code
		White AC	White DC
The same	FlexiNiche: White decorative ring + white spotlight	71212	71213
0 0 6	FlexiSlim: White decorative ring + white spotlight	71214	71215
	FlexiRapid: White decorative ring + white spotlight	71216	71217
	FlexiNiche: Full SS Projector body + white spotlight	73442	73441

AC - Alternating current DC - Direct current

Installation		Code	Code
	Niches (*)	Niche Ø180	Niche Ø230
	Niche in ABS for concrete pools	59813	00349
THE ST. LEWIS CO., LANSING	Niche S.S. for concrete pools /prefabricated pools		54102 / 54103
	Niche in ABS for prefabricated pools with inserts	59814	00364 / 17805
VH9	Niche in ABS for prefabricated pools without inserts	59815	28887 / 72261
-60	Niche in ABS for panel pools with inserts / without inserts		23671 / 23670
	Inlet		
	Inlet for concrete pools with 1 ½" threaded Ø63 PN-6 piping		35418
	Inlet for concrete pools with 1 ½" threaded Ø63 PN-10 piping		35421
-	Inlet for liner prefabricated pools with 1 1/2" thread		27084
	Inlet for polyester prefabricated pools		74179

Other Ø230 and Ø180 niches also available (see catalogue).

For FlexiSlim version installed in concrete + liner pools, Kit 71234 should be used to complete installation (not delivered with).

* Suitable to use ABS niches with Flexi ABS decorative ring.

LumiPlus FlexiMini

Compact design. Maxi customization.



The LumiPlus Flexi Mini projector is an underwater projector with reduced dimensions that stands out for its ease and flexibility of installation, being compatible with the Mini V2 and V3 niches, 1 11/2 internal thread nozzles, 63mm or 2" cable glands, pipes D63 PN6 and PN10 or D50 PN10 pipes. Its configuration is carried out in two steps in new pools. You need to choose:

1.- The spotlight

2.- One of the 4 models of decorative ring: niche; nozzle L; nozzle S; or, for pipe or wall bushings.

The decorative ring can be made of ABS in a white, light gray, anthracite gray or beige finish; or AISI- 316L stainless steel.

The point of light is available in two powers, V1 for lighting stairs and V2 for lighting the basin, and you can choose between white, warm white and RGB multicolor light. The RGB versions are compatible with ECO, TOP, Wireless, LumiPlus LED App, ModBUS (Connect) and DMX controls (see page

Dimensions Spotlight FlexiMini



Dimensions

LumiPlus FlexiMini Niche	LumiPlus FlexiMini Nozzles L		LumiPlus FlexiMini Nozzles S		LumiPlus FlexiMini pipes / wall conduits	
Niche	Nozzle L 2" Nozzle L 1" ½		Nozzle S 2"	Nozzle S 1" 1/2	Pipe Ø50 PN6 / P10 Wall conduit 2" / 1"1/2	
0 161	0132		0 96		0.00	
Compatible with niches 06967; 00369; 49828	Compatible with nozzles Ømax. 116 mm and depth between 0 and 10 mm		Compatible with nozzles @max. 91 mm and depth between 7 and 9 mm			



How to install them?

LumiPlus FlexiMini	
Niche	
回线提回	I







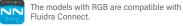






Spotlight features

	Codes	Color of lamp	Consumption	Color temperature	Control system	Efficiency
	74400	White AC	3.5 W	5 700K	ON / OFF	D
Pool stairs	74400WW	Warm White AC	3.5 W	3 000K	ON / OFF	D
FlexiMini V1	74401	White DC	3 W	5 700K	ON / OFF	C F
WHITE: 450 lm	74401WW	Warm White DC	3 W	3 000K	ON / OFF	C F
RGB: 300 lm	74402	RGB	3.8 W	-	LumiPlus ECO / LumiPlus Top / Fluidra Connect / WIFI LED App	(FI
AC - 12V AC / DC - 24V DC	74403	RGB Wireless (WIR)	4.3 W	-	** Wireless Control Motion	G
	74406	White AC	7.2 W	5 700K	ON / OFF	D
Residential pool basin	74407	White DC	6.8 W	5 700K	ON / OFF	D F
and stairs	74406WW	Warm White AC	7.2 W	3 000K	ON / OFF	D F
FlexiMini V2	74407WW	Warm White DC	6.8 W	3 000K	ON / OFF	D F
WHITE: 900 lm	74408	RGB	7.6 W	-	LumiPlus ECO / LumiPlus Top / Fluidra Connect / WIFI LED App	(F)
RGB: 600 lm	74404	RGB Wireless (WIR)	8 W	-	** Wireless Control Motion	(FI
AC - 12V AC / DC - 24V DC	74405	Kit 3 RGB Wireless V2 (with RC)	8 W	-	** Wireless Control Motion	(F)
	74409	DMX	8 W	-	LumiPlus RGB DMX	F



⁽¹⁾ Sea water-proof. ABS versions. (2) For codes 74401 and 74401WW AC - Alternating current. DC - Direct current. DC versions are delivered with power pack. ** Maximum installation depth 40cm.



LumiPlus FlexiMini

Components to install a LumiPlus FlexiMini projector







The LumiPlus Flexi Mini is a solution that allows maximum flexibility in terms of colors of the lights, lumens color of the visible parts and as well of the instalaltion method.

LumiPlus FlexiMini is a compact LED solution in line with current design trends for residential pools. It combines perfectly with LumiPlus Flexi range.

Choose amongst the components according to your requirements:



Spotligh	ht			Code
			1.1 - LUMIPLUS FLEXIMINI V1 - IDEAL FOR STAIRS	
			White AC	74400
W-1	4	446	Warm White AC	74400WW
			White DC	74401
			Warm White DC	74401WW
			RGB	74402
			RGB Wireless (WIR)	74403
			1.2 - LUMIPLUS FLEXIMINI V2 - IDEAL FOR RESIDENTIAL POOL	
			White AC	74406
-	-	-	Warm White AC	74406WW
-	4	-	White DC	74407
			Warm White DC	74407WW
			RGB	74408
			RGB Wireless (WIR)	74404
			Kit 3 RGB Wireless V2 + 1 Control Motion	74405
			DMX	74409

Note: 2.5 m cable included

LumiPlus FlexiMini Decora	tive ring with fitting (Delivered with installation accessories)	Code
7	2.1 - FLEXIMINI NICHE decorative ring for installing in mini niches	
AAAAA	Decorative ring for Mini Niche in ABS color White	74392
	Decorative ring for Mini Niche in ABS color Beige	74392CL090
	Decorative ring for Mini Niche in ABS color Light grey	74392CL129
	Decorative ring for Mini Niche in ABS color Anthracite	74392CL144
	Decorative ring for Mini Niche in Stainless Steel A316-L with ABS body	74392CLSS
	2.2 - FLEXIMINI L decorative ring for installing in nozzles L (large)	
00000	Decorative ring for nozzle L in ABS color White	74393
	Decorative ring for nozzle L in ABS color Beige	74393CL090
	Decorative ring for nozzle L in ABS color Light grey	74393CL129
	Decorative ring for nozzle L in ABS color Anthracite	74393CL144
	Decorative ring for nozzle L in Stainless Steel A316-L with ABS body	74393CLSS
	2.3 - FLEXIMINI S decorative ring for installing in nozzles S (small)	
	Decorative ring for nozzle S in ABS color White	74394
	Decorative ring for nozzle S in ABS color Beige	74394CL090
	Decorative ring for nozzle S in ABS color Light grey	74394CL129
	Decorative ring for nozzle S in ABS color Anthracite	74394CL144
	Decorative ring for nozzle S in Stainless Steel A316-L with ABS body	74394CLSS
	2.4 - FLEXIMINI PIPE decorative ring for installing in pipes	
	Decorative ring for pipe in ABS color White	74395
	Decorative ring for pipe in ABS color Beige	74395CL090
	Decorative ring for pipe in ABS color Light grey	74395CL129
	Decorative ring for pipe in ABS color Anthracite	74395CL144
	Decorative ring for pipe in Stainless Steel A316-L with ABS body	74395CLSS

Installation supports per type of pool that combines with the decorative rings

Type of pool	2.1 Faceplate for niches	2.2 - Faceplate for nozzles L	2.3 - Faceplate for nozzles S	2.4 - Faceplate for Pipe
Concrete	06967	00300	35418	15661
Concrete + liner	00369	59983	06544	-
Panels	49828	00332	27084	-
Polyester	00369	00336	74179	-

Installation accessories can be found in Pool shell equipment chapter on within lights chapter, Niches subchapter.



ASTRALPOOL LUMIPLUS - LED LIGHTING

Projector Design









DESCRIPTION

The LumiPlus Design projector is a high power underwater projector that can be installed in 180mm diameter

The decorative ring is available in Stainless Steel effect and Pure White finishes.

The light can be white, warm white, and RGB multi-color. The RGB versions are compatible with ECO, TOP, Wireless, LumiPlus LED App, ModBUS (Connect) and DMX controls (see codes in page 432-433).

LumiPlus monocolor white light lamps and projectors are also available in Warm White.

TECHNICAL FEATURES								
Projector Design								
	Light Color		White 😂	Stainless steel effect	Consumption	Luminous flux		
	White	D	59807	59805	32W (35VA)	4320 lm		
	Warm White	D	59807WW	59805WW	32W (35VA)	4320 lm		
	RGB ND thing	F	59803	59801	32W (42VA)	2544 lm		
	RGB DMX	F	59811	59809	32W (42VA)	2544 lm		

Rated voltage: 12V AC. IPX8 protection. Includes 2.5 m H07RN-F 2x1.5 mm² cable. Adaptor kit available for other niche types from diameter 180 to 190 mm. Code: 59818. It must always be installed underwater.



Niches for projector Design



TECHNICAL FEATURES

Niches							
	Prefabric	ated pools					
Concrete pool	With inserts	Without inserts	Fixing kit for other niches				
59813 📚	59814	59815	59818*				

*Compatible with the majority of niches from Ø180 to Ø190 mm on the market (Hugo Lahme, MTS Producksts, Wibre...).







ASTRALPOOL LUMIPLUS - LED LIGHTING

LumiPlus MICRO projectors





Snap-in MICRO projectors



DESCRIPTION

The Micro LED projector is the smallest model in the range, ideal for lighting a pool's steps and/or corners. It is available in cool white, warm white and RGB multicolor light. The multicolor versions are compatible with the ECO, TOP, LumiPlus LED app, ModBUS (Connect) and DMX controllers (see codes). There is a choice between various types of faceplate: ABS or AISI 316 stainless steel.

It is fitted to concrete pools using D 50 PN 10 piping or D 63 PN6 y D 63 PN10 piping if accessories 38818 or 38819 are used.

		Sn	ap-in MICRO project	or		
	Limba C	alau	Type of dec	orative ring	Concumption	Luminous flux
	Light C	DIOT	White	S.S.	Consumption	Luminous flux
60	White	F	38814	38816	4W (6VA)	315 lm
-60	RGB RGB	G	64552	64553	4W (7VA)	186 lm
	RGB DMX	G	64557	64558	4W (4VA)	186 lm

Rated Voltage: 12V AC (RGB & White) 24V DC (RGB-DMX). IPX8 protection. Includes 2.5 m H07RN-F 2x1.5 mm² cable.

LumiPlus lamps for PAR56 V1 projectors





The RGB model is compatible with LumiPlus ECO, LumiPlus Top, LumiPlus LED APP and LumiPlus Modbus controls.

How to replace a PAR 56 lamp?



TECHNICAL FEATU	RES				
		DC PA	AR56 V1 lamp		
	Light Colo	r	Code	Consumption	Luminous flux
0	White		67515	14W	1485 lm
U-	Warm white	6	67515WW	14vv	1465 1111

Rated voltage: 24V DC. Protection rating: IPX8. Includes 220V AC - 24 V DC power pack. Does not work with 220 V AC-12 V AC electromagnetic transformers. It must always be

PAR56 V1 lamp

	Light Colo	r	Code	Consumption	Luminous flux
_	White	- £	52596	14 EW (20VA)	1485 lm
	Warm white	- 6	52596WW	14.5W (20VA)	1465 1111
	RGB thing.	G	56001	22W (29VA)	1100 lm

Rated Voltage: 12V AC. Protection: IPX8. It must always be installed underwater.

DESCRIPTION

Wireless PAR56 V1 lamp

	1 lamp + 1 Control Motion	2 lamps + 1 Control Motion	1 lamp RGB 1.11 Wireless	Consumption per lamp	Luminous flux per lamp
G	59126	59127 🔵	59124 🐚	22W (29VA)	1100 lm

Rated voltage: 12V AC. Protection rating: IPX8. It must always be installed underwater. The LumiPlus Control Motion is not waterproof. 💮 Seawater-proof



DC PAR56 V2 lamp

LumiPlus lamps for PAR56 V2 projectors

ASTRALPOOL

The RGB model is compatible with LumiPlus ECO, LumiPlus Top, LumiPlus LED APP and LumiPlus Modbus controls. The RGB DMX model requires the LumiPlus DMX 41107 modulator.

How to replace a PAR



TECHNICAL FEATURES

		DC P	AR56 V2 lamp		
	Light Colo	r	Code	Consumption	Luminous flux
White	D É	67516	2014 (2014)	4200	
Va	Warm white	0 8	67516WW	32W (32VA)	4320 lm

Rated voltage: 24 V DC. Protection rating: IPX8. Includes 220V AC - 24 V DC power pack. Does not work with 220 V AC-12 V AC electromagnetic transformers. It must always be installed underwater.

PAR56 V2 lamp

	Light Colo	r	Code	Consumption	Luminous flux
6	RGB thing	C 8	43411 💽	48W (64VA)	2544 lm
V	RGB DMX	G	45637	48W (64VA)	2544 lm

Rated voltage: 24 V DC. Protection rating: IPX8. It must always be installed underwater.



LUMIPLUS ESSENTIAL



A COMPLETE RANGE OF LEDS. ALL YOU NEED TO LIGHT A POOL.

Like the rest of LumiPlus products, AstralPool LumiPlus Essential is made of high-quality LEDs and electronic components, and is manufactured entirely in the EU to European quality standards.

The AstralPool LumiPlus family delivers:

- Greater energy efficiency.
- High performance projectors with top quality lighting (TQL) technology.
- Enhanced energy efficiency in pools thanks to the use of LumiPlus lamps and projectors.
- IP68 protection rating.



THE RANGE









ASTRALPOOL LUMIPLUS - LED LIGHTING



LumiPlus Essential

Lamps - PAR 56



			Lamp F	PAR56			
	Description	Light Co	lor	Code	Consumption	Luminous flux	
-	LumiPlus Essential PAR56	White	E	73761	14.5 W (20 VA)	1485 lm	
	White LED lamp	Rated voltage: 12V DC. IP	68. Cable not include	ed. Must always be installed sub	merged in water.		
	LumiPlus Essential PAR56	RGB	G	75767	22 W (29 VA)	1100 lm	
9	RGB LED lamp	Rated voltage: 12V DC. IP button. Not RC 900 or 110		ed. Must always be installed sub	merged in water. Can be only contro	olled by a normally closed p	
		R	emote controlle	ed RGB (900 lm)			
	Description	Light Co	olor	Code	Consumption	Luminous flux	
en.	LumiPlus Essential PAR56	RGB	G	75766	15 W (23 VA)	900 lm	
	RGB LED lamp + RC 900	Rated voltage: 12V DC. IP68. Cable not included. Must always be installed submerged in water. Works with remote control code 75775 (include					
	LumiPlus Essential PAR56	RGB	G	75774	15 W (23 VA)	900 lm	
1	RGB LED lamp	Rated voltage: 12V DC. IP included).	68. Cable not include	d. Must always be installed sub	merged in water. Works with remote	control code 75775 (not	
	LumiPlus Essential PAR56 RC 900	RGB	G	75775	-	-	
		R	emote controlle	ed RGB (1100 lm)			
	Description	Light Co	olor	Code	Consumption	Luminous flux	
	LumiPlus Essential PAR56	RGB	G	75771	22 W (29 VA)	1100 lm	
All I	RGB LED lamp + RC 1100	Rated voltage: 12V DC. IP	68. Cable not include	d. Must always be installed sub	merged in water. Works with remote	control code 75773 (include	
	LumiPlus Essential PAR56	RGB	G	75772	22 W (29 VA)	1100 lm	
	RGB LED lamp	Rated voltage: 12V DC. IP included).	68. Cable not include	d. Must always be installed sub	merged in water. Works with remote	control code 75773 (not	
	LumiPlus Essential PAR56	RGB	G	75773			



LumiPlus Essential

Standard projector PAR 56



			Projector F	PAR56		
	Description	Light Color		Code	Consumption	Luminous flux
-0.	LumiPlus Essential PAR56	White	E	70870	14.5 W (20 VA)	1485 lm
100	White LED projector	Rated voltage: 12V DC. IP68. M	lust always be inst	talled submerged in water.	'	
100	LumiPlus Essential PAR56	RGB	G	75435	22 W (29 VA)	1100 lm
400	RGB LED projector	Rated voltage: 12V DC. IP68. M or 1100 compatible	lust always be inst	talled submerged in water. C	an be only controlled by a normally	closed push button. Not RC
		Remo	te controlled	RGB (900 lm)		
	Description	Light Color		Code	Consumption	Luminous flux
	LumiPlus Essential PAR56 RGB LED	RGB	G	75434	15 W (23 VA)	900 lm
All I	projector + RC 900	Rated voltage: 12V DC. IP68. M	ust always be insta	alled submerged in water. W	orks with remote control code 75775	(included).
100	LumiPlus Essential PAR56	RGB	G	75776	15 W (23 VA)	900 lm
Pes	RGB LED projector	Rated voltage: 12V DC. IP68. M	ust always be insta	alled submerged in water. W	orks with remote control code 75775	(not included).
	LumiPlus Essential PAR56 RC 900	RGB	G	75775	-	-
		Remo	te controlled	RGB (1100 lm)		
	Description	Light Color		Code	Consumption	Luminous flux
	LumiPlus Essential PAR56	RGB	G	75777	22 W (29 VA)	1100 lm
ALC: U	RGB LED projector + RC 1100	Rated voltage: 12V DC. IP68. M	ust always be insta	alled submerged in water. W	orks with remote control code 75773	(included).
(8)	LumiPlus Essential PAR56	RGB	G	75778	22 W (29 VA)	1 100 lm
	RGB LED projector	Rated voltage: 12V DC. IP68. M	ust always be insta	alled submerged in water. W	orks with remote control code 75773	(not included).
	LumiPlus Essential PAR56 RC 1100	RGB	G E	75773	_	_







LumiPlus Essential

Kit for concrete pool



TECHNICAL FEATURES Kit for concrete pool PAR 56 **Light Color Description** Code Consumption **Luminous flux** LumiPlus Essential PAR56 White 66828 14.5 W (20 VA) 1485 lm LED Kit for concrete pools Rated voltage: 12V DC. IP68. Must always be installed submerged in water. 75437 1100 lm LumiPlus Essential PAR56 RGB LED Kit for concrete pools Rated voltage: 12V DC. IP68. Must always be installed submerged in water. Can be only controlled by a normally closed push button. Remote controlled RGB (900 lm) **Description Light Color** Code Consumption **Luminous flux** LumiPlus Essential PAR56 RGB 74558 15 W (23 VA) 900 lm LED Kit for concrete pools + RC 900 Rated voltage: 12V DC. IP68. Must always be installed submerged in water. Works with remote control code 75775 (included). 75780 15 W (23 VA) LumiPlus Essential PAR56 RGB LED Kit for concrete pools Rated voltage: 12V DC. IP68. Must always be installed submerged in water. Works with remote control code 75775 (not included). LumiPlus Essential PAR56 RC 900 G 75775 Remote controlled RGB (1100 lm) **Description Light Color** Code Consumption **Luminous flux** LumiPlus Essential PAR56 RGB LED Kit for concrete pools + 75781 22 W (29 VA) 1100 lm RC 1100 Rated voltage: 12V DC. IP68. Must always be installed submerged in water. Works with remote control code 75773 (included). G 75782 1100 lm 22 W (29 VA) LumiPlus Essential PAR56 RGB LED Kit for concrete pools Rated voltage: 12V DC. IP68. Must always be installed submerged in water. Works with remote control code 75773 (not included). LumiPlus Essential PAR56 RC 1100 RGB G 75773



LumiPlus Essential

Kit for prefabricated pool



TECHNICAL FEA	TURES					
		Kit for con	crete pool PAR	56		
	Description	Light Cold	or	Code	Consumption	Luminous flux
Action.	LumiPlus Essential PAR56 White	White	E	70528	14.5 W (20 VA)	1485 lm
	LED Kit for prefabricated pools	Rated voltage: 12V DC. IP68. N	Must always be insta	alled submerged in water.		
	LumiPlus Essential PAR56 RGB	RGB	G	75440	22 W (29 VA)	1100 lm
	LED Kit for prefabricated pools	Rated voltage: 12V DC. IP68. N RC 900 or 1100 compatible.	Must always be insta	alled submerged in water. Can	be only controlled by a norm	ally closed push button. No
		Remote cont	trolled RGB (90	0 lm)		
	Description	Light Cold	or	Code	Consumption	Luminous flux
120	LumiPlus Essential PAR56 RGB LED Kit for prefabr. pools + RC	RGB	G	75439	15 W (23 VA)	900 lm
	900	Rated voltage: 12V DC. IP68. Must always be installed submerged in water. Works with remote control code 75775 (included).				
	LumiPlus Essential PAR56 RGB	RGB	G	75783	15 W (23 VA)	900 lm
	LED Kit for prefabricated pools	Rated voltage: 12V DC. IP68. Must always be installed submerged in water. Works with remote control code 75775 (not included).				
	LumiPlus Essential PAR56 RC 900	RGB	G	75775	-	-
		Remote cont	rolled RGB (110	0 lm)	·	
	Description	Light Cold	or	Code	Consumption	Luminous flux
	LumiPlus Essential PAR56 RGB LED Kit for prefabr. pools + RC	RGB	G	75784	22 W (29 VA)	1100 lm
100	1100	Rated voltage: 12V DC. IP68. N	Aust always be insta	alled submerged in water. Work	s with remote control code	75773 (included).
	LumiPlus Essential PAR56 RGB	RGB	G	75785	22 W (29 VA)	1100 lm
	LED Kit for prefabricated pools	Rated voltage: 12V DC. IP68. Must always be installed submerged in water. Works with remote control code 75773 (not included).				
	LumiPlus Essential PAR56 RC 1100	RGB	G	75773	-	-





ASTRALPOOL LUMIPLUS - LED LIGHTING



LumiPlus Essential

Flat projector



TECHNICAL FEATURES

		Flat	projector PAR5	6		
	Description	Light Co	lor	Code	Consumption	Luminous flux
0	LumiPlus Essential White LED	White	E	75821	14.5 W (20 VA)	1485 lm
1700	Flat projector	Rated voltage: 12V DC. IP6	88. Must always be i	nstalled submerged in water.		
.0	LumiPlus Essential RGB LED Flat	RGB	G	75824	22 W (29 VA)	1100 lm
100	projector	Rated voltage: 12V DC. IP6 Not RC 900 or 1100 compa		nstalled submerged in water. Car	n be only controlled by a no	mally closed push butt

Remote controlled RGB (900 lm)

	Description	Light Co	lor	Code	Consumption	Luminous flux
	LumiPlus Essential RGB LED Flat	RGB	G	75822	15 W (23 VA)	900 lm
1	projector + RC 900	Rated voltage: 12V DC. IP6	8. Must always be i	installed submerged in water. Wo	rks with remote control cod	e 75775 (included).
	LumiPlus Essential RGB LED Flat	RGB	G	75823	15 W (23 VA)	900 lm
	projector	Rated voltage: 12V DC. IP6	88. Must always be i	installed submerged in water. Wo	rks with remote control cod	e 75775 (not included).
_	LumiPlus Essential RC 900	RGB	G	75775	-	-

Remote controlled RGB (1100 lm)

	Description	Light Co	lor	Code	Consumption	Luminous flux
	LumiPlus Essential RGB LED Flat	RGB	G	75825	22 W (29 VA)	1 100 lm
100	projector + RC 1100	Rated voltage: 12V DC. IP68. Must always be installed submerged in water. Works with remote control code 75773 (included).				
	LumiPlus Essential RGB LED Flat	RGB	G	75826	22 W (29 VA)	1 100 lm
-	projector	Rated voltage: 12V DC. IP6	8. Must always be i	nstalled submerged in water. Wo	ks with remote control code	e 75773 (not included).
	LumiPlus Essential RC 1100	RGB	G	75773	-	-



Lighting selection guide LumiPlus projectors FOR SPAS



		SP	As	
	White	light	RGB	light
	(E)	()	(6 0	(0)
	Micro	Mini V2	Micro	Mini V2
Type of installation				a (M ()
Luminous flux	315 lm	315 lm	186 lm	186 lm
Power	4 W (6VA)	4 W (6VA)	4 W (7VA)	4 W (7VA)
Energy efficiency	ĝ F	å F	₫ G	₫ G
Light color temperature	W WW 5.700K 3.000K	W WW 5.700K 3.000K		
Decorative ring color	White Stainless steel	White Stainless steel	White Stainless steel	White O Stainless steel
Lighting area	5m² x pı	rojector	3m ²x p	rojector



LED LIGHTING - LUMIPLUS

LumiPlus projectors for SPA





Snap-in MINI V2 projectors



DESCRIPTION

Projectors may be installed both in and out of the water. The RGB model is compatible with LumiPlus ECO, LumiPlus Top, LumiPlus LED APP and LumiPlus Modbus controls. The RGB DMX model requires the LumiPlus DMX 52142 controller (see page 432-433).

LumiPlus monocolor white light lamps and projectors are also available in Warm White.

MINI V2 projector for SPA

	Light Color –		Type of dec	orative ring	Consumption	Luminous flux
			White	S.S.	Consumption	Luminous flux
-	White	F	52132	52133	4W (6VA)	315 lm
	Warm White	F	52132WW	52133WW	4W (6VA)	315 lm
40	RGB NN thing	G (52126	52127	4W (7VA)	186 lm
	RGB DMX	G [52138	52139	4W (4VA)	186 lm

Rated Voltage: 12V AC (RGB & White) 24V DC (RGB-DMX). IPX8 protection. Includes 2.5 m H07RN-F 2x1.5 mm² cable. Fastened between a threaded bolt and 2" nut.

Color front plates for MINI V2 projectors

	Beige	Light grey	Anthracite
Color front plate for MINI V2 projector for SPA	08554-0500CL090	08554-0500CL129	08554-0500CL144

MICRO projector for SPA

miono projector for or A						
	Light Color		Type of decorative ring		Concumption	Luminous flux
			White	S.S.	Consumption	Luminous flux
12	White	F	40765	40766	4W (6VA)	315 lm
40	Warm White	F å	40765WW	40766WW	4W (6VA)	315 lm
	RGB NN	G g	64554	64555	4W (7VA)	186 lm
	RGB DMX	G	64559	64560	4W (4VA)	186 lm

Rated Voltage: 12V AC (RGB & White) 24V DC (RGB-DMX). IPX8 protection. Includes 2.5 m H07RN-F 2x1.5 mm² cable. Fastened between a threaded bolt and 2" nut.



Selection guide LumiPlus RGB control systems



	LumiPlus ECO	LumiPlus Wireless Control Motion	LumiPlus Wireless Range Extender	LumiPlus TOP	LumiPlus WIFI Access Point +	LumiPlus Modbus CONNECT		iPlus MX
User interface	•	-		0	<u></u>	CONTACT TO THE STATE OF THE STA	C	
Control system	*	N/A		5	53	M odbus	6	
LumiPlus RGB V1 (Flexi V1 and PAR56 V1)	Max 14 projectors	-	-	Max 22 projectors	Max 22 projectors	Max 22 projectors	-	-
LumiPlus RGB V2 (Flexi V2, Design, PAR56 V2)	Max 10 projectors	-	-	Max 12 projectors	Max 12 projectors	Max 12 projectors	-	-
LumiPlus RGB Flexi Mini	Max 35 projectors	-	-	Max 50 projectors	Max 50 projectors	Max 50 projectors	-	-
LumiPlus RGB DMX (Flexi V2, FlexiMini, Design, PAR56 V2)	-	-	-	-	-	-	Limited by the transformer's power output	-
LumiPlus RGB DMX (Micro, Mini SPA)	-	-	-	-	-	-	-	Max 9 projectors for 52142
LumiPlus RGB Wireless (Flexi and PAR56)	Max 14 projectors	Max 2 projectors*	Max 3 projectors*	Max 22 projectors	Max 22 projectors	Max 22 projectors	-	-
LumiPlus RGB Wireless (FlexiMini)	Max 35 projectors	Max 3 projectors*	Max 9 projectors*	Max 50 projectors	Max 50 projectors	Max 50 projectors	-	-

^{*} Compatible with projectors and lamps with Lumiplus Wireless. Maximum installation depth 0.40m. Range limited to 5 meters



Control systems



	Syst	em	Code	Description	Projectors
LumiPlus RGB ECO		-	32458	The simplest and most economical colour change system. LumiPlus ECO is a push-button switch that allows 14 modes of operation: 7 fixed colours and 7 different colour sequences. Each time the push button is pressed, the colour or sequence will change. By pressing for several seconds, the light is white. The push button must be sized to withstand the power consumed by the number of lights in the facility. Maximum charge 700 VA. Must be connected in the transformer primary.	Any LumiPlus RGB projector.
LumiPlus WIRELESS	LumiPlus Control Motion		59125	Colour change CONTROL in your hand. The LumiPlus Control Motion remote control enables wireless projector control, directly offering on/off options, 12 colour changes, 8 sequence changes and sequence speed. It also detects movement, letting you activate colours and sequences by vertical and horizontal movements, respectively. Compatible with the LumiPlus Wireless range of projectors only. Can control 2 wireless projectors and 3 in FlexiMini	Flexi (ABS body) V1 RGB Wireless PAR56 V1 RGB Wireless * Not compatible with
	LumiPlus Wireless Range Extender		64633	Allows expansion of the signal that the LumiPlus Control Motion sends to the projectors with the wireless control system. Ideal for facilities whose architectural features or projectors installation makes it hard for the LumiPlus Control Motion signal to reach the wireless projectors properly.	stainless steel FlexiN- iche projectors.
LumiPlus RGB TOP		+	27818 + 41988	The LumiPlus TOP system is a professional control of the color. System comprising the 27818 modulator and 41988 remote control that enables to control a large number of projectors. The modulator has an antenna with a 50m range to receive the signal from the remote control (bought separately). The LumiPlus TOP system enables: Projector on/off action. Colour selection: 12 fixed colours available. Sequence selection: 8 sequences available. Sequence speed selection: 8 speeds available for each sequence. Supplied separately. A total of 10 LumiPlus modulators can be synchronized.	Any LumiPlus RGB projector.
	Existing instal- lation	Limited and the second	75813	Control your pool lighting from your smartphone. Easily control your swimming pool luminaires from your smartphone with LumiPlus WiFi Access Point +. While wired to a LumiPlus RGB modulator (code 27818) allows the user to choose between 12 still colours, 8 colour changing sequences, 8 colour changing speeds and set an off timer to AstalPool's RGB luminaires. 2 steps setting and ready to play:	
LumiPlus WIFI Access Point +	New installation	timePlus H TT -11	75814	1) Once installed, connect LumiPlus Access Point + to a WiFi net. 2) Download the LumiPlus LED app to control the swimming pool luminaires from any smartphone connected to the same WiFi net as the LumiPlus Access Point +. LumiPlus LED is available for free in Apple Store and Google Play.	Any LumiPlus RGB projector



Control systems



	Syst	em	Code	Description	Projectors
				Control your pool lighting anywhere, anytime.	
LumiPlus Modbus	Existing instal- lation	Lamber See 7	57434	The Modbus protocol enables the control of the LumiPlus modulator. It can be used to switch the projectors on and off, change their colours and sequence speed and set the time for putting the projectors in sleep mode. Download the Fluidra Connect app for instant information about the state of your pool 365 days a year. Fluidra Direct is peace of mind, comfort and leisure. In addition to controlling projectors, LumiPlus lets you control the filtration, water treatment and more of your pool through the Modbus protocol.	
FLUIDRA CONNECT	New installation	1 to	57435	The LumiPlus Modbus should only be installed as an additional feature to the LumiPlus 27818 modulator for correct installation and operation.	Any LumiPlus RGB projector
				Design lighting scenes for fountains and large aquatic spaces	
	RGB DMX Modulator	4.	41107	DMX LED projector modulator/12V AC DMX receiver for the Flexi, PAR56, S-LIM and Design ranges. Receiving orders from the DMX controller (Astral DMX 74099 or Astral DMX Pro 74500) via the DMX bus and acting on the projectors that are connected.	
LumiPlus RGB	RGB-DMX power pack	- 4 1-	52142	Product designed exclusively for use with V2 and V3 Mini LED and RGB DMX Micro projectors. The power pack can control up to 9 projectors, receiving orders from the system's DMX controller (Astral DMX 74099 or Astral DMX Pro 74500) via the DMX bus and acting on the projectors that are connected. The power pack has been designed to be used solely with DMX protocol and 24V DC DMX controllable parts from AstralPool.	LumiPlus BGR_DMY
DMX	DMX controller	0	74099	LumiPlus DMX System makes it possible to control lights individually or by groups. Users will have easy and intuitive full control over a projector or group of projectors. Main advantages / benefits: Very accurate control over the lights: colour and dimming. Plug and play. Projectors can be operated independently or combined. Allows creating new light scenes.	RGB-DMX projector
	DMX PRO controller		74100	LumiPlus DMX system does not require any additional wiring for projectors. Smartphone or tablet control via an app.	



LED LIGHTING

Other LED solutions:

PAR56 projectors, PAR56 lamps and Flat projectors





PAR56 projectors



DESCRIPTION

PAR56 underwater lamp, improves energy efficiency compared to the traditional 300 W halogen PAR56 lamps. It must always be installed completely submerged. The lamps PAR56 are directly retrofittable with halogen 300 W lamps / projectors.

Lifespan of 25000 h.

The RGB lamp is controlled by a remote control, which is included, with a 2 m range and can control 2 lamps. The White lamp does not include remote control.

To correctly light a pool it is advisable to install a light from this range every 15 m² of water surface.

Note: this recommendation applies to pools light in color with white light spotlights, but if there are RGB spotlights more should be fitted. In dark pools it is recommended to use more projectors per m².





Projectors PAR56 needs a niche (see page 442) to complete the installation. Projector Flat to wall installations is delivered with the accessory to install in concrete and polyester pools. To complete the installation in panel pools needs spare part kit 24765-0500.

	F	PAR56 projecto	rs			
		ht color	Embellisher	Code	Consumption	Luminous flux
			White	74940		
137	White	£ 460	Beige	74940CL090	11.5W	40001
			Light grey	74940CL129	(18VA)	1300 lm
			Anthracite grey	74940CL144		
		6	White	71742		
Ø 280			Beige	71742CL090		
			Light grey	71742CL129		
	DOD		Anthracite grey	71742CL144	15 W	
	RGB	G	White	75829	(23 VA)	900 lm
			Beige	75829CL090		
W /			Light grey	75829CL129		
			Anthracite grey	75829CL144		
4	_	-	-	75828	-	-

Must be connected to a 12VAC safety transformer. 2.5 m cable. IPX8 protection.



Other LED solutions:

PAR56 projectors, PAR56 lamps and Flat projectors



TECHNICAL FEATURES									
PAR56 lamps									
		Lig	ht color	Code	Consumption	Luminous flux			
		White	E A	74939	11.5W (18VA)	1300 lm			
.0	100		ň	71740	15 W				
		RGB	G	75827	(23 VA)	900 lm			
4		-	-	75828	-	-			

Must be connected to a 12VAC safety transformer. IPX8 protection.

			Lig	ht color	Code	Consumption	Luminous flux
0		¹¹¹	White	E A	74941	11.5W (18VA)	1300 lm
0	Ø 280 D		RGB	G	71744	15 W	900 lm
-		<i>y</i>	RGB	G			15 W (23 VA)

75830

75828

Flat projectors

Must be connected to a 12VAC safety transformer. 2.5 m cable. IPX8 protection.



NL NICHELESS LED LIGHTS

EASY-TO-INSTALL, ECO-FRIENDLY LIGHTING

Pool lighting is an essential asset for enhancing your pool.

Zodiac® NL LED lights enable you to achieve this and they are both energy saving and easy to install.

They are installed during the construction stage and enhance all pool types, using innovative, obstruction-free technology.

> LED LIGHTING: AN ENERGY-SAVING INNOVATION

Energy efficient: powerful lighting with an energy saving of up to 90% (compared to incandescent or halogen spotlights).

Long lasting: they last up to 10 times longer than traditional incandescent light bulbs.



> "NICHELESS" INSTALLATION: **INSTALLED ANYWHERE, QUICKLY AND EASILY!**

Quickly & easily: With Zodiac® NL LED lights, there's no need to build a niche, they slot directly into a standard 1.5" wall fitting and are compatible with all pool surfaces (liner/PVC, concrete, polyester, etc.).

Compact: They integrate perfectly into the pool, adding to its aesthetic appeal and are compatible with all pool cleaners (no obstructions jutting out from the wall).

> COMPACT AND POWERFULL LIGHTS: **CUSTOMISABLE AMBIANCE LIGHTING!**

Freedom and creativity: NL LED lights offer a wide range of set colors and ambiance lighting thanks to their RGBW technology.



A sophisticated and relaxing atmosphere

Rigid PVC pipe

or watertight smooth conduit





An electric atmosphere

with over 1.500 constantly changing colors

Connection box

Water level



A night brought to life by hundreds of colors

Wall fitting (1.5" thread)



Simple to use: 100% compatible with Zodiac® AquaLink® TRi automation and eXO®iQ smart salt water chlorinators (LS and standard versions) and Hydroxinator® iQ, NL LED lights can be controlled from your smartphone via the iAquaLink™ app.

in red, white and blue

DID YOU KNOW?

WITH RGBW LED, THERE'S NO NEED TO CHOOSE BETWEEN WHITE AND COLOR!

Zodiac® NL LED lights are innovative, using RGBW technology (Red-Green-Blue-White) to add white to all 3 primary colors. This enables you to generate an infinite color pallet, with a more natural shade, or pure white lighting.













- + Powerfull Led lighting
- + Guaranteed energy savings
















ASSOCIATED PRODUCTS	
Hydroxinator® iQ	eXO® iQ
WW000172/173/174/175	WW000162/163/164/165/170/171

PRODUCT REFERENCES						
NL	6RGBW	12RGBW	24RGBW	6BW	12BW	24BW
Standard Model	WT000233	WT000234	WT000235	WT000236	WT000237	WT000238

DESCRIPTION								
NL	6RGBW	12RGBW	24RGBW	6BW	12BW	24BW		
Installation Compatibility	Pool outlet	Pool outlet with 1,5" internal thread and whithout internal reduction ("suction cleaner" outlet type)						
Led Type	R	RGBW : color + white Bright white						
Operating Mode(s)	9 fixed colors 8	& 5 multicolor light	ing ambiances		1 fixed color : white			
Color Choice*		Manual (on/off sequences) Remote control using iAquaLink™ smartphone app						
Use		Fresh	water and salt water	er up to 6 g/L (6000	0 ppm)			

TECHNICAL SPECIFICATION	S							
NL	6RGBW	12RGBW	24RGBW	6BW	12BW	24BW		
Power	6 W	12 W	24 W	6 W	12 W	24 W		
Max amperage (A)	0.52	0.92	1.25	0.62	1.09	1.84		
Illuminated surface (m²)**	160	340	505	390	725	1180		
Luminous flux (Lumen)	12 to 15	15 to 20	20 to 24	12 to 15	15 to 20	20 to 24		
Led lifespan ***			10 0	00 h				
Protection rating			IP	68				
Power supply		12 VAC - 50/60 Hz						
Cable lenght			3	m				

DIMENSIONS AND WEIGHT								
NL	6RGBW	6RGBW 12RGBW 24RGBW 6BW 12BW 24BW						
External diameter (lens)	49.6 mm							
Light body diameter			36.7	mm				
Length A (without cable)	118 mm 143 mm 118 mm 143 mm							
Weight (with cable)	500 g 520 g 500 g 520 g							



^{*:} Needs eXO® iQ salt water chlorinator or automation Zodiac pool automation system.

** For a light colored pool finish. Reduce illuminated surface by roughly 20% for dark pool finishes.

***: Theoretical lifespan in hours, for information only.

New EU regulation*

since 1st September 2021

According to the eco-design regulation, the swimming pool halogen lights can no longer be sold in the European Union market





MADE IN EUROPE

100% production in our own facilities

We are your LED's best partner

With our LED solutions for swimming pools, we'll make it easy for you and your customers



QUALITY CONTROL

360° continuous control from suppliers ISO certifications to finished products



BUILT BY POOL EXPERTS

More than 15 years of R&D experience to design, inject and test watertight solutions





POOL

HALOGEN LIGHTING





According to UE Regulation 2019/2020, from September 1st, 2021 halogen cannot be sold anymore on the European Union market. This is also valid in other countries such as UK and Qatar.



TECHNICAL FEATURES Lamps for lights Type of lamp Code Consumption Halogen PAR56 For lights with niche 00370 300W (12 V) Dichroic GX-5.3 For mini lights 19334 50W (12 V)

According to UE Regulation 2019/2020, from September 1st, 2021 halogen cannot be sold anymore on the European Union market. This is also valid in other countries such as UK and Qatar.



Standard light

ASTRALPOOL A

DESCRIPTION

All plastic materials. PAR56 300W 12V AC halogen lamp.

For correct pool lighting, we recommend: one projector per 25-30 m² of pool area. This recommendation is valid for light coloured pools. For pools in dark colours or stainless steel, we recommend a higher proportion of projectors per m².

The projector must be always be submerged in water.

Projectors for installation in "standard" niche (included).

TECHNICAL FEATURES

Standard light

Type of pool	Cable 2x6 mm²		ative ring Ø280 ım	Consumption	Niche included	
	2.5 m	ABS	S.S.			
Concrete	Yes	07844	07843			
Concrete	No		07837	300W (300 VA)	Yes	
Prefabricated	Yes		07855	,,,,,		

Rated voltage: 12 V AC. Protection rating: IPX8. Compatible with standard niches (included).



According to UE Regulation 2019/2020, from September 1st, 2021 halogen cannot be sold anymore on the European Union market. This is also valid in other countries such as UK and Qatar.



Fast assembly Mini light

HALOGEN LIGHTING

Mini light



DESCRIPTION

Small underwater projector. GX-5.3 50W 12V AC aluminized halogen lamp.

For correct pool lighting, we recommend one projector per 10 m² of pool area. This recommendation is valid for light coloured pools. For pools in dark colours or stainless steel, we recommend a higher proportion of projectors per m².

The projector must be always be submerged in water.

Projectors for installation in bushings or niche, depending on model (not included). To complete the installation the right housing should be purchased for each type of pool (see page 442). This recommendation is valid for light coloured pools. For pools in dark colours or stainless steel, we recommend a higher proportion of projectors per m².

TECHNICAL FEATU	JRES				
		Fast assembly Mini ligh	t		
	Body	Type of decorative ring Ø96 mm ABS	Consumption	Fixing	
(0)	Plastic	33708	50W	Ø63 wall conduit or Fast	
	Metal	33684	(50 VA)	assembly Mini Niche	

Rated voltage: 12V AC. IPX8 protection. Includes 2.5 m H07RN-F 2 x 1.5 mm² cable.
Compatible with a 63 bushing (code 15661) or snap-in mini niche (not included). Select the appropriate option for each pool (see page 442).

Mini light for Spa and prefabricated pool

	Body	Type of decorative ring Ø96 mm Consumpti		Consumption	Fixing	
		ABS	S.S.			
OF	Plastic	33709	36647	50W (50 VA)	Threaded body and 2" nut	

Rated voltage: 12 V AC. Protection rating: IPX8. Includes 2.5-m H07RN-F 2 x 1.5 mm² cable.

Mini light for Mini Niche (Light spot)

	Body		Type of decorative ring Ø96 mm		Fixing	Niche included	
	200,	ABS	S.S.	Consumption	9		
4	Plastic	49820	49821	50W (50 VA)	Mini niche	No	

Rated voltage: 12V AC. IPX8 protection. Includes 2.5 m H07RN-F 2×1.5 mm 2 cable. Compatible with mini niche (not included). Select the appropriate option for each pool (see page 442)

POOL

Niches guide



					TYPE OF POOL			
TYPE OF	TVDE OF	CONCRETE	CONCRET	E + LINER	POLY	ESTER	PAN	IELS
TYPE OF INSTALLATION	TYPE OF PROJECTOR	CONCILIE	with inserts	without inserts	with inserts	without inserts	with inserts	without inserts
	LumiPlus Flexi Niche PAR56 projector	00349	00364 / 17805	72261/28887	00364/17805	72261/28887	23671	23670
	LumiPlus Flexi Niche LumiPlus Design	59813	59814	59815	59814	59815	59814 + double gasket (59814-0100)	59815 + double gasket (59814-0100)
	LumiPlus Flexi Niche full SS	54102	54103	-	54103	-	-	-
	LumiPlus Flexi Slim	-	-	-	-	-	-	-
	LumiPlus Flexi Rapid	35418	59983 17382	06544		74179	00332	27084
	LumiPlus Flexi Mini Niche	06967	00369	-	00369	-	49828	-
	LumiPlus Flexi Mini L Nozzle	00300/ 00301	59983	. <u>.</u>	-	00336	00332	-
	LumiPlus Flexi Mini S Nozzle	35418	-	06544	-	74179	-	27084
	LumiPlus Flexi Mini Pipe	15661	-	-	-	-	-	-





NICHES

Standard niches



ECHNICAL FEATURES					
		Niches			
	Prefabrica	ated pools	Panels pool		
Concrete pool	With inserts	Without inserts	With inserts	Without inserts	
00240	00364	28887	23671	22670	
00349 💽	17805	72261	230/1	23670	

Compatible with: LumiPlus FlexiNiche, LumiPlus PAR56 series, Standard and Global halogen lights and PAR56 Aquasphere projectors



AISI-316L stainless steel niches ASTRALPOOL A



ECHNICAL FEATURES AISI-36 stainle	ss steel niches
Concrete pools	Liner swimming pool
54102	54103



PS niches



TECHNICAL FEATURES		
	PS niches	
Conorata nool	Prefabrio	cated pools
Concrete pool	With inserts	Without inserts
00355	-	00367

Compatible with: LumiPlus FlexiNiche, Global and PAR56 Aquasphere projectors.







Niches for projector DESIGN

and also compatibles with LumiPlus FlexiNiche



TECHNICAL FEATURES				
	Ni	ches		
	Prefabric	ated pools		
Concrete pool	With inserts	Without inserts	Fixation kit to adapt LumiPlus Design to other 180mm niches	
59813 🤵	59814	59815	59818*	

Compatible with: LumiPlus FlexiNiche ABS and Stainless Steel and LumiPlus Design.



Mini niches

NICHES



TECHNICAL FEATURES		
	MINI niches	
Concrete pool	Prefabricated pools	Panel pools
06967 🤵	00369	49828

Compatible LumiPlus FlexiMini V1and V2; LumiPlus Mini V2 series and Mini halogen lights for niche.



Mini niche with integrated

nozzle for fast assembly Mini projectors



TECHNICAL FEATURES

Mini niche with integrated nozzle for fast assembly Mini projectors

Concrete pools	Prefabricated pools
53956 🧔	59983

53956: Compatible with the LumiPlus FlexiMini Pipe VI and V2; LumiPlus Mini V2 snap-in; LumiPlus V3, LumiPlus FlexiRapid and Mini halogen snap-in ranges. 59983: Compatible with the LumiPlus FlexiMini Nozzle LVI and V2; LumiPlus Mini V3 and LumiPlus FlexiRapid ranges.

^{*} Fitting kit to install LumiPlus Design to the majority of niches from Ø180 to Ø190 mm on the market (Hugo Lahme, MTS Producksts, Wibre...).





TRANSFORMERS AND ACCESSORIES

Transformers for pool and fountain lighting

ASTRALPOOL 🔨

More compact. More functional.

Specially designed for lighting up fountains and pools.

DESCRIPTION

- Suitable for all types of circuit board.
- Quick and easy installation.
- Connection via terminals protected against indirect contacts.
- Up to 40 m between the spotlight and transformer.
- Made in compliance with Standard UNE-EN-61558-2-6.
- IP-20 protection rating.
- Age-resistant housing.

	Code	Standard Pack	Standard weight in kg	Standard volume in m³
100 VA 230 V to 12 V transformer	00383-1369	-	-	-
300 VA 230 V to 12 V transformer	00384-1369	-	-	-
600 VA 230 V to 12 V transformer	00385-1369	-	-	-



Transformers



DESCRIPTION

Made in compliance with standard EN 60742.

	Code	Standard Pack	Standard weight in kg	Standard volume in m³
130VA from 230V to 12V	00383-4146	6	15.0	0 011
300VA from 230V to 12V cable length up to 35 m	71436	4	21.0	0 012
600VA from 230V to 12V cable length up to 25 m	00385-4146	2	19.0	0 012

Alternative transformer range, on enquiry.



Encapsulated security

transformer with IP-65 protection rating for pools



DESCRIPTION

Manufactured according to the rules UNE-EN 61558 and directive CE.

- Bodywork has IP-657 protection rating.
- Class II transformer. Total protection against all electric shocks.
- Self-extinguishing bodywork, as per IEC 695-2-1
- Frequency of 50-60 Hz.

	Code	Standard Pack	Standard weight in kg	Standard volume in m³
130 VA from 220-240 V to 12 V	35807	1	3.2	0.02
400 VA from 220-240 V to 12-17 V	35385	1	6.8	0.04
800 VA from 280-240 V to 12-17 V	35386	1	10.4	0.04







Transformer protection boxes



DESCRIPTION

Made of zinc plated steel plate, painted finish.

	Code	Standard Pack	Standard weight in kg	Standard volume in m³
For transformer 00383	00386	1	1.15	0.01
For transformer 00384	00387	1	1.57	0.01
For transformer 00385	00388	1	3.00	0.01



UNIK connection box



DESCRIPTION

Manufactured in ABS, with a cover designed to be integrated in the pool surroundings.

Compatible to install in a Ø50 tube or hose.

The connection system is M-25 on the inside, which allows to manipulate it after its installation. The internal connection is with a M-25 cable gland and the external connection is 3/4 BSP.

	Code	Standard Pack	Standard weight in kg	Standard volume in m ³
White	75971	8	4.65	0 030
Beige	75971CL090	8	4.65	0 030
Light Grey	75971CL129	8	4.65	0 030
Anthracite	75971CL144	8	4.65	0 030



Connection box







75972CL090



75972CL144

DESCRIPTION

Manufactured in ABS.

Compatible to install in a Ø50 tube or hose.

The connection system is M-25 on the inside, which allows to manipulate it after its installation. The internal connection is with a M-25 cable gland and the external connection is 3/4 BSP.

	Code	Standard Pack	Standard weight in kg	Standard volume in m³
White	75972	8	3.8	0 030
Beige	75972CL090	8	3.8	0 030
Light Grey	75972CL129	8	3.8	0 030
Anthracite	75972CL144	8	3.8	0 030

30825CL090



Connection box with security cover



30825

30825CL129

DESCRIPTION

Manufactured in ABS, made up of three 3/4" inlets/outlets M-25 and 3/4" thread connections.

	Code	Standard Pack	Standard weight in kg	Standard volume in m³
White	30825	12	4.65	0 030
Beige	30825CL090	12	4.65	0 030
Light Grey	30825CL129	12	4.65	0 030
Anthracite	30825CL144	12	4.65	0 030



65215CL144

Connection boxes for gluing pipes Ø50 mm

ASTRALPOOL A

		Code	Standard Pack	Standard weight in kg	Standard volume in m³
White	0	65215	8	3.8	0 030
Beige	Ŏ	65215CL090	8	3.8	0 030
Light Grey	Ŏ	65215CL129	8	3.8	0 030
Anthracite	Ŏ	65215CL144	8	3.8	0 030

Connection box

ASTRALPOOL A

DESCRIPTION

In AISI-316 stainless steel. Two PG 15 thread side outlets with two PG16 to M25 converters. 3/4" BSP threaded bottom connection.

	Code	Standard Pack	Standard weight in kg	Standard volume in m³
Connection box	00393	1	0.21	0 002



Flexible conduit hose



DESCRIPTION

For connection from light to connection box, length 1 m hose.

	Code	Standard Pack	Standard weight in kg	Standard volume in m³
Threaded ends 3/4" & M25	28138	1	-	-
M-25 socket joint	10892-0404	1	-	-
Threaded ends 3/4" and M26 150 cm	28138-150	1	-	-



Cable roll HO7RN-F



	Code	Standard Pack	Standard weight in kg	Standard volume in m ³
Cable 2x1.5mm² - 5m.	74652	1	_	0.01
Cable 2x1.5mm ² - 10m.	74656	1	_	0.01
Cable 2x1.5mm ² - 15m.	74657	1	_	0.01
Cable 2x1.5mm ² - 20m.	74658	1	-	0.01
Cable 2x1.5mm ² - 25m.	74659	1	-	0.01
Cable 2x1.5mm ² - 30m.	74673	1	-	0.01
Cable 2x2.5mm ² - 10m.	71645	1	-	0.01
Cable 2x2.5mm ² - 15m.	71646	1	-	0.01
Cable 2x2.5mm ² - 20m.	71647	1	-	0.01
Cable 2x2.5mm ² - 25m.	71648	1	-	0.01
Cable 2x2.5mm ² - 30m.	71649	1	-	0.01
Cable 2x6mm2 - 100m	15264	1	187.5	-



Underwater connection kit

ASTRALPOOL 🔨

DESCRIPTION

The kit has all the necessary components to carry out any watertight connection. Due to the properties of the product, the resin seals all gaps. Maximum safety, easy installation, in 2 hours it is ready to be submerged.

	Code	Standard Pack	Standard weight in kg	Standard volume in m³
Kit for Ø 13 to 15 mm cables	32803	1	0.3	0 002
Kit for Ø 8 to 12 mm cables	35661	1	0.3	0 002



Underwater connector

with IP68 protection rating and 4 poles



DESCRIPTION

Includes 5 connectors ant two wrenches.

	Code	Standard Pack	Standard weight in kg	Standard volume in m ³
Overhead connector	71318	24	4.2	0.3



LED LIGHTING

Outdoor lighting

Starlight portable lights



DESCRIPTION



Decorative lights for indoors and out and even for floating in the water. Includes a remote control for choosing one of the 16 different colours available. They work on low consumption LED technology and once the battery has been charged have a runtime of up to 20 hours. Starlight is water-resistant The charger is supplied with the product.

	Code	Standard Pack	Standard weight in kg	Standard volume in m ³
StarLight Altair Conical shape 290 x 320 mm	53937	1	3	0 050
StarLight Sirio Circle shape Ø 350 mm	53938	1	3	0 051
StarLight Vega Oval shape 350 x 270 mm	53939	1	3	0 051











DESCRIPTION

With frontal installation. To listen to music and voice underwater creating a magical and different atmosphere. Aquarmony is a sealed waterproof loudspeaker designed for your pool. It is made of high quality components, innovative technology and with an assembly system assuring a correct operation in salt water or with a high Chlorine content. Easy installation.

	Code	Standard Pack	Standard weight in kg	Standard volume in m³
Aquarmony Loudspeaker	25680	-	-	-
Niche for concrete pool	00349	-	-	-
Niche for liner pool	00364	-	-	-

Note: The niches come with a stuffing box assembly and a 1.5-m cable grommet specially designed for the Aquarmony range



TECHNICAL FEATURES	
Maximum power	60 W
Impedance	4 ohm
Frequency	200-12000 Hz
Maximum area per loudspeaker	80 m ²
Maximum installation depth	40 cm
Weight	5 Kg
Cable length supplied	5 m



Amplifier and loudspeakers

RK400S



DESCRIPTION

- Built-in SELV power pack with all required protection ratings and safety systems.
- Fully insulated input and output ports, in compliance with standard ENV 61558-1 CEI EN 64-8/7, Section 702.
- RCA stereo input port compatible with any source (CD player, MP3 player, smartphone, etc.).
- Input and output XLR link for connecting other RK400-S devices together.
- Automated equalizers and limiters specially redesigned by Aquarmony.
- Automatic gain control, which does not require volume buttons.
- Four 60 W RMS amplifiers that work separately.
- Output though a gold-plated screw connector.
- On/off and signal display light.

	Code	Standard Pack	Standard weight in kg	Standard volume in m³
Amplifier and loudspeakers	RK400S	1	_	_

TECHNICAL FEATURES	
Maximum power	4 x 60 W rms
Impedance	4 ohm
Frequency	50-20,000 Hz
Weight	3.6 Kg



POOL LINING MATERIAL







- 454 SopremaPool 180/100 reinforced liner
- 456 SopremaPool 150/100 reinforced liner
- 459 RENOLIT Alkorplan 200/100 reinforced liner
- 461 RENOLIT Alkorplan 150/100 reinforced liner
- 465 Renolit Alkorplan liner accessories
- 467 Pool shell accessories special for liner pool renovation

- 469 RENOLIT Liner accessories
- 473 Classification of liners depending on the pool
- 474 Liners for stairs
- 484 Glass tiling for spas and wellness facilities
- 485 Glass tiling: Projects
- 487 Liner and Glass tiles accessory
- 488 Under water reparations solutions

ASTRALPOOL RECOMMENDATION



POOL FINISH COLOURS



LIGHT BLUE





ADRIATIC BLUE CARIBBEAN GREEN



WHITE





ASTRALPOOL RECOMMENDATION POOL SHELL





SAND



RELAX



SUBLIME



54316



54324



54256 (MATT - C3)



BEIGE CL090 RAL1015

LIGHT GREY CL129 RAL7004



LIGHT GREY



PLATINUM



VANITY



SAND PERSIA





FADED MIX







DARK GREY



ELEGANCE



AUTHENTIC



54398



FADED MIX



66717



ANTHRACITE CL144 RAL7016





SOPREMAPOOL 180/100 AND 150/100 REINFORCED LINER

SOPREMA, a world leader in waterproofing solutions, offers a wide range of reinforced synthetic membranes for swimming pools.

- + New formulation: exclusive varnish in the four layers for the entire SOPREMAPOOL range, thus achieving greater durability and resistance to colour fading, chlorine, stains and microorganisms.
- + Optimal welding.
- + UV resistance.
- + Resistance against microorganisms with "Bio Shield" treatment.





4 LAYER MEMBRANE

Reinforced synthetic membranes manufactured by induction with high quality raw materials (resins, plasticisers, stabilisers and pigments).

Composed of four layers with different and complementary formulations, introducing a polyester reinforcement between the second and third layers.

This reinforcement provides the membrane with great tensile strength and high dimensional stability.





ASTRALPOOL 🧥





Sensitive White



Sensitive Sand



Sensitive Grey



Sensitive Bali



Sensitive Bali XL







SOPREMAPOOL 180/100 REINFORCED LINER

3D membrane

- + Attractive and stylish
- + Easy and quick installation
- + Sensory experience
- + Exclusive varnish integrated in all four layers

DESCRIPTION

PVC reinforced membrane of 1.8 mm with exclusive varnish integrated in all four layers and varnished coating for superior protection against UV rays, microorganisms and chlorine.

The 3D range replicates the feel and look of mosaics and natural materials. The stylish embossed motifs add to the characteristic advantages of reinforced PVC lining; simple and quick installation and high protective and waterproofing capacity.

SOPREMAPOOL 3D has been tested for slip prevention according to the European standard EN 13451-1 (according to annex B of EN 15836-2) and DIN 51097 (1992).

- Roll of 1.65 x 25 m. Warranty:
- 12 years for waterproofing.
- 3 years for stains caused by bacteria.

Code

1.8 mm thickness

Sensitive White Sensitive Sand Sensitive Grey Sensitive Black Sensitive Bali Sensitive Bali Sand Sensitive Bali XL Sensitive Wood



156988/SSHB 156988/SSSA 156988/SSGM 156988/SSNB 156988/SSBA 156988/SSBS 156988/SSXL 156988/SSWO



3D COLOURS



Sensitive White



Sensitive Black



Sensitive Bali XL



Sensitive Sand



Sensitive Bali



Sensitive Wood



Sensitive Grey



Sensitive Bali Sand

ASTRALPOOL 🖍

SOPREMAPOOL 150/100 REINFORCED LINER





Marbella Blue



Bali Sand



Pearl Black



Sky Blue



Wood





DESIGN membrane

- + Flexible and smooth
- + Exclusive varnish integrated in all four layers
- + Varnish coating
- + Exclusive designs

DESCRIPTION

PVC reinforced membrane of 1.5 mm with exclusive varnish integrated in all four layers and varnished coating for superior protection against UV, microorganisms and chlorine.

• Roll of 1.65 x 25 m.

Warranty:

- 12 years for waterproofing.
- 3 years for stains caused by bacteria.

Grip (Anti-slip version):

- Roll of 1.65 x 10 m. Warranty:
- 10 years for waterproofing.

Code

Premium

Marbella Blue 156975/MMB Marbella Black 156975/MMBK Marbella Grey 156975/MMG Mosaic Blue 156975/MNB 156975/BALI Bali Bali Sand 156975/SDBA Bali XL 156975/XL Wood 156975/WO Pearl Black 156975/PB Sky Blue 156975/SB

Grip


Marbella Blue Marbella Black Marbella Grey Mosaic Blue Rali Bali Sand Bali XL Wood




156991/MMB 156991/MMBK 156991/MMG 156991/MNB 156991/BALI 156991/SDBA 156991/XL



156991/WO



Marbella Blue




Mosaic Blue



Bali XL



Sky Blue




Marbella Black



Bali



Wood



Marbella Grey



Bali Sand



Pearl Black





Sand



Dark Blue



White



Medium Grey



Black





PREMIUM membrane

- + Flexible and smooth
- + Exclusive varnish integrated in all four layers
- + Varnish coating
- + Intense and multiple colours

DESCRIPTION

PVC reinforced membrane of 1.5 mm with exclusive varnish integrated in all four layers and varnished coating for superior protection against UV, microorganisms and chlorine.

- Roll of 1.65 x 25 m.
- Warranty:
- 12 years for waterproofing.
- 3 years for stains caused by bacteria.

Grip (Anti-slip version):

• Roll of 1.65 x 10 m.

Warranty:

• 10 years for waterproofing.

Code

Premium	
Light Blue	156967/CA
Blue	156967/AB
Dark Blue	156967/DB
White	156967/HB
Sand	156967/SA
Light Grey	156967/GC
Medium Grey	156967/GM
Basalt Grey	156967/GA
Black	156967/NB
Wild Musk	156967/VM

Grip

anp	
Light Blue	156991/CA
Blue	156991/AB
Dark Blue	156991/DB
White	156991/HB
Sand	156991/SA
Light Grey	156991/GC
Medium Grey	156991/GN
Basalt Grey	156991/GA
Black	156991/NB
Wild Musk	156991/VN








Blue









Basalt Grey

Black



Wild Musk

ASTRALPOOL 🖍

SOPREMAPOOL 150/100 REINFORCED LINER



Azure Blue



Basalt Grey



Caribbean Green



Light Blue



Sapphire Blue



ONE membrane

- + Flexible and smooth
- + Exclusive varnish integrated in all four layers
- + Intense and multiple colours

DESCRIPTION

PVC reinforced membrane of 1.5 mm with exclusive varnish integrated in all four layers and standard protection against UV and microorganisms.

- Roll of 1.65 x 25 m. Warranty:
- 10 years for waterproofing.

Grip (Anti-slip version):

- Roll of 1.65 x 10 m.
 - Warranty:
- 10 years for waterproofing.

Code

ľ	J	Ц	le	
÷				_

Light Blue	156966/CA
Blue	156966/AB
Sapphire Blue	156966/BS
Caribbean Green	156966/VC
Natural Green	156966/VG
White	156966/HB
Sand	156966/SA
Light Grey	156966/GC
Medium Grey	156966/GM
Basalt Grey	156966/GA

156991/CA
156991/AB
156991/BS
156991/VC
156991/VG
156991/HB
156991/SA
156991/GC
156991/GM
156991/GA



Light Blue



Caribbean Green



Sand



Blue



Natural Green



Light Grey



Sapphire Blue



Medium Grey

Basalt Grey





LIQUID PVC

Liquid PVC

for SOPREMAPOOL 3D / Premium / Design / One membranes



	Code		Code
Sensitive White	156992/SSHB	Dark Blue	156992/DB
Sensitive Sand	156992/SSSA	Caribbean Green	156992/VC
Sensitive Grey	156992/SSGM	Natural Green	156992/VG
Sensitive Black	156992/SSNB	Wild Musk	156992/VM
Sensitive Bali/Bali XL	156992/BALI	White	156992/HB
Sensitive Bali Sand	156992/SDBA	Light Grey	156992/GC
Sensitive Wood	156992/W0	Medium Grey	156992/GM
Marbella	156992/MM	Basalt Grey	156992/GA
Light Blue	156992/CA	Black	156992/NB
Azure Blue	156992/AB	Sand	156992/SA
Sapphire Blue	156992/BS	Transparent	156992/FTA



Alsan Bond Pool SP





DESCRIPTION

Alsan Bond POOL SP is a fast-drying sprayable solvent-based adhesive for bonding the geotextile to the pool support prior to liner installation. It is suitable for indoor and outdoor applications.

- Content: 500 ml.
- Box with 12 units.

Code

73526



PVC cord





DESCRIPTION

Cord to weld the edge of the reinforced membrane to attach it to the profile.

- Content: Pack of 5 units
- Dimensions: 25 m x 9 mm (every unit).

Code

158498



PVC marking strip





DESCRIPTION

Strip for the separation of the swimming lanes.

• Dimensions: 25 m x 0.25 m.

Code

107028



RENOLIT ALKORPLAN 200/100 REINFORCED LINER



RENOLIT ALKORPLAN TOUCH (3D)

Reinforced membrane



DESCRIPTION


TOUCH is the new reinforced membrane ALKORPLAN 2 mm thick. It is the strongest and most resistant on the market and has a natural finish. TOUCH Membranes have exclusive prints and a 3D embossing that makes them unique, tactile, and visually exciting.

Code

TOUCH 1.65 x 21 m
74436
58533
58534
67968
67969
67970
74180

COLOURS

Origin







RENOLIT ALKORPLAN CERAMICS Reinforced membrane



ALKORPLAN CERAMICS is a reinforced 2-mm embossed membrane for pools that imitates the volume of real glass tiling and its joints to look like a mosaic inspired in Greek mythology.

- Watertightness guaranteed.
- Quick to fit in comparison with glass tiling.
- The ceramic pieces on ALKORPLAN CERAMICS do not fall off.

RENOLIT ALKORPLAN 200/100 REINFORCED LINER

- Minimum maintenance.
- More resistant and long-lasting thanks to its 2-mm thickness.
- Embossed coating that makes it look like real glass tiling.

 Code

 1.65 x 21 m

 Atenea
 70673

 Selene
 70674

 Etna
 70676









RENOLIT ALKORPLAN 150/100 REINFORCED LINER



RENOLIT ALKORPLAN XTREME

Reinforced membrane





DESCRIPTION

ALKORPLAN XTREME is the only reinforced membrane in the market whose colour is resistant to chlorine and stains, even those that usually form on the waterline.

ALKORPLAN XTREME is a smooth, flexible and robust reinforced membrane, thanks to the most advanced technological developments, and it has been made to resist the wear and tear inherent to the daily use of a pool. It is even resistant if there is a continuous large influx of swimmers in a pool and aggressive chemical products are used to treat it.

Code

1.5 x 25 m	
Ice	70199
Sahara	70200
Blue Fresh	70217
Blue	70218
Silver	70222
Vulcano	70223
Onix	70224
2.05 x 25 m	
Ice	70225
Blue fresh	70228
Anti-slip 1.65 x 10 m	
Ice	70229
Sahara	70230
Blue Fresh	70232
Blue	70233
Silver	70235
Vulcano	70236
Onix	69392


























RENOLIT ALKORPLAN

RENOLIT ALKORPLAN2000

Reinforced membrane

DESCRIPTION

High quality membranes coated with a lacquer that gives them great UV stability, resistance to aging and weathering, and with the addition of fungicides and bactericides to prevent bacterial growth that make it rot-proof.

Code

1.65 x 25 m	
Light Blue	49908
Adriatic Blue	49909
White	49911
Sand	49912
Light Grey	49913
Dark Grey	49914
Caribbean Green	49910
2.05 x 25 m	
Light Blue	49908-205
Adriatic Blue	49909-205
White	49911-205
White Sand	49911-205 49912-205
Sand	49912-205
Sand Light Grey	49912-205 49913-205

COLOURS



DESCRIPTION ANTISLIP

NEW 2023





RENOLIT launches the best multipurpose anti-slip sheet on the market with Class 3 CTE. In addition to having a finish that is more pleasant to the touch and to the eye, its new 25 m format and its 1.8mm thickness, It allows covering entire pools, making them more modern and attractive, and achieving invisible welds if installed by butt welding.

Anti-slip - 1.65 x 25 m

Light Blue	75448
Adriatic Blue	75447
Caribbean Green	-
White	75446
Sand	75449
Light Grey	75450
Dark Grey	75451

COLOURS



MATERIAL



RENOLIT ALKORPLAN3000

RENOLIT ALKORPLAN 150/100 REINFORCED LINER

Reinforced membrane

DESCRIPTION



- Abrasion or scratching caused during use.
- · Appearance of algae and bacteria.

Protection from UV rays.			
		Code	
1.65 x 25 m			
Byzanz Blue		49916	
Carrara		49919	
Marble		49920	
Blue Persia		49921	
Sand Persia		49907	
OLOURS			
1	1	1	
The state of the s	AND DESCRIPTION OF THE PERSON	A STATE OF THE PARTY OF THE PAR	



Byzanz Blue







RENOLIT ALKORPLAN **NATURAL POOL**

RENOLIT ALKORPLAN NATURAL POOL







DESCRIPTION

RENOLIT ALKORPLAN NATURAL POOL is a more environmentally-friendly product than those currently on the market. Its new formulation means the membrane can be used in the presence of fish and plants. Waterproofing membrane of flexible polyvinyl chloride (PVC-P) with a polyester reinforcing. Designed for natural swimming pools and small swimming ponds for private use.

- · More environmentally-friendly product
- No bactericides

	Code
2.05 m x 20 m	
Olive green	73015
Dark grey	73017
Black	73019



RENOLIT ALKORPLAN /OGUE

RENOLIT ALKORPLAN 150/100 REINFORCED LINER

RENOLIT ALKORPLAN VOGUE

Reinforced membrane



Vintage





Urban




Summer

DESCRIPTION

2mm premium membranes, with the same technology and quality as the Touch range but inspired by current interior and exterior decoration trends. Avant-garde designs that aim to respond to an audience that wants a unique, exclusive design pool with personality.

VOGUE is the new ALKORPLAN reinforced membrane with 2 mm thick. It is the strongest and most resistant on the market and its designs transform pools into true design objects. Inspiration comes from refined, modern and aesthetically avant-garde finishes to create dream pools.







Code









ALKORPLUS Seam sealer

for the RENOLIT ALKORPLAN 2000 and 3000 ranges



DESCRIPTION

Liquid PVC ALKORPLUS for sealing joints (1 litre tins/pack of 6 tins).

	Code
Light Grey	23600
Dark Grey	52619
Caribbean Green	52620
White	52622
Transparent	52623
Light Blue	52624
Adriatic Blue	12284
Sand	52626



ALKORPLUS VOGUE Seam sealer



Code

Code

Code

Liquid PVC specifically for finishing the membrane welds of the RENOLIT AlkorPlan VOGUE. Necessary for overlap and butt welds. The color and texture are designed to match the RENOLIT AlkorPlan VOGUE membranes and its improved formulation gives it a permanent resistance to fading.

-	
Vintage	75905
Urban	75909
Summer	75910



ALKORPLUS TOUCH Seam sealer

DESCRIPTION Specifically fo



Specifically for fitting ALKORPLAN TOUCH membranes. Made using an innovative formulations that makes it more resistant to ageing and fading, thus prolonging the pool's service life and its perfect appearance by many years.

Elegance	60613
Relax	60614
Authentic	60615
Vanity	67971
Sublime	67972
Prestige	67973
Origin	74181



ALKORPLAN XTREME Seam sealer



DESCRIPTION

ALKORPLAN XTREME weld sealant (1 litre tins/pack of 6 tins).

Ice	70266
Sahara	70268
Blue Fresh	70270
Blue	70272
Silver	70273
Vulcano	70274
Onix	69391



CERAMICS

RENOLIT ALKORPLAN LINER ACCESSORIES

ALKORPLAN CERAMICS

Seam sealer



Liquid PVC ALKORPLAN CERAMICS for finished welds (900 g tins/pack of 6 tins).

Code

White 70678



ALKORPLAN Lane Marker

DESCRIPTION



Black foil band for marking the streets in public and competition swimming pools. This black membrane and now, with more protection lacquer, offers greater resistance to whitening, designed for the harsh conditions of chemical treatment that usually occur in public pools..

Code

Rail Bands (25 m x 0.25 m). Black colour

50798-150



ALKORPLAN geotextile fungicide

DESCRIPTION



Felt made up of 400 g/m² light blue heat-welded polypropylene fibres treated with metal ion anti-bacterial organic additives to act as a stable fungicide. It is used as a protective layer between the ALKORPLAN membrane and the pool surface to prevent the proliferations of bacteria, fungi and micro-organisms, as well as imitating the irregular embossed surfaces that the pool may have had before fitting the liner. Bathers also find the bottom of the pool much more pleasant when they walk on the membrane. Length: 50 m. Light blue colour.

 Width 1.50 m. For butt welding
 69179

 Width 1.65 m
 66381

 Width 2.00 m
 66382



Band for Testa installation

DESCRIPTION



Band to install the membrane RENOLIT ALKORPLAN TOUCH to testa, which is recommended to be done on swimming pool floors for a much more impeccable visual finish. Its use is indicated together with the geotextile felt (400g) in floors to avoid visible mounds appear next to the joints and welds...

Code

Butt welding band. Dark grey colour (1.5mm thickness x 15cm width x 20m length)

68828



EASYCOLOR Inlet Sheath



- + This kit of inlet sheath allows to change the color, both the embellisher and the floater.
- + This sheath could be installed without changing the skimmer mouth what is very practical to renew or upgrade pools.
- + This kit includes inlet sheath, floater, flanges and embellisher.

Compatible with skimmer items 30866, 30867, 73158, 73159, 73160, 73161, 73162 and 73163.



73166CL090



73166CL129

73166CL144





74035CL090



74035CL1144

DESCRIPTION

DESCRIPTION

Compatible with skimmer items 00251, 00252, 01463, 01464, 11304, 11305, 11311, 11313, 11314 and 11317.

	Code	Standard Pack	Standard weight in kg	in m ³
Beige - inlet sheath	74035CL090	1	1.22	0.022
Light grey - inlet sheath	74035CL129	1	1.22	0.022
Anthracite grey - inlet sheath	74035CL144	1	1.22	0.022



Skimmer Adaptor

DESCRIPTION



The skimmer adaptor replaces the need to remove the previous skimmer, as it is inserted into the previous skimmer and sealed using ABS glue or marine silicone. It is only suitable for skimmers with an internal opening of 140 mm x 201 mm

Code	Standard Pack	Standard weight in kg	Standard volume in m³
55977	1	1.3	0,02



74097 74097CL090

Main drain grille

for pool standard compliance







74097CL129

74097CL144





DESCRIPT	ION

Grille to replace the grilles on already installed main drains in private pools, to meet pool regulations. Made of PP plastic. Compatible with main drains 01467, 27837, 27839.

	Code	Standard Pack	Standard weight in kg	Standard volume in m³
Grille				
White	74097	6	3	0.033
Beige	74097CL090	6	3	0.033
Light grey	74097CL129	6	3	0.033
Anthracite grey	74097CL144	6	3	0.033



POOL SHELL ACCESSORIES SPECIAL FOR LINER POOL RENOVATION

Multiflow threaded return

inlet for liner pools













DESCRIPTION

Outer 2" thread, Ø 50mm inner. For liner pools. Comes in ABS, with gaskets and screws. Installation with bushing 15662 or 15663 is recommended (see page 148).

	Code	Standard Pack	Standard weight in kg	Standard volume in m³
White	00330	12	4.5	0.020
Beige	00330CL090	12	4.5	0.020
Light Grey	00330CL129	12	4.5	0.020
Anthracite Grey	00330CL144	12	4.5	0.020

00332



00332CL129

00332CL144



Suction nozzle for liner pools

ASTRALPOOL 🔨

DESCRIPTION

Outer 2" thread, internal Ø 50 mm. Made of white ABS. Comes with plug, gaskets and screws. Recommended for installation with wall conduit 15663.

	Code	Standard Pack	Standard weight in kg	Standard volume in m ³
Standard return inlet - White	00332	12	4.22	0.020
Beige	00332CL090	12	4.22	0.020
Light Grey	00332CL129	12	4.22	0.020
Anthracite Grey	00332CL144	12	4.22	0.020

RENOLIT

Wall inlet "R" / Vacum Point "R"



DESCRIPTION

RENOLIT's R nozzles are designed to minimize 90% of engineering work required to replace the old concrete or fibre nozzle. Only for 50 mm pipes ready to 10 ATM.

	Code	Standard Pack	Standard weight in kg	Standard volume in m³
Vacum Point "R"	81210008	-	-	-
Wall inlet "R"	81210007	-	-	-



For more pool shell elements dediecated to liner pools, see chapter pool shell equipment.



PVC profile PVC RENOLIT ALKORPLUS



PVC profile for fixing the reinforced membrane to the pool wall or under the coping stone. Easily adaptable to any shape of the pool, just by applying a little heat. Completely insensitive to humidity, corrosion and chlorine..

Code

PVC profile (2 mm thickness x 5 cm width x 2 m lenght) 90° angle PVC profile (2 mm thickness x 5x5 cm width x 2 m lenght) 81170122 81170142

RENOLIT ALKORPLA

DESCRIPTION

Particularly suitable for fixing reinforced membrane in existing pools for renovation or for pools. where the horizontal surfaces are uneven or have irregularities.

Code

PVC laminate

(1.4mm thickness x 5cm width x 2m length)

PVC laminated

58942



RENOLIT

RENOLIT

ALKORPLAN

PVC laminated 90° angle profile

DESCRIPTION

A Fixing with a 90° angle, suitable for new pools where the coping has not been fixed or for renovations where the crown can be removed and its upper surface of the pool structure is completely smooth.

Code

Laminate 90° angle profile (1.4mm thickness x 4.5x4.5cm width x 2m length) 58944FE

Laminate

DESCRIPTION

Ideal for pools with irregular shapes where the installer can design their own profiles with the angle and size required.

Code

(1.4mm thickness, 1cm width x 2m length)

56307

Bead receiver track

DESCRIPTION

50mm white PVC or aluminium profile in piece of 2 m. Suitable for both new pools and renovations, with the possibility of adapting to straight sections as well as curved sections.

PVC profile (5cm width x 2m length)

Code

Aluminium profile (5cm width x 2m length)

74762

74982









6 mm Locking bead

DESCRIPTION

Beading to lock the reinforced membrane anchorage when the hung system is used. It also has an aesthetic finishing function.

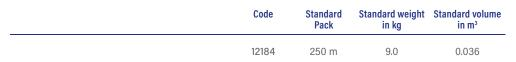
	Code	Standard Pack	Standard weight in kg	Standard volume in m³
Locking bead. White colour (6 mm width x 50m lenght)	8GAYLLOW	-	-	-



9 mm strip

DESCRIPTION

Welded to the edge of the liner, allows the liner to attach to the pool shell, by using the corresponding profile.





RENOLIT ALKORPLAN



Rivets

DESCRIPTION

Aluminium rivets.

	Code	Standard Pack	Standard weight in kg	Standard volume in m³
25 x 4.8 mm	53795	3	8.0	0.01





ALKORCLEAN waterline

degreaser and ALKORPLUS stain remover



DESCRIPTION

The ALKORCLEAN degreaser is recommended for removing grease from the waterline, while the ALKORPLUS stain remover neutralises metal ions in the water such as copper.

The ALKORPLUS stain remover is a liquid to prevent stains by preventing dirt forming on the waterline.

	Code	Standard Pack	Standard weight in kg	Standard volume in m ³
ALKORCLEAN waterline degreaser	55976	-	-	-
Alkorplus stain remover	53898	-	-	-



RENOLIT ALKORPLUS

Structure Disinfectant



DESCRIPTION

An effective product for cleaning and disinfecting the structure prior to installing the lining, preventing the proliferation of microorganisms between the ground and the liner and, therefore, the appearance of irreversible stains. Transparent.

	Code	Standard Pack	Standard weight in kg	Standard volume in m³
Pool Shell Disinfectant. 1L Transparent	53890	6	-	-



RENOLIT ALKORPLUS THF Solvent





THF (Tetrahydrofuran) is a solvent normally used to reduce the viscosity of liquid PVC or sealing lacquer. These products leave the factory with the correct viscosity, but since they are manufactured using volatile solvents, over time their viscosity increases. To reduce it, a small quantity if THF is added in the polyethylene bottle that the sealant contains. It can also be used as a PVC accessory cleaner (tubes, piping, etc.), before the application of the specific PVC glue.

	Code	Standard Pack	Standard weight in kg	Standard volume in m³
THF solvent. 1L Transparent	64312	6	-	-



RENOLIT ALKORPLUS MEC Solvent

DESCRIPTION



MEC (Methyl ethyl ketone or Butanone) is a solvent used commonly to reduce the viscosity of sealants manufactured with the same MEK solvent. These products leave the factory with the correct viscosity, but as they are manufactured based on volatile solvents, their viscosity increases over time. To reduce it, add a small amount of MEK to the polyethylene bottle containing the sealant. This product is suitable for 81022 (XTREME), 81023 (TOUCH) and 81024 sealants.

	Code	Standard Pack	Standard weight in kg	Standard volume in m³
MEC solvent. 1L Transparent	74450	6	-	-





RENOLIT ALKORGLUE

Neoprene-based contact glue



DESCRIPTION

The RENOLIT ALKORGLUE 81045 glue is a neoprene based contact adhesive. It is toluene-free and environmentally friendly. It will form a prefect bond between ALKORPLAN pool liner membrane, and geotextile 81006 to metal, wood, rigid PVC, concrete and other surfaces. It is not suitable for use in contact with expanded polyestyrene.

	Code	Standard Pack	
5 L Yellowish colour	70679	1	
20 L Yellowish colour	74981	1	



RENOLIT ALKORGLUE Zero solvents

DESCRIPTION



Multipurpose glue free of organic solvents suitable for not damaging sensitive materials like geotextile fleece or polystyrene. Thanks to being in an aqueous suspension, it can be used as a wet, semi-wet or contact glue. It is non-flammable.

	Code	Standard Pack	
20 L Beige colour	74465	1	



RENOLIT ALKORGLUE

Nitrile Rubber based thermo-adhesive



DESCRIPTION

RENOLIT ALKORGLUE is a toluene-free, Nitrile Rubber based glue. The volatile solvent make is quick-drying and it has high resistance to water, ageing and plasticisers. These factors make it especially suitable for mounting the membrane on cement and mortar, and on stairs and corners even when damp. It has the added advantage of being reactivated by a hot-air welder, for those occasions when the membrane has been left open for long periods.

	Code	Standard Pack	
Quick-drying glue. 20 L Beige colour	53891	1	





Joint Sealant Application Bottle



	Code	Standard Pack	
Dosing cap	53893	1	
Joint sealant application bottle	53892	1	



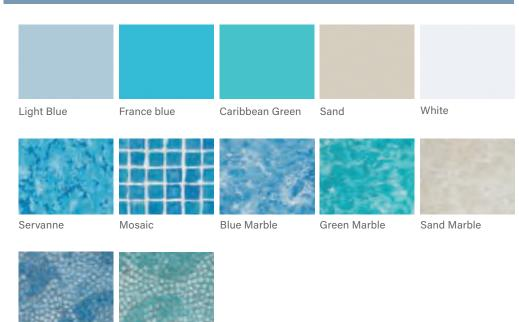
CLASSIFICATION OF LINERS DEPENDING ON THE POOL

Pool liners 75/100°

	Standard pool liners 75/100°	Non-Standard pool liners 75/100°
Solid colour models	Code	Code
Light blue	09278	O 05810
France blue	09277	O 05809
Caribbean green	O 09281	O 05813
White	O 09279	05811
Sand	() 16131	() 16137
Printed colour models	Code	Code
Servanne	26668	26686
Mosaic	09280	O 05812
Blue marble	16132	() 16138
Green marble	16132V	16138V
Sand marble	16132A	16138A
Byzantium blue	26669	26678
Byzantium green	26670	26679

Consult us for pools of different designs and shapes

COLOURS





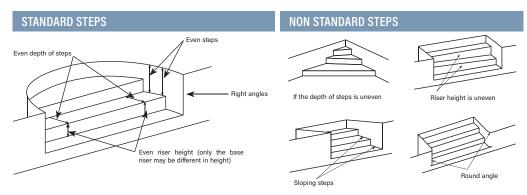
Byzantium green

STANDA	RD POOLS				NON STAND	ARD POOLS			
	Rectangular	Round	0val	Ovoid shaped	Kidney	Lazy	Polygonal	Parallelogram	Trapezium
		\bigcirc							
					~				
		\bigcirc							



LINERS FOR STAIRS

- Below we provide you with the details of the shapes and models you can choose from plain or printed liners to ensure you select the correct liner for your pool steps.
- Steps that are fitted along the breadth of the basin are invoiced in accordance with the standard model STRAIGHT as long as the width does not exceed 4 meters.
- Attention: the size of the basin should not include the depth of the steps.



For steps that do not fit the Standard models shown here, request quote.

IN LINERS FOR STAIRS	S			
St	eps	Plain Liner	Plain Liner + Bands	Diagram
Shape	Widths	Code	Code	
01 111	0 to 2 meters	05789	05789B	ωĿ
Straight	3 to 4 meters	05791	05791B	.111.
	0 to 2 meters	16163	16163B	<u>.</u>
Roman	2 to 3 meters	25868	25868B	(11)
	3 to 4 meters	05800	05800B	J.
Dialet en els	0 to 2 meters	05803	05803B	77
Right angle	2 to 3 meters	05804	05804B	Į.
1/ 0'	0 to 2 meters	16167	16167B	图
1/4 Circle	2 to 3 meters	089443	089443B	[

St	eps	Printed Liner	Printed Liner + Bands	Diagram
Shape	Widths	Code	Code	
	0 to 2 meters	05794	05794B	[.
Straight	2 to 3 meters	05795	05795B	UII.
	3 to 4 meters	05796	05796B	×11.
	0 to 2 meters	16169	16169B	~는
Roman	2 to 3 meters	05801	05801B	(
	3 to 4 meters	05802	05802B	"L.
Right angle	0 to 2 meters	05806	05806B	777;
nigiit aligie	2 to 3 meters	05807	05807B	Ĺ.
	0 to 2 meters	16173	16173B	辺
1/4 Circle	2 to 3 meters	089446	089446B	



CONDITIONS FOR ACCEPTING AN ORDER

Note: The colours shown in the catalogue are approximate

Order:

All orders or enquiries for modifying orders must be made in writing.

For avoiding any delay, the client, at his own risk, must forward the supplier all the necessary liner measurements for executing the work. In case the information supplied by the client is insufficient, he will have to supply the missing information ahead of the manufacturing time.

Implicit data:

If the following information is not supplied in writing with the order, we shall consider the below mentioned data for the liner manufacture:

- * Vertical radii of 15 cm.
- * Horizontal radii of a maximum of 5 cm (in the pool shell only). Hung-type fastening system.
- * The horizontal measurements taken from the pool shell.
- * The depth measurements taken from the lower part of the pool's coping stone to the base of the wall.
- * The diagonal measurements taken of the right angles, not of the radii.

To avoid certain misunderstandings, we suggest you take the following precautions:

For holding the liner:

* Specify the type (hung, overlap or V-fasteners); we anticipate that an additional 15 cm of material will be required for the walls if the overlap fastening system is used.

For steps:

- * Check whether the angles between the step tread and rise (flat and vertical step surfaces) are truly rectilinear.
- * Installation of a discharge nozzle in the middle of the first step is highly recommended for holding the liner in place.
- * At least 30 cm of water should be left in the pool for maintaining the first step.
- * Avoid designing staircases having more than 5 steps.
- * To confirm dimensions, give the lengths of each step.
- * Check the verticality of pool walls. In case of deficient plumbness, enquire about the order viability.
- * Compound inclination safety ledges should be avoided on the liner.

Taking measurements:

Provide the total lengths and widths.

- * All heights of the pool shell.
- * Width of the safety step on each side.
- * Specify the peripheral size of each side.
- * Provide the measurements of each corner and slope.
- * All dimensions should be provided with horizontal and/or vertical measurements.

If angles are not straight:

- * Measure all of the diagonals from a single point.
- * The diagonals of the right angles are only required for irregular shaped pools without right angles.

Calculation of arcs of circles:

- * The arcs of circles are calculated by their radius.
- * If the radius has not been calculated, a template must be used or the triangulation must be calculated to specify it.
- * Ellipses are calculated using templates (or a grid plan made at intervals of approximately 1 m).

Sectional views:

* Three views are recommended: a top view, a front view and a side view.

Templates:

- * Make templates for the sky and water sides (or one view).
- * Templates are made for the pool's shell or cover.

Shuttering:

- * Specify the measurements of the shuttering as shown in the diagram.
- * Check that the inside vertical angles of the shutterings are straight.
- * Check that vertical pool shell angles shuttering are in a straight line.
- * Check that the horizontal angle of the wall and shuttering are in a straight line.









31 x 31 cm / 13.15" x 13.15"

Niebla azul Niebla fuerte Niebla piscina Niebla menta Blanco

NIAZ50Y NIEBLA NIFU50Y NIEBLA NIPI50Y NIEBLA NIME50Y NIEBLA BNCO50Y LISO 050350Y NIEBLA

Code



NIEBLA AZUL



NIEBLA FUERTE



NIEBLA PISCINA






NIEBLA MENTA



BLANCO





Does not invade the joints

Resistance

Flexibility

Excellent Grip

Durability

Easy intallation

ASTRALPOOL A







Code

31 x 31 cm / 13.15" x 13.15"

GLASS TILING FOR POOLS

Niebla Tikal NIVT50Y NIEBLA Niebla Koh Pai NIKO50Y NIEBLA Niebla Bacan NIBA50Y NIEBLA NIJA50Y NIEBLA Niebla Java G326 G32650Y NIEBLA GLOSSY G340 G34050Y NIEBLA GLOSSY G34150Y NIEBLA GLOSSY G341 G342 G34250Y NIEBLA GLOSSY Niebla Tikal Silk NIVT50AY NIEBLA ANTIDESLIZANTE Niebla Koh Pai Silk NIKO50AY NIEBLA ANTIDESLIZANTE Niebla Bacan Silk NIBA50AY NIEBLA ANTIDESLIZANTE Niebla Java Silk NIJA50AY NIEBLA ANTIDESLIZANTE Chukum Silk CHUK50AY NIEBLA ANTIDESLIZANTE BATU50AY NIEBLA ANTIDESLIZANTE Batur Silk



Niebla Tikal



G326



Niebla Tikal Silk



Niebla Koh Pai



G340



Niebla Koh Pai Silk



Niebla Bacan



G341



Niebla Bacan Silk



Niebla Java



G342



Niebla Java Silk



Chukum Silk



Batur Silk

Pearl

Pearl model 1

Pearl model 2

Pearl model 3

Pearl model 4

Pearl model 5

Code

54160

57371

62312

67497

67498



Мо



od.	1	-	54	41(6()		
		ì	i	Ģ				
i	Ħ	ì	Ė		1			
	B	Ī	Н	Н		I		
	Ē	Ē	ij	H	i	ä	Ē	
	6	Ē	Βi	ы	ü	iii	-	

Mod. 2 - 57371



Mod. 3 - 62312



Mod. 4 - 67497



Mod. 5 - 67498



Blue mix



Code

54357

61291

54417

54372



Mod. 1 - 54357



Mod. 2 - 61291




Mod. 3 - 54417



Mod. 4 - 54372









Lagoon effect



Code



Mod. 1 - 54314

Lagoon effect model 1	54314
Lagoon effect model 2	54313
Lagoon effect model 3	54312
Lagoon effect model 4	63141



Mod. 2 - 54313



Mod. 3 - 54312



Mod. 4 - 63141



Beach effect









Mod. 4 - 64359 (Matt - C3)





Stone effect



Code



Mod. 1 - 54398



Mod. 2 - 54328



Mod. 3 - 54344



Mod. 4 - 54231 (Matt - C3)

Stone effect model 1 54398 Stone effect model 2 54328 Stone effect model 3 54344 Stone effect model 4 54231



White

White model 1

White model 2



Code

60020

54369




Mod. 1 - 60020



Mod. 2 - 54369



Mod. 3 - 54256 (Matt - C3)





Anti-slip

ASTRALPOOL 🔨

Code

54282

54278

54279



Mod. 1 - 54282 (Matt - C3)



Mod. 2 - 54278 (Matt - C3)



Mod. 3 - 54279 (Matt - C3)

Anti-slip model 1 Anti-slip model 2 Anti-slip model 3



Mod. 1 - 54403



Mod. 2 - 54399



Mod. 3 - 54400



Mod. 4 - 54365



Mod. 5 - 54364




Mod. 6 - 54363

Blue

ASTRALPOOL 🔨

Code

Blue model 1	54403
Blue model 2	54399
Blue model 3	54400
Blue model 4	54365
Blue model 5	54364
Blue model 6	54363



GLASS TILING FOR POOLS

Premium Pearl Finish Mix




Code

33.4 x 33.4 cm / 13.15" x 13.15"

Tokyo Montreal Paris Milan

Sydney Boston Durban TOKY25Y MONT25Y PARI25Y MILA25Y SYDN25Y BOST25Y DURB25Y






TOKYO


anguraseashin

COMMITTED A TOTAL MATERIAL SECTION OF THE SECTION O


PARIS



MILAN



SYDNEY



BOSTON



DURBAN

Code

BALT25Y

ADRI25Y

ASTRALPOOL 🔨


Premium Pearl Finish Mix

33.4 x 33.4 cm / 13.15" x 13.15"


Baltic Adriatic Artic **Pacific** Indico Bali

Bahamas Murano Bahia Martinique


ARTI25Y PACI25Y INDI25Y BALI25Y BAHA25Y MURA25Y BAHI25Y MART25Y




BALTIC










ARTIC















MURANO





Sixties

Sixties



Code



WHITE



GREY



TURQUOISE



BLUE

32 x 29 cm / 12,60" x 11,42" White

White Grey Turquoise Blue WHIT60Y GREY60Y TURQ60Y BLUE60Y






Customized projects



We create drawings and designs in the shapes and colours of your choice. The limits are in your imagination!





Luminescent

ASTRALPOOL 🔨


Our luminescent mosaic is ideal for signage. It shines in the dark!

Code

33,4 x 33,4 cm / 13,15" x 13,15"

Blue Green

LU0125Y2 LU0225Y2



GREEN





+ PLAIN / FOG / TOGAMA MIX / MATT - NON-SLIP / PEARL / LUMINESCENT/DRAWINGS*

PACKING LIST						
Packaging list	Dimensions/Plate	m² / Box	Kg / Box	Box / Pallet	m² / Pallet	Kg / Pallet
2.5 x 2.5 cm	33.4 x 33.4 cm	2	18	72	144	1306
5 x 5 cm	30.7 x 30.7 cm	2	22	54	108	1198
Sixties	32.5 x 29.4 cm	1	11	54	54	604

Standard	Description of standard	Plain	Fog	Non-slip matt	Pearl
UNE-EN 10545-3:1997	Water absorption	< 0,10%	< 0,10%		< 0,10%
UNE-EN 10545-12:1997	Scratch resistance	Resistant	Resistant	Resistant	Resistant
UNE-EN 10545-13:1997	Chemical resistance	UA/ULA/UHA	UA/ULA/UHA	UA/ULA/UHA	UA/ULA/UHA
UNE-EN 10545-14:1998	Stain resistance	Class 5	Class 5		Class 5
JNE 67-101:1985+1M:92	Mohs scale resistance to surface scratching	4	4	7	5
UNE-ENV 12633:2003 ANNEX A	Resistance to slipping (Pendulum)			Class 3	
DIN 51130:2010 Section 5	Critical angle of displacement (ramp)			R11	
DIN 51097:1992	Critical slip angle in wet areas where people walk barefoot			Class C	
ISO/DIS 10545-17:1998 ANNEX A	Dynamic friction coefficient (Tortus)			Excellent	

Recycled product - Sustainable product

ENVIRONMENTAL PRODUCT SELF-DECLARATION PURSUANT TO UNE-EN ISO 14021	
1 m² of glass mosaic tiling (including mesh)	
Total solid content (kg/m²)	9.97
Content of solid virgin matter	1.25
Minimum content of after-consumption recycled material (kg/m²)	8.72
MINIMUM CONTENT OF RECYCLED MATERIAL (%) [X = A / A.P.100]	87.4

Finishes - Polyurethane knit



^{*} The borders and patterns are on paper. (Once applied to the mosaic tiling the paper must be removed).





Hydronet



DESCRIPTION

Is a cementitious, single component mortar that protects and waterproofs all types of brick, concrete and mortar joints from water and humidity. Formulated with hydraulic cements and modified with polymers. Resistant to freeze-thaw cycles and to contact with chlorinated water. Membrane suitable for contact with drinking water.

Sealing product suitable for pools made with Mosaic or ceramic and liner.

	Code	Standard Pack	Standard weight in kg	Standard volume in m³
Hidronet	65059	-	-	-

TECHNICAL SPECIFICATIONS							
Code	Description	Contents (kg/pack)	Color	Density (g/cm³)			
65059	Hidronet	25	Grey	1.3			







SB-Pool Sealer



DESCRIPTION

Chemical product specially formulated to seal leaks or leaks from swimming pools, spas, hot tubs, wells, cisterns, pipes, etc.

	Code	Standard Pack	Standard weight in kg	Standard volume in m³
SB-Pool Sealer	74725	-	-	-









DESCRIPTION

Two-component adhesive, structural, flexible and fast that bonds most materials. Bonds, repairs and seals under all conditions, even underwater. Really easy to use.

	Code	Standard Pack	Standard weight in kg	Standard volume in m³
SB-Pool Super40	72876	12	0.101	0.0120





SB-Pool Superplast Light



DESCRIPTION

Adhesive putty of high mechanical properties, filled inside of an innovative flexible mono-use packaging system for several components. Bonds, repairs and seals under all conditions, even underwater. Really easy to use.

	Code	Standard Pack	Standard weight in kg	Standard volume in m³
SB-Pool Superplast Light	72877	10	0.027	0.0002



ASTRALPOOL 🖍

492				ACE	

492 Deckwell

493 AUTOMATIC COVERS

493 General information

495 Comparative Table

499 Above-ground models

500 Submerged models

504 AUTOMATIC COVERS ACCESSORIES

NAC 1

505 Wireless remote control with key

507 Slates

510 Step slats

513 Security system

515 Submerged models - Dry mounted grating accessories

519 Submerged models -Submerged gratings accessories

523 THERMAL COVERS & ROLLERS

523 Comparative Table

524 Bubble thermal covers

525 Premium thermal covers for summer

528 Foam covers

529 Rollers

533 WINTERING COVERS

533 Comparative Table

534 PVC Covers

536 BAR COVERS

536 Bar covers range

537 POOL COVERS ACCESSORIES

537 Pool covers accessories

Mobile terrace model



Deckwell



DECKWELL is an ingenious solution that combines pleasure, aesthetics and safety, available in 4 ready to install kits for pools sized : 3.15 x 3.15 m / 6 x 3 m / 8 x 4 m / 7 x 3.50 m

DECKWELL makes it possible to double the usable area of the outdoor space and to choose as you desire the use of your garden.

- Safety: DeckWell is used as a cover, for the safety and protection of the pool. Compliant with the NF P90-308 standard, the DeckWell platform, once closed, makes the pool completely inaccessible.
- Protection: As the entire surface of the pool is covered, DeckWell is also a perfect barrier against external
- Design: DeckWell brings a contemporary touch to the outdoor environment. Available in 3 colours: honey, grey and sand, DeckWell fits in perfectly with all styles and matches the pavement surrounding the pool.
- . Optimisation of the outdoor area: Once covered, the surface of the pool remains a space full of life. Winter or summer, the m² of the pool are always available according to your desires!
- An easy and rapid installation: The clip-on mounting system of the Deck is very easy and agile. Thanks to that system, the installation can be done rapidly: 2 hours for 2 people to install the entire deck and one day to install a complete DeckWell.
- A very easy to assemble deck: The surface of the deck is made up of a 25 mm thick synthetic deck (grating). Each board is pre-cut to size according to the Deckwell model chosen. The assembly of the boards, in one piece over the entire width, and the original and exclusive clip-on process allow a simple installation without the need to drill holes, fixing screws, or any other type of adjustment.







Grey version CLGC



Sand version

3 deck colors available. Add the 2 letters for the chosen color at the end of the code. For example, DECKWELL deck in sand for a kit of 6 x 3 m: Code 066123CLS

DECKWELL KITS CODES

	Code	Standard Pack	Standard weight in kg	Standard volume in m³
3.15 x 3.15 m	066124	_	220 + 250*	_
6 x 3 m	066123	-	400 + 410*	-
7 x 3.5 m	066122	-	460 + 570*	-
8 x 4 m	066121	-	560 + 700*	-

^{*} Structure weight + lining weight





Powder-coated aluminum



Discrete quide rails

TECHNICAL FEATURES				
4 sizes of pools	8 x 4 m	7 x 3.5 m	6 x 3 m	3.15 x 3.15 m
Number of modules	4	4	4	2
Length	8.56 m	7.40 m	6.38 m	3.62 m
Int. width	4.73 m	4.26 m	3.64 m	3.62 m





General information

The AstralPool automatic cover

AstralPool is continually incorporating the latest innovations to its products in matters of safety. As such the automatic pool covers have been developed to meet the demands of the French standard NF P90 308, which guarantees maximum user safety.

The AstralPool automatic covers cover the whole pool and are easily rolled up or spread thanks to their built-in motorized roller. The turning of a key is all that is needed to get it working.

Manufactured in rigid slats available in various colours, the design and composition produce a floating cover that fits over the entire pool and makes for very effective heat insulation. We have seven models to cover the equipment needs of new and existing pools: the submerged Roussillon models, the above-ground Carlit models and the above-ground model with a bench, Capcir.

Roussillon submerged automatic models allow for seamless integration with the pool. The roller mechanism is located in a separate sunken compartment sectioned off from the pool by a brick or PVC panel.

The above-ground models (Carlit) are ideal for already existing pools as the winding shaft is fastened in place to the pool decking.

The above-ground models with protective casing (Narbonne) are the basic above-ground models which can be complemented with a bench that covers the mechanical installation, giving it a high-quality finish. For installation in existing swimming pools.

Main advantages

- Increased safety in the swimming pool to protect people and pets from falling accidentally into it. The floating slats cover the entire water surface.*
- Very convenient to use, the swimming pool is covered and uncovered in silence by simply turning a key.
- Represents considerable savings:
 - It acts as a thermal barrier preventing heat losses and extending the pool use season.
 - It is a basic complement for pool heating.
 - It prevents evaporation, therefore it saves water.
 - It reduces algae formation, which results in an important saving in chemical products.
- In indoor pools no condensation is produced in the enclosed hall, thus avoiding deterioration of building materials.
- Lower maintenance costs: reduction of suspended particles.
- The automatic cover enables greater customisation of the swimming pool, increasing its value.

AstralPool service

- The wide AstralPool commercial network offers immediate service.
- We offer our clients pre- and post-sales technical assessment.
- The manufacturing technical sheet will be used to make a cover which is perfectly adapted to your needs.
- All AstralPool covers undergo strict quality control based on the most demanding regulations.
- Assembly and Civil Engineering Manuals are available to allow building the swimming pool with the ideal requirements for subsequent installation of the submerged cover.
- (*) Our automatic covers comply with the requirements of the French standard NF P90-308 which demands the use of standardized safety mechanisms to prevent the risk of drowning by accidental falls into the pool.



AUTOMATIC COVERS

General information

Advice for use and winterizing

We recommend to follow these basic indications to obtain the optimum performance from the automatic cover:

- Before operating the cover you must ensure that nobody is in the swimming pool and that there are no objects that could become obstacles to its normal operation.
- Maintaining the correct water level is also important, as a level which is too high or too low can cause blockages at the tie beam, partition or the steps.
- During the retrieving and expanding operations the cover should not be blocked, as this action could be dangerous as well as harmful to the operating mechanism.
- If an automatic pool floor cleaner is used make sure that when the cover is extended neither the hose nor the power supply cable is caught up.
- Regular cleaning of the cover with a pressure cleaning device or with a PVC descaling liquid is recommended. This will also prevent leaves from settling on the cover which could otherwise stain the slats.
- In the case of a hail storm we recommend that you retrieve the cover.
- In the Roussillon submerged model we recommend that you always keep the motor housing dry to prevent the geared motor from getting wet.

For good winterization, and in order to find the pool in the best conditions in the spring, we recommend to follow the following indications:

- Leave the cover extended over the water surface.
- Keep the water level constant. An excess should be drained through the main drain or the skimmer box.
- It is advisable to clean the trapdoor and the motor housing with a high pressure cleaner before the pool is winterized.
- Place a number of anti-freeze floats in the trapdoor casing, behind the cover. The skimmers should also be protected in the same way.
- We recommend the installation of a plastic type cover to prevent leaves and other substances from obstructing the trapdoor, which should be cleaned regularly.
- In the case of freezing, avoid forcing or pressing down hard on the slats as they could be damaged.
- \bullet If the motor is in risk of flooding it is advisable to cut off the power supply and remove the motor.

Automatic cover price calculation

How to calculate the price of an above-ground cover	How to calculate the price of a submerged cover
The basic elements to calculate the above-ground cover are:	The basic elements to calculate the submerged cover are
1. Mechanical kit	1. Mechanical kit
2. Slats	2. Embedding kit
3. Ladder	3. Tie beam and brackets
4. Safety system	4. Kink-proof bracket (when necessary)
5. Postage and packaging	5. Partition and brackets
	6. Slats
	7. Ladder
	8. Safety system
	9. Postage and packaging

Automatic covers: Above-ground models

AUTOMATIC COVERS

Comparative Table

MODELS COMPARISON

	Above-ground				In-ground			
					Dry de	ecking	In-ground	d decking
	Sveltea	Octeo	Bellasun	Zen'it	Roussillon Motor in dry pit	Roussillon Motor in the shaft	Roussillon Motor in dry pit	Roussillon Motor in the shaft
						3		
Maximum dimensions (m)	5 x 10	7.5 x 15	6 x 12	5 x 9 or 6 x 8	11 x 17	8 x 12	11 x 17	8 x 12
Power	Supply	Supply	Solar	Supply or Solar	Supply	Supply	Supply	Supply
Warranty (motor and distribution board)	3 years	5 years	5 years*	5 years	5 years	4 years	5 years	4 years
Safety (NFP 90-308 compliant)	/ ///	///	///	////	////	///	///	***
Energy savings	/ / / /	///	////	///	///	///	///	***
User-friendly	///	////	///	////	////	///	///	444
Stylish	/ //	///	444	444	////	////	///	***
Installation in existing pool	///	////	///	////	√ √	44	4 4	√ √
Installation in new-build pool	444	///	///	///	////	///	///	111
PVC slats can be fitted	444	////	///	///	////	////	///	111
Polycarbonate slats can be fitted				///	////	///	///	111

^{*} Only motor

ASTRALPOOL ∧

Above-ground models















DESCRIPTION

- 4 color combinations to choose from.
- A new model designed in collaboration with a designer: modern shape and outline.
- Optional Solar LED Lighting available with a white or grey stand 072202B/072202G
- · Cast aluminum structure.
- Easy to assemble and disassemble.
- Motor: Tubular.
- Pool (interior dim.): 7.5 x 17 m
- Motorized roller
- With limit switch.
- With salt chlorinator contact.
- · Standard cover.
- 4 stand colors available.









White / White RR

White / Anthracite Grey BG

Anthracite Grey / White GR

Anthracite Grey / Anthracite Grey GG

Stand + shaft + motor with limit switch + unit with contact for salt chlorinator + key switch on stand + cover

4 stand colors available. Add the 2 letters for the chosen color at the end of the code.

For example, OCTÉO stand in Anthracite Grey / White for an interior pool width of 7.5 m and length of 16 m: Code 072020GB

MAX. POOL IN	NTERIOR WIDTH								
Max. POOL	3.03 m*	4.03 m*	5.03 m*	6.03 m*	7.03 m	7.53 m			
INT. length Code	Code	Code	Code	Code	Code				
3									
4					072017	072019			
5			072011						
6		072005							
7	072005	072003							
8	072003								
9					072015	072017			
10							072012	072012	072013
11		072008							
12		072000	072013						
13		072006							
14			072006						
15	072006		072014			072020			
16		072010	072014		072018	072020			
17		072010		072016					

*Also disponible in 3,53m; 4,53m; 5,53m; 6,53m pool interior width.



Tool-free quick-connect terminal blocks



Disengageable motor to secure the pool manually



COVER CONNECT APP IN **OPTION** with Bluetooth receiver integrated in the OCTÉO stand



Solar LED IN OPTION

Power cable according to the distance (D) between the motor and the
electrical panel

D < 15 m	15 m < D < 25 m	25 m < D < 50 m
	·	

Chlorinator cable

2 x 4 mm² 2 x 6 mm² 2 x 10 mm² 3 x 1,5 mm²

Related products

For users who prefer not to use a smartphone to operate the cover, the combination of the wall control unit or the remote control is a complementary solution:

- Wireless wall-mounted remote control unit + app 070562
- Keyring remote control not compliant with the NP P90-308 standard 907672

Pool lenght	Ø of coil in mm (shaft + slats)
4 m	370
5 m	400
6 m	430
7 m	460
8 m	480
9 m	510
10 m	530
11 m	550
12 m	580
13 m	600
14 m	620
15 m	640
16 m	650
17 m	670

Above-ground models



Sveltea model



DESCRIPTION

- 4 trendy colours.
- Contemporary design with a streamlined finish.
- Disengageable tubular motor.
- Reduced footprint.
- Easy to assemble and dissassemble.
- Motor: Tubular.
- Pool (interior dim.): 5 x 10 m
- Motorized roller
- With limit switch.
- Salt chlorinator contact in option.
- Cover Connect in option.
- 4 stand colors available.





White / Anthracite

Grey

BGA



White /

Light Grey

BGC



White / Turquoise Blue

BBT

ВВ Stand + shaft + motor with limit switch + key switch on stand + in Option : unit with contact for salt chlorinator & Cover connect.

White / White

4 stand colors available. Add the 2 or 3 letters for the chosen color at the end of the code. For example, SVELTÉA stand in White for an interior pool width of 3.03 m : Code 072001BB

MAX. POOL IN	TERIOR WIDTH			
May DOOL	3.03 m	4.03 m	5.03 m	
Max. POOL INT. length	Code	Code	Code	
3 4 5 6 7 8 9	072001	072001	072002	
11			-	
12		-	-	



Aluminium shaft integrated in the stand for an aesthetic finish and to protect the motor from the bad weather conditions.



Disengageable motor to secure the pool manually.



Bearing system for better performance.

Power cable according to the distance (D) between the motor and the electrical panel		Chlorinator cable	Pool lenght	Ø of coil in mm (shaft +	
D < 15 m	15 m < D < 25 m	25 m < D < 50 m	3 x 1,5 mm ²		blades)
2 x 4 mm ²	2 x 6 mm²	2 x 10 mm ²	3 x 15 mm ²	4 m	350
2 X 1 111111	2 % 0 111111	Z X IO IIIII	0 X 1/0 11111	5 m	380
Related products				6 m	410
Salt chlorinator contac	ct : allows the cover to be	e combined with a comp	patible chlorinator to reduce chlorine production when	7 m	440
the pool is open 9076		,	γ	8 m	470
Remote control solution	nns '			9 m	490
- Kit Cover connect Ap				10 m	520
'	ed remote control unit +	Kit Cover connect App	Sveltéa 070572	11 m	540
			I + Kit Cover connect App Sveltéa 070573	12 m	560

- Keyring remote control not compliant with the NP P90-308 standard + Kit Cover connect App Sveltéa 070573

AUTOMATIC COVERS

Above-ground models





















DESCRIPTION

- Latest generation of stand's streamlined finish. Aesthetic integration into the pool area with its "Full Black"
- Ideal for existing pools: easy installation, no electrical connection required.
- Charged battery autonomy: 20 opening/closing.
- Charge regulator to protect the battery from deep discharges.
- Disengageable motor.
- Motor: Tubular.
- Pool (interior dim.): 6.03 x 12 m
- · Solar motorized roller
- With limit switch.
- Shaft in anodised aluminium of Ø 146 mm or Ø 196 mm.
- Stands made of rilsanised aluminium for optimum corrosion resistance.








Stand + shaft + motor with limit switch + battery + photovoltaic panel + key switch on stand.

MAX. POOL	INTERIOR WIDTH						
Max. POOL	3.03 m	3.53 m	4.03 m	4.53 m	5.03 m	5.53 m	6.03 m
INT. length Code	Code	Code	Code	Code	Code	Code	
3							
4				073002BG	073002BG		073005BG
6	073000BG	073000BG	073000BG			073005BG	
7		0/3000BG		07000000	073003BG		073006BG
8							
9			-				
10						073004BG	
11				073003BG			
12			073001BG				
13		073001BG			073004BG	-	-
14					-	-	-
15	073001BG			-	-	-	-
16			-	-	-	-	-
17		-	-	-	-	-	-



Above-ground models

Zen'It bench



ASTRALPOOL A



The new AstralPool ZEN'IT bench fits any above-ground automatic covers.

Original 3 in 1: to cover the roller and the stander, to store equipment, to add value to the pool. Bench manufactured with quality materials in powder-coated aluminium, Stainless steel and exotic wood.

Easy-to-mount, in kit. No handling equipment necessary.

Length of 1 module: 1.2 m

Different finishes available

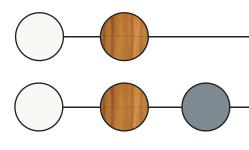
Max. Length of the cover: 9 m with special roller stander.

Sold with or without above-ground roller - contact us for more info.

- Trendy design
- · Supplied in kits, easy-to-mount
- Multi-purpose



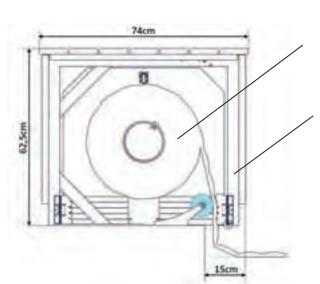
Access to the skimmers and mechanical parts





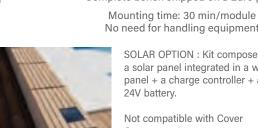
With storage area





Space saving stander, reducing the footprint of the roller

Guiding system: reduced footprint over the pool





Complete bench shipped on a Euro pallet

No need for handling equipment

SOLAR OPTION: Kit composed of a solar panel integrated in a wood panel + a charge controller + a

Not compatible with Cover Connect

Code 062016

Submerged models

Roussillon submerged model:

dry well motor











Solution valid for a mechanical installation up to a maximum depth of 55 cm of the water level. For greater depths, please enquire.

DESCRIPTION

The Roussillon automatic cover is the submerged model which incorporates the motor in a separate sunken compartment and both the winding shaft as well as the cover are housed inside the pool at one end. The Roussillon model can cover an indoor pool up to 11 x 20 m.

The submerged pit containing the roller shaft from the main pool should be separated from the main pool by a small concrete partition at the time of construction or with a PVC partition later on.

The basic elements for assembling the cover are the slats, the step slats, the mechanical kit, the embedding kit, the aluminium tie beam and the pit cover.

MECHANICAL KIT

Includes the following elements:

- Extruded aluminium or stainless steel shaft.
- Motor stand.
- · Watertight gaskets on bushing side.
- Watertight gaskets on bearing stand side.
- 24V reducer motor with stainless steel stand.
- 220/24V standard switchboard.
- On-off key switch with key. Should be installed in full view of the pool. Works by continuousturning of the key.



Extruded aluminium shaft



On-off key switch

Embedding kit for a standard installation 55 cm above the water level. Should the shaft have to be installed at a greater height, please consult us.

ROUSSILLON	WITH MOTOR IN D	RY PIT											
0 < Axis depth			Maxi WIDTH	l inside pool									
below water level ≤ 0.55 m	3,03 M	3,53	4,03	4,53	5,03	5,53	6,03						
MAXI Length inside pool (total with the pit)	Code FIF	Code FIF	Code FIF	Code FIF	Code FIF	Code FIF	Code FIF						
5 6		060467ET 060465ET 060465ET	060467										
7 8			060465ET										
9 10			060465ET	060465ET	060465ET	060465ET	060465ET	060465ET				060468ET	060468ET
11 12	060465ET											071602	060468E1
13 14				071602									
15 16 17		071601											
17 18 19		071601			061011ET	070442	070442						

061011ET

COVERS

AUTOMATIC COVERS

Submerged models

Roussillon submerged model:

dry well motor





310 mm wall conduit



Bearing bracket for recessed assemblies





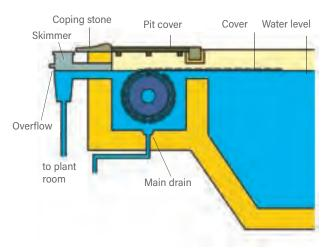


EMBEDDING KIT

Includes the following elements:

- Bushing.
- Bearing support bracket for embedding.
- Watertight gaskets for bushing.

	Code	Standard Pack	Standard weight in kg	Standard volume in m³
Embedding kit				
With 110 mm wall conduit	33075	-	-	-
With 210 mm wall conduit	31143	-	-	-
With 310 mm wall conduit	33074	-	-	-



O < Axis depth	Maxi WIDTH inside pool							
below water evel ≤ 0.55 m	6,53	7,03	8,03	9,03	10,03	11,03		
MAXI Length inside pool (total with the pit)	Code FIF	Code FIF	Code FIF	Code FIF	Code FIF	Code FIF		
4						070440		
5	060466ET 060466ET		060470ET					
6			00002.					
7		060466ET						
8								
9				070440				
10			070444					
11			070111	070440				
12								
13								
14		070443				060570		
15	070443					000070		
16								
17			070441		060570			
18					060570	X		
19	070441	070441		060570		X		
20	070441			000370		Χ		



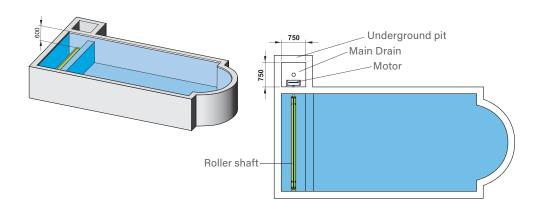
Submerged models

Roussillon submerged model:

dry well motor



ROUSSILLON MODEL ASSEMBLY DRAWING



Watertight bushing



For further information see the AstralPool product database in the PRODUCTS section at www.astralpool.com.

Submerged models



Roussillon submerged model:

motor in the shaft

DESCRIPTION

The motor is integrated inside the winding shaft and can be installed in already-built pools up to 8 metres

It can cover an indoor pool up to 8 x 12 m.

As in the Roussillon model the submerged part containing the roller shaft should be separated by a small concrete partition at the time of construction or later with a PVC partition. The slat colours available for both models are white, beige and opaque blue.

The Conflent mechanism may be fitted:

- Below the coping stone.
- · Against the wall.

	Code	Standard Pack	Standard weight in kg	Standard volume in m³
Max. pool dimensions Motor (shaft with limit switch)				
Pool 4 x 12 m	33070	-	-	-
Pool 5 x 12 m	33072	-	-	-
Pool 6 x 12 m	33073	-	-	-
Pool 7 x 14 m	33906	-	-	-



Mechanical system







Solution valid for a mechanical installation up to a maximum depth of 55 cm of the water level. For greater depths, please enquire.

Wireless remote controls with key

Cover Connect submerged



DESCRIPTION

Cover Connect, remote control for submerged rollers. (FOR ABOVEGROUND COVER CONNECT, please contact us.)



COVER CONNECT mobile App

ASTRALPOOL A

DESCRIPTION

- NF P90-308 standard-compliant
- Enables opening and closing of the cover via Bluetooth with distance limitation.
- Secure password access.
- Easy to install
- Automatic connection to the wall control unit.
- Guided pairing procedure for easy installation.
- Access to product documentation.
- Flexibility
- Android and iOS compatible (downloadable from Play Store and App Store).
- 8 languages available.
- Unlimited number of smartphones can be paired.
 Possibility of pairing 2 wall remote controls and 2 keyring remote controls.

Free application without subscription Description		NF P90-308 standard-compliant	Mobile app compatibility	Code
P D +	Wireless wall-mounted remote control unit + app	~	~	070562
S. S	Keyring remote control Not compliant with the NP P90-308 standard	×	×	907672

Fam. 10F



Wireless remote control with key

Remote control

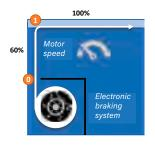
for automatic covers



- + One single electrical cabinet for all types of submerged covers
- + Easy installation and maintenance









DESCRIPTION

Chlorination control

Reduced chlorine production with cover deployed

Filtration pump control

Temporary filtration pump shutdown during cover operation. Useful for infinity pools to avoid cover deviations.

Water level sensor input

The control cabinet is fitted with an automatic water level sensor that blocks cover operations if the water level is too low or too high. It can also be combined with an emergency stop button.

Programmable soft start

- Cover comes out towards the surface of the water at low speed to avoid jamming.
- Position 1 programmable according to the depth of the cover reel.
- Engine speed reduced to 60%.

Cover braking during unrolling

- Unlike older enclosures that suffer from Archimedes' thrust causing the cover to accelerate, the universal power supply incorporates a braking system to limit the speed at which the cover comes out towards the surface of the water.
- This braking system is necessary to control the speed at which the cover comes out (soft start).
- This feature is particularly useful for submerged covers with special shapes to prevent them from coming to the surface too quickly.

Compatible with Fluidra Connect

- Remote query of cover status: open / closed
- An advantage for professionals: remote monitoring of installed covers
- Preventive maintenance.
- Pool equipment harmonized with the cover: chlorination, pool robot, heat pump, filtration, etc.

	Code	Standard Pack	Standard weight in kg	Standard volume in m³
Electrical cabinet				
Power 250 VA	070620	-	-	-
Power 400 VA	070619	-	-	-



ND ROLLER

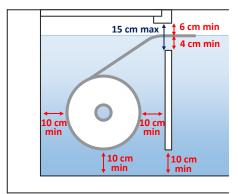
Wireless remote control with key

Technical specifications

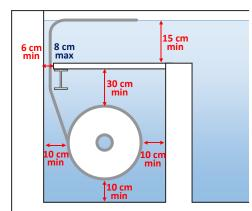
Ø BOBINE (mm) shaft + slats)

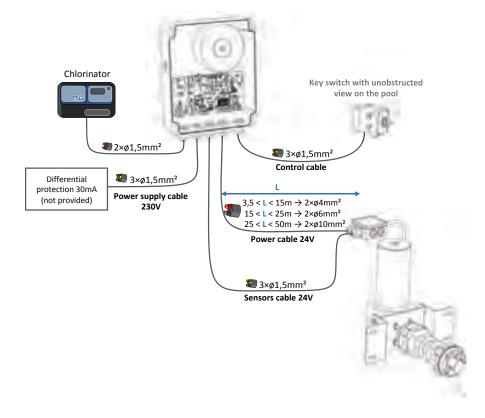
LENGTH of the pool	ALU Shaft	INOX Shaft (Ø 300 mm)
1 m	260	335
2 m	320	370
3 m	350	405
4 m	390	440
5 m	420	472
6 m	450	472
7 m	470	510
8 m	490	540
9 m	520	540
10 m	530	575
11 m	560	575
12 m	570	610
13 m	590	610
14 m	610	645
15 m	640	645
16 m	660	680
17 m	680	680
18 m	700	715
19 m	720	715
20 m	730	750
23 m		800
25 m		850

Above water gratings



Under water gratings





061867



Standard weight Standard volume

Slates

Bracket cut

In shape cut

0603901



PVC slats







SAND



LIGHT



MEDIUM GREY



The AstralPool automatic cover uses hollow extrusion PVC watertight slats. The end-caps welded at both ends ensure the tightness of the slats and the 20mm wide cap flaps can assure the total length of the slat. Flaps can also be 10 or 30 mm, altering the total width of the pool cover.

The slats measure 71.4 mm long and are 17 mm thick, so that they are able to float. To prevent stains, particularly organic ones, the slats are stabilized with calcium and zinc.

To ensure a cover blends in with its surroundings, a number of slat models are available: white, sand, blue and grey.

Code

31180

38735

Standard

Pack

061407

RECOUNTERED TO				
TECHNICAL FEATURES				
Pool width	White	Sand	Grey	Medium Grey
(m)	Code	Code	Code	Code'
$width \leq 3.53$	060540	0604921	060645	061857
3.53 < width ≤ 4.03	0604001	0604061	060647	061858
4.03 < width ≤ 4.53	0605261	0604931	060648	061859
4.53 < width ≤ 5.03	0604021	0604071	060649	0618601
5.03 < width ≤ 5.53	0605271	0604941	060650	0618611
5.53 < width ≤ 6.03	0604041	0604081	060651	061862
6.03 < width ≤ 7.03	0605051	0604091	060652	061863
7.03 < width ≤ 8.03	0603991	0604181	060653	061864
8.03 < width ≤ 9.03	0605821	060586	0602611	061865
9.03 < width ≤ 10.03	0605831	060587	061406	061866

060588

Please enquire for larger widths.

 $10.03 < width \le 11.03$

ASTRALPOOL A

Slates

 $10.03 < width \leq 11.03$













PVC slats



	Code	Standard Pack	Standard weight in kg	Standard volume in m³
Pool width (m) - White				
width ≤ 3.53	060540	_	_	_
3.53 < width ≤ 4.03	0604001	-	-	-
4.03 < width ≤ 4.53	0605261	_	_	_
4.53 < width ≤ 5.03	0604021	-	-	-
5.03 < width ≤ 5.53	0605271	-	-	-
5.53 < width ≤ 6.03	0604041	_	_	_
6.03 < width \le 7.03	0605051	_	_	_
7.03 < width ≤ 8.03	0603991	_	_	_
8.03 < width ≤ 9.03	0605821	_	-	-
9.03 < width \le 10.03	0605831	_	_	_
10.03 < width ≤ 11.03	0603901	-	-	-
Pool width (m) - Sand				
width ≤ 3.53	0604921	_	_	-
3.53 < width ≤ 4.03	0604061	_	_	_
4.03 < width ≤ 4.53	0604931	-	-	-
4.53 < width ≤ 5.03	0604071	_	_	_
5.03 < width \le 5.53	0604941	_	-	-
5.53 < width ≤ 6.03	0604081	_	-	-
6.03 < width \le 7.03	0604091	_	-	-
7.03 < width ≤ 8.03	0604181	_	_	_
8.03 < width ≤ 9.03	060586	_	-	-
9.03 < width \le 10.03	060587	_	-	-
10.03 < width ≤ 11.03	060588	-	-	-
Pool width (m) - Grey				
width ≤ 3.53	060645	-	-	-
3.53 < width ≤ 4.03	060647	-	-	-
4.03 < width ≤ 4.53	060648	-	-	-
4.53 < width ≤ 5.03	060649	-	-	-
5.03 < width ≤ 5.53	060650	-	-	-
5.53 < width ≤ 6.03	060651	-	-	-
6.03 < width ≤ 7.03	060652	-	-	-
7.03 < width ≤ 8.03	060653	-	-	-
8.03 < width ≤ 9.03	0602621	-	-	-
9.03 < width ≤ 10.03	061406	-	-	-
$10.03 < width \le 11.03$	061407	-	-	-
Pool width (m) - Medium Grey				
width \leq 3.53	061857	-	-	-
3.53 < width ≤ 4.03	061858	-	-	-
4.03 < width ≤ 4.53	061859	-	-	-
4.53 < width ≤ 5.03	0618601	-	-	-
5.03 < width ≤ 5.53	0618611	-	-	-
5.53 < width ≤ 6.03	061862	-	-	-
6.03 < width \le 7.03	061863	_	-	-
7.03 < width ≤ 8.03	061864	-	-	-
8.03 < width \le 9.03	061865	_	-	-
9.03 < width \le 10.03	061866	-	-	-
40.00	00.000			

061867



Slates

Polycarbonate slats







SOLAR BLUE



SOLAR GREY



SOLAR BLACK





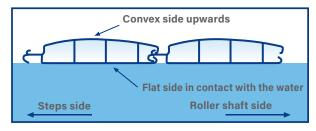





DESCRIPTION

Main advantages of polycarbonate slats:

- Strong impact resistance: Polycarbonate slats are approximately 8 times more resistant than PVC slats.
- Heat resistance: the deformation point is 140° compared to 80° for PVC.
- Very good ageing resistance thanks to UV protection layer on the top of the slat.
- Polycarbonate's lower density means the slats float better.
- Compliant with standard NF P 90-308.
- 3-year warranty
- Slat dimensions: 71 x 17 mm.





Standard weight Standard volume

TECHNICAL FEATURES				
Pool length	Solar Blue	Solar Black	Solar Grey	
(m)	Code	Code	Code	
long < 4.03 m	061547	070420	070266	
4.03 m < long < 5.03 m	061548	070421	070265	
5.03 m < long < 6.03 m	061549	070422	070267	
6.03 m < long < 7.03 m	061550	070423	070268	
7.03 m < long < 8.03 m	061551	070424	070269	

For bigger widths, please enquire. ml = metre length. Available in other colours, please enquire.

		Pack	in kg	in m³
Solar Blue				
long < 4.03 m	061547	-	-	-
4.03 m < long < 5.03 m	061548	-	-	-
5.03 m < long < 6.03 m	061549	-	-	-
6.03 m < long < 7.03 m	061550	-	-	-
7.03 m < long < 8.03 m	061551	-	-	-
Solar Black				
long < 4.03 m	070420	-	-	-
4.03 m < long < 5.03 m	070421	-	-	-
5.03 m < long < 6.03 m	070422	-	-	-
6.03 m < long < 7.03 m	070423	-	-	-
7.03 m < long < 8.03 m	070424	-	-	-
Solar Grey				
long < 4.03 m	070266	-	-	-
4.03 m < long < 5.03 m	070265	-	-	-
5.03 m < long < 6.03 m	070267	-	-	-
6.03 m < long < 7.03 m	070268	-	-	-
7.03 m < long < 8.03 m	070269	-	-	-

Code

Standard

COVER CONNECT APP IN **OPTION** with Bluetooth receiver integrated in the OCTÉO stand

Step slats



Step slats

ASTRALPOOL A

In order to adapt to any swimming pool shape, three different standard geometric shapes are available, thus ensuring a perfect fit to the outline of a pool and maximum safety.

The shapes available are: Roman steps, Straight steps and Trapezoidal steps.

METHOD FOR CALCULATING STEPS SLATS

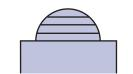
ROMAN STEPS

Location:

It must be located on the side opposite to the cover shaft.

Step price:

Roman step pricelist.



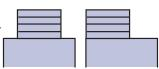
STRAIGHT STEPS

Location:

a) Located in front of the cover shaft. **Step price:**

0.

Straight step price.



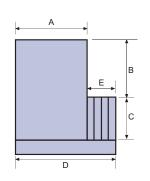
Location:

b) Located next to the cover. **Step price:**

Slat pricelist per metre length D x (C + 1 m).

 The length of the shaft (D) includes the width of the pool (A) + the depth of the steps (E).

NOTE FOR SIDE STEPS: Total slat cost calculation: Step price + slat price (A x B)



ISOSCELES TRAPEZOIDAL STEPS

Location:

Located in front of the cover.

Step price:

Trapezoidal step pricelist.



RECTANGULAR TRAPEZOIDAL STEPS

Location:

a) Located in front of the cover shaft. **Step price:**

Trapezoidal step pricelist.



Location:

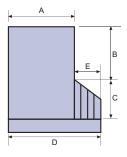
b) Located next to the cover.

Step price:

Slat price per metre length

D x (C + 1 m) + slat cutting surcharge for custom cutting per metre length.

 Length of D axis includes A length of pool + E depth of step



NOTE FOR SIDE STEPS: Total slat cost calculation: Step price + slat price (A x B)

TECHNICAL FEATURES	S			
Description	White	Sand	Grey	Medium Grey
Roman step bracket cut				
$0 \le 3 \text{m}$	0604141	0604201	060896	061868
$3m\!\leq\!0\!\leq\!4m$	0604161	0604221	060897	061869
Roman step in-shape cut				
$0 \le 3 \text{m}$	0607001	0607021	060850	061870
$3m \le 0 \le 4m$	0607011	0607031	060851	061871
Straight steps				
base max 2m x 1,5 m depht	0604281	0604321	060898	061872
base max 2,5m x 2 m depht	0604301	0604341	060899	061873
Trapezoidal step bracket cut				
base max 3 m	0604401	0604441	060900	061874
base max 4 m	0604421	0604451	060901	061875
Shape-cut Trapezoidal ladder				
base max 3 m	0607081	0607101	060902	061876
base max 4 m	0607091	0607111	060903	061877

Larger steps: use surplus cut-outs in shape 38735 or bracket 31180 per metre length.



Step slats



PVC step slats



		Code	Standard Pack	Standard weight in kg	Standard volume in m³
White					
Roman step bracket cut	$0 \le 3 \text{ m}$	0604141	-	-	-
	$3m \leq \emptyset \leq 4~m$	0604161	-	-	-
Roman step in-shape cut	$\emptyset \leq 3 \text{ m}$	0607001	-	-	-
	$3m \le \emptyset \le 4m$	060701	_	_	_
Straight steps	max 2 x 1.5 m	0604281	-	-	-
3	max 2.5 x 2 m	0604301	-	-	-
Trapezoidal step bracket cut	base 3 m	0604401	-	-	-
.,	base 4 m	0604421	-	-	-
Shape-cut Trapezoidal ladder	base 3 m	0607081	_	_	_
onapo out napozonan naudo.	base 4 m	0607091	_	_	_
Sand					
Roman step bracket cut	$\emptyset \leq 3 \text{ m}$	0604201	_	_	_
	$3m \le \emptyset \le 4m$	0604221	_	_	_
Roman step in-shape cut	Ø < 3 m	0607021	_	_	_
moment otop in onapo out	$3m \le \emptyset \le 4m$	0607031	_	_	_
Straight steps	max 2 x 1.5 m	0604321	_	_	_
on anglit otopo	max 2.5 x 2 m	0604341	_	_	_
Trapezoidal step bracket cut	base 3 m	0604441	_	_	_
Tapozotaa otop zradnot out	base 4 m	0604451	_	_	_
Shape-cut Trapezoidal ladder	base 3 m	0607101	_	_	_
onapo dat napozotaan tadao.	base 4 m	0607111	_	_	_
	2000 1 111	0007111			
Grey					
Roman step bracket cut	$\emptyset \leq 3 \text{ m}$	060896	-	-	-
	$3m \le \emptyset \le 4m$	060897	-	-	-
Roman step in-shape cut	$\emptyset \leq 3 \text{ m}$	060850	-	-	-
	$3m \leq \emptyset \leq 4~m$	060851	-	-	-
Straight steps	mx 2 x 1,5 m	060898	-	-	-
	max 2.5 x 2 m	060899	-	-	-
Trapezoidal step bracket cut	base 3 m	060900	-	-	-
	base 4 m	060901	-	-	-
Shape-cut Trapezoidal ladder	base 3 m	060902	-	-	-
	base 4 m	060903	-	-	-
Medium grey					
Roman step bracket cut	$\emptyset \leq 3 \text{ m}$	061868	_	_	_
noman step bracket eat	3m ≤ Ø ≤ 4 m	061869	_	_	
Roman step in-shape cut	0 < 3 m	061870			
noman step m-snape cut	3 m ≤ Ø ≤ 4 m	061871	-	-	_
Straight steps	max 2 x 1,5 m	061872	-	-	_
ottaigiit steps	max 2.5 x 2 m	061873	-	-	-
Trapezoidal step bracket cut	base 3 m	061874	-	_	
napezonan step bracket cut	base 4 m	061875	-	-	-
Shape-cut Trapezoidal ladder	base 3 m	061876	_	-	-
Silape-cut ilapezolual iduuel	base 3 m	061877	-	-	-
	Dase 4 III	001877	-	-	-

AND ROLLERS

Step slats



Polycarbonate steps

ASTRALPOOL 🔨

TECHNICAL FEATURES						
Stair type and	Solar Blue	Solar Black	Solar Grey			
measurements	Code	Code	Code			
Roman step bracket cut diam < 3 m	0616041	070425	070270			
Roman step bracket cut 3 m < diam < 4 m	0615051	070426	070271			
Roman step bracket cut max 2 m depth 1.5 m	0616061	070427	070272			
Roman step bracket cut max 2.5 m depth 2 m	0616071	070428	070273			
Trapezoidal step bracket cut max 3 m	0616081	070429	070274			
Trapezoidal step bracket cut max 4 m	0616091	070430	070275			

	Code	Standard Pack	Standard weight in kg	Standard volume in m³
Solar Blue				
Roman step bracket cut diam < 3 m	0616041	-	-	-
Roman step bracket cut 3 m < diam < 4 m	061505I	-	-	-
Roman step bracket cut max 2 m depth 1.5 m	061606I	-	-	-
Roman step bracket cut max 2.5 m depth 2 m	061607I	-	-	-
Trapezoidal step bracket cut max 3 m	0616081	-	-	-
Trapezoidal step bracket cut max 4 m	0616091	-	-	-
Solar Black				
Roman step bracket cut diam < 3 m	070425	-	-	-
Roman step bracket cut 3 m < diam < 4 m	070426	-	-	-
Roman step bracket cut max 2 m depth 1.5 m	070427	-	-	-
Roman step bracket cut max 2.5 m depth 2 m	070428	-	-	-
Trapezoidal step bracket cut max 3 m	070429	-	-	-
Trapezoidal step bracket cut max 4 m	070430	-	-	-
Solar Grey				
Roman step bracket cut diam < 3 m	070270	-	-	-
Roman step bracket cut 3 m < diam < 4 m	070271	-	-	-
Roman step bracket cut max 2 m depth 1.5 m	070272	-	-	-
Roman step bracket cut max 2.5 m depth 2 m	070273	-	-	-
Trapezoidal step bracket cut max 3 m	070274	-	-	-
Trapezoidal step bracket cut max 4 m	070275	-	-	-

ASTRALPOOL 🔨

Security system

Safety systems

in AISI-316 stainless steel (glossy)



DESCRIPTION

- Thickness: 15.3 mm
- Height: 52.1 mm
- Width: 30 mm

Aesthetics: In glossy AISI-316 stainless steel + coloured strap







White

Sand

Grey

Easy to handle











	Code	Standard Pack	Standard weight in kg	Standard volume in m³
S.S. safety system for fastening				
to wall with white PVC strap	070317F	-	-	-
to surface (height of 100 mm) with white PVC strap	070321F	-	-	-
to wall with sand PVC strap	070322F	-	-	-
to surface (height of 100 mm) with sand PVC strap	070324F	-	-	-
to wall with grey PVC strap	070328	-	-	-
to surface (height of 100 mm) with grey PVC strap	070330F	-	-	-

Easy to install: fastens to wall or on surface at two possible heights







Security system







DESCRIPTION

Good value for money.

	Code	Standard Pack	Standard weight in kg	Standard volume in m³
Fabric safety system for fastening				
to white wall	070316	-	-	-
to white wall (height of 100 mm)	070335	-	-	-

Easy to install: fastens to wall or on surface at two possible heights



ABS safety systems





DESCRIPTION

We have a line of accessories for both using and maintaining automatic covers.

In compliance with the French standard NF P90-308 on swimming pool covers the following straps will be supplied according to the kind of cover and pool:



	Code	Standard Pack	Standard weight in kg	Standard volume in m³
ABS Safety system for fastening				
to white wall	0690511	-	-	-
to white surface	0690591	-	-	-

Interior pool width	No. of flanges for above-ground covers	No. of flanges for submerged covers
Width <= 3 m	4	2
3 m < width < = 5 m	6	3
5 m < width < = 7 m	8	4
7 m < width < = 10 m	10	5

AUTOMATIC COVERS ACCESSORIES

Submerged models - Dry mounted grating accessories


Tropical wood box cover



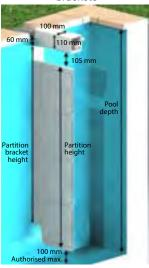
White aluminium compartment cover



Brackets for fastening to wall



Brackets for fastening to beam brackets



Pit Cover

ASTRALPOOL ^

DESCRIPTION

The pit cover protects the automatic cover operating unit and conveys an aesthetic improvement to the surroundings. It is available in wood, or in white aluminium.

For pools with a partition wall the cover will be 950 mm wide, while for pools with a PVC partition the 700 mm lid will be used.

Thickness of the wooden pit cover: 25 mm.

Thickness of the aluminium pit cover: 28 mm.

	Code	Standard Pack	Standard weight in kg	Standard volume in m ³
Made of tropical wood (1.00 x 0.70 m)	31152	-	-	_
Made of tropical wood (1.00 x 0.95 m)	31153	-	-	-
Tropical wood made to order (m²)	31154	-	-	-
White aluminium 1.00 x 0.70 m	33679	-	-	-
White aluminium 1.00 x 0.95 m	33680	-	-	-
White aluminium made to measure, m ²	33681	-	-	-
Sand aluminium 1.00 x 0.70 m	38512	-	-	-
Sand aluminium 1.00 x 0.950 m	38513	-	_	-
Sand aluminium made to measure, m ²	38514	-	-	-

PVC Partition

The partition can be made of concrete or PVC. It is designed to improve safety by preventing bathers from coming into contact with the roller shaft. It also prevents the pool-floor cleaning hose from being rolled up into the slats.

The partition is made up of 250 mm high PVC panels, internally reinforced with stainless steel. It is fastened with two white coated stainless steel U clamps, which are fastened to the tie beam support bracket.

Will be fastened to vertical walls.

For pools of more than 6 m width ask your AstralPool branch.

	Code	Standard Pack	Standard weight in kg	Standard volume in m ³
White partition				
900 mm x 4 m	31158	-	-	-
900 mm x 5 m	31159	-	-	-
900 mm x 6 m	31160	-	-	-
1200 mm x 4 m	31161	-	-	-
1200 mm x 5 m	31162	-	-	-
1200 mm x 6 m	31163	-	-	-
1500 mm x 4 m	33077	-	-	-
1500 mm x 5 m	33078	-	-	-
1500 mm x 6 m	38523	-	-	-
White Stainless Steel U-shaped bracket	ets to fasten to wall			
H 900 mm	31164	-	-	-
H 1200 mm	31165	-	-	-
H 1500 mm	33084	-	-	-
White Stainless Steel U-shaped bracks	ets to fasten to wall			
H 900 mm on tie-beam bracket	33083	-	-	-
S.S. U clamps colour White				
H 1200 mm on beam bracket	38549	-	-	-
H 1500 mm on beam bracket	38550	_		





U-bracket for fastening to the beam supports



U-bracket for fastening to wall

Submerged models - Dry mounted grating accessories

Dry-mounted grating





Wood. Width 25 mm

Aluminum. Width 28 mm

DESCRIPTION

The slabs are set back at least 50 mm and the gratings rest on:

- on both sides, on the beam and flush on the wall;
- on a bracket previously fixed to the wall.

		Aluminium				
	White	Sand	Grey	Exotic wood		
Dimensions	Code	Code	Code	Code		
700 x 1 000 mm	0699191	060787	061170	0699211		
950 x1000 mm	0699171	060788	061171	0699221		
Custom-built: price per ml Maximum depth 1.50 m Multiple length of 125 mm	0699181	060789	061172	069923-01*		



^{*} Approx. 4 weeks for this custom-built finish.

Related Products



Fam. 10F





Submerged models - Dry mounted grating accessories

Tie Beam



DESCRIPTION

Its function is to provide support to the pit cover. Manufactured in white coated aluminium, it measures 100×110 mm and weighs 9 kg/ml.

This tie beam is delivered with coated stainless steel support bracket and stainless steel nuts and bolt.

Beam length	Tie beam code 100 x 110	Tie beam code 100 x 70				
White beam + Support bracket for fastening to the pool wall						
UP TO 4 meters	33874	56063				
From 4 m to 5 m	33875	56064				
From 5 m to 6 m	33876	-				
Sand t	ie beam + Bracket to fasten to pool w	all				
UP TO 4 meters	38544	56065				
From 4 m to 5 m	38545	56066				
From 5 m to 6 m	38546	-				
,	White beam + Adjustable bracket					
UP TO 4 meters	35717	56057				
From 4 m to 5 m	35718	56058				
From 5 m to 6 m	35719	-				
From 6 m to 7 m	35720	-				
From 7 m to 8 m	35721	-				
	Sand beam + Adjustable bracket					
UP TO 4 meters	38539	56059				
From 4 m to 5 m	38540	56060				
From 5 m to 6 m	38541	-				
From 6 m to 7 m	38542	-				
From 7 m to 8 m	38543	-				



Beam adjustable bracket



Wall tie-beam bracket



Submerged models - Dry mounted grating accessories



The pool may have beams on the corners of a maximum of 4 cm, in compliance with standard NF 90-308.

In the case of larger beams, the beam of the wall side must be brought forward by the same distance. The clearance between the wall and the beam must be greater than 7 cm, otherwise it will not comply with standard NF 90-308.

Kink-proof support for embedded beam

Supports must be used if the inner width of the pool shell is > 4 m.

The number of supports to be used is set out in the table below.

	Code	Standard Pack	Standard weight in kg	Standard volume in m³
Kink-proof support to be mounted on wall				
DIMENSION of pit cover in mm				
615 ≤ Dim. ≤ 1015	61678	-	-	-
1016 ≤ Dim. ≤ 1460	61682	-	-	-

	Code	Standard Pack	Standard weight in kg	Standard volume in m³
Kink-proof support to be mounted on wall				
DIMENSION of pit cover in mm				
615 ≤ Dim. ≤ 1015	61678	-	-	-
1016 ≤ Dim. ≤ 1460	61682	-	-	-

RACTICAL INFORMATION					
Pool shell width	Number of beams required	Number of kink-proof supports required			
Width ≤ 4 m	1 beam	0			
4 m ≤ Width ≤ 6.03 m	1 beam	1			
$6.03 \text{ m} \leq \text{Width} \leq 8.03 \text{ m}$	1 beam	2			
$8.03 \text{ m} \leq \text{Width} \leq 9.03 \text{ m}$	1 beam of 4 m + 1 beam of 5 m	3			
$9.03 \text{ m} \leq \text{Width} \leq 10.03 \text{ m}$	2 beams of 5 m	3			
10.03 m ≤ Width ≤ 11.03 m	2 beams of 6 m	4			

SAFETY SYSTEMS

Place the safety system on the shaft side and the step side IF THE DEPTH between the water level and pit cover is > 20 cm.

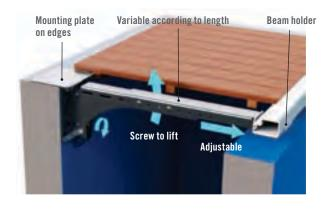
Dimensions to be taken into account:

A space measuring the height of at least the diameter of the cover when rolled plus 30 cm must be left free.

The inner width of the pit must be wider than the diameter of the shaft plus 20 cm (see diagram).

The clearance for the cover between the wall and the back of the pit cover must be between 5 and 7 cm, in compliance with standard NF 90-308.

The depth of the pit cover is up to the user. It should be at least 6 cm so that the cover works properly, and a maximum of 20 cm, in compliance with standard NF 90-308.





Submerged models - Submerged gratings accessories

White PCV



Sand PVC



Grey PVC



Wood veneer PVC

Submerged well



PVC submerged well is ideal for renovation & easy to install. Added value of this new solution: the box dissimulates the roller & the cover to create a submerged deck.

- The well is available in two heights to adapt to different types of pools : 950 mm and 1200 mm
- The PVC liner can be easily cut to size on site, if required.
- Maximum pool size :
 - 8 x 17 m for 950 x 950 mm liner
 - 8 x 23 m for 950 x 1200 mm liner
- Consists of 3 fibre beams and a PVC liner available in several colours or in wood
- The grating is delivered in 750 mm wide PVC panels that can be easily cut on site to adapt to the width of the pool.
- The submerged roller is sold separately.
- 1. Choosing your beam kit: The beams will be cut in the factory to the exact width of the pool indicated on the order form. Maximum width = 8m The beams are delivered with brackets for fixing to the wall.

	Code	Standard Pack	Standard weight in kg	Standard volume in m ³
Kit 3 beams with fixings and guide rails				
Maximum width inside the pool				
$L \le 4,03 \text{ m}$	60016	-	-	-
4,03 < L ≤ 5,03 m	60017	-	-	-
$5,03 < L \le 6,03 \text{ m}$	60018	-	-	-
6,03 < L ≤ 7,03 m	60019	-	-	-
$7,03 < L \le 8,03 \text{ m}$	60020	-	-	-

2. Choosing your grating: The PVC liner is supplied in 750 mm wide sheets that can be cut to fit the width of the pool. Supplied with fixing and finishing profiles. 1 unit = 1 horizontal grating + 1 vertical grating

	Code	Standard Pack	Standard weight in kg	Standard volume in m ³
Submerged well gratings				
Size: 950 x 950 mm				
White	060014BL	-	-	-
Sand	060014S	-	-	-
Grey	060014G	-	-	-
Wood veneer	060014BO	-	-	-
Size: 950 x 1200 mm				
White	060013BL	-	-	-
Sand	060013S	-	-	-
Grey	060013G	-	-	-
Wood veneer	060013BO	-	-	-

Submerged models - Submerged gratings accessories

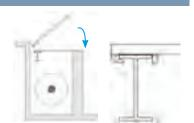
Solution 1: STAINLESS STEEL GRATING







- · Stainless steel gratings for submerged decking
- Material: AISI INOX 316L electro-polished (grade-A anti-slip surface according to DIN 51 097 standard)
- Dimensions: Custom-built
- Compatibility: fitted to the FIBER beam
- Weight: between 12 and 14 kg
- Maximum depth: 120 cm
- Thickness: 35 mm





* Épaisseur : 30 mm







With fastening system



Lined version



Tiled version

DESCRIPTION

for tiling or lining with reinforced PVC

- Extruded PVC grating for submerged decking
- Material: Rigid extruded WHITE PVC
- Use: the grating can be tiled or lined with reinforced PVC.
- Compatibility: fitted to the FIBER beam.

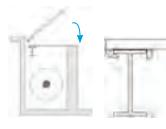
Dimensions	Weight out of water	Maximum depth if tiled	Maximum depth if lined with reinforced PVC	Code
1 000 x 998 mm	43 kg	1 m	1,5 m	070378
Custom-built	-	-	-	070380

Fam. 10F

Installation configuration









Submerged models - Submerged gratings accessories







Fiber Beam



- Material: Glass fibre reinforced polyester (GRP) with a grey (RAL 7030) thermoplastic coated outer surface.
- Maximum length: 12 m.
- Fixing: 316L stainless steel housing to be fixed to the wall or pre-sealed:
- Compatibility: with all types of gratings (coloured PVC, coloured PVC to be draped, PVC with wood veneer, in POLYESTER RESIN to be tiled, stainless steel).

An anti-flexion support is required if the width of the pool exceeds 8 m

Max. pool interior width	Code	Standard Pack	Standard weight in kg	Standard volume in m ³
Fiber beam 200 x 100 mm WITH RAILS + b	ox beam			
Width ≤ 4,03 m	070361	-	-	-
4,03 m ≤ Width ≤ 5,03 m	070362	-	-	-
$5,03 \text{ m} \leq \text{Width} \leq 6,03 \text{ m}$	070363	-	-	-
6,03 m ≤ Width ≤ 7,03 m	070364	-	-	-
7,03 m ≤ Width ≤ 8,03 m	070365	-	-	-
8,03 m \leq Width \leq 12,03 m	070366	-	-	-
Fiber beam 200 x 100 mm WITH RAILS + b	ox beam			
Width ≤ 4.03 m	070356	-	-	-
4,03 m < Width ≤ 5,03 m	070357	-	-	-
5,03 m ≤ Width ≤ 6,03 m	070358	-	-	-
6,03 m ≤ Width ≤ 7,03 m	070359	-	-	-
7,03 m ≤ Width ≤ 8,03 m	070360	-	-	-
8,03 m \leq Width \leq 12,03 m	070370	-	-	-

Automatic cover accessories

PV

PVC slat accessories





	Code	Standard Pack	Standard weight in kg	Standard volume in m ³
Caps for PVC slats				
Right plug WHITE	061553	-	-	-
Left plug WHITE	061561	-	-	-
Right plug GREY	061557	-	-	-
Left plug GREY	061565	-	-	-
Right plug SAND	061559	-	-	-
Left plug SAND	061567	-	-	-



Polycarbonate slat accessories



	Code	Standard Pack	Standard weight in kg	Standard volume in m³
Caps for grey polycarbonate slats				
Right plug TRANSPARENT	070243	-	-	-
Left plug TRANSPARENT	070242	-	-	-
Right plug SOLAR BLUE	070259	-	-	-
Left plug SOLAR BLUE	070260	-	-	-
Right plug SOLAR BLACK	907557	-	-	-
Left plug SOLAR BLACK	907556	-	-	-

THERIMAL COVERS & ROLLERS

Comparative Table

MODELS COMPARISON

	Bubble	400 μm		Bubble 500 µm	
	Blue / Blue	RaeGuard™	EnergyGuard	Dark Blue / Gold	Sun + Guard
	4	1	1		
Increases water temperature*	Between +3°C & +4°C	Opaque & non-solar. Designed for heated pools. Retains heat and maintains water temperature.	+7°C	Between +3°C & +4°C	+7°C
Prevents the growth of algae	-	✓	✓	-	-
Reduction of energy consumption*	-	57 %	60 %	√	70 %
Reduction in the use of chemicals*	-	50 %	60 %	√	40 %
Reduction of the filtering time*	-	-	50 %	-	-
Suitable to be used as a winter cover	X	X	√	X	Х
Eliminate water evaporation*	-	98 %	98 %	98 %	98 %
Reduction of contamination by debris	√	✓	✓	√	✓
Reduction of the carbon footprint generated by the pool*	√	√	√	√	✓
Warranty**	1 year	6 year	6 year	1 year	6 year

^{*} The technical data shown in this overview table are provided by the material manufacturer of Fluidra Industry France. They are given for information purposes only and are valid only if the isothermal cover is used in the proper manner, as specified in the manual provided.

^{**} The guarantee does not apply to: the preservation of colours and dimensional stability; the deterioration of the cover due to over-chlorination of the pool and friction; the costs of removal and reinstallation



Bubble thermal covers



Blue-blue bubble

Floating Isothermal "Bubble"

covers



DESCRIPTION

• Composition: Polyethylene-based material. Ultrasonic welding. • Joint: • Edges: Sewn polyethylene trims. • NB model: Cut only - no trim.

• Eco model: Trimmed on both width sides

• Deluxe model: Perimeter trim.

• Fastening: Eyelets at either end on primary width side.

Eyelets approx. every 65 cm on secondary width side.


• Composition: Nickel-plated brass eyelet.

Packaging: Supplied in a cardboard box with a protective cover and instruction handbook.

• Thickness: 400 μm.

Accessories appear on page 537 of the catalogue

Model	Pool Type	Code	Standard Pack	Standard weight in kg	Standard volume in m ³
Blue-Blue without border	Standard	075219	_	_	_
Blue-Blue Duo	Standard	075195	-	-	-
Blue-Blue Luxe	Standard	075209	-	-	-
Blue-Blue without border	Non-Standard	075220	-	-	-
Blue-Blue Duo	Non-Standard	075200	-	-	-
Blue-Blue Luxe	Non-Standard	075210	-	-	-
Blue-Blue without border	Freeform	075221	_	_	_
Blue-Blue Duo	Freeform	075201	-	-	-
Blue-Blue Luxe	Freeform	075211	-	-	-







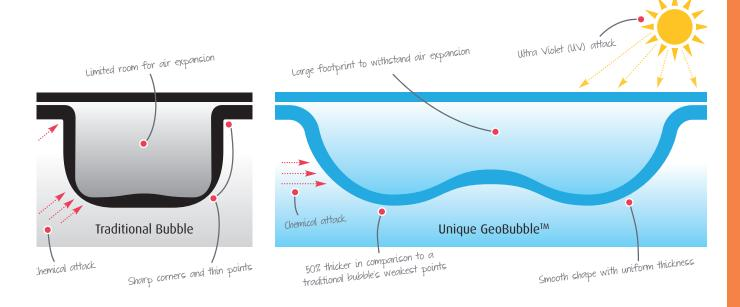
Steps and accessories


bubble models



	Code	Standard Pack	Standard weight in kg	Standard volume in m³
Straight stairs fixed price	06215	_	_	_
Roman stairs fixed price	06217	-	-	-
Other stairs fixed price	06218	-	-	-
Special cut pieces for stairs	03976	-	-	-
Additional nickel-plated brass eyelet	04001	-	-	-

Premium thermal covers for summer









Accessories appear on page 537 of the catalogue

GeoBubble 500 µm model

Dark blue/Gold

	Code	Standard Pack	Standard weight in kg	Standard volume in m³
Pool type: Standard shape				
	075540			
Without border	075549	-	-	-
Duo	075552	-	-	-
Luxe	075555	-	-	-
Pool type: Non-Standard shape				
Without border	075550	-	-	-
Duo	075553	-	-	-
Luxe	075556	-	-	-
Pool type: Freeform				
Without border	075551	-	-	-
Duo	075554	-	-	-
Luxe	075557	-	-	-







GeoBubble 500 µm model

Sun+Guard ASTRALPOOL A

	Code	Standard Pack	Standard weight in kg	Standard volume in m³
Pool type: Standard shape				
Without border	075558	-	-	-
Duo	075561	-	-	-
Luxe	075536	-	-	-
Pool type: Non-Standard shape				
Without border	075559	-	-	-
Duo	075562	-	-	-
Luxe	075537	-	-	-
Pool type: Freeform				
Without border	075560	-	-	-
Duo	075563	-	-	-
Luxe	075538	-	-	-



Premium thermal covers for summer

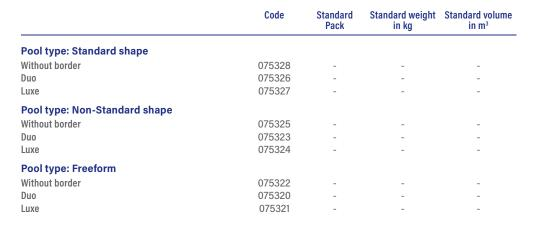


GeoBubble 500 µm model

RaeGuard™

High-performance, RaeGuard™ is specifically designed to maximize heat retention through its tailored reflective properties.

ASTRALPOOL 🔨







Accessories appear on page 537 of the catalogue



Premium thermal covers for summer

Accessories appear on page 537 of the catalogue

GeoBubble 500 µm model

EnergyGuard

ASTRALPOOL 🔨

	Code	Standard Pack	Standard weight in kg	Standard volume in m³
Pool type: Standard shape				
Without border	075564	-	-	-
Duo	075567	-	-	-
Luxe	075570	-	-	-
Pool type: Non-Standard shape				
Without border	075565	-	-	-
Duo	075568	-	-	-
Luxe	075571	-	-	-
Pool type: Freeform				
Without border	075566	-	-	-
Duo	075569	-	-	-
Luxe	075572	_	_	_



- Any non-standard shape requiring a template for manufacture will be considered free-form.
- Describes the basin shape in a rectangle; L is length and I is height.
- Surface area: S = L x I
- Shapes must be measured correctly for adaption to established templates. If the basin is free-form and standard templates cannot be used, an additional amount will be applied.
- Templates must be checked in-factory and with the lines perfectly visible in order to prevent against misinterpretations.

= Total PRICE
+ Transport
+ Cut-out
+ Ladder
B x Price / m ²

Ladders for GeoBubble

500 µm models

ASTRALPOOL 🔨

When ordering, insert at the end of the code : BO (Bleue) / EG (EnergyGuard) / SG (Sol+Guard) / RG (RaeGuard)

	Code	Standard Pack	Standard weight in kg	Standard volume in m ³
Straight stairs	079833	-	-	-
Roman stairs	079834	-	-	-
Other stairs	079835	-	-	-
Cut for ladder	079802	-	-	-

Foam covers



6 mm foam model

ASTRALPOOL 🖍

DESCRIPTION

• Composition: Material based on cross-linked polyethylene foam. • Joint: Thermal welding with double-sided polyethylene tape.

• Edges: Sewn PVC trim.

• DUO model: Trimmed on both width sides

• Luxe model: Perimeter trim.

• Fastening: Eyelets at either end on primary width side.

Eyelets approx. every 65 cm on secondary width side.

• Composition: Nickel-plated brass eyelet.

• Option: Polyethylene foam floating reinforcement on width side.

• Packaging: Supplied rolled up with a protective cover.

• Thickness:

Model	Pool Type	Code	Standard Pack	Standard weight in kg	Standard volume in m³
DUO Model	Standard	074995	-	-	-
DUO Model	Non-standard	075000	-	-	-
DUO Model	Freeform	075002	-	-	-
Luxe Model	Standard	075009	-	-	-
Luxe Model	Non-standard	075010	-	-	-
Luxe Model	Freeform	075012	-	-	-

Classification: Covers are classified as standard, non-standard or free-form, based on the different shapes defined in the catalogue. Eco models are trimmed on both width sides. Deluxe models have a

perimeter trim.

Steps and various foam models



Attention: Unless specified in the order, the stair cover is supplied welded to the pool cover, applying the corresponding surcharge.

	Code	Standard Pack	Standard weight in kg	Standard volume in m³
Straight stairs fixed price	079820	_	-	-
Roman stairs fixed price	079821	-	-	-
Other stairs fixed price	079822	-	-	-
Special cut pieces for stairs	079801	-	-	-
Additional inox -plated brass eyelet	079911	-	-	-
Additional plastic-plated brass eyelet	079912	-	-	-

Rollers

Central pipe in anodized aluminium

ASTRALPOOL 🔨





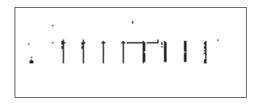


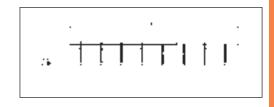
Covers max. length: 15 m

Other lengths, available on request

	Code	Standard Pack	Standard weight in kg	Standard volume in m ³
Ø 100 mm				
Fixed pipe, length 4.5 m	07622	1	12.0	0.059
Fixed pipe, length 5.5 m	07623	1	14.3	0.071
Fixed pipe, length 6.6 m				
(2 rubber bands included)	07624	1	17.4	0.084
Telescopic pipe, length 4 - 5.5 m	07625	1	12.8	0.054
Telescopic pipe, length 5 - 6.6 m	07626	1	15.5	0.067
Ø 80 mm				
Telescopic pipe, length 4 - 5.5 m	24762	1	10.3	0.035
Telescopic pipe, length 5 - 6.6 m	30806	1	12.3	0.043

Fixed pipe





Telescopic pipe

TECHNICAL FEATURES						
Pipe code	L (m)	Ø B (mm)	N. straps			
07622	4.5	100	8			
07623	5.5	100	8			
07624	6.6	100	10			

TECHNICAL FEATURES						
Pipe code	L (m)	Ø B (mm)	N. straps			
07625	4.0 - 5.5	95/100	8			
07626	5.0 - 6.6	95/100	8			
24762	4.0 - 5.5	75/80	8			
30806	5.0 - 6.6	75/80	8			

Covers max. length: 15 m

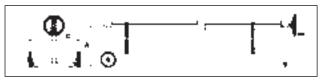
Tube shown in the photo not included in supply

Stainless Steel mobile support

DESCRIPTION

A set of 2 supports, one "T" end fixed support and the other end support with wheels. Includes 8 straps to tie the cover.

	Code	Standard Pack	Standard weight in kg	Standard volume in m³
Supports in AISI-304	07628	1	7.2	0.035



TECHNICAL FEATURES					
Code	A (mm)	C (mm)			
07628	500	650			

Stainless Steel fixed end brackets

ASTRALPOOL A

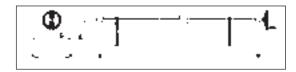
DESCRIPTION

Set of 2 brackets in "T" shape in AISI-304. Includes steering wheel operation with 8 straps for fixing the cover.

	Code	Standard Pack	Standard weight in kg	Standard volume in m³
A set of 2 "T" brackets	07631	1	4.8	0.035



Tube shown in the photo not included in supply



TECHNICAL FEATURES					
Code	A (mm)	C (mm)			
07631	500	514			

ALCON STATE OF THE PARTY OF THE

Fixed support for roller

ASTRALPOOL 🔨

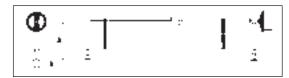
DESCRIPTION

Two flange fixing supports with adjustable height from 500-800 mm in AISI-304. Fixed to the floor with flanges. Includes 8 straps for fixing the cover.

	Code	Standard Pack	Standard weight in kg	Standard volume in m³
A set of 2 "T" brackets	07631	1	4.8	0.035
Supports in AISI-304	07629	1	7.2	0.029



Tube shown in the photo not included in supply



TECHNICAL FEATURES					
Code	A (mm)	B (mm)			
07629	500 to 800	100			

A COMMITTEE OF THE PARTY OF THE

Wall support for roller

ASTRALPOOL A

DESCRIPTION

Pair of wall fixing supports. In S.S. AISI-304. Includes 8 straps for fixing the cover.

	Code	Standard Pack	Standard weight in kg	Standard volume in m³
Supports in AISI-304	07630	1	6.6	0.087





TECHNICAL FEATURES							
Code	A (mm)	B (mm)	C (mm)				
07630	500	100	500				



Rollers



Tube shown in the photo not included in supply

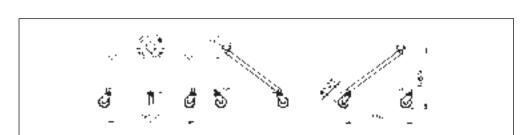
Roller supports for larger pools



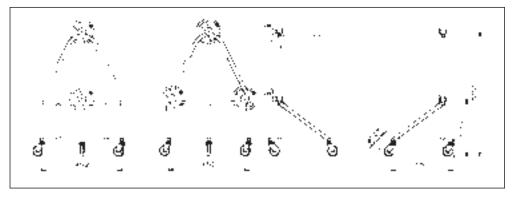
DESCRIPTION

Suitable for fixed roller pipes 07622, 07623 and 07624 or telescopic pipes 07625 and 07626, with 1, 2 or 3 rollers and steering wheels and rotating bar wheel for handling covers. Contains of 2 Stainless Steel AISI-304 structures with wheels (1 set with brakes) to move the roller. Includes 8 straps per roller.

	Code	Standard Pack	Standard weight in kg	Standard volume in m³
2 mobile supports with 1 roller pipe	15836	1	36.4	0.937
2 mobile supports with 2 roller pipes 2 mobile supports with 3 roller pipes	15835 15834	1 1	27.4 28.4	1.46 1.46



Mobile supports with 1 pipe. - Dimensions in mm.



Mobile supports with 2 and 3 roller pipes. - Dimensions in mm.

Rollers



Borna municipal model





Tube shown in the photo not included in supply

DESCRIPTION

It is intended to be installed in municipal indoor or outdoor pools of 12.5 x 25 meters maximum. It can be used for bubble or reinforced polyethylene foam covers. The distance between the roller shaft and the pool edges must be reduced as much as possible to prevent abnormal wear and tear due to the friction on the coping.

Technical features:

- 250 Nm 24V motor.
- 300 mm stainless steel shaft.
- Thermoplastic bushing with stainless steel bearing.
- Stand with a protective layer in thermoformed ABS.
- Remote control + Key.

	Code	Standard Pack	Standard weight in kg	Standard volume in m³
Mechanical kit up to 12.5 m (max. 12.5 x 25 m)	38734	-	-	-



Double municipal model



DESCRIPTION

Makes it possible to cover municipal pools up to 15 x 25 m with bubble or polyethylene foam covers. 6.03 x 25 m.

Technical features:

- 2 x 120 Nm 24V tubular motors.
- 2 aluminium shafts.
- 6 wheels.
- Remote control + Key.

	Code	Standard Pack	Standard weight in kg	Standard volume in m³
Width ≤6.03m Length ≤ 25m	41441	-	-	-
Width \leq 8.03m Length \leq 25m	41442	-	-	-

Intersup Eco

COVERS

Comparative Table

MODELS COMPARISON

Opaque covers

Maximum dimensions (m) complies with NF P90-308 standard	12.	x 6		
Maximum dimensions (m) Out of compliance with norm NF P90-308	14 x 7			
Standard overlap size	35cm all aroun	d the perimeter		
Composition	580 g/m² double-sided coated PVC fabric	580g/m² double-sided coated PVC fabric		
Colours	6			
Fixing	3 versions that comply with the NF P90-308 standard :	4 versions that comply with the NF P90-308 standard : -Version B -Version T -Version D -Version SPPE 1 version out of compliance with norm NF P90-308 : -Version G		
Cover shape = Pool shape	v	(
Finishes	Peripheral strap and triangular reinforcements at the corners	Perimeters fold joined by high frequency weld.		
Warranty (Manufacturing defect)	3 ує	ears		

Intersup Deluxe

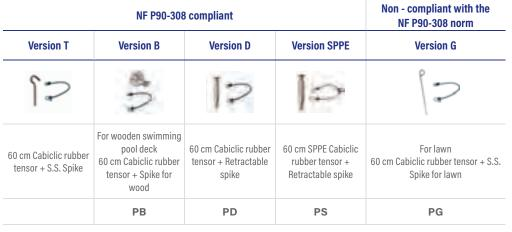


PVC Covers



Intersup Eco covers





⁵ fixations version available. Add the 2 letters for the chosen version at the end of the code. For example, Intersup Eco Fixations for wodden pool deck (version B) in Grey/Grey: Code 074691PB

	Code	Standard Pack	Standard weight in kg	Standard volume in m³
Pool type: Standard shape				
Medium grey/Medium grey	075800	-	-	-
Grey/Grey	074691	-	-	-
Beige/Beige	074694	-	-	-
Almond/Beige	074698	-	-	-
Green/Beige	074697	-	-	-
Blue/Beige	074695	-	-	-
Pool type: Non-Standard shape				
Medium grey/Medium grey	075801	-	-	-
Grey/Grey	074660	-	-	-
Beige/Beige	074701	-	-	-
Almond/Beige	074703	-	-	-
Green/Beige	074702	-	-	-
Blue/Beige	074700	-	-	-
Pool type: Freeform				
Medium grey/Medium grey	075802	-	-	-
Grey/Grey	074661	-	-	-
Beige/Beige	074725	-	-	-
Almond/Beige	074704	-	-	-
Green/Beige	074706	-	-	-
Blue/Beige	074705	-	-	-





PVC Covers



Intersup Deluxe covers



NF P90-308 compliant		Non - compliant with the NF P90-308 norm	
Version T Version B Version D		Version G	
f	8.		
Dynamometric spring + S.S. Spike	For wooden swimming pool deck Dynamometric spring + Spike for wood	Dynamometric spring + Retractable spike	For lawn Dynamometric spring + S.S. Spike for lawn
	РВ	PD	PG

⁴ fixations version available. Add the 2 letters for the chosen version at the end of the code. For example, Intersup Deluxe Fixations for wodden pool deck (version B) in Grey/Grey: Code 074662PB

	Code	Standard Pack	Standard weight in kg	Standard volume in m³
Pool type: Standard shape				
Medium grey/Medium grey	075803	-	-	-
Grey/Grey	074662	-	-	-
Beige/Beige	074726	-	-	-
Almond/Beige	074711	-	-	-
Green/Beige	074710	-	-	-
Blue/Beige	074709	-	-	-
Pool type: Non-Standard shape				
Medium grey/Medium grey	075804	-	-	-
Grey/Grey	074663	-	-	-
Beige/Beige	074727	-	-	-
Almond/Beige	074714	-	-	-
Green/Beige	074713	-	-	-
Blue/Beige	074707	-	-	-
Pool type: Freeform				
Medium grey/Medium grey	075805	-	-	-
Grey/Grey	074664	-	-	-
Beige/Beige	074728	-	-	-
Almond/Beige	074712	-	-	-
Green/Beige	074715	-	-	-
Blue/Beige	074708	-	-	-

^{*}Almond/Beige freeform not available for version B and G

Steps and others for Intersup models



	Code	Standard Pack	Standard weight in kg	Standard volume in m³
Straight stairs fixed price	05755	-	-	-
Roman stairs fixed price	05756	-	-	-
Other stairs fixed price	06219	-	-	-
Special cut pieces for stairs	03869	-	-	-
Additional nickel-plated brass eyelet	04001	-	-	-

Bar covers range

- Safety cover to prevent children under 5 from getting into the pool.
- Compliant with standard NFP 90-308.
- For in-ground pool max. 11 x 5 metres (+ ladder).
- Allow at least 30 cm on each side of the pool (e.g., pool of 10 x 5 metres, cover of 10.60 x 5.60 m).
- Can be used all year round as it protects the pool from dirt in summer and winter and diminishes the proliferation of bacteria and algae.



Tramuntana cover





- Composition: 580 g/m² PVC cloth reinforced with aluminium rods approx. every 1.50 m.
- Joint: High frequency weld.
- Edges: 6 cm double-edge welded along the whole length with anti-lift tapes inside.
- Reinforcements: Anti-abrasion PVC slides in each rod at the level of the coping.
- Fastenings: Tapes and stainless steel hooks. Cylindrical stainless steel/aluminium stakes.
- Drainage: Holes for draining rainwater across the whole width of each rod.
- Diamage. Holes for draining failtwater across the whole wid
- Rolling: 1 or 2 cranks, depending on cover size.
- Packaging: Cardboard and instruction handbook.

	Code	Standard Pack	Standard weight in kg	Standard volume in m³
Blue/Beige	40939	-	-	-
Green/Beige	40940	-	-	-
Almond/Beige	40941	-	-	-
Beige/Beige	40942	-	-	-
Medium grey / beige	099025	-	-	-



Reduction gear crank system





DESCRIPTION

A handle is used for pools smaller than 9 m and two handles for pools bigger than 9 m. The handle fits into one of the rods and will allow the cover to be rolled.





Steps for Tramuntana cover





	Code	Standard Pack	Standard weight in kg	Standard volume in m³
Fixed price straight steps	40947	-	-	-
Trim for steps	40948	-	-	-
Profile for wide steps	42411	-	-	-





Pool covers accessories

TO THE PROPERTY OF THE PARTY OF

S.S. Spike - 03994



S.S. Spike for lawn - 05732



Accessories



		Code	Standard Pack	Standard weight in kg	Standard volume in m³
S.S. Spike	Per unit	03994	_	_	_
S.S. Spike for lawn	Per unit	05732	-	-	-
Retractable cylindrical spike Retractable anchoring,	Per unit	40950	-	-	-
with spring	Per unit	03995	-	-	-
Dynamometric spring	Per unit	03996	-	-	-
1.50 m black strap for roller	Per unit	25980	-	-	-
8 mm rubber tensor 8 mm x 60 cm Cabiclic	m^2	03998	-	-	-
rubber tensor Ø 10 x 80 mm rust-proof	Per unit	03999	-	-	-
sheath	Per unit	05736	-	-	-
Complete 2 piece hole cover	Per unit	05734	-	-	-
Fixkit clip with rubber tensor	Per unit	09439	-	-	-



Retractable spike 40950



Concealable anchoring, with spring - 03995



Roller 1.50 m black strap 25980



8 mm rubber tensor 03998



60 cm Cabiclic rubber tensor 03999



Dynamometric spring 03996



25 cm Cabiclic rubber tensor 05736



Rubber tensor with hooks 05734



Fixkit clip with rubber tensor 09439



PVC FITTINGS

ASTRALPOOL 🖍

541	Fitt B-A	ctive and	Fitt Id	roflex
O 11	1100 0 7 10	otivo arra	1 166 16	1101107

542 Pressure fluid handling PVC PN-16 fittings

544 Pressure PVC valves

545 Pressure fluid handling PVC accessories

547 Filter ring manifolds for 3/4" laterals

548 Filter ring manifolds for 1" laterals

549 Diffuser filter

549 Collectors for valve manifolds

fitt b-active: resistente, flexible, seguro

FITT B-Active Flex: la nueva tecnología EVO TECH hace que la manguera flexible sea 6 veces más resistente que las otras mangueras al fenómeno de las grietas, según la norma EN ISO 3994, y la protege manteniendo inalteradas las características de elevada flexibilidad y estrecho radio de curvado.

FITT B-Active Rigid: la tecnología SHOCK WAVE hace que el tubo rígido sea 40 veces más resistente a los golpes respecto al mínimo prescrito por la norma EN ISO 1452, ideal para la instalación incluso con las temperaturas más bajas.

Las mangueras y los tubos FITT B-Active Flex & Rigid se pueden integrar perfectamente en cualquier proyecto asegurando la máxima seguridad, resistencia y duración.

bactive.fitt.com FITT.com







*FITT ofrece una garantía de 10 años y una cobertura de seguro decenal específica.









FITT B-Active Rigid









Aún más resistente a las grietas



FITT POOL & SPA SOLUTIONS

Fitt B-active RIGID











DESCRIPTION

- Mechanical and chemical performance tests were run both internally and with the collaboration of Padua University/DTG Laboratory. Test certified by TÜV (test record no. MEC16173.00).
- Complies with European Directive (EU) 10/2011 for A-B-C simulants
- Operating temperature -10°C/+60°C.
- Formula with phthalate content ≤ 0.1 %.

Tolerances comply with standard UNI EN ISO 1307: 2008. Thermoplastic products subject to deformation due to outdoor ambient temperature and retraction; longitude tolerance is $\pm\,5\%$.

TECHNICAL FEATURES						
Product	External Ø (mm)	Pressure (bar)	Pressure distribution (bar)	Drainage (m H ₂ O)	Bend radius (mm)	Ring stiffness (kN/m²)
FITT B-ACTIVE Ø50	50	6	18	9	125	34
FITT B-ACTIVE Ø63	63	4	12	9	165	22

Code	Product	External Ø (mm)	Roll length (m)	Weight (kg/roll)	Quantity (roll/pal)	Pallet dimensions (mm)
69860	FITT B-ACTIVE RIGID Ø50 25m	50	25	19	12	800x1600xH1240
69861	FITT B-ACTIVE RIGID Ø50 50m	50	50	37,5	8	800x1600xH1360
69862	FITT B-ACTIVE RIGID Ø63 25m	63	25	24,5	6	1200x1000xH1280
73443	FITT B-ACTIVE RIGID Ø63 L4 PN16	-	-	-	-	-
73444	FITT B-ACTIVE RIGID Ø63 L2 PN16	-	-	-	-	-
73445	FITT B-ACTIVE RIGID Ø50 L2 PN10	-	-	-	-	-
73446	FITT B-ACTIVE RIGID Ø50 L4 PN10	-	-	-	-	-
73447	FITT B-ACTIVE RIGID Ø50 L1,2 PN16	-	-	-	-	-
73448	FITT B-ACTIVE RIGID Ø50 L2 PN16	-	-	-	-	-
73449	FITT B-ACTIVE RIGID Ø50 L4 PN166	-	-	-	-	-
73450	FITT B-ACTIVE RIGID Ø63 L2 PN10	-	-	-	-	-
73451	FITT B-ACTIVE RIGID Ø63 L4 PN10	-	-	-	-	-
73452	FITT B-ACTIVE RIGID Ø63 L1,2 PN16	-	-	-	-	-



Fitt Idroflex





LOGISTICA	AL FEATURES							
Code	Product	External Ø (mm)	Operating pres- sure (bar)	Drainage (m H ₂ O)	Roll length (m)	Weight (kg/roll)	Quantity (roll/pal)	Pallet dimensions (mm)
69852	FITT IDROFLEX Ø25 50m	25	7	7	50	12,5	12	800x1200xH1200
69853	FITT IDROFLEX Ø32 50m	32	7	7	50	21,0	16	1200x1200xH1200
69855	FITT IDROFLEX Ø40 25m	40	5	7	25	15,5	16	1200x1200xH1200
69854	FITT IDROFLEX Ø40 50m	40	5	7	50	30,5	5	800x1200xH1200
69857	FITT IDROFLEX Ø50 25m	50	5	7	25	16	12	800x1600xH1240
69856	FITT IDROFLEX Ø50 50m	50	5	7	25	31,5	8	800x1600xH1360
69858	FITT IDROFLEX Ø63 25m	63	4	7	25	23	6	1200x1000xH1280
69859	FITT IDROFLEX Ø75 25m	75	2,5	6	25	37	3	1200x1200xH1200
69963	FITT IDROFLEX Ø75 25m	32	7	7	25	7	12	1200x800xH1360
69966	FITT IDROFLEX Ø75 25m	20	7	7	25	4	48	1200x800xH1360



PVC 90° elbow

Solvent socket



	Code	Standard Pack	Standard weight in kg	Standard volume in m³
Ø 50 mm	32588	70	8.67	0.0408
Ø 63 mm	32589	36	7.86	0.0408
Ø 75 mm	01718	21	8.6	0.0408
Ø 90 mm	01719	12	8.7	0.0408
Ø 110 mm	01720	14	17.8	0.082



PVC 45° elbow

Solvent socket



	Code	Standard Pack	Standard weight in kg	Standard volume in m³
ð 50 mm	32590	40	3.72	0.0204
Ø 63 mm	32591	20	3.56	0.0204
Ø 75 mm	01752	25	8.2	0.0408
Ø 90 mm	01753	15	8.3	0.0408
ð 110 mm	01754	16	13.8	0.082



PVC-Tee 90°

Solvent socket



	Code	Standard Pack	Standard weight in kg	Standard volume in m³
Ø 50 mm	32592	48	8,95	0.0408
Ø 63 mm	32593	30	9.73	0.0408
Ø 75 mm	01786	15	8.4	0.0408
Ø 90 mm	01787	8	7.4	0.0408
Ø 110 mm	01788	10	16.4	0.082



PVC union

Solvent socket



	Code	Standard Pack	Standard weight in kg	Standard volume in m³
Ø 50 mm	32594	60	4.48	0.0204
Ø 63 mm	32595	35	3.98	0.0204
Ø 75 mm	01878	14	3.5	0.02
Ø 90 mm	01879	18	7.6	0.0408
Ø 110 mm	01880	12	8.5	0.0408

PVC



PVC reducing bush

Solvent socket



	Code	Standard Pack	Standard weight in kg	Standard volume in m³
Ø 63 mm x 50 mm	32596	48	3.08	0.0102
Ø 75 mm x 63 mm	01928	28	2.2	0.01
Ø 75 mm x 50 mm	18685	28	3.3	0.01
Ø 90 mm x 75 mm	01929	36	5.1	0.02
Ø 90 mm x 63 mm	18687	36	6	0.02
Ø 90 mm x 50 mm	18688	36	6.4	0.02
Ø 110 mm x 90 mm	01930	16	4.3	0.02
Ø 110 mm x 75 mm	18689	16	5.1	0.02
Ø 110 mm x 63 mm	18690	16	5	0.02



PVC adaptor nipple

Solvent socket & BSP male thread



	Code	Standard Pack	Standard weight in kg	Standard volume in m³
Ø 50 mm x 40 mm x 1½"	32597	24	2.48	0.0102
Ø 63 mm x 50 mm x 2"	32598	38	5.84	0.0204
Ø 75 mm x 63 mm x 2"½	02091	24	4.7	0.02
Ø 90 mm x 75 mm x 3"	02094	12	3.6	0.02
Ø 110 mm x 90 mm x 4"	02097	6	3.8	0.02



PVC adaptor bush

Female solvent socket & BSP male thread



	Code	Standard Pack	Standard weight in kg	Standard volume in m³
Ø 50 mm x 1½"	32599	48	3.27	0.0102
Ø 63 mm x 2"	32600	50	5.60	0.0204
Ø 75 mm x 2"½	02108	24	6.1	0.02
Ø 90 mm x 3"	02109	28	11.7	0.0408
Ø 110 mm x 4"	02110	10	6.3	0.0408



PVC 3 piece union

Solvent socket



	Code	Standard Pack	Standard weight in kg	Standard volume in m³
Ø 50 mm	32601	30	5.80	0.0204
Ø 63 mm	32602	12	4.44	0.0204
Ø 75 mm	02333	16	8.7	0.0408
Ø 90 mm	02334	12	9.5	0.0408
Ø 110 mm	02335	5	7.6	0.0408



PVC 3 piece union

Female solvent socket & BSP male thread



	Code	Standard Pack	Standard weight in kg	Standard volume in m ³
Ø 50 mm x 1½"	32603	30	6.70	0.0204
Ø 63 mm x 2"	32604	12	5.24	0.0204
Ø 50 x 1"1/2 (with o-ring)	07716	30	6.9	0.02
Ø 63 x 2" (with o-ring)	07717	12	4.9	0.02



PVC ball valve PN-12 (eQUA PN12)

ASTRALPOOL 🔨



HDPE (polythene) ball seat. EPDM O-rings. "Antiblock" system.

	Code	Standard Pack	Standard weight in kg	Standard volume in m³
Ø 50 mm	41941	10	7.61	0.0204
Ø 63 mm	41942	10	11.80	0.0408



PVC ball valve (STD PN16)

ASTRALPOOL 🖍

DESCRIPTION

HDPE (polythene) ball seat. EPDM O-rings. "Antiblock" system.

	Code	Standard Pack	Standard weight in kg	Standard volume in m³
Ø 50 mm	36505	10	7.40	0.0204
Ø 63 mm	36506	10	12.70	0.0408
Ø 75 mm	36507	4	9.2	0.0408
Ø 90 mm	36508	2	7.2	0.0408
Ø 110 mm	36509	1	8.2	0.0408



PVC spring check valve

ASTRALPOOL A

DESCRIPTION

Spring in stainless steel. EPDM O-rings. Vertical or horizontal installation.

	Code	Standard Pack	Standard weight in kg	Standard volume in m³
Ø 50 mm	09015	12	7.80	0.0204
Ø 63 mm	09016	10	11.70	0.0408
Ø 75 mm	09017	4	8.5	0.0408
Ø 90 mm	09018	2	7.1	0.0408
Ø 110 mm (DN80)	09019	2	7.6	0.0408

Manual valves



Automatic valves

Phessure PVC VALVES

3-way rotary disc valve



DESCRIPTION

3-way rotary disc valve in PVC-U with rotary flap to shut off one port. Can be used in circuits where the working pressure is not above 6 bar (90 psi); includes a lever that shows the closed port.

Sizes: Ø 50-63 mm and Ø 63-75 mm. Available in manual (lever) or automatic (electric actuator) mode. Designed for use in pools and spas. The manual valve can have 2 open ports and 1 shut off, 3 open ports or a partial adjustable opening, whilst the electric actuator can be turned from 90° to 180° and has a 220 VAC or 24 VAC connection.

	Code	Standard Pack	Standard weight in kg	Standard volume in m³
3-way rotary disc valve solvent socket				
Manual Ø 63-75 mm	41862	4	4.04	0.041
Manual Ø 50-63 mm	15765	8	5.2	0.041
Automatic Ø 50-63 mm. 220 VAC (180°)	41863	1	1.4	0.041
Automatic Ø 63-75 mm. 220 VAC (180°)	59959	1	1.85	0.041
Automatic Ø 50-63 mm. 24 VAC (180°)	45866	1	1.4	0.041
Automatic Ø 63-75 mm. 24 VAC (180°)	59960	1	1.85	0.041
Automatic Ø 63-75 mm. 220 VAC (90°)	41864	1	1.85	0.041
Automatic Ø 63-75 mm. 24 VAC (90°)	43730	1	1.85	0.041

^{*} Ask Cepex Catalogue for automatic ball valves codes

PRESSURE FLUID HANDLING PVC ACCESSORIES

PVC pipe PN-10





	Code	Standard Pack	Standard weight in kg	Standard volume in m³
Ø 40 mm	02708	5 m	_	_
Ø 50 mm	02709	5 m	45.0	1.14
Ø 63 mm	02710	6 m	72.0	1.40
Ø 75 mm	02711	6 m	-	-
Ø 90 mm	02712	6 m	-	-
Ø 110 mm	02713	6 m	-	-
Ø 125 mm	02714	6 m	-	-
Ø 140 mm	02715	6 m	-	-
Ø 160 mm	02716	6 m	-	-
Ø 180 mm	02717	6 m	-	-
Ø 200 mm	02718	6 m	-	-
Ø 250 mm	02719	6 m	-	-
Ø 315 mm	02720	6 m	-	-





Semi-rigid hose



DESCRIPTION

Made of PVC to glue to pressure fittings using PVC adhesive grey colour.

	Code	Standard Pack	Standard weight in kg	Standard volume in m³
Ø 16 mm	34587	25 m	3,2	0.030
Ø 16 mm	34586	50 m	6.2	0.040
Ø 20 mm	30754	25 m	4.0	0.040
Ø 20 mm	28570	50 m	9.1	0.060
Ø 25 mm	30755	25 m	6.0	0.050
Ø 25 mm	28571	50 m	11.0	0.042
Ø 32 mm	30756	25 m	9.6	0.070
Ø 32 mm	28572	50 m	16.7	0.065
Ø 40 mm	30757	25 m	12.3	0.110
Ø 40 mm	28573	50 m	23.0	0.109
Ø 50 mm	30758	25 m	18.4	0.150
Ø 50 mm	28574	50 m	37.0	0.178
Ø 63 mm	28575	25 m	49.5	1.140
Ø 75 mm	34588	25 m	33.3	0.300

Integves LTCoppin

PVC Solvent

ASTRALPOOL 🔨

	Code	Standard Pack	Standard weight in kg	Standard volume in m³
0.125 l	54740	28	4.7	0.026
0.5 l	02432	15	8.1	0.026
11	02431	12	11.0	0.036



PVC Glue

ASTRALPOOL A

	Code	Standard Pack	Standard weight in kg	Standard volume in m³
0,25 l	02429	30	10.0	0.024
0,50	02427	15	8.0	0.026
11	02426	12	13.0	0.036
0.50 I with paint brush	09043	-	-	-
1 I with paint brush	09044	-	-	-



PVC Cleaner



DESCRIPTION

Liquid cleaner specially adequate for cleaning and degreasing pipes, coupling sockets and other PVC rigid fittings before gluing them together, and for removing excess glue.

	Code	Standard Pack	Standard weight in kg	Standard volume in m³
Cleaner 500 ml	57685	-	-	-
Cleaner 1000 ml	57687	-	-	-

TTINGS



Blue Adhesive

extra quick drying for flexible and rigid PVC pipes



DESCRIPTION

For large diameter pressure pipes. Slow setting time, allowing correct positioning of the fittings and perfect cementation.

Supplied with brush.

	Code	Standard Pack	Standard weight in kg	Standard volume in m ³
250 ml	56217	36	11.18	0.02
500 ml	56218	24	13.50	0.02
1000 ml	56221	12	12.90	0.02



Blue Adhesive

extra quick drying for flexible and rigid PVC pipes



DESCRIPTION

Special for pools. For use in pool installations. Its high Gel composition and covering capacity gives perfect cementation. Supplied with brush.

	Code	Standard Pack	Standard weight in kg	Standard volume in m³
250 ml	57680	36	11.20	0.02
500 ml	57682	24	13.50	0.02
1000 ml	57683	12	12.90	0.02



FILTER RING MANIFOLDS FOR 3/4" LATERALS

8 lateral ring manifold



DESCRIPTION

Made of PVC, inner Ø 50 mm. For 3/4" collector arms.

_	Code	Standard Pack	Standard weight in kg	Standard volume in m³
	00624	12	4.0	0.017

12 lateral ring manifold



DESCRIPTION

Made of PVC, inner Ø 63 mm. For 3/4" collector arms.

Code	Standard Pack	Standard weight in kg	Standard volume in m³	
00625	6	3.0	0.310	



Percenten .

3/4" laterals



DESCRIPTION

0.3 mm slots.

	Code	Standard Pack	Standard weight in kg	Standard volume in m³
Length 225 mm	00626	50	2.0	0.017
Length 160 mm	00627	50	2.0	0.017
Length 110 mm Length 100 mm (extensions)	00628 00629	50 50	2.0 2.0	0.008 0.008

Bush coupling

ASTRALPOOL 🔨

DESCRIPTION

For laterals. In PVC.

	Code	Standard Pack	Standard weight in kg	Standard volume in m³
Inside threading ¾"	00630	50	2.0	0.003



FILTER RING MANIFOLDS FOR 1" LATERALS

8 lateral ring manifold

ASTRALPOOL A

DESCRIPTION

Made of PVC, inner Ø 50 mm. For 1" collector arms.

Code	Standard Pack	Standard weight in kg	Standard volume in m³
06433	12	4.0	0.017

12 lateral ring manifold

ASTRALPOOL 🖍

DESCRIPTION

Made of PVC, inner Ø 63 mm. For 1" collector arms.

 Code	Standard Pack	Standard weight in kg	Standard volume in m³
06434	6	3.0	0.310

volume ³

1" laterals



ASTRALPOOL A

DESCRIPTION

0.3 mm slots.

	Code	Standard Pack	Standard weight in kg	Standard volume in m³
Length 225 mm	06435	50	2.0	0.017
Length 160 mm	06436	50	2.0	0.017
Length 110 mm	06437	50	2.0	0.008
Length 100 mm (extensions)	06438	50	2.0	0.008



Bush coupling

ASTRALPOOL A

DESCRIPTION

For laterals. In PVC.

	Code	Standard Pack	Standard weight in kg	Standard volume in m³
Inner threading 1"	06439	-	-	-



For Ø 50 mm pipe





Code	Standard Pack	Standard weight in kg	Standard volume in m³
00645	6	1.0	0.009

For Ø 63 mm pipe



 Code	Standard Pack	Standard weight in kg	Standard volume in m³
00646	6	2.0	0.023

COLLECTORS FOR VALVE MANIFOLDS

Collector pipe for valve manifold





DESCRIPTION

Made of PVC. Inlet connections, inner Ø 50 mm and 63 mm. Outlet connections Ø 50 and 63 mm.

	Code	Standard Pack	Standard weight in kg	Standard volume in m³
Connections Ø 50 mm	31877	1	-	-
Connections Ø 63 mm	34407	1	-	-



POOLS

P I S C I N E LAGHETTO

- 552 ABOVE GROUND POOLS PLAYA
- 554 Playa MINIPOOL
- 555 Playa HEATING & BUBBLES
- 556 Playa LIVING
- 559 Playa accessories
- 560 ABOVE GROUND POOLS PLAYA
 TWIN
- 562 ABOVE GROUND POOLS DOLCE
 - 566 Dolcevita RATTAN
 - 568 Dolcevita DIVA
 - 570 Dolcevita DIVA LTI
 - 572 Dolcevita NAKED
 - 574 Dolcevita accessories

- 581 ABOVE GROUND POOLS DIVINA
- 583 DIVINA INFINITY model
- 585 DIVINA model
- 587 ABOVE GROUND POOLS POP!
 - 593 POP! and CRYSTAL POP!
- 594 POP! accessories
- 597 ABOVE GROUND POOLS -

CLASSIC




599 INOXPOOL

599 Inoxpool

PLAYA

PLAYA is an elegant mini-pool created from the great Italian design.

The gentle hydromassage, the heated water, the pleasantness of the hand woven fibers, invite you to relax in total wellness and allow you to enjoy it both indoors and outside the house. Playa Living is the evolution of Playa model with its soft cushions; it becomes a relaxing oasis, a real "lounge" that decorates the interior of the house or outdoor spaces.









POOLS

ABOVE GROUND POOLS - PLAYA



Pool liner



Playa skimmer



LED spotlight



Air massage



High strength liner in durable polyester and polymer. White color.

STRUCTURE

side) and zinc magnesium steel S250GD ZM310 powder coated (ZSMV-TEC).

AESTHETIC FINISHES

Wicker exterior panels on aluminum frame. Colors: Laghetto white or grey.

FILTRATION SYSTEM

Laghetto exclusive filtration system and water treatment. Filtration system composed of: Structure made of stainless steel (skimmer One wall skimmer complete with prefilter, 2 cartridge filters (1 spare part) and pump.

> Included: suction plate and brush for bottom cleaning.

LED SPOTLIGHT

Small, white, LED spotlight. High brightness spotlight.

AIR MASSAGE

Air massage with bubbles. Only for versions Playa HYDRO & HEATER and Playa Twin.

HEATING

Water heating. Only for versions Playa HYDRO & HEATER and Playa Twin.

Sunbed



SUNBED (optional)

Nautical Sky fabric finish available in several colors.

Colors: natural, brown, grey, water.

Playa Living elements



PLAYA LIVING ELEMENTS

Playa Living elements with aluminium structure and wicker panels. Available in several sizes and also with reclinable backrest. Matching cushions with nautical Sky fabric finish.



POOL WARRANTY: 5 YEARS

GARANZIA PISCINA: 5 ANNI GARANTIE BASSIN: 5 ANS

ACCESSORIES WARRANTY: 2 YEARS GARANZIA ACCESSORI: 2 ANNI

SAUNAL ADVICE.



Description	Total dimensions (W x L x H) cm		Water volume Litres	Packaging dimensions	Total gross weight Kg	N. pallets	Color panel model	Laghetto reference	Code					
MiniPool Version. Playa 1 - 220 x 220.	220x220x70	180x140x55	1200 80x230x h1	1200	.140).FF 1900	100:140:FF 1200 0	00v220v h150	200 00,220, 5150	0v020v h150 157	157	, ,	PLAYA1 WHITE	KITDVPLA1BIBI1G	67339
SINGLE CASE STRUCTURE - WHITE POOL LINER - 12 V FILTRATION SYSTEM WITH WALL SKIMMER - LED SPOT - WICKER PANELS	220x220x70	100x140x33		8UXZ3UX NI5U	157	ı	PLAYA1 GREY	KITDVPLA1BIGR1G	69349					
MiniPool Version. Playa 2 - 320 x 220	220,/220,-72	100/240/55			102	1	PLAYA2 WHITE	KITDVPLA2BIBI1G	67341					
SINGLE CASE STRUCTURE - WHITE POOL LINER - 12 V FILTRATION SYSTEM WITH WALL SKIMMER - LED SPOT - WICKER PANELS	220x320x70 180x240x55	JX55 2000	2000 80x230x h170	70 183	83 1	PLAYA2 GREY	KITDVPLA2BIGR1G	69351						

POOL WARRANTY: 5 YEARS. ACCESSORIES WARRANTY: 2 YEARS.

Playa model HEATING & BUBBLES version







Description	Total dimensions (W x L x H) cm	Water dimensions (W x L x H) cm	Water volume Litres	Packaging dimensions	Total gross weight Kg	N. pallets	Color panel model	Laghetto reference	Code
Heating & bubbles version. Playa 1 - 220 x 220. SINGLE CASE STRUCTURE -	220x220x70	180x140x55	1200	80x230x h150	172	1	PLAYA1 WHITE	KITDVPLARBIBIBIIG	67343
WHITE POOL LINER - FILTRATION SYSTEM - HEATER AND AIR HYDROMASSAGE - LED SPOT - ISOTHERMIC COVER - WICKER PANELS	ZZOXZZOXIO	1000140000	1200	00,230,71130	172	1	PLAYA1 GREY	KITDVPLARB1BIGR1G	69352
Heating & bubbles version. Playa 2 - 320 x 220. SINGLE CASE STRUCTURE -	220x320x70	180x240x55	2000	80x230x h180	198	1 -	PLAYA2 WHITE	KITDVPLARB2BIBI1G	67345
WHITE POOL LINER - FILTRATION SYSTEM - HEATER AND AIR HYDROMASSAGE - LED SPOT - ISOTHERMIC COVER - WICKER PANELS	2208320870	1003240355	2000	00.00.00.00.00.00.00.00.00.00.00.00.00.	130		PLAYA2 GREY	KITDVPLARB2BIGR1G	69354
Heating & bubbles version. Playa 3 - 420 x 220. SINGLE CASE STRUCTURE -	220x420x70	180x340x55	3000	80x230x h180	h180 213 1		PLAYA3 WHITE	KITDVPLARB3BIBI1G	69363
WHITE POOL LINER - FILTRATION SYSTEM - HEATER AND AIR HYDROMASSAGE - LED SPOT - ISOTHERMIC COVER - WICKER PANELS	L LINER - System - Heater and air hydromassage -		PLAYA3 GREY	KITDVPLARB3BIGR1G	69364				

POOL WARRANTY: 5 YEARS. ACCESSORIES WARRANTY: 2 YEARS.

Playa LIVING



PLAYA LIVING

Playa Living is the evolution of Playa model with its soft cushions; it becomes a relaxing oasis, a real "lounge" that decorates the interior of the house or outdoor spaces.

PLAYA LIVING ELEMENTS

Playa Living elements with aluminium structure and wicker panels. Available in several sizes and also with reclinable backrest. Matching cushions with nautical Sky fabric finish.



AVAILABLE COLORS

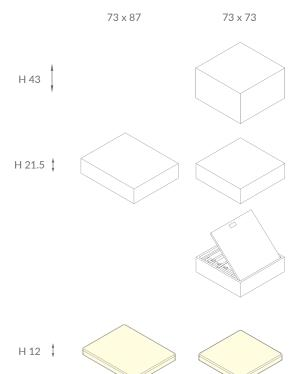
Handwoven fiber





grey - GR

AVAILABLE DIMENSIONS (CM)





Nautical Sky fabric cushions







brown - B

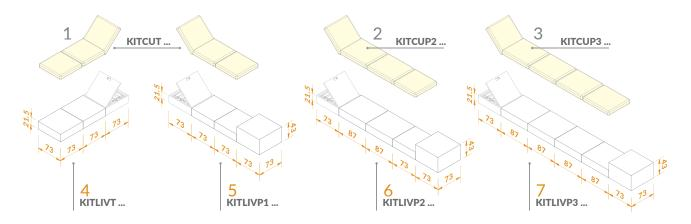
PLAYA LIVING Elements kit and cushions kit

LAGHETTO

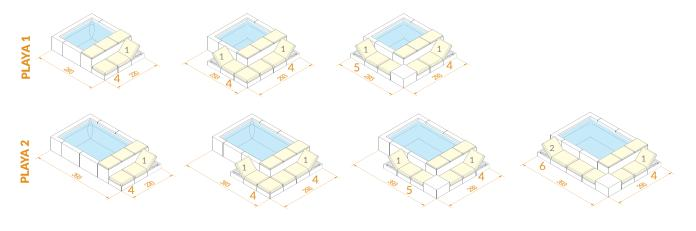


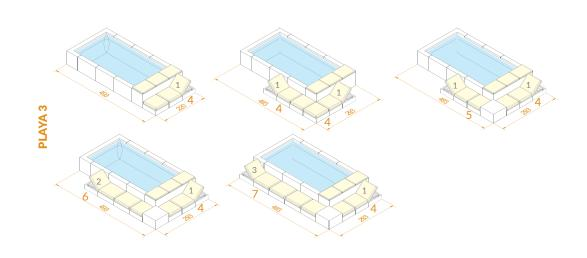
PLAYA LIVING

PLAYA LIVING - ELEMENTS KITS / CUSHIONS KITS



CONFIGURATIONS EXAMPLES







ABOVE GROUND POOLS - PLAYA

PLAYA LIVING Elements kit and cushions kit





PLAYA LIVING

Description	Total dimensions (W x L x H) cm	Total gross weight Kg	Number of packages	Color model	Laghetto reference
kit Living for Playa (all sizes) short side - Laghetto White	220x73 h.21,5	21	3	Laghetto White	KITLIVTB
kit Living for Playa (all sizes) short side - Grey	220x73 h.21,5	21	3	Grey	KITLIVTG
kit Living for PLAYA 1 - Laghetto White	293x73 h.21,5 / h.43	29	4	Laghetto White	KITLIVP1B
kit Living for PLAYA 1 - Grey	293x73 h.21,5 / h.43	29	4	Grey	KITLIVP1G
kit Living for PLAYA 2 - Laghetto White	394x73 h.21,5 / h.43	38	5	Laghetto White	KITLIVP2B
kit Living for PLAYA 2 - Grey	394x73 h.21,5 / h.43	38	5	Grey	KITLIVP2G
kit Living for PLAYA 3 - Laghetto White	494x73 h.21,5 / h.43	47	6	Laghetto White	KITLIVP3B
kit Living for PLAYA 3 - Grey	494x73 h.21,5 / h.43	47	6	Grey	KITLIVP3G
kit cushions for Living Playa short side (KITLIVT) / PLAYA 1 (KITLIVP1) - Natural	≈ 219x73 h.12	6	3	Natural	KITCUTN
kit cushions for Living Playa short side (KITLIVT) / PLAYA 1 (KITLIVP1) - Water	≈ 219x73 h.12	6	3	Water	KITCUTW
kit cushions for Living Playa short side (KITLIVT) / PLAYA 1 (KITLIVP1) - Brown	≈ 219x73 h.12	6	3	Brown	KITCUTB
kit cushions for Living Playa short side (KITLIVT) / PLAYA 1 (KITLIVP1) - Grey	≈ 219x73 h.12	6	3	Grey	KITCUTG
kit cushions for Living PLAYA 2 (KITLIVP2) - Natural	≈ 320x73 h.12	10	4	Natural	KITCUP2N
kit cushions for Living PLAYA 2 (KITLIVP2) - Water	≈ 320x73 h.12	10	4	Water	KITCUP2W
kit cushions for Living PLAYA 2 (KITLIVP2) - Brown	≈ 320x73 h.12	10	4	Brown	KITCUP2B
kit cushions for Living PLAYA 2 (KITLIVP2) - Grey	≈ 320x73 h.12	10	4	Grey	KITCUP2G
kit cushions for Living PLAYA 3 (KITLIVP3) - Natural	≈ 421x73 h.12	16	5	Natural	KITCUP3N
kit cushions for Living PLAYA 3 (KITLIVP3) - Water	≈ 421x73 h.12	16	5	Water	KITCUP3W
kit cushions for Living PLAYA 3 (KITLIVP3) - Brown	≈ 421x73 h.12	16	5	Brown	KITCUP3B
kit cushions for Living PLAYA 3 (KITLIVP3) - Grey	≈ 421x73 h.12	16	5	Grey	KITCUP3G

Playa accessories

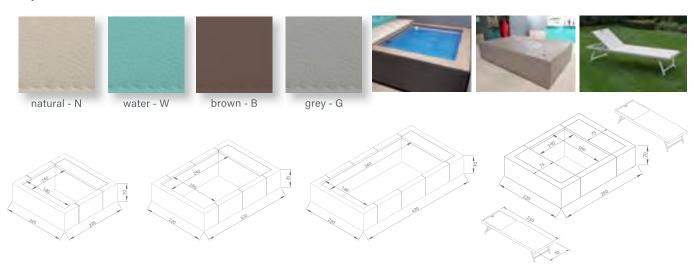
LAGHETTO



PLAYA PLAYA Twin

Description	Packaging dimensions	Total gross weight Kg	Number of packages	Laghetto reference	Code
Playa 1 - 220x220 cm - standard cover	56x56x27	9	1	CODVPLA1	67346
Playa 2 - 220x320 cm - standard cover	56x56x27	11	1	CODVPLA2	67348
Playa 3 - 220x420 cm - standard cover	56x56x27	12	1	CODVPLA3	69408
Playa Twin - 220x290 cm - standard cover	56x56x27	12	1	COPLATW1	
Playa cushion Nautical Sky fabric finish - natural color	60x70x h25	3	1	DVPLALPSN	67347
Playa cushion Nautical Sky fabric finish - water color	60x70x h25	3	1	DVPLALPSW	68616
Playa cushion Nautical Sky fabric finish - brown color	60x70x h25	3	1	DVPLALPSB	69405
Playa cushion Nautical Sky fabric finish - grey color	60x70x h25	3	1	DVPLALPSG	69407
Playa Twin cushion - Nautical Sky fabric finish - natural color	70x70x25	6	1	PLATWCUSN	
Playa Twin cushion - Nautical Sky fabric finish - grey color	70x70x25	6	1	PLATWCUSG	
Playa 1 / Playa Twin isothermic foldable cover	60x70x h50	2	1	COGIDVPLA11G	70889
Playa 2 isothermic foldable cover	60x70x h50	2	1	COGIDVPLA21G	70890
Playa 3 isothermic foldable cover	60x70x h50	3	1	COGIDVPLA31G	70891
Relax sun lounger with tilting backrest and foldable legs. 70 x 210 x 40 cm Laghetto white color	72x210x10	13	1	PLATWLRB	
Relax sun lounger with tilting backrest and foldable legs. 70 X 210 x 40 cm Grey colorlegs.	72x210x10	13	1	PLATWLRG	

Sky Nautical fabric finish



PLAYA 1		PLAYA 2	PLAYA 3	PLAYA TV		VIN.	
Model	Вох	Water size (m)	General dimensions (m)	Water height (cm)	Total height (cm)	Volume (I)	
PLAYA1	1	1.40 x 1.80	2.20 x 2.20	55	70	1200	
PLAYA2	1	2.40 x 1.80	3.20 x 2.20	55	70	2000	
PLAYA3	1	3.40 x 1.80	4.20 x 2.20	55	70	3000	
PLAYA TWIN	2	1.40 X 1.80	2.20 X 2.90	55	70	1200	

ABOVE GROUND POOLS - PLAYA TWIN


PLAYAtwin

Playa Twin is the new concept of a design mini-pool, created by the italian style and elegance. This version is enriched with a double sunbathing area over the two twin lockers, and two deck chairs that can become the cover of the mini-pool itself, when not used.

The rattan panels are proposed in two colors, Laghetto White and Grey and it is equipped with heather and bubbles system.

FEATURES

- ▶ Size: ONLY 1 SIZE only heater and Bubbles version
- ▶ Color: Laghetto White.
- ▶ Filtration: cartridge and wall skimmer



Description	Laghetto reference	Code
PLAYA TWIN - two-cases structure - white pool liner Filtration System - Heater and air hydromassage - led spot - isothermic cover Wicker Panels (Laghetto White) - n. 2 relax sun loungers (laghetto White)	KITPLATWIBIBI	-
PLAYA TWIN - two-cases structure - white pool liner Filtration system - Heater and air hydromassage - led spot - isothermic cover Wicker Panels (Grey) - n. 2 relax sun loungers (Grey)	KITPLATW1BIGR	-






Dolor Vita

A pool that looks good in any environment and that you can build even where a traditional inground swimming pool can't be placed.

Dolcevita is the most fashionable and desirable pool for those people who search something to stand out and who setup a space dedicated to the pleasure and the family relaxation.



DIVA - R	DIVA - RATTAN										
MOD.	WATER SIZE (m)	TOTAL ENCUMBRANCE (m)	WATER HEIGHT (m)	TOTAL HEIGHT (m)	VOLUME (m³)						
24	2 x 4	2.4 x 4.4	1.2	1.3	9.6						
25	2 x 5	2.4 x 5.4	1.2	1.3	12						
35	3 x 5	3.4 x 5.4	1.2	1.3	18						
36	3 x 6	3.4 x 6.4	1.2	1.3	21.6						
37	3 x 7	3.4 x 7.4	1.2	1.3	25.2						
48	4 x 8	4.4 x 8.4	1.2	1.3	38.4						
49	4 x 9	4.4 x 9.4	1.2	1.3	43.2						
510	5 x 10	5.4 x 10.4	1.2	1.3	60						

DIVA LTI	DIVA LTI - DIVINA (only in size 35, 36, 37, 48)									
MOD.	WATER SIZE (m)	TOTAL ENCUMBRANCE (m)	WATER HEIGHT (m)	TOTAL HEIGHT (m)	VOLUME (m³)					
35	3 x 5	3.4 x 6.1	1.2	1.3	18					
36	3 x 6	3.4 x 7.1	1.2	1.3	21.6					
37	3 x 7	3.4 x 8.1	1.2	1.3	25.2					
48	4 x 8	4.4 x 9.1	1.2	1.3	38.4					
49	4 x 9	4.4 x 10.10	1.2	1.3	43.2					

ABOVE GROUND POOLS - DOLCEVITA



FEATURES:


Dolcevita renews the world of above-ground pools thanks to a sound technology Laghetto which is on the market for over 40 years, and its innovative and graceful design.

Dolcevita can adapt to the needs of a changing family, allowing thoughts, repositioning, moving, resale.

Its versatility allows easy and quick installation even in areas with seasonal permits only.

Dolcevita provides a recirculating and filtration system which enables the highest quality and hygiene of the water purity. Dolcevita comes up in many different models: Rattan, Diva, Diva LTI and Naked, with high quality materials that ensure long time use.

Structure



Pool liner



Plastic Wood Coping (RATTAN line)



TRELLIS PILLARS

S250GD ZM310 powder coated structure with stainless steel piece of support.

TRELLIS SPARS

Stainless steel and zinc magnesium steel S250GD ZM310 powder coated.

NUTS AND BOLTS

Stainless steel with anti-grip nuts.



Stainless steel and zinc magnesium steel Made of PVC coated polyester fabric membrane it is incredibly strong (it easily passes DIN 53354 test up to traction of 430 Kg on 5 cm), it is treated with a special coating that prevents dirt from attaching to exposed areas and provides protection against damage caused by UV light to be very durable.

DOLCEVITA TOPRAIL FINISH

Rattan (and Naked) toprail finish is a dedicated composite wood made for us exclusively by Plastic Wood. Diva and Diva LTI toprail finish is integrated in the design of the special wicker panel.





Warranty on the pool (liner + structural parts) is 5 years, warranty on all the other accessories included in the kit is 2 years.






Diva panel



Dolcevita Diva ladder



Laghetto Led Spot



Vacuum cleaner



DOLCEVITA PANELS

Dolcevita finish is available in 2 different The Dolcevita finishes have two panels options: wicker with wicker corner pieces for the Rattan line, or the exclusive solution created for the DIVA line, where the Viro wicker panels also cover the top rail of the structure.

DOLCEVITA LADDERS

different kinds of ladder to access to the pool.

Rattan (and Naked) kit include a ladder with the liftable external. Diva and Diva LTI kit has a dedicated luxury ladder.

A plexiglass safety kit is available on this model to prevent access to the pool.

LED SPOT LIGHTS

Every Dolcevita, no matter what finish, comes standard with Laghetto Led spot

These led spot lights have a peerless luminous efficiency, very low power consumption (less than 8 W) and an unmatched durability.

VACUUM CLEANER

Every Dolcevita Pool kit also include a vacuum cleaner (pipe length varies according to the pool size and the number of skimmers).

Dolce Vita



AstralPool sand filters



Winter cover



Summer cover



SAND FILTRATION SYSTEMS

The technical partnership between Winter cover LSP co Piscine Laghetto and AstralPool introduces the 10 and 15 mc/h sand filters in all swimming pool kits.

WINTER COVER (optional)

Winter cover LSP complete with elastic cords and fixations

SUMMER COVER (optional)

Isothermic summer cover for Dolcevita.



SWIM JET SYSTEM (optional)

Counter-current swimming system integrated in the technical compartment. Available for Dolcevita DIVA LTI and DIVINA. To be ordered in combination with the pool kit where it has to be installed. Cannot be ordered individually.



7 JETS HYDROMASSAGE KIT (optional)

Hydromassage kit integrated in the technical compartment. Available for Dolcevita models: Rattan, Diva, Diva LTI and Divina. Only for pools with short side 3 or 4 m. To be ordered in combination with the pool kit where it has to be installed. Cannot be ordered individually.

DOLCEVITA Rattan model





1 Internal structure


2 Pool liner



Dolcevita Composite Wood Top Edge



Exterior panels: handwoven fiber



Filtration System (as in the diagram) attention: the filtration system doesn't include the electrical panel.



4

Hight brightness LED spotlight:
1 Spot until model 36,
2 Spots from model 37 until model 510
(standard placement - see page 580).



ATTENTION: ONLY AVAILABLE AS COMPLETE KIT - HALF-METER MEASURES NOT AVAILABLE.

7 Vacuum cleaner system.

8

Wooden panel supports and wicker corner pieces.

9

Overflow system.

10

Dolcevita safety ladder.



POOL KIT

=

1+2+3+4+5+6+7+8+9+10



WICKER PANELS AND CORNER PIECES AVAILABLE IN TWO COLORS: COFFEE OR GREY, POOL LINER (COLOR CHOICE: SAND OR WHITE)

x =

BICF (white liner and coffee panels)

BIGR (white liner and grey panels)

BECF (beige liner and coffee panels)

BEGR (beige liner and grey panels)

PISC

DOLCEVITA Rattan model





Laghetto model	Description	Total dimensions (W x L x H) cm	Water dimensions (W x L x H) cm	Water volume Litres	Packaging dimensions	Total gross weight Kg	Laghetto reference	Code
RATTAN 24	Swimming pool 2 x 4 m DOLCEVITA Rattan with sand filter 10 m ³ / h, 1 LED spotlight	240x440	200x400x120	9,600	1 pallet: 100 x 130 x 240 h	357	KITDVC24xS10R	2410 X
RATTAN 25	Swimming pool 2 x 5 m DOLCEVITA Rattan with sand filter 10 m³ / h, 1 LED spotlight	240x540	200x500x120	12,000	1 pallet: 100 x 130 x 240 h	386	KITDVC25xS10R	2510X
RATTAN 35	Swimming pool 3 x 5 m DOLCEVITA Rattan with sand filter 10 m³ / h, 1 LED spotlight	340x540	300x500x120	18,000	1 pallet: 100 x 130 x 240 h	432	KITDVC35xS10R	3510X
RATTAN 36	Swimming pool 3 x 6 m DOLCEVITA Rattan with sand filter 10 m³ / h, 1 LED spotlight	340x640	300x600x120	21,600	2 pallets: 100 x 130 x 200 h 100 x 120 x 110 h	565	KITDVC36xS10R	3610 X
RATTAN 37	Swimming pool 3 x 7 m DOLCEVITA Rattan with sand filter 10 m³ / h, 2 LED spotlights	340x740	300x700x120	25,200	2 pallets: 100 x 130 x 240 h 100 x 120 x 135 h	575	KITDVC37xS10R	3710 X
RATTAN 48	Swimming pool 4 x 8 m DOLCEVITA Rattan with sand filter 10 m³ / h, 2 LED spotlights	440x840	400x800x120	38,400	2 pallets: 100 x 130 x 240 h 100 x 120 x 140 h	645	KITDVC48xS10R	4810 X
RATTAN 49	Swimming pool 4 x 8 m DOLCEVITA Rattan with sand filter 15 m³ / h, 2 LED spotlights	440x940	400x900x120	43,200	2 pallets: 100 x 130 x 240 h 100 x 120 x 200 h	720	KITDVC49xS15R	4915 X
RATTAN 510	Swimming pool 5 x 10 m DOLCEVITA Rattan with sand filter 15 m ³ / h, 2 LED spotlights	540x1040	500x1000x120	60,000	2 pallets: 100 x 130 x 240 h 100 x 120 x 210 h	860	KITDVC510xS15R	51015 X

Substitute $\boldsymbol{\mathbf{X}}$ for the following 4 letters, according to the desired color combination:

BIGF white liner and coffee panels
BIGR white liner and grey panels
BECF beige liner and coffee panels
BEGR beige liner and grey panels

ABOVE GROUND POOLS - DOLCEVITA

DOLCEVITA DIVA model





1 Internal structure

2 Pool liner



beige

Panels with integrated top edge



Laghetto white grey

POOL KIT

=

1 + 2 + 3 + 4 + 5 + 6 + 7 + 8 + 9



ATTENTION: ONLY AVAILABLE AS COMPLETE KIT. HALF-METER MEASURES NOT AVAILABLE.

3

Filtration System (as in the diagram) attention: the filtration system doesn't include the electrical panel.



AstralPool sand filters

4

Hight brightness LED spotlight:
1 Spot until model 36,
2 Spots from model 37 until model 510
(standard placement - see page 580).

6
Vacuum cleaner system.

7

Wooden & steel panels-supports.

8

Overflow system.

9

Luxury ladder specific for Diva version.





PANELS AND TOP EDGE INTEGRATED IN ONE PIECE MADE OF WICKER. AVAILABLE IN TWO COLORS: GREY OR LAGHETTO WHITE.

POOL LINER (COLOR CHOICE: SAND OR WHITE)

x =

BIGR (white liner and grey panels)

BIBI (white liner and Laghetto white panels)

BEGR (beige liner and grey panels)

BEBI (beige liner and Laghetto white panels)

LAGHETTO

DOLCEVITA DIVA model





Laghetto model	Description	Total dimensions (W x L x H) cm	Water dimensions (W x L x H) cm	Water volume Litres	Packaging dimensions cm	Total gross weight Kg	Laghetto reference	Code
DIVA 24	Swimming pool 2 x 4 m DOLCEVITA Diva with sand filter 10 m ³ / h, 1 LED spotlight	240x440	200x400x120	9,600	2 pallets: 100 x 130 x 240 h 100 x 120 x 120 h	332	KITDVC24XS10D	D24 <mark>X</mark> S10
DIVA 25	Swimming pool 2 x 5 m DOLCEVITA Diva with sand filter 10 m³ / h, 1 LED spotlight	240x540	200x500x120	12,000	2 pallets: 100 x 130 x 240 h 100 x 120 x 120 h	356	KITDVC25XS10D	D25XS10
DIVA 35	Swimming pool 3 x 5 m DOLCEVITA Diva with sand filter 10 m³ / h, 1 LED spotlight	340x540	300x500x120	18,000	2 pallets: 100 x 130 x 240 h 100 x 120 x 180 h	389	KITDVC35XS10D	D35XS10
DIVA 36	Swimming pool 3 x 6 m DOLCEVITA Diva with sand filter 10 m³ / h, 1 LED spotlight	340x640	300x600x120	21,600	2 pallets: 100 x 130 x 240 h 100 x 110 x 180 h	435	KITDVC36XS10D	D36XS10
DIVA 37	Swimming pool 3 x 7 m DOLCEVITA Diva with sand filter 10 m ³ / h, 2 LED spotlights	340x740	300x700x120	25,200	2 pallets: 100 x 130 x 240 h 100 x 110 x 190 h	472	KITDVC37XS10D	D37XS10
DIVA 48	Swimming pool 4 x 8 m DOLCEVITA Diva with sand filter 10 m³ / h, 2 LED spotlights	440x840	400x800x120	38,400	2 pallets: 100 x 130 x 250 h 100 x 120 x 190 h	636	KITDVC48XS10D	D48XS10
DIVA 49	Swimming pool 4 x 9 m DOLCEVITA Diva with sand filter 15 m³ / h, 2 LED spotlights	440x940	400x900x120	43,200	2 pallets: 100 x 130 x 240 h 100 x 120 x 220 h	680	KITDVC49XS15D	D49XS15
DIVA 510	Swimming pool 5 x 10 m DOLCEVITA Diva with sand filter 15 m³ / h, 2 LED spotlights	540x1040	500x1000x120	60,000	3 pallets: 100 x 130 x 170 h 100 x 120 x 170 h 100 x 120 x 220 h	750	KITDVC51 <mark>0X</mark> S15D	D510XS15

Substitute \mathbf{X} for the following 4 letters, according to the desired color combination:

BIGR white liner and grey panels

BIBI white liner and Laghetto white panels

BEGR beige liner and grey panels

BEBI beige liner and Laghetto white panels

DOLCEVITA DIVA LTI model






Internal structure


2 Pool liner





Panels with integrated top edge





POOL KIT

1 + 2 + 3 + 4 + 5 + 6 + 7 + 8 + 9



ATTENTION: ONLY AVAILABLE AS COMPLETE KIT - HALF-METER MEASURES NOT AVAILABLE.

CAUTION: THE EQUIPMENT ROOM IS NOT LOADBEARING.
NO PERSONS ALLOWED ON IT.

3

Filtration System (as in the diagram) attention: the filtration system doesn't include the electrical panel.



AstralPool sand filters

4

4
Hight brightness LED spotlight:
1 Spot until model 36,
2 Spots from model 37 until model 510
(standard placement - see page 580).

6

Vacuum cleaner system.

7

Wooden & steel panels-supports.

8

Overflow system.

9

Luxury ladder specific for Diva version.





PANELS AND TOP EDGE INTEGRATED IN ONE PIECE MADE OF WICKER. AVAILABLE IN TWO COLORS: GREY OR LAGHETTO WHITE. POOL LINER (COLOR CHOICE: SAND OR WHITE)

x =

BIGR (white liner and grey panels)

BIBI (white liner and Laghetto white panels)

BEGR (beige liner and grey panels)

BEBI (beige liner and Laghetto white panels)

ABOVE GROUND POOLS - DOLCEVITA

DOLCEVITA DIVA LTI model







Laghetto model	Description	Total dimensions (W x L x H) cm	Water dimensions (W x L x H) cm	Water volume Litres	Packaging Dimensions	Total gross weight Kg	Laghetto reference	Code
LTI 35	Swimming pool 3 x 5 m DOLCEVITA Diva LTI with sand filter 10 m ³ / h, 1 LED spotlight	340x610	300x500x120	18,000	2 pallets: 100 x 130 x 240 h 100 x 120 x 200 h	410	KITDVC35xS10DG	D35XS10L
LTI 36	Swimming pool 3 x 6 m DOLCEVITA Diva LTI with sand filter 10 m³ / h, 1 LED spotlight	340x710	300x600x120	21,600	2 pallets: 100 x 130 x 240 h 100 x 120 x 200 h	455	KITDVC36xS10DG	D36XS10L
LTI 37	Swimming pool 3 x 7 m DOLCEVITA Diva LTI with sand filter 10 m³ / h, 2 LED spotlights	340x810	300x700x120	25,200	2 pallets: 100 x 130 x 240 h 100 x 120 x 210 h	492	KITDVC37xS10DG	D37XS10L
LTI 48	Swimming pool 4 x 8 m DOLCEVITA Diva LTI with sand filter 10 m³ / h, 2 LED spotlights	440x910	400x800x120	38,400	2 pallets: 100 x 130 x 250 h 100 x 120 x 230 h	675	KITDVC48xS10DG	D48XS10L
LTI 49	Swimming pool 4 x 9 m DOLCEVITA Diva LTI with sand filter 15 m³ / h, 2 LED spotlights	440x1010	400x900x120	43,200	2 pallets: 100 x 150 x 240 h 100 x 120 x 240 h	700	KITDVC49xS15DG	D49 <mark>X</mark> S15L

Substitute \mathbf{X} for the following 4 letters, according to the desired color combination:

BIGR white liner and grey panels

BIBI white liner and Laghetto white panels

BEGR beige liner and grey panels

BEBI beige liner and Laghetto white panels


DOLCEVITA NAKED model





1 Internal structure

2 Pool liner



beige

5
Dolcevita Composite Wood Top Edge



3

Filtration System (as in the diagram) attention: the filtration system doesn't include the electrical panel.



AstralPool sand filters

/

Hight brightness LED spotlight:
1 Spot until model 36,
2 Spots from model 37 until model 510
(standard placement - see page 580).

6

Vacuum cleaner system.

7

Wooden panel-supports.

8

Overflow system.

9

Dolcevita safety ladder.



POOL KIT

=

1+2+3+4+5+

6 + 7 + 8 + 9



ATTENTION: ONLY AVAILABLE AS COMPLETE KIT

POOL LINER - COLOR CHOICE.

 $\mathbf{x} =$

BE Beige

BI White

DOLCEVITA NAKED model

LAGHETTO





Laghetto model	Description	Total dimensions (W x L x H) cm	Water dimensions (W x L x H) cm	Water volume Litres	Packaging Dimensions	Total gross weight Kg	Laghetto reference	Code
DV NAKED 24	Swimming pool 2 x 4 m DOLCEVITA Naked with sand filter 10 m³ / h, 1 LED spotlight	240x440	200x400x120	9,600	1 pallet: 100x130x240	357	KITDVC24xS10N	D24xS10Nz
DV NAKED 25	Swimming pool 2 x 5 m DOLCEVITA Naked with sand filter 10 m³ / h, 1 LED spotlight	240x540	200x500x120	12,000	1 pallet: 100x130x240	386	KITDVC25xS10N	D25xS10Nz
DV NAKED 35	Swimming pool 3 x 5 m DOLCEVITA Naked with sand filter 10 m³ / h, 1 LED spotlight	340x540	300x500x120	18,000	1 pallet: 100x130x240	432	KITDVC35xS10N	D35xS10Nz
DV NAKED 36	Swimming pool 3 x 6 m DOLCEVITA Naked with sand filter 10 m³ / h, 1 LED spotlight	340x640	300x600x120	21,600	1 pallet: 100x130x240	565	KITDVC36xS10N	D36xS10Nz
DV NAKED 37	Swimming pool 3 x 7 m DOLCEVITA Naked with sand filter 10 m³ / h, 2 LED spotlights	340x740	300x700x120	25,200	1 pallet: 100x130x240	575	KITDVC37xS10N	D37xS10Nz
DV NAKED 48	Swimming pool 4 x 8 m DOLCEVITA Naked with sand filter 10 m³ / h, 2 LED spotlights	440x840	400x800x120	38,400	1 pallet: 100x130x240	645	KITDVC48xS10N	D48xS10Nz
DV NAKED 49	Swimming pool 4 x 9 m DOLCEVITA Naked with sand filter 15 m³ / h, 2 LED spotlights	440x940	400x900x120	43,200	2 pallets: 100x130x240 100x120x130	720	KITDVC49xS15N	D49xS10Nz
DV NAKED 510	Swimming pool 5 x 10 m DOLCEVITA Naked with sand filter 15 m³ / h, 2 LED spotlights	540x1040	500x1000x120	60,000	2 pallets: 100x130x240 100x120x130	860	KITDVC510xS15N	D510xS10Nz

STRUCTURE AND POOL LINER

Substitute **x** for the 2 following letters, according to the desired color combination:

BE Sand
BI White

DOLCEVITA accessories - Covers

LAGHETTO















WINTER COVER

Description	Total dimensions (W x L x H) cm	Laghetto reference	Code
Winter protection cover with elastic tensioners and DOLCEVITA 2x4 fixings	320 x 520	CODVC24	69644
Winter protection cover with elastic tensioners and DOLCEVITA 2x5 fixings	320 x 620	CODVC25	69645
Winter protection cover with elastic tensioners and DOLCEVITA 3x5 fixings	420 x 620	CODVC35	68001
Winter protection cover with elastic tensioners and DOLCEVITA 3x6 fixings	420 x 720	CODVC36	69646
Winter protection cover with elastic tensioners and DOLCEVITA 3x7 fixings	420 x 820	CODVC37	68002
Winter protection cover with elastic tensioners and DOLCEVITA 4x8 fixings	520 X 920	CODVC48	68003
Winter protection cover with elastic tensioners and DOLCEVITA 4x9 fixings	520 X 1020	CODVC49	69647
Winter protection cover with elastic tensioners and DOLCEVITA 5x10 fixings	620 X 1120	CODVC510	69648
Winter protection cover DOLCEVITA DIVA LTI 3x5	420 X 700	CODVC35DG	71251
Winter protection cover DOLCEVITA DIVA LTI 3x6	420 X 800	CODVC36DG	71252
Winter protection cover DOLCEVITA DIVA LTI 3x7	420 X 900	CODVC37DG	71249
Winter protection cover DOLCEVITA DIVA LTI 4x8	520 X 1000	CODVC48DG	71253
Winter protection cover DOLCEVITA DIVA LTI 4x9	520 X 1100	CODVC49DG	71254
Floating isothermal cover DOLCEVITA 2x4 - All models	200 X 400	COGIDV24	71450
Floating isothermal cover DOLCEVITA 2x5 - All models	200 X 500	COGIDV25	71449
Floating isothermal cover DOLCEVITA 3x5 - All models	300 X 500	COGIDV35	71451
Floating isothermal cover DOLCEVITA 3x6 - All models	300 X 600	COGIDV36	71452
Floating isothermal cover DOLCEVITA 3x7 - All models	300 X 700	COGIDV37	71453
Floating isothermal cover DOLCEVITA 4x8 - All models	400 X 800	COGIDV48	71454
Floating isothermal cover DOLCEVITA 4x9 - All models	400 X 900	COGIDV49	71455
Floating isothermal cover DOLCEVITA 5x10 - All models	500 X 1000	COGIDV510	71456

PISCINE LAGHETTO

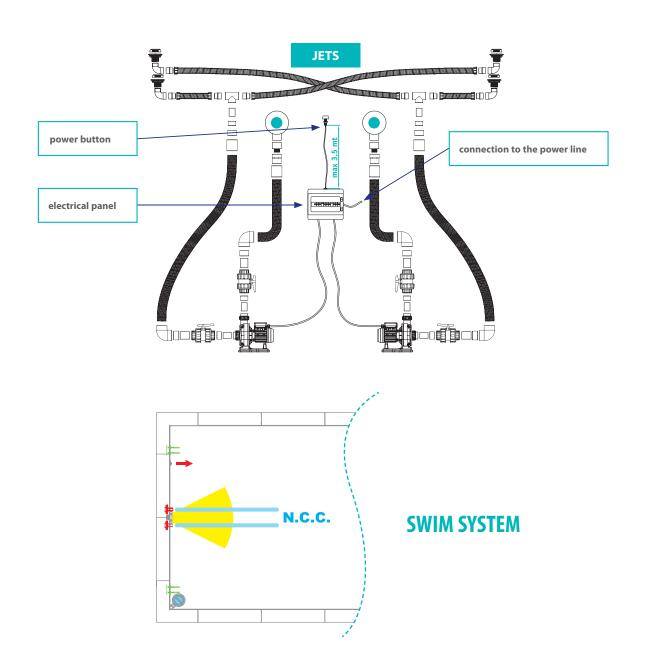
DOLCEVITA Swim system





	Description	Laghetto reference	Code
3 MT	SWIMMING KIT AGAINST THE CURRENT: 2 motors, 2 water jets, piping, electrical panel and wired remote control.	DVKITNCC030	DVKITNCC030
4 MT	SWIMMING KIT AGAINST THE CURRENT: 2 motors, 2 water jets, piping, electrical panel and wired remote control.	DVKITNCC040	DVKITNCC040

Available only for Dolcevita DIVA LTI and DIVINA. To be ordered in combination with the pool kit where it has to be installed. Cannot be ordered individually.



DOLCEVITA 7 jets hydromassage kit

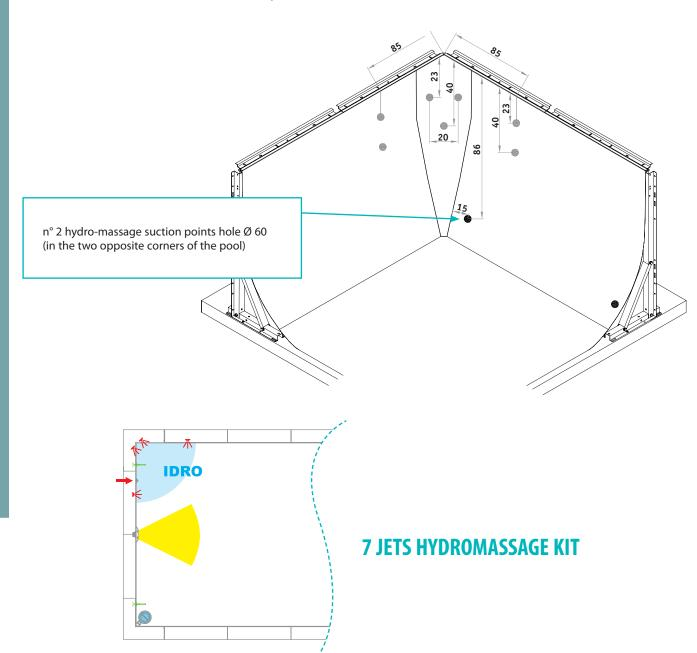
LAGHETTO





	Description	Laghetto reference	Code
3 MT	7 JETS HYDROMASSAGE KIT 1 motor, 7 nozzles, electrical panel and timed wired remote control.	DVKITIDR0030	-
4 MT	7 JETS HYDROMASSAGE KIT 1 motor, 7 nozzles, electrical panel and timed wired remote control.	DVKITIDR0040	-

Available for Dolcevita models: Rattan, Diva, Diva LTI and Divina. Only for pools with short side 3 or 4 m. To be ordered in combination with the pool kit where it has to be installed. Cannot be ordered individually.



POOL

ABOVE GROOND FOOLD BOLDEVIIA

Steel basement structure for DOLCEVITA aboveground





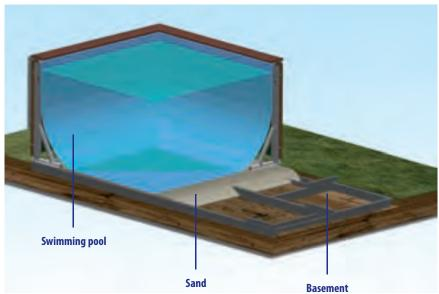


Dolcevita above ground can be inserted in any context you like also avoiding the construction of a reinforced concrete slab using a special modular base frame made of powder-coated steel.

With this innovative and unique structural accessory, which can be accompanied by a mobility certificate and easy removal of the pool, you can install Dolcevita and Divina pool in any type of situation, satisfying your every need, even the most special.

Description	Laghetto reference	Code
STEEL BASEMENT STRUCTURE FOR A NON-SLAB ASSEMBLY DOLCEVITA / DIVINA 3x5	DVC35KITTB	69626
STEEL BASEMENT STRUCTURE FOR A NON-SLAB ASSEMBLY DOLCEVITA / DIVINA 3x6	DVC36KITTB	69627
STEEL BASEMENT STRUCTURE FOR A NON-SLAB ASSEMBLY DOLCEVITA / DIVINA 3x7	DVC37KITTB	69628
STEEL BASEMENT STRUCTURE FOR A NON-SLAB ASSEMBLY DOLCEVITA / DIVINA 4x8	DVC48KITTB	69629
STEEL BASEMENT STRUCTURE FOR A NON-SLAB ASSEMBLY DOLCEVITA 4x9	DVC49KITTB	69630
STEEL BASEMENT STRUCTURE FOR A NON-SLAB ASSEMBLY DOLCEVITA 5x10	DVC510KITTB	69631

BASEMENT FOR DIRECT ASSEMBLY ON THE GROUND



- Zero impact installation.
- ▶ For installation where no concrete basement can be made.
- Easy to move and assemble.
- ▶ Fully removable.

ABOVE GROUND POOLS - DOLCEVITA

Stainless steel components

to stabilize the structure of the pool

LAGHETTO

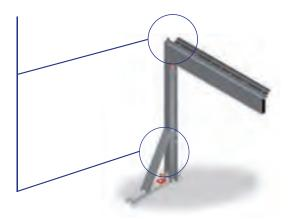




The kit is an AISI 304 stainless steel locking system consisting of fasteners that allow to prevent normal structural beddings (misalignment) of dolcevita during the filling phase.

Description	Laghetto reference	Code
Kit for DOLCEVITA 2x4	DV24KITAL	69616
Kit for DOLCEVITA 2x5	DV25KITAL	69617
Kit for DOLCEVITA 3x4	DV34KITAL	71123
Kit for DOLCEVITA 3x5	DV35KITAL	69619
Kit for DOLCEVITA 3x6	DV36KITAL	69618
Kit for DOLCEVITA 3x7	DV37KITAL	69620
Kit for DOLCEVITA 4x8	DV48KITAL	69621
Kit for DOLCEVITA 4x9	DV49KITAL	69622
Kit for DOLCEVITA 5x10	DV510KITAL	69623

FIXING AND ALIGMENT KIT





THE KIT IS AN AISI 304 STAINLESS STEEL LOCKING SYSTEM CONSISTING OF FASTENERS THAT ALLOW TO PREVENT NORMAL STRUCTURAL BEDDINGS (MISALIGNMENT) OF DOLCEVITA DURING THE FILLING PHASE.

- ▶ With the kit you can't align the pool once filled.
- ▶ It's compatible without any modification only with Dolcevita structures from April 2014.
- ▶ You can't add the kit to assembled pool, to fit it you must dismantle the pool completely.
- ▶ If the Dolcevita structure has been purchased before April 2014 some modifications to the structure are necessary.

Tracking template



Version	Description	Laghetto reference	Code
All	Tracking template for Dolcevita Gold, Dolcevita and Bluespring pool	DVMODINA	DVMODINA

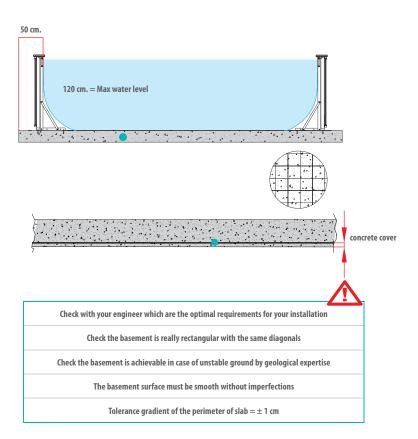
DOLCEVITA: Basement sizes

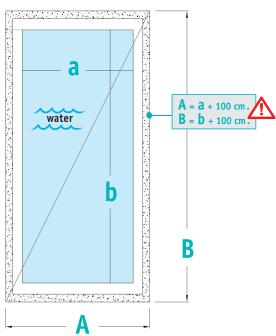
LAGHETTO





CONCRETE BASE





ASK FOR TECHNICAL INFORMATION TO YOUR LAGHETTO COMMERCIAL CONTACT

BASEMENT SIZES FOR DOLCEVITA DIVA LTI

Basement size = s.a. + 175 cm

Water size

Water size (min. 250 cm)

Water size (min. 250 cm)

Filter discharge (under pressure)

electrical set-up

STOC

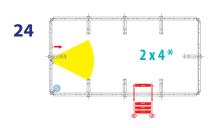
DolceVita: Standard accessories position -

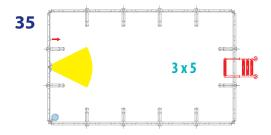
Skimmer, inlet and light


LAGHETTO

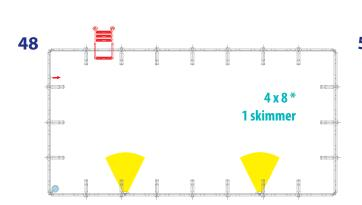


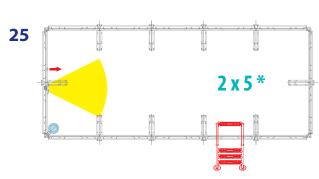


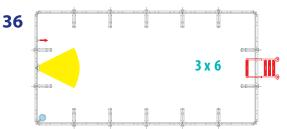


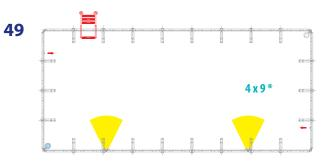


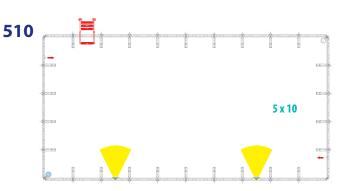












^{*} This sizes don't allow the placement of the ladder on the center of the short side.

ABOVE GROUND POOLS - DIVINA

NFINITY Divina

CONTEMPORARY SEMI-UNDERGROUND

Divina, the latest addition to the Laghetto Pool Design range, already expresses from its name the style and charm that distinguish it.

Its semi-underground basin is wrapped in panels with a pleasant synthetic rattan finish, hand woven on aluminium frame; embellished with a sunbed and seats with soft cushions in nautical Sky, can be equipped like a traditional swimming pool: LED spotlights, swimming against the current and heater, which allows you to enjoy the pleasure of the pool for longer.

Equipped with skimmer filtration system, with a technical room under the sunbathing area, it can be installed without impacting construction works and in just a few days. Divina Infinity is the new concept of overflow semi-inground pool, launched in 2022, available for assembly only on concrete basement. It represent a new elegant proposal that allows to enjoy the maximum of your pool in terms of elegance, design and performances.

FEATURES

▶ Size: 35 - 36- 37 - 48

Filtration: Overflow + sand filter.

▶ RATTAN PANEL COLOR: Laghetto White - Grey

▶ LINER COLOR: White - Beige

▶ MODEL: Version only for assembly on concrete base







Infinity Divina is a semi-grounded pool as Divina, but Resort has a filtration with the overflow system. The water mirror sizes are the same as Divina. Infinity model is available only in the version with structure for assembly on concrete base.

DIVINA Infinity model

LAGHETTO








1 Internal structure

white

Panels with integrated top edge



9 Divina Infinity cushions



I Internal structure with ground containment panels. Stainless steel structure and zinc magnesium steel parts. ZMSV-TEC technology.

2 Prefabricated pool liner made of exclusive Trevira coated fabric, anti-UV treated and with a tensile strength of 430 kg / 5cm. Available in White or Beige.

3 Overfl ow channel specific for Laghetto overflow system.

4 Vacuum cleaner system.

6
Filtration arrangement package:
Overfl ow, automatic filling, overflow system and inlet nozzles.

7
Hight brightness LED spotlight:
1 Spot until model 36,
2 Spots from model 37.

8
Stainless steel ladder with platform for Divina Infinity.

9
Divina Infinity cushions - nautical sky fabric.
The kit includes cushions to cover the technical room.

Panels and top edge integrated in one piece made of Wicker. Available in two colors: grey or laghetto White. Pool liner color choice: sand or white

POOL KIT

=

1 + 2 + 3 + 4 + 5 + 6 + 7 + 8 + 9





ATTENTION: FILTRATION SYSTEM NOT INCLUDED SEE PAGE 584

DIVINA Infinity model

LAGHETTO



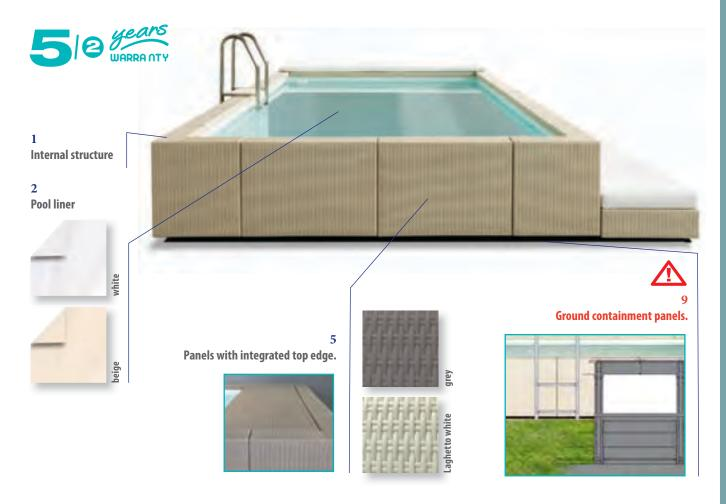


Description	Laghetto reference	Code
3x5 X H.1,3 (water mirror) Infinity KIT WITH WHITE POOL LINER + LAGHETTO WHITE PANELS (filtration system not included)	KITDS135BIBI	-
3x5XH.1,3 (water mirror) Infinity KIT WITH BEIGE POOL LINER + LAGHETTO WHITE PANELS (filtration system not included)	KITDSI35BEBI	-
3x5 X H.1,3 (water mirror) Infinity KIT WITH WHITE POOL LINER + GREY PANELS PANELS (filtration system not included)	KITDS135BIGR	-
3x5 X H.1,3 (water mirror) Infinity KIT WITH BEIGE POOL LINER + GREY PANELS PANELS (filtration system not included)	KITDSI35BEGR	-
3x6 X H.1,3 (water mirror) Infinity KIT WITH WHITE POOL LINER + LAGHETTO WHITE PANELS (filtration system not included)	KITDS136BIBI	-
3x6XH.1,3 (water mirror) Infinity KIT WITH BEIGE POOL LINER + LAGHETTO WHITE PANELS (filtration system not included)	KITDSI36BEBI	-
3x6 X H.1,3 (water mirror) Infinity KIT WITH WHITE POOL LINER + GREY PANELS PANELS (filtration system not included)	KITDS136BIGR	-
3x6 X H.1,3 (water mirror) Infinity KIT WITH BEIGE POOL LINER + GREY PANELS PANELS (filtration system not included)	KITDSI36BEGR	-
3x7 X H.1,3 (water mirror) Infinity KIT WITH WHITE POOL LINER + LAGHETTO WHITE PANELS (filtration system not included)	KITDSI37BIBI	-
3x7 X H.1,3 (water mirror) Infinity KIT WITH BEIGE POOL LINER + LAGHETTO WHITE PANELS (filtration system not included)	KITDS137BEBI	-
3x7 X H.1,3 (water mirror) Infinity KIT WITH WHITE POOL LINER + GREY PANELS PANELS (filtration system not included)	KITDS137BIGR	-
3x7 X H.1,3 (water mirror) Infinity KIT WITH BEIGE POOL LINER + GREY PANELS PANELS (filtration system not included)	KITDSI37BEGR	-
4X8 X H.1,3 (water mirror) Infinity KIT WITH WHITE POOL LINER + LAGHETTO WHITE PANELS (filtration system not included)	KITDSI48BIBI	-
$4 \hbox{X8XH.1,3} \ (watermirror) \ Infinity \ KIT \ WITH \ BEIGE \ POOL \ LINER + LAGHETTO \ WHITE \ PANELS \ (filtration \ system \ not \ included)$	KITDSI48BEBI	-
4X8 X H.1,3 (water mirror) Infinity KIT WITH WHITE POOL LINER + GREY PANELS PANELS (filtration system not included)	KITDS148BIGR	-
4X8 X H.1,3 (water mirror) Infinity KIT WITH BEIGE POOL LINER + GREY PANELS PANELS (filtration system not included)	KITDSI48BEGR	-
	3x5 x H.1,3 (water mirror) Infinity KIT WITH BEIGE POOL LINER + LAGHETTO WHITE PANELS (filtration system not included) 3x5 x H.1,3 (water mirror) Infinity KIT WITH BEIGE POOL LINER + LAGHETTO WHITE PANELS (filtration system not included) 3x5 x H.1,3 (water mirror) Infinity KIT WITH WHITE POOL LINER + GREY PANELS PANELS (filtration system not included) 3x5 x H.1,3 (water mirror) Infinity KIT WITH BEIGE POOL LINER + GREY PANELS PANELS (filtration system not included) 3x6 x H.1,3 (water mirror) Infinity KIT WITH WHITE POOL LINER + LAGHETTO WHITE PANELS (filtration system not included) 3x6 x H.1,3 (water mirror) Infinity KIT WITH BEIGE POOL LINER + LAGHETTO WHITE PANELS (filtration system not included) 3x6 x H.1,3 (water mirror) Infinity KIT WITH BEIGE POOL LINER + GREY PANELS PANELS (filtration system not included) 3x7 x H.1,3 (water mirror) Infinity KIT WITH WHITE POOL LINER + LAGHETTO WHITE PANELS (filtration system not included) 3x7 x H.1,3 (water mirror) Infinity KIT WITH BEIGE POOL LINER + LAGHETTO WHITE PANELS (filtration system not included) 3x7 x H.1,3 (water mirror) Infinity KIT WITH BEIGE POOL LINER + GREY PANELS PANELS (filtration system not included) 3x7 x H.1,3 (water mirror) Infinity KIT WITH WHITE POOL LINER + GREY PANELS PANELS (filtration system not included) 4x8 x H.1,3 (water mirror) Infinity KIT WITH WHITE POOL LINER + LAGHETTO WHITE PANELS (filtration system not included) 4x8 x H.1,3 (water mirror) Infinity KIT WITH BEIGE POOL LINER + LAGHETTO WHITE PANELS (filtration system not included) 4x8 x H.1,3 (water mirror) Infinity KIT WITH BEIGE POOL LINER + LAGHETTO WHITE PANELS (filtration system not included)	3x5 X.H.1,3 (water mirror) Infinity KIT WITH BEIGE POOL LINER + LAGHETTO WHITE PANELS (filtration system not included) 3x5 X.H.1,3 (water mirror) Infinity KIT WITH BEIGE POOL LINER + LAGHETTO WHITE PANELS (filtration system not included) 3x5 X.H.1,3 (water mirror) Infinity KIT WITH BEIGE POOL LINER + GREY PANELS PANELS (filtration system not included) 3x5 X.H.1,3 (water mirror) Infinity KIT WITH BEIGE POOL LINER + LAGHETTO WHITE PANELS (filtration system not included) 3x6 X.H.1,3 (water mirror) Infinity KIT WITH WHITE POOL LINER + LAGHETTO WHITE PANELS (filtration system not included) 3x6 X.H.1,3 (water mirror) Infinity KIT WITH BEIGE POOL LINER + LAGHETTO WHITE PANELS (filtration system not included) 3x6 X.H.1,3 (water mirror) Infinity KIT WITH WHITE POOL LINER + GREY PANELS PANELS (filtration system not included) 3x6 X.H.1,3 (water mirror) Infinity KIT WITH BEIGE POOL LINER + GREY PANELS PANELS (filtration system not included) 3x7 X.H.1,3 (water mirror) Infinity KIT WITH BEIGE POOL LINER + LAGHETTO WHITE PANELS (filtration system not included) 3x7 X.H.1,3 (water mirror) Infinity KIT WITH WHITE POOL LINER + LAGHETTO WHITE PANELS (filtration system not included) 3x7 X.H.1,3 (water mirror) Infinity KIT WITH BEIGE POOL LINER + LAGHETTO WHITE PANELS (filtration system not included) 3x7 X.H.1,3 (water mirror) Infinity KIT WITH BEIGE POOL LINER + LAGHETTO WHITE PANELS (filtration system not included) 3x7 X.H.1,3 (water mirror) Infinity KIT WITH BEIGE POOL LINER + GREY PANELS PANELS (filtration system not included) 4x8 X.H.1,3 (water mirror) Infinity KIT WITH BEIGE POOL LINER + LAGHETTO WHITE PANELS (filtration system not included) 4x8 X.H.1,3 (water mirror) Infinity KIT WITH WHITE POOL LINER + LAGHETTO WHITE PANELS (filtration system not included) 4x8 X.H.1,3 (water mirror) Infinity KIT WITH WHITE POOL LINER + LAGHETTO WHITE PANELS (filtration system not included) 4x8 X.H.1,3 (water mirror) Infinity KIT WITH WHITE POOL LINER + LAGHETTO WHITE PANELS (filtration system not included) 4x8 X.H.1,3 (water mirror) Infinity

Laghetto model	Description	Laghetto reference	Code
35-36	10 m³h Sand Filtration SYSTEM for infinty 35 and 36 : FILTER, PUMP, PIPING AND FITTINGS (add to infinity pool kit)	DESA10DSI	-
37	15 m³h Sand Filtration SYSTEM for infinity 37: FILTER, PUMP, PIPING AND FITTINGS (add to infinity pool kit)	DESA15DSI37	-
48	15 m ³ h - Sand Filtration SYSTEM for infinity 48: FILTER, PUMP, PIPING AND FITTINGS (add to infinity pool kit)	DESA15DSI48	-

DIVINA model





3 Filtration System (as in the diagram) attention: the filtration system doesn't include the electrical panel.



AstralPool sand filters

4 Hight brightness LED spotlight: 1 Spot until model 36, 2 Spots from model 37 6 Vacuum cleaner system.

Fixing and alignment kit.





8 Luxury specific for Divina version.



POOL KIT

=





PANELS AND TOP EDGE INTEGRATED IN ONE PIECE MADE OF WICKER. AVAILABLE IN TWO COLORS: GREY OR LAGHETTO WHITE.
POOL LINER (COLOR CHOICE: SAND OR WHITE)

x =

BIGR (white liner and grey panels)

BIBI (white liner and Laghetto white panels)

BEGR (beige liner and grey panels)

BEBI (beige liner and Laghetto white panels)



SEMI-INGROUND POOLS - DIVINA

DIVINA model

structure ONLY for assembly on CONCRETE BASE

LAGHETTO





Laghetto model	Description	a) Laghetto reference	Code
3x5	1 skimmer 10 m³ h sand filtering system	KITDVC35XS10DSCA	-
3x6	1 skimmer 10 m³ h sand filtering system	KITDVC36XS10DSCA	-
3x7	1 skimmer 10 m³ h sand filtering system	KITDVC37XS10DSCA	-
4x8	1 skimmer 10 m³ h sand filtering system	KITDVC48XS10DSCA	-

Steel basement structure

structure ONLY for assembly on GROUND







Dolcevita Divina can be inserted in any context you like also avoiding the construction of a reinforced concrete slab using a special modular base frame made of powder-coated steel.

Laghetto model	Description	b) Laghetto reference	c) Steel basement structure*	Code
3x5	1 skimmer 10 m³ h sand filtering system	KITDVC35XS10DSTB	DVC35KITTB	-
3x6	1 skimmer 10 m³ h sand filtering system	KITDVC36XS10DSTB	DVC36KITTB	-
3x7	1 skimmer 10 m³ h sand filtering system	KITDVC37XS10DSTB	DVC37KITTB	-
4x8	1 skimmer 10 m³ h sand filtering system	KITDVC48XS10DSTB	DVC48KITTB	-

^{*}Please remember to add also steel basement structure code in the purchase order, as page 577.

Substitute $\boldsymbol{\mathsf{X}}$ for the following 4 letters, according to the desired color combination:

BIGR white liner and grey panels BEGR beige liner and grey panels

BIBI white liner and Laghetto white panels BEBI beige liner and Laghetto white panels

POP!

is the range of above ground pools with which Laghetto celebrate its first 40 years in the swimming pool industry.

It's the result of four decades of patents and innovative projects and represent the highest expression of quality on the above ground pools market.

The Pop range is available both in 100 and 120 cm water depth in a wide choice of soft, cool and fashion colors you can set in a pleasant and unconventional way in your space or garden.

STANDARD EQUIPMENT

- ▶ LED lights.
- ▶ Safety ladder.
- ▶ Exclusive Laghetto water filtration and treatment system. Choice of AstralPool sand filters.
- ▶ Special foot blocks for ground assembly.

















Patented Laghetto skimmer



Above-ground pool foot support



LINER

Made of PVC coated polyester fabric membrane is incredibly strong (it easily pass DIN 53354 test up to traction of 430 Kg on 5 cm), it is treated with a special coating that prevents dirt from attaching to exposed areas and provides protection against damage caused by UV light to be very durable. Every Laghetto POP liner is available in 6 cool colors and comes with the distinctive red label.

LAGHETTO SKIMMER

The legendary skimmer of Piscine Laghetto is directly attached to the corner of the pool liner. The floating head skims the water surface with a perfectly efficient 360 degree action. This is the most effective skimmer design on the

Every skimmer includes a pre-filter basket (if used with sand or cartridge filtration systems) or a special microfiber fabric filtrating element (Boa system). The wide excursion of the floating head follows the water level precisely for a better efficiency and avoids almost completely unwanted air draw that can damage the pump of the filtration system.

Every skimmer head is equipped with devices for the safety of all swimmers.

FOOT BLOCKS

Every pool is supplied with a complete set of foot blocks that replace the need for any support under the pool legs by providing a solid base.

Foot blocks come in white color to match the structure and the top of the Liners.











PIPINGS

The pipes of the filtration systems are another of the high quality components that characterize Piscine Laghetto products. Pipes for POP pools are made of highly resistant and durable white corrugated PVC, with one - and - a half inch fittings, pressure mounted and glued together (factory assembled to ensure the best possible seal over time). The pipes, with threaded connectors and gaskets, are screwed to the wall fittings of the pool and to nipples of the filtering system, without using any type of cable tie.

LAGHETTO SAFETY LADDER

Introduced already back in year 2000, Piscine Laghetto safety ladder is the most stable and secure aboveground pool ladder on the market. It's connected directly to the pool structure to avoid overturning and the outside steps can be lifted to avoid the entrance of the kids when the pool is unattended or unused.

VACUUM CLEANER

Every POP Pool kit also include a vacuum cleaner (pipe length varies according to the pool size and the number of skimmers).







AstralPool sand filters



SAND FILTRATION SYSTEMS

The technical partnership between Piscine Laghetto and AstralPool introduces the 6, 10 and 15 mc/h sand filters in all swimming pool kits.





POP! model: Colors choice











... LV **BUTTERFLY LILAC**







... CR SEA SAND



... BL LAGHETTO BLUE



Caterpillar Green, Butter	fly Lilac, Sea Sa	and and Laghetto	Blue.

The range of Laghetto Pop pools is available in 4 colors:

404;	WATER SIZE (m)	AVAILABLE COLOURS	ENCUMBRANCE WITH FOOT SUPPORTS (m)	ENCUMBRANCE WITHOUT FOOT SUPPORTS (m)	VOLUME (m³)
24	2,80 x 4,00 x h.1,2		3,84 x 5,04	3,60 x 4,80	13,5
25	2,80 x 5,30 x h.1,2		3,84 x 6,34	3,60 x 6,10	17
26	2,80 x 6,60 x h.1,2		3,84 x 7,64	3,60 x 7,40	21,5
27	2,80 x 7,80 x h.1,2		3,84 x 8,84	3,60 x 8,60	25
46	4,00 x 6,60 x h.1,2		5,04 x 7,64	4,80 x 7,40	30,5
47	4,00 x 7,80 x h.1,2		5,04 x 8,84	4,80 x 8,60	36
49	4,00 x 9,00 x h.1,2		5,04 x 10,04	4,80 x 9,80	41,5
510	5,30 x 10,25 x h.1,2		6,34 x 11,29	6,10 x 11,05	62,5
511	5,30 x 11,50 x h.1,2		6,34 x 12,54	6,10 x 12,30	70
612	6,60 x 12,70 x h.1,2		7,64 x 13,74	7,40 x 13,50	96,5

CRYSTAL

CRYSTAL POP

Something thrilling for the 2022 summer? A new above ground pool that will fascinate everyone with its strips of transparent liner that create a suggestive light effect both during the day and the night, when it creates a magical and inimitable atmosphere.

Available in two sizes and two liner colors, it is equipped with a sand filtration system (6 m³/h) and all the same equipment as POP pools, with led lights to create and emphasize the magic of light beams through the crystal transparent liner stripes.

FEATURES

▶ Size: 24 (2X4M) - 25 (2X5M).

▶ Color: white or beige.

▶ Filtration: Sand - 6 m³/h.







Description	Laghetto reference	Code
Crystal Pop 24 - WHITE - Pool kit filter 6 mc/ h 1 skimmer - 1 spotlight	KITCRYS24BIS6	-
Crystal Pop 25 - WHITE - Pool kit filter 6 mc/ h1skimmer -1spotlight	KITCRYS25BIS6	-
Crystal Pop 24 - BEIGE - Pool kit filter 6 mc/ h 1 skimmer - 1 spotlight	KITCRYS24BES6	-
Crystal Pop 25 - BEIGE - Pool kit filter 6 mc/ h 1 skimmer - 1 spotlight	KITCRYS25BES6	-





DAY AND NIGHT



LAGHETTO

POP! model





• Pool kits with 1 / 2 skimmers, sand filter, manual pool cleaner, ladder, 1 / 2 small LED spotlights and support footblocks.

Laghetto model	Description	Total dimensions (W x L x H) cm	Water dimensions (W x L x H) cm	Water volume Litres	Packaging dimensions	Total gross weight Kg	Laghetto reference	Color	Code
	Pool kit filter 6 m³ / h 1 skimmer	384x504		13500			KITPOP24MLS6	caterpillar green	69366
POP - 24			280x400x120		110 x 140 x 125	184	KITPOP24CRS6	sea sand	69369
	1 spotlight LED						KITP0P24LVS6	caterpillar green sea sand butterfly lilac laghetto blue sea sand laghetto blue sea sand laghetto blue sea sand	69376
	Pool kit filter 6 m³/h			17000			KITPOP25MLS6	caterpillar green	69365
POP - 25	1 skimmer	384x634	280x530x120		110 x 140 x 130	205	KITPOP25CRS6	sea sand	69370
	1 spotlight LED						KITPOP25LVS6	caterpillar green sea sand butterfly lilac laghetto blue sea sand laghetto blue	69379
	Pool kit filter 6 m ³ / h						KITPOP26MLS6	caterpillar green	-
POP - 26	1 skimmer	384x764	280x660x120	21500	110 x 140 x 160	224	KITPOP26CRS6	sea sand	69371
	1 spotlight LED						KITP0P26LVS6	POP25LVS6 butterfly lilac POP26MLS6 caterpillar green POP26CRS6 sea sand POP26LVS6 butterfly lilac POP27MLS caterpillar green POP27CRS sea sand POP27LVS butterfly lilac POP46MLS caterpillar green POP46CRS sea sand POP46LVS butterfly lilac POP47MLS caterpillar green POP47CRS sea sand POP47CRS sea sand POP47MLS caterpillar green POP47CRS laghetto blue	69378
			280x780x120	25000	100 x 140 x 160		KITPOP27MLS	caterpillar green	70481
POP - 27	Pool kit filter 10 m ³ / h 1 skimmer - 1 spotlight LED	384x884				258	KITPOP27CRS	sea sand	70857
	. common reportigit 225						KITP0P27LVS	butterfly lilac	-
	Pool kit filter 10 m³ / h 1 skimmer - 1 spotlight LED	504x764	400x660x120	30500	110 x 140 x 160		KITPOP46MLS	caterpillar green	69367
POP - 46						262	KITPOP46CRS	sea sand	-
	Tokumior Topoliigit 225						KITPOP46LVS	butterfly lilac caterpillar green sea sand butterfly lilac caterpillar green sea sand	-
	Pool kit filter 10 m³ / h 1 skimmer - 1 spotlight LED	504x884	400x780x120	36000	110 x 140 x 170	287	KITPOP47MLS	caterpillar green	69368
POP - 47							KITPOP47CRS	sea sand	69373
	1 Skilling 1 Spotlight LLD						KITPOP47LVS	sea sand butterfly lilac caterpillar green sea sand butterfly lilac laghetto blue sea sand laghetto blue sea sand laghetto blue sea sand	-
POP - 49	Pool kit filter 15 m ³ / h	E04v1004	400,000,0120	415.00	100 v 140 v 100	225	KITPOP49BLGS	laghetto blue	-
PUP - 49	2 skimmers - 1 spotlight LED	504x1004	400x900x120	41500	100 x 140 x 180	335	KITPOP49CRGS	sea sand	-
POP - 510	Pool kit filter 15 m³ / h 2 skimmers - 1 spotlight	634x1129	530x1025x120	62500	120 x 140 x 180	402	KITPOP510BLGS	laghetto blue	-
101 - 310	LED	034/1123	330/10/23/120	02300	120 X 140 X 100	402	KITPOP510CRGS	sea sand	-
POP - 511	Pool kit filter 15 m³ / h 2 skimmers - 1 spotlight	634x1254	530x1150x120	70000	120 x 140 x 180	480	KITPOP511BLGS	laghetto blue	-
101 - 311	LED LED	UUTAILJY	GGGATIGUAIZU	,0000	120 X 170 X 100	-100	KITPOP511CRGS	sea sand	-
DOD 619	Pool kit filter 15 m ³ / h	76 Av-1974	000-4070-400	00500	100 140 100	400	KITPOP612BLGS	laghetto blue	-
POP - 612	2 skimmers - 1 spotlight LED	764x1374	660x1270x120	96500	120 x 140 x 180	480	KITPOP612CRGS	sea sand	-

POP! accessories - Covers











POOL COVER

SUN COVER

Description	Code	Description	Code
Isothermal bubble cover POP24	LACS24	Isothermal bubble cover POP47	LACS47
Winter cover grey POP24	LACH24G	Winter cover grey POP47	LACH47G
Winter cover beige POP24	LACH24BE	Winter cover beige POP47	LACH47BE
Winter cover blue POP24	LACH24BL	Winter cover blue POP47	LACH47BL
Isothermal bubble cover POP25	LACS25	Isothermal bubble cover POP49	LACS49
Winter cover grey POP25	LACH25G	Winter cover grey POP49	LACH49G
Winter cover beige POP25	LACH25BE	Winter cover beige POP49	LACH49BE
Winter cover blue POP25	LACH25BL	Winter cover blue POP49	LACH49BL
Isothermal bubble cover POP26	LACS26	Isothermal bubble cover POP510	LACS510
Winter cover grey POP26	LACH26G	Winter cover grey POP510	LACH510G
Winter cover beige POP26	LACH26BE	Winter cover beige POP510	LACH510BE
Winter cover blue POP26	LACH26BL	Winter cover blue POP510	LACH510BL
Isothermal bubble cover POP27	LACS27	Isothermal bubble cover POP511	LACS511
Winter cover grey POP27	LACH27G	Winter cover grey POP511	LACH511G
Winter cover beige POP27	LACH27BE	Winter cover beige POP511	LACH511BE
Winter cover blue POP27	LACH27BL	Winter cover blue POP511	LACH511BL
Isothermal bubble cover POP46	LACS46	Isothermal bubble cover POP612	LACS612
Winter cover grey POP46	LACH46G	Winter cover grey POP612	LACH612G
Winter cover beige POP46	LACH46BE	Winter cover beige POP612	LACH612BE
Winter cover blue POP46	LACH46BL	Winter cover blue POP612	LACH612BL

POP! model: Standard accessories position -

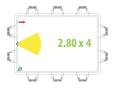
Skimmer, inlet and light

LAGHETTO





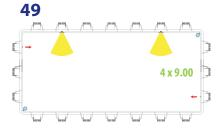
24 POP and 24 CRYSTAL POP



47 - 4x7.80

25 POP and 25 CRYSTAL POP

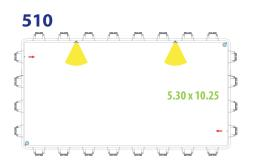


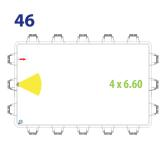


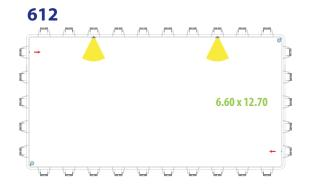




















Elegant in design, this system has revolutionized the world of pools. The unbeatable quality rattan and sound technology ensure a long service life.



PLAYA

An extremely elegant mini-pool that is perfectly suited for terraces and gardens.

Hot water, an air massage and bubble feature, and a space for sunbathing.

Available in Laghetto's colours: Laghetto white and grey.





The classic above-ground pool has been revamped to bring colour into your garden.

Pop! can be white, sand, green or lilac. Design adapted to new technology backed by 40 years of experience.

Classic

THE CLASSIC LAGHETTO

Classic is the line of above ground pools that for decades has represented the history of the above ground pool and of the Piscine Laghetto brand, thanks to the unrivalled mix of quality, durability and reliability.

Classic is continuity in the Piscine Laghetto tradition, made up of made in Italy swimming pools, the result of unceasing evolution and over 40 years of research, experience and innovation that allow those pools to be used in the widest variety of contexts and conditions.



TECHNICAL FEATURES

High impermeability PVC coated high strength pool membrane

Patented Laghetto skimmer with 360 degrees performance

Heavy duty PVC pipes and fitting

Safety ladder

Exclusive Laghetto filtration systems

Foot blocks for assembly on unpaved surfaces

Vacuum cleaner















The technology of Laghetto **Professional** is also the base for the production of large pools that are used worldwide by event organizers that need a pool ready in a few hours, extraordinarily strong, suitable to resist the many different situations.

The design capacity of our research and development team is able to satisfy every request from the customer

Professional is available in customisable sizes from 7.5 v. 1.5 m. Available water beights: 60, 100, 120 cm.

CLASSIC model

Classic



Laghetto model	Water size	Water height	Total encumbrance*	Volume (mc)	Laghetto reference	Code
24 with 4 m³/h sand filtration system	2.80 x 4.00	1.2	3.84 x 5.04	13.5	KITCLA24S4	
24 with 6 m³/h sand filtration system	2.80 x 4.00	1.2	3.84 x 5.84	13.5	KITCLA24S6	
25 with 6 m³/h sand filtration system	2.80 x 5.30	1.2	3.84 x 6.34	17	KITCLA25S6	
26 with 6 m³/h sand filtration system	2.80 x 6.60	1.2	3.84 x 7.64	21.5	KITCLA26S6	
27 with 6 m³/h sand filtration system	2.80 x 7.80	1.2	3.84 x 8.84	25	KITCLA27S6	
27 with 10 m³/h sand filtration system	2.80 x 7.80	1.2	3.84 x 8.84	25	KITCLA27S	
47 with 10 m ³ /h sand filtration system	4.00 x 7.80	1.2	5.04 x 8.84	36	KITCLA47S	

^{*} Overall dimensions of the pool including foot blocks.


INOXPOOL

Inoxpool





- + Pool manufactured in one piece in satin-finish, AISI-316L stainless steel.
- + With a 2 mm thickness wall and with skimmers. It includes a non-slip bottom.
 - Hydraulic pre-installation included.
 - Ready to connect.
 - Easy installation, without building work.
 - Total security and quality.
- + 2 Differents models:



Optimal model is a residential pool made in one piece in satin-finish stainless steel, AISI-316L including skimmers. It includes a ladder.

Wellness model is a residential pool made in one piece in satin-finish stainless steel, AISI-316L including skimmers.

Including:

- Steps
- Hydromassage bench
- Hydromassage cascade
- Hydromassage water jet
- Cover

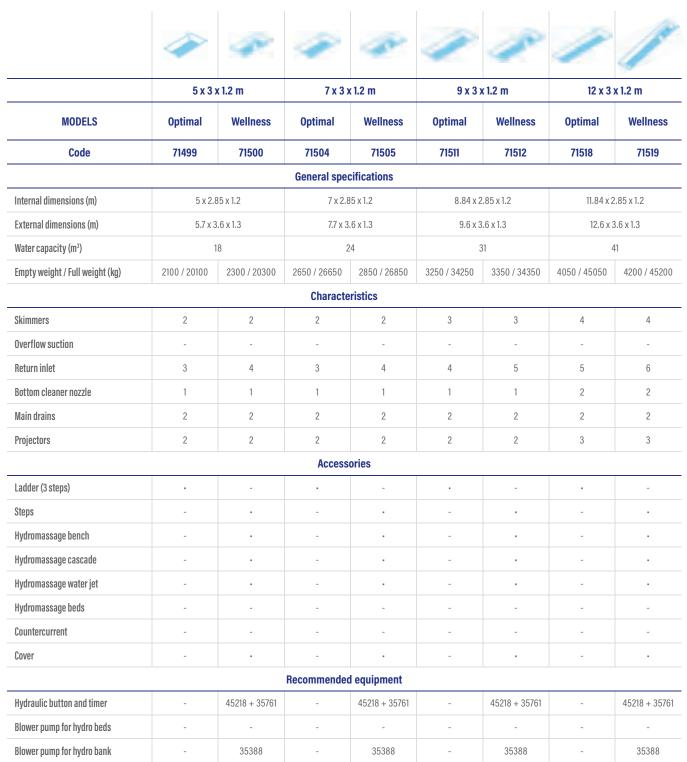


INOXPOOL

Model comparison













Our range of spas





Ocean Dreams range

- + A range of spas intended for the most demanding users.
- + Ergonomic spas, with numerous features and configuration settings.



Swimspa range

- + Swimspas are small residential pools.
- + Versatile, powerful and compact. A health and wellness centre available all year round.



Essential range

+ The Essential range seeks to strike a balance between functionality, performance and cost.



Commercial range

- + Spas designed for commercial spaces, wellness centres, hotels...
- + A wide range of options and finishes that cover all needs. Spas with both an acrylic and mosaic tile finish.



Colour chart for spas















N° 44 WHITE

N° 46 BLUE MARBLE N° 59 STERLING

While stocks last

 N° 64 PEARL SHADOW N° 72 PEARL CAMEO N° 27 SILVER While stocks last

N°18 SAND While stocks last

Coding structure for private spas with cabinet

The coding structure for the wood cabinet spas is made up of 10 digits. The first 5 digits refer to the Spa model and the following ones indicate the range, coating and the colour of the accessories as it is also necessary to specify the colour.

This coding system will be structured in the following way:

XXXXX	X	X	X	XX	CL	XX
Spa Model	Range	Coating type	Accessory colour	Accessories	Variation	Colour

Position 1 to 5: Standard code 5 figure code

	Position 6: Product range definition
S	Standard
A	Plus
	Position 7: Coating type definition
1	Coastal Grey portable spa with cabinet
4	Portable spa without cabinet
E	In-ground spa, compact kit version
В	Urban Grey cabinet
K	Graphite cabinet
P	Graphite cabinet with screw
R	Thunder cabinet
Q	Thunder cabinet with screw
T	Creek cabinet
С	Infinity cabinet
S	Solid Surface
W	Butterfly cabinet
	Position 8: Accessories colour definition
3	Stainless steel
	Positions 9 to 10: Options configuration definition
00	Std + Cover
05	Std + Cover + ECOSpa
20	Std + Cover + LumiPlus
21	Std + Cover + ECOSpa + LumiPlus
23	Std + Cover + LumiPlus + Audio
32	Std + Cover + LumiPlus + Stainless steel bar on cabinet
27	Std + Cover + LumiPlus + ECOSpa + Stainless steel bar on cabinet
33	Std + Cover + LumiPlus + Audio + Stainless steel bar on cabinet
34	Std + Cover + LumiPlus + ECOSpa + Audio
35	Std + Cover + LumiPlus + ECOSpa + Audio + Stainless steel bar on cabinet
56	Std + Cover + LumiPlus + EcoSpa + Audio + Stainless Steel Bar on Cabinet + Wi-Fi Touch Panel
55	Std + Cover + LumiPlus + EcoSpa + Nordic Insulation + Audio + Stainless Steel Bar on Cabinet + Wi-Fi Touch Panel
OJ	Std + Cover + LumiPlus + EcoSpa + Stainless Steel Bar on Cabinet + Blue Connect Plus
	<u> </u>

Types of coatings















Solid Surface





OPTIONAL EQUIPMENT

EcoSpa thermal insulation

EcoSpa is one of the best thermal insulation systems currently available in the market. This comprehensive system manages to minimize heat loss by convection and conduction, and to use the heat generated by the heater and pumps found in the spa. The walls have an exclusive 30 mm thick layer of polyurethane foam insulation. A strong ABS substructure of insulating plastic at the bottom of the spa ensures total water tightness. Finally, an isothermal cover of between 100 and 130 cm thick gives extra insulation.

All of these features reduce heat loss to a minimum and maximize the recovery of the heat generated by the spa's components, thus reducing energy consumption by up to 67%. With ECOSpa, consumption to maintain the water at 38° with a room temperature of 20° is 6.48 kW/h, while without this system it is 19.52 kW/h.

EcoSpa option





NORDIC INSULATION SYSTEM is designed for cold environments and can enhance your spa's energy efficiency.


The Nordic insulation system comprises a 10mm insulating material composed of five layers. This insulation layer is positioned in the sides and curves of the spa to create an insulating air chamber inside. The five layers are made from:




- RC9 bubble + low-density polyethylene (double layer).
- FONPEX non-crosslinked polyethylene foam (20 kg/m³).
- RC9 bubble + low-density polyethylene (double layer).
- Aluminium.

This system is an improvement over the EcoSpa class as it minimizes temperature leak zones and optimizes spa energy performance in extreme temperature situations.

Difference between the EcoSpa and Nordic insulation systems in thermal imaging:



Spa with EcoSpa



Spa with Nordic insulation system




Wi-Fi Touch panel


The Balboa Wi-Fi control panel is an app for your smart device (Android™ or iPhone®) which lets you access your spa over the internet from anywhere, home or away. All you need is a 3G, 4G or Wi-Fi connection to access and control your spa over your mobile phone or tablet.

By using the Wi-Fi control panel, you can make sure that your spa is ready for use every time you want to take a dip. Instead of having to go outside and fiddle around with the buttons on the control panel, this app will enable you to change your spa's settings from your mobile phone or tablet.

The app has a full control interface so you can set the water temperature, run the massage pumps and even control the filtration cycle.







LumiPlus + Bluetooth Audio System,

only available for fully skirted portable spas

Natural treatments are one of the main sources of health provided by a spa. Chromotherapy and music therapy are the perfect accompaniment to any hot tub.

Chromotherapy is the natural technique based on the use of colours to help your mind and body find their natural physical, mental and emotional balance. By choosing the LumiPlus option, 5 LED spotlights are added to your spa so that you can enjoy a spectacular ambient lighting system. Thanks to the 5 LED spotlights, you can choose the colours that match your mood at any given time.







The Bluetooth Audio System enables music to be played from any mobile phone, MP4 Player or audio equipment via a simple Bluetooth connection, without the need for any cables and with coverage of up to 7 metres. Now you can truly make your spa a centre of relaxation, health and beauty.

The Advance range has a 4.1 Bluetooth Audio system made up of 4 external loudspeakers, an internal subwoofer and a Bluetooth receiver.

The Essential range has a 2.1 Bluetooth Audio system made up of 2 external loudspeakers, an internal subwoofer and a Bluetooth receiver.

LumiPlus + Bluetooth Audio System option



Blue Connect Plus

Enjoy your Hot Tub with peace of mind

Blue Connect analyzes the quality of the water and shows you the needed chemicals for the maintenance of your Hot Tub.

Advanced technology connected to your smartphone

Blue Connect Plus is a smart hot tub water analyser that controls the quality of your water and informs you about the number of products available for your hot tub. All from your smartphone.

Sit back and relax. Thanks to Blue Connect, your Hot Tub is at your fingertips

Monitor your Hot Tub wherever you are with the connected Hot Tub water analyzer and the free Blue Connect app.



Balboa Electronics, standard

in all spas





AstralPool only uses new generation control systems made by BALBOA, a leading supplier of electronic controls for hydromassage tubs and spas.

With the continual improvement made to its designs and its innovative solutions to increase the quality and reliability of its systems, the Balboa EL/GL and VS/GS family of control systems has been designed using patented M7 technology for temperature and flow sensors, and its new universal control system increases the flexibility of its functions and reduces installation and configuration problems.

These characteristics make the controls even more reliable, easier to install and easier to use.





Ozone disinfection system

Ozone is "active oxygen", a special element found in nature. Ozone is a powerful oxidising agent and, unlike traditional chemical products, it does not leave toxic waste behind, and when it has done its work it simply turns back into oxygen. Moreover, tests have proved that it effectively kills bacteria and mould.

AstralPool manufactures spas that give high quality performance and supplies an integrated ozone generator as a standard feature in all of its portable spas. The ozonator has numerous benefits: the water in spas will be safer, cleaner, purer, free of chloramines, trihalomethane and other chlorine by-products, with a high redox potential. Greater water clarity and algae control are obtained using lower concentrations of chemical substances.

A spa with water purified with ozone is one of the most pleasant relaxation and hydrotherapy experiences.



Ultraviolet disinfection system

Spas equipped with the ultraviolet system are disinfected using UV technology. Thanks to a UV lamp, all bacteria in the water are destroyed. The advantages of the ultraviolet system can be summarized as follows:

- It ensures water remains fresh, clean and clear.
- It is an efficient and safe way of disinfecting the water.
- Its UV-C light breaks down combined chlorine.
- It protects the water from germs.
- It keeps the formation of mould, bacteria and algae under control.
- It can reduce the amount of chlorine and other chemical products used by up to 80%.
- It prevents the smell of chlorine and irritation to the skin and eyes (bloodshot eyes).
- It is more environmentally friendly than traditional methods.

Using this system, all bacteria, mould and algae will automatically be removed from your spa, and it will be protected from germs without the need for any kind of maintenance.




Aroma, only available for spas

with a blower

Aromatherapy offers the therapeutic properties of pure aromas for a natural treatment and makes a significant contribution in helping to restore your natural state of balance and harmony.

Nobody is indifferent to smells. They bring to mind emotions, memories and ideas. Increase the relaxing effect of your tub by adding a fragrance!





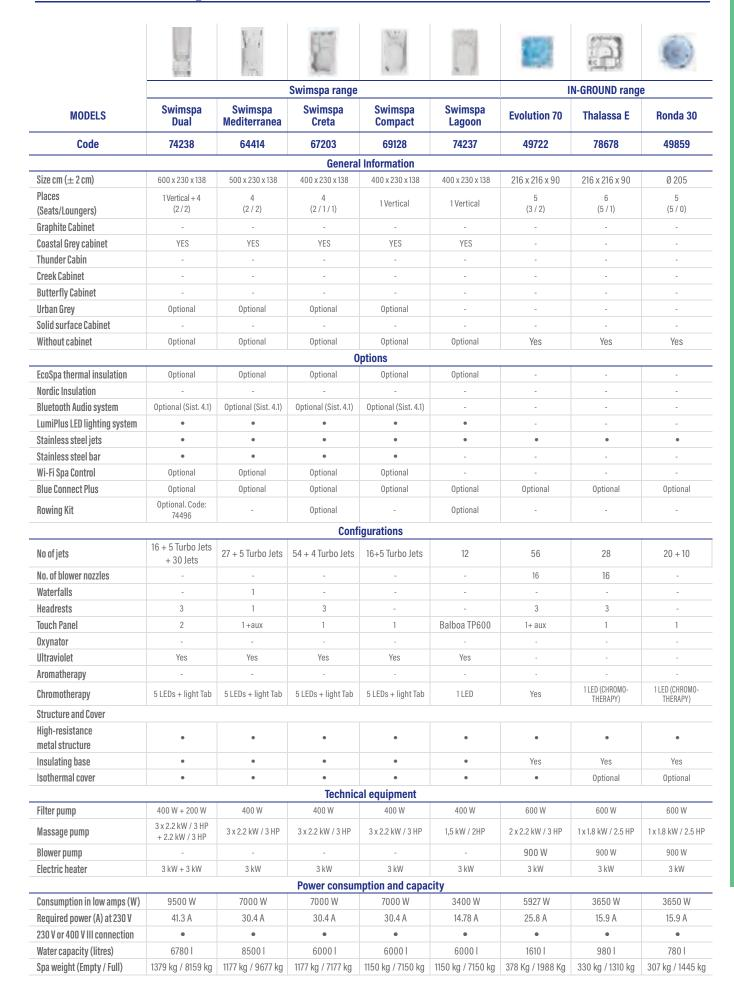
Model comparison



				D)	厄	1				3
	Ocean Dreams range						Е	ssential ranç	je	
MODELS	Pure	New'Art	Evolution	Atlantida 70	Pacific 70	Ocean 70	Select E	Emotion E	Equilibre E	Balance E
Code	68450	68449	32474	62399	69130	69863	76894	69122	73076	74134
				General Inf	ormation	1	1	1		
Size cm (± 2 cm)	220 x 220 x 78	220 x 220 x 78	233 x 233 x 91	216 x 216 x 90	216 x 216 x 90	216 x 167 x 74	216 x 216 x 90	216 x 216 x 90	216 x 167 x 74	198 x 198 x 74
Places (Seats/Loungers)	4 (4 / -)	5 (3 / 2)	5 (3 / 2)	5 (3 / 2)	6 (5 / 1)	3 (1 / 2)	6 (5 / 1)	5 (3 / 2)	3 (2 / 1)	5 (3 / 2)
Graphite Cabinet	-	-	•	•	•	•	•	•	-	-
Coastal Grey cabinet	-	-	-	-	-	-	-	-	-	-
Thunder Cabin	-	-	Optional	Optional	Optional	Optional	Optional	Optional	-	-
Creek Cabinet	-	-	Optional	Optional	Optional	Optional	-	-	-	-
Butterfly Cabinet	-	-	Optional	Optional	Optional	Optional	-	-	-	-
Inifinity Cabinet	-	-	-	-	-	-	-	-	•	•
Solid surface Cabinet	•	•	-	-	-	-	-	-	-	-
Without cabinet	-	-	Optional	Optional	Optional	Optional	Optional	Optional	Optional	Optional
	1	1		Optio						
EcoSpa thermal insulation	•	•	Optional	Optional	Optional	Optional	Optional	Optional	Optional	Optional
Nordic Insulation	Optional	Optional	Optional	Optional	Optional	Optional	-	-	-	-
Diversorth Audio quetom	Optional	Optional	Optional	Optional	Optional	Optional	Optional	Optional		Optional
Bluetooth Audio system	(Sist. 4.1)	(Sist. 4.1)	(Sist. 4.1)	(Sist. 4.1)	(Sist. 4.1)	(Sist. 4.1)	(Sist. 2.1)	(Sist. 2.1)	-	(Sist. 2.1)
LumiPlus LED lighting system	•	•	•	•	•	•	Optional	Optional	-	-
Stainless steel jets	•	•	•	•	•	•	•	•	•	•
Stainless steel bar	-	-	•	•	•	•	-	-	-	-
Wi-Fi Touch Panel	Optional	Optional	Optional	Optional	Optional	Optional	-	-	-	-
Blue Connect Plus	-	-	Optional	Optional	Optional	Optional	-	-	-	-
				Configur	ations					
No of jets	27	28	56	52	51	42	51	32	26	31
No. of blower nozzles	12	14	16	14	10	-	-	12	-	12
Waterfalls	-	-	-	2	2	-	1	-	-	-
Water Fountain	-	-	2	-	-	-	-	-	-	-
Headrests	2	3	3	3	3	3	3	3	3	3
Digital control panel	1	1	2	1	1	1	1	1	1	1
Oxynator	-	-	-	-	-	-	•	•	•	•
Ultraviolet	•	•	•	•	•	•	-	-	-	-
Aromatherapy	•	-	•	•	•	-	-	-	-	-
	5 LEDs +	5 LEDs +	5 LEDs +	5 LEDs +	5 LEDs +	5 LEDs +	11.50	11.50	1150	11.50
Chromotherapy	light Tab	light Tab	light Tab	light Tab	light Tab	light Tab	1 LED	1 LED	1 LED	1 LED
				Structure a	nd Cover					
High-resistance metal structure	•	•	•	•	•	•	•	•	•	•
Insulating ABS base	•	•	•	•	•	•	•	•	•	•
Isothermal cover	•	•	•	•	•	•	•	•	•	•
				Technical e	quipment					
Filter pump	200 W	200 W	200 W	200 W	200 W	200 W	200 W	200 W	-	-
Massage pump	1.8 kW / 2.5 HP	1.8 kW / 2.5 HP	2 x 2.2 kW / 3 HP	2 x 1.8 kW / 2.5 HP	2 x 1.8 kW / 2.5 HP	2.2 kW / 3 HP	2 x 1.8 kW / 2.5 HP	1 x 1.8 kW / 2.5 HP	1,8 kW / 2,5 HP, 2 Vel	1,8 kW / 2.5 HP, 2 Vel
Blower pump	1150 W	1150 W	400 W	400 W	400 W	-	-	400 W	-	400 W
Electric heater	3 kW	3 kW	3 kW	3 kW	3 kW	3 kW	3 kW	3 kW	3 kW	3 kW
			Powe	r consumption	on and capac	eity				
Consumption in low amps (W)	3400 W	3400 W	5200 W	4400 W	4400 W	3400 W	3780 W	3400 W	3.400 W	3400 W
Required power (A) at 230 V	14.6 A	14.6 A	22.4 A	19.1 A	19.1 A	14.6 A	16.8 A	14.6 A	14.6 A	14.6 A
230 V or 400 V III connection	•	•	•	•	•	•	•	•	•	•
Water capacity (litres)	975 I	975 I	1.610 l	1.138 l	1.138 l	780 l	930 I	930 l	780 l	935 I
Spa weight	450 kg /	450 kg /	378 kg /	327 kg /	327 kg /	229 kg /	327 kg /	327 kg /	307 kg /	246 kg /
					OLI III		OLI RG /		001 101	

ASTRALPOOL 🔨

Model comparison



Pure - Code 68450





TECHNICAL FEATURES	
Size in cm (± 2cm)	220 x 220 x 78
Positions (Seats / Loungers)	4 (4 / -)
Jets + blower nozzles	27 + 12
Maximum consumption in low amp - (A) at 230 V	3400 W - 14.6 A

Spa coding with options generated from the table on page 605.

Options:

- Audio Bluetooth 4.1
- Nordic Insulation
- Wi-Fi Touch Panel
- Blue Connect Plus

	Code	Standard Pack	Standard weight in kg	Standard volume in m³
PURE				
White Solid Surface Cabinet + PureLine + ECOSpa	68450SS336	-	-	-
White Solid Surface Cabinet + PureLine + Bluetooth Audio+ ECOSpa	68450SS337	-	-	-

New'Art - Code 68449







White (44) Solid surface Cabinet

TECHNICAL FEATURES	
Size in cm (\pm 2cm)	220 x 220 x 78
Positions (Seats / Loungers)	5 (3 / 2)
Jets + blower nozzles	28 + 14
Maximum consumption in low amp - (A) at 230 V	3400 W - 14.6 A

Spa coding with options generated from the table on page 605. $\,$

- Audio Bluetooth 4.1
- Nordic Insulation
- Wi-Fi Touch Panel
- Blue Connect Plus

	Code	Standard Pack	Standard weight in kg	Standard volume in m³
NEW'ART White Solid Surface Cabinet + PureLine + ECOSpa	68449SS336	-	-	-
White Solid Surface Cabinet + PureLine + Bluetooth Audio + ECOSpa	68449SS337	-	-	-

Evolution - Code 32474









White Colour (44) Graphite Cabinet

TECHNICAL FEATURES	
Size in cm (± 2cm)	233 x 233 x 90
Positions (Seats / Loungers)	5 (3 / 2)
Jets + blower nozzles	56+16+2 water fountains
Maximum consumption in low amp - (A) at 230 V	5200 W - 22.4 A

Spa coding with options generated from the table on page 605.

Options:

- ECOSpa
- Audio Bluetooth 4.1
- Nordic Insulation
- Wi-Fi Touch Panel
- Blue Connect Plus

	Code	Standard Pack	Standard weight in kg	Standard volume in m ³
EVOLUTION				
Metallic structure without furniture + Stainless steel jets + LumiPlus + Cover	32474A4320	-	-	-
Graphite cabinet + Stainless steel jets + Stainless steel bar + LumiPlus + Cover	32474AK332	-	-	-
Thunder cabinet + Stainless steel jets + Stainless steel bar + LumiPlus + Cover	32474AR332	-	-	-
Creek cabinet + Stainless steel jets + Stainless steel bar + LumiPlus + Cover	32474AT332	-	-	-
Butterfly Cabinet + Stainless Steel Jets + Stainless Steel Bar + LumiPlus + Cover	32474AW332	-	-	-

Atlantida 70 - Code 62399









Silver Colour (27) Thunder Cabinet

TECHNICAL FEATURES	
Size in cm (± 2cm)	216 x 216 x 90
Positions (Seats / Loungers)	5 (3 / 2)
Jets + blower nozzles	52 + 14 + 2 waterfalls
Maximum consumption in low amp - (A) at 230 V	4400 W / 19.1 A

Spa coding with options generated from the table on page 605. $\,$

Options:

- ECOSpa
- Audio Bluetooth 4.1
- Nordic Insulation
- Wi-Fi Touch Panel
- Blue Connect Plus

	Code	Standard Pack	Standard weight in kg	Standard volume in m³
ATLANTIDA 70				
Metallic structure without furniture + Stainless steel jets + LumiPlus + Cover	62399A4320	-	-	-
Graphite cabinet + Stainless steel jets + Stainless steel bar + LumiPlus + Cover	62399AK332	-	-	-
Thunder cabinet + Stainless steel jets + Stainless steel bar + LumiPlus + Cover	62399AR332	-	-	-
Creek cabinet + Stainless steel jets + Stainless steel bar + LumiPlus + Cover	62399AT332	-	-	-
Butterfly Cabinet + Stainless Steel Jets + Stainless Steel Bar + LumiPlus + Cover	62399AW332	-	-	-

We reserve the right to change, wholly or partially, the features of our products and the contents of this document, without prior notice

Pacific 70 - Code 69130









White Colour (44) Butterfly Cabinet

TECHNICAL FEATURES	
Size in cm (± 2cm)	216 x 216 x 90
Positions (Seats / Loungers)	6 (5 / 1)
Jets + blower nozzles	51+10 + 2 waterfalls
Maximum consumption in low amp - (A) at 230 V	4400 W / 19.1 A

Spa coding with options generated from the table on page 605. $\,$

Options:

- ECOSpa
- Audio Bluetooth 4.1
- Nordic Insulation
- Wi-Fi Touch Panel
- Blue Connect Plus

	Code	Standard Pack	Standard weight in kg	Standard volume in m³
PACIFIC 70				
Metallic structure without furniture + Stainless Steel Jets + LumiPlus + Cover	69130A4320	-	-	-
Graphite Cabinet + Stainless Steel Jets + Stainless Steel Bar + LumiPlus + Cover	69130AK332	-	-	-
Thunder Cabinet + Stainless Steel Jets + Stainless Steel Bar + LumiPlus + Cover	69130AR332	-	-	-
Creek Cabinet + Stainless Steel Jets + Stainless Steel Bar + LumiPlus + Cover	69130AT332	-	-	-
Butterfly Cabinet + Stainless Steel Jets + Stainless Steel Bar + LumiPlus + Cover	69130AW332	-	-	-

Ocean 70 - Code 69863









White (44) Creek Cabinet

TECHNICAL FEATURES	
Size in cm (± 2cm)	216 x 167 x 74
Positions (Seats / Loungers)	3 (1 / 2)
Jets	42
Maximum consumption in low amp - (A) at 230 V	3400 W / 14.6 A

Spa coding with options generated from the table on page 605.

- ECOSpa
- Audio Bluetooth 4.1
- Nordic Insulation
- Wi-Fi Touch Panel
- Blue Connect Plus

	Code	Standard Pack	Standard weight in kg	Standard volume in m³
OCEAN 70				
Metallic structure without furniture + Stainless Steel Jets + LumiPlus + Cover	69863A4320	-	-	-
Graphite Cabinet + Stainless Steel Jets + Stainless Steel Bar + LumiPlus + Cover	69863AK332	-	-	-
Thunder Cabinet + Stainless Steel Jets + Stainless Steel Bar + LumiPlus + Cover	69863AR332	-	-	-
Creek Cabinet + Stainless Steel Jets + Stainless Steel Bar + LumiPlus + Cover	69863AT332	-	-	-
Butterfly Cabinet + Stainless Steel Jets + Stainless Steel Bar + LumiPlus + Cover	69863AW332	-	-	-



Select E - Code 76894









White (44) Thunder Cabinet

TECHNICAL FEATURES	
Size in cm (± 2cm)	216 x 216 x 90
Positions (Seats / Loungers)	6 (5 / 1)
Jets	51 + 1 waterfall
Maximum consumption in low amp - (A) at 230 V	3.780 W / 16.8 A

Spa coding with options generated from the table on page 605.

Options:

- LumiPlus
- ECOSpa
- Audio Bluetooth 2.1

	Code	Standard Pack	Standard weight in kg	Standard volume in m³
SELECT E				
SELECT E Metallic structure without furniture + Stainless steel jets + Cover	76894A4300	-	-	-
SELECT E Graphite cabinet + Stainless steel jets + Cover	76894AP300	-	-	-
SELECT E Thunder cabinet + Stainless steel jets + Cover	76894AQ300	-	-	-

Emotion E - Code 69122









White (44) Thunder cabinet

TECHNICAL FEATURES	
Size in cm (± 2cm)	216 x 216 x 90
Positions (Seats / Loungers)	5 (3 / 2)
Water Jets	32
Air Jets	12
Maximum consumption in low amp - (A) at 230 V	3.400 W - 14.8 A

Spa coding with options generated from the table on page 605.

- ECOSpa
- LumiPlus
- Audio Bluetooth 2.1

	Code	Standard Pack	Standard weight in kg	Standard volume in m³
EMOTION E				
Metallic structure without furniture + Stainless steel jets + Cover	69122A4300	-	-	-
Graphite cabinet + Stainless steel jets + Cover	69122AP300	-	-	-
Thunder cabinet + Stainless steel jets + Cover	69122AQ300	-	-	-

Equilibre E - Code 73076









White (44) Infinity Cabinet

TECHNICAL FEATURES	
Size in cm (± 2cm)	216 x 167 x 74
Positions (Seats / Loungers)	3 (1 / 2)
Jets	26
Maximum consumption in low amp - (A) at 230 V	3400 W - 14.8 A

Spa coding with options generated from the table on page 605.

Options:

• ECOSpa

	Code	Standard Pack	Standard weight in kg	Standard volume in m ³
EQUILIBRE E				
Metallic structure without furniture + stainless steel jets + cover	73076A4300	-	-	-
Infinity cabinet + stainless steel jets + cover	73076AC300	-	-	-

Balance E - Code 74134









White (44) Infinity Cabinet

TECHNICAL FEATURES	
Size in cm (± 2cm)	198 x 198 x 74
Positions (Seats / Loungers)	5 (3 / 2)
Jets	31
Maximum consumption in low amp - (A) at 230 V	3400 W - 14.6 A

Spa coding with options generated from the table on page 605.

- ECOSpa
- Audio Bluetooth 2.1

	Code	Standard Pack	Standard weight in kg	Standard volume in m ³
BALANCE E				
Metallic structure without furniture + stainless steel jets + cover	74134A4300	-	-	-
Infinity cabinet + stainless steel iets + cover	74134AC300	-	-	-

Swimspa Dual - Code 74238





600 x 230 x 138
1 Vertical 4 (2/2)
30 Jets 16+5 Turbo jets
9500 W / 41.3 A

Coding generated with the initial table on page 605.

Options:

- ECOSpa
- Audio Bluetooth 4.1
- Blue Connect Plus
- Rowing Kit code 74496
- Wi-Fi Spa Control

	Code	Standard Pack	Standard weight in kg	Standard volume in m³
DUAL SWIMSPA				
Coastal Grey Cabinet + Stainless Steel Jets + LumiPlus + Cover	74238A1320	-	-	-
Urban Grey Cabinet + Stainless Steel Jets + LumiPlus + Cover	74238AB320	-	-	-
Metallic structure without furniture + Stainless steel jets + LumiPlus + Cover	74238A4320	-	-	-

Swimspa Mediterranea - Code 64414





	TECHNICAL FEATURES	
	Size in cm (± 2cm)	500 x 230 x 138
	Positions (Seats / Loungers)	4 (2 / 2)
	Jets	27 jets + 5 Turbo jets
Maximur at 230 V	Maximum consumption in low amp - (A) at 230 V	7000 W / 30.5 A

Coding generated with the initial table on page 605.

Options:

- ECOSpa
- Audio Bluetooth 4.1
- Blue Connect Plus
- Wi-Fi Spa Control



	Code	Standard Pack	Standard weight in kg	Standard volume in m³
MEDITERRANEA SWIMSPA				
Coastal Grey Cabinet + Stainless Steel jets + LumiPlus + Cover	64414A1320	-	-	-
Urban Grey Cabinet + Stainless Steel jets + LumiPlus + Cover	64414AB320	-	-	-
Metallic structure without furniture + Stainless Steel jets + LumiPlus + Cover	64414A4320	-	-	-
For Kit + Stainless Steel jets + Colour LEDS + Digital Control Panel + Cover	65353SE311	-	-	-

Model 65353 must be supplied with the compact kit, code 64972CE001.

Swimspa Creta - Code 67203





TECHNICAL FEATURES	
Size in cm (± 2cm)	400 x 230 x 138
Positions (Seats / Loungers)	4 (2 / 1 / 1)
Jets + blower nozzles	54 jets + 4 Turbo jets
Maximum consumption in low amp - (A) at 230 V	7000 W / 30.5 A



Coding generated with the initial table on page 605.

Options:

- ECOSpa
- Audio Bluetooth 4.1
- Blue Connect Plus
- Rowing Kit
- Wi-Fi Spa Control

	Code	Standard Pack	Standard weight in kg	Standard volume in m³
CRETA SWIMSPA				
Coastal Grey Cabinet + Stainless Steel jets + LumiPlus + Cover	67203A1320	-	-	-
Urban Grey Cabinet + White LumiPlus	67203AB320	-	-	-
Metallic structure without furniture + Stainless steel jets + LumiPlus + Cover	67203A4320	-	-	-
For Kit + Stainless Steel jets + Colour LEDS + Digital Control Panel + Cover	67587SE311	-	-	-

Model Creta must be supplied with the compact kit, code 64972CE001

Swimspa Compact - Code 69128





TECHNICAL FEATURES	
Size in cm (± 2cm)	400 x 230 x 138
Positions (Seats / Loungers)	1 Vertical
Jets + blower nozzles	16+5 Turbo Jets
Maximum consumption in low amp - (A) at 230 V	7000 W / 30.5 A

Coding generated with the initial table on page 605. Options:

- EcoSpa
- Audio Bluetooth 4.1
- Blue Connect Plus
- Wi-Fi Spa Control

	Code	Standard Pack	Standard weight in kg	Standard volume in m ³
COMPACT SWIMSPA				
Coastal Grey Cabinet + Stainless Steel Jets + LumiPlus + Cover	69128A1320	-	-	-
Urban Grey Cabinet + White LumiPlus	69128AB320	-	-	-
Metallic structure without furniture + Stainless Steel Jets + LumiPlus + Cover	69128A4320	-	-	-
For kit + Stainless Steel jets + color LEDS + Digital Control Panel+ Cover	69129SE311	-	-	-

Model Compact must be supplied with the compact kit, code 64972CE001

We reserve the right to change, wholly or partially, the features of our products and the contents of this document, without prior notice









TECHNICAL FEATURES	
Size in cm (\pm 1cm)	400 x 230 x 138
Positions (Seats / Loungers)	1 vertical
Jets + blower nozzles	12
Maximum consumption in low amp - (A) at 230 V	3400 W / 14.78 A
Color available (Acrylic)	44-White 59-Sterling 46-Blue Marble
Cabinet color	Coastal Grey
Water capacity (lit)0	6.000

Coding generated with the initial table on page 605.

- ECOSpa
- Blue Connect Plus
- Fitness Kit and Swimming Kit

	Code	Standard Pack	Standard weight in kg	Standard volume in m ³
SWIMSPA LAGOON				
Swimspa Lagoon	74237	-	-	-

Evolution 70 inground - code 49722

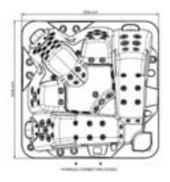






White (44)





Size	233 x 233 x 90
ets	56+16
Drain	1
Electronic control panel	2
Positions (Seats / Loungers)	5 (3 / 2)
Vater Capacity	1.610 l
mpty/full Spa weight	378 Kg / 1.988 Kg
leadrest	3
over	Yes
ED Chromotherapy projector	Yes
ets	Stainless steel
Aromatherapy	No
Cascade	No
Metallic structure	Yes

	Code	Standard Pack	Standard weight in kg	Standard volume in m³
EVOLUTION 70				
Standard + light + digital control panel	49722SE310	-	-	-
Standard + light + digital control panel + cover	49722SE311	-	-	-

The Spa must be supplied with the filter kit, code 49849CE000

Thalassa E inground - code 78678





Blue Marble (46)

Code

Standard





TECHNICAL FEATURES	
Size	216 x 216 x 90
Jets	28+16
Drain	1
Electronic control panel	Yes
Positions (Seats / Loungers)	6 (5 / 1)
Water Capacity	980 l
Empty/full Spa weight	330 Kg / 1310 Kg
Headrest	3
Cover	Yes
LED Chromotherapy projector	Yes
Jets	Stainless steel
Cascade	No
Metallic structure	Yes

Standard weight Standard volume

		Pack	in kg	in m³
THALASSA E				
Standard + Light + Digital control panel	78678SE310	-	-	-
Standard + Light + Digital control panel + cover	78678SE311	-	-	-

The Spa must be supplied with the filter kit, code 41993CE000 or 41993CE001. Spa cover sold separately. See section "Spa accessories".



Ronda 30 - Code 49859

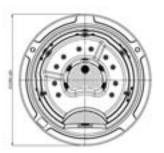






Size	Ø 205 (± 2 cm)
ets + nozzles	20 + 10
Drain	1
Digital control panel	Yes
Positions (Seats / Loungers)	5 (5 / 0)
Water Capacity	780 l
mpty/full Spa weight	307 kg / 1445 kg
Chromotherapy LED light	Yes
ets	Stainless steel
Metallic structure	Yes
Cover	Yes





Fully fitted with pipe assembly, skimmer, main drain, filtering, hydromassage and blower nozzles, hydromassage digital control buttons and two Venturi inlets. With adjustable bracket for easy installation.

	Code	Standard Pack	Standard weight in kg	Standard volume in m³
RONDA 30				
Standard + Light + Digital control panel	49859SE310	-	-	-
Standard + Light + Digital control panel + Cover	49859SE311	-	-	-

The Spa must be supplied with the filter kit. code 41993CE000 or 41993CE001.

Compact kit

for Thalassa, Evolution 70 and Ronda 30







	Code	Standard Pack	Standard weight in kg	Standard volume in m³
Compact kit	41993CE000	-	-	-
Compact kit	41993CE001	-	-	-
Compact kit	41993	-	-	-

TECHNICA	AL FEAT	TURES									
Code		Oxynator	Digita control p			ompact veight	Asse volu	•	Max. : volui	•	Massage pump
41993CE0	000		-			COlea	2.05	3	1000) I	2.2 kW
41993CE0	001	•	-			60 kg	2.03) III°	1000	<i>)</i> I	Z.Z KVV
Code	Filter		Blower pump	Elect heat		Volta	ge		wer ements	Len	gth x width x height
41993	500	0.6 kW 7000 l/h	0.9 kW	3 kV	V	230 V or 4	00 V III	3852 W	/ 16.7 A*	115	x 75 x 105 mm

Compact kit

for Evolution 70 inground









	Code	Standard Pack	Standard weight in kg	Standard volume in m³
Compact kit	41849	-	-	-

TECHNICAL	FEATURES						
Code	Oxynator	Digital control panel*	Chromotherapy	Compact weight	Assembly volume	Max. spa volume	Massage pump
41849	Optional	-	•	70 kg	2.05 m ³	1610 l	2.2 kW x 2

^{*} In the Spa + Compact Kit option, the digital control option must be selected.

Compact kit

for Swimspa Mediterranea







	Code	Standard Pack	Standard weight in kg	Standard volume in m³
Compact kit	64972CE001 64972	-	-	-
Compact kit	04972	-	-	-

			Dia	ital		Comp	act	Assembly	Max. s	าล	Massage
Code	0xyn	ator		panel*	Chromotherapy	weig		volume	volum		pump
64972CE001	•			-	•	70 k	g	2.05 m ³	8500		3 x 2.2 kW / 3hp
Code	Filter (mm)		ration ump	Electric heater	Voltage			Power requirements	5	Ler	igth x width x height
64972	500		6 kW 00 l/h	3 kW	230 V or 400	V III		7352 W / 31.9 A*		114	x 100 x 112 mm

Consumption in Low Amp at 230 V. * In the Spa + Compact Kit option, the digital control option must be selected.

Consumption in Low Amp at 230 V. * In the Spa + Compact Kit option, the digital control option must be selected.



Covers for spas





Portable spa cover

DESCRIPTION

	Code	Standard Pack	Standard weight in kg	Standard volume in m³
THALASSA E spa cover	65977	1	17	0.40
EVOLUTION 70 inground spa cover	32690	1	16	0.36
RONDA 30 spa cover	51288	1	15	0.27



Cover Stand



DESCRIPTION

Metal Stand for simple handling of the cover.

	Code	Standard Pack	Standard weight in kg	Standard volume in m ³
Cover Stand	28462	1	10	0.118

Spa access steps



	Code	Standard Pack	Standard weight in kg	Standard volume in m³
Basic staircase coastal grey	60194	1	5	0.07
Swimspa staircase	57000CL01	1	35	0.59
Synthetic wood staircase				
In Graphite	42002CL0K	1	15	0.09
In Thunder	42002CL0R	1	15	0.09
In Creek	42002CL0T	1	15	0.09
In Butterfly	42002CL0W	1	15	0.09



42002CL0K



60194



57000CL01



42002CL0R



42002CL0T



42002CL0W



COMPLEMENTS FOR SPAS



Spa parasol in Cameo with LED ASTRALPOOL A

	Code	Standard Pack	Standard weight in kg	Standard volume in m³
Spa parasol in Cameo with LED	60220	2	15	2



Portable spa handrail holder



	Code	Standard Pack	Standard weight in kg	Standard volume in m³
Portable spa handrail holder	60226	2	8	0.95



Spa filter cartridge cleaner



	Code	Standard Pack	Standard weight in kg	Standard volume in m³
Spa filter cartridge cleaner	60197	1	2	0.04





2 1/2" adjustable jet



DESCRIPTION

Regulates proportion of air-water outlet. 50 mm diameter water inlet and 32 mm air inlet. Flow: 4 m³/hour. Pressure 0.8 a.t.m.

 Code	Standard Pack	Standard weight in kg	Standard volume in m³
32641	12	7.625	0.028

2" threaded jet





DESCRIPTION

Water inlet diameter of 50 mm and air inlet diameter of 32 mm. Flow rate of 4 m³/hour. Atm pressure of 0.8.

Code	Standard Pack	Standard weight in kg	Standard volume in m ³
33586	12	7.625	0.028

2" jet thread for liner





DESCRIPTION

Water inlet diameter of 50 mm and air inlet diameter of 32 mm. Flow rate of 4 m³/hour Atm pressure of 0.8.

Code	Standard Pack	Standard weight in kg	Standard volume in m³
70532	12	7.625	0.028

2" main drain





DESCRIPTION

With elbow for gluing to Ø 50 mm pipe.

Code	Standard Pack	Standard weight in kg	Standard volume in m³
04042	15	4.8	0.028



Adjustable air inlet

ASTRALPOOL A

DESCRIPTION

1"for air regulation to Venturi system for jet function.

Code	Standard Pack	Standard weight in kg	Standard volume in m ³
04045	25	6.0	0.028





LINER ACCESSORIES

Adjustable silent air inlet



DESCRIPTION

Silent Venturi for jet air flow control. Air intake is through embedded part. Attaches to air distributor code 33937.

 Code	Standard Pack	Standard weight in kg	Standard volume in m³
33938	25	8.5	0.028



5 outlet air distributor



for Venturi system

DESCRIPTION

5 outlet air distributor for gluing to Venturi system with code 33938. Outlets for clamping a flexible hosepipe of 10 mm inner diameter.

 Code	Standard Pack	Standard weight in kg	Standard volume in m ³
33937	25	8.5	0.028



6 outlet air distributor



for Venturi system

DESCRIPTION

6 outlet air distributor to attach to pipes with a 10 mm inner diameter and glue to 15 mm pipes.

Code	Standard Pack	Standard weight in kg	Standard volume in m³
33936	25	8.5	0.028



10 outlet air distributor



DESCRIPTION

10 outlet air distributor to attach to pipes with a 10 mm inner diameter and glue to 50 mm pipes.

Code	e Stand Pad		weight Standard volume g in m³
3534	6 2	5 8.5	0.028





4 water outlet manifold





DESCRIPTION

Manifold for gluing to 50 mm pipe, 4 outlets for clamping a hosepipe of 20 mm inner diameter.

Code	Standard Pack	Standard weight in kg	Standard volume in m ³
33934	25	8.5	0.028



8 water outlet manifold



DESCRIPTION

Manifold for gluing to 50 mm pipe, 8 outlets for clamping a hosepipe of 20 mm inner diameter.

Code	Standard Pack	Standard weight in kg	Standard volume in m ³
33935	25	8.5	0.028



Threaded blower nozzle



DESCRIPTION

For air distribution into the SPA from the blowers. Flow rate 5.4 to $7.5~\text{m}^3/\text{h}$.

	Code	Standard Pack	Standard weight in kg	Standard volume in m³
White plastic front panel	27602	80	1.6	0.03
Stainless steel front panel	43440	80	1.6	0.03



Blower nozzle for gluing

ASTRALPOOL A

DESCRIPTION

For air distribution into the SPA from the blowers. Flow rate 5.4 to 7.5 m³/h.

	Code	Standard Pack	Standard weight in kg	Standard volume in m³
White plastic front panel	28460	80	1.6	0.03
Stainless steel front panel	43441	80	1.6	0.03



LINER ACCESSORIES

Blower nozzle lateral outlet 3/8"



DESCRIPTION

For air distribution into the SPA from the blowers. Flow rate 5.4 to 7.5 m³/h.

	Code	Standard Pack	Standard weight in kg	Standard volume in m³
White plastic front panel	34318	80	1.6	0.03
Stainless steel front panel	43442	80	1.6	0.03



2" return unit



DESCRIPTION

For return line and massage.

 Code	Standard Pack	Standard weight in kg	Standard volume in m³
04034	25	5.0	0.028



Pneumatic push button

ASTRALPOOL A

DESCRIPTION

For starting and stopping massage and hydromassage functions.

	Code	Standard Pack	Standard weight in kg	Standard volume in m³
For max. 15 m For max. 7 m simple	04047 04048	20 40	0.5 1.6	0.028 0.028
For max. 7 m simple, with thread	09667	20	0.5	0.028

Plastic tube



DESCRIPTION

For pneumatic signal from press button to switch. Inner Ø 3.5 mm.

 Code	Standard Pack	Standard weight in kg	Standard volume in m³
04054	50	3.33	0.006



Stainless steel accessories should not be used in pools with salt electrolysis systems

Rotating jet





DESCRIPTION

Flow rate 2 to 2.5 m³/h.

Code	Standard Pack	Standard weight in kg	Standard volume in m³
20297	25	3.33	0.028



Twin rotating jet

ASTRALPOOL 🔨



Flow rate 2 to 2.5 m³/h.

Code	Standard Pack	Standard weight in kg	Standard volume in m³
20296	25	3.83	0.028



Rotating jet housing

ASTRALPOOL A

Code	Standard Pack	Standard weight in kg	Standard volume in m³
20299	15	3.33	0.028



Jet housing for linear pool

ASTRALPOOL 🔨

Code	Standard Pack	Standard weight in kg	Standard volume in m³
63144	12	3.33	0.028



2 1/2" wall conduit for rotating jet

ASTRALPOOL 🔨

DESCRIPTION

Made up of: The jet body, 20 cm wall conduit, niche, threaded fitting, front body. Jet not included.

Flow rate 5 m³/h at 1 bar.

Code	Standard Pack	Standard weight in kg	Standard volume in m³
20295	4	4	0.018



Chrome accessories only suitable for tubs that do not use any chemical treatment.

Not suitable for pools.

Pool Jet accessories are designed for pools that have a hydromassage section.



ASTRALPOOL 🖍



Flow rate 2.4 to 3.6 m³/h. Accessories compatible with 2½" handrail for Pool Jet.

	Code	Standard Pack	Standard weight in kg	Standard volume in m³
Stainless steel finish*	63148	25	3.83	0.028
White finish	63149	25	3.83	0.028

Pool Jet 1 Rotating Jet

ASTRALPOOL A



Flow rate 2.4 to 3.6 m³/h. Accessories compatible with 2½" handrail for Pool Jet.

	Code	Standard Pack	Standard weight in kg	Standard volume in m³
Stainless steel finish*	63150	25	3.83	0.028
White finish	63151	25	3.83	0.028

Pool Jet 2 Rotating Jets

ASTRALPOOL 🔨



Flow rate 2.4 to 3.6 m³/h. Accessories compatible with 2½" handrail for Pool Jet.

	Code	Standard Pack	Standard weight in kg	Standard volume in m³
Stainless steel finish* White finish	63152	25	3.83	0.028
	63153	25	3.83	0.028

Pool Jet Rotating Beehive

ASTRALPOOL A



Flow rate 2.4 to 3.6 m³/h. Accessories compatible with 2½" handrail for Pool Jet.

	Code	Standard Pack	Standard weight in kg	Standard volume in m ³
Stainless steel finish* White finish	63154	25	3.83	0.028
	63155	25	3.83	0.028

Wall conduit for Pool Jet

ASTRALPOOL A



Made up of: The jet Straight body (20 mm Air x 32 mm Water), 20 cm wall conduit, niche, front body. Jet not included.

Code	Standard Pack	Standard weight in kg	Standard volume in m ³
63146	4	4	0.018







Chrome accessories only suitable for tubs that do not use any chemical treatment.

Not suitable for pools.

1 1/2" main drain





DESCRIPTION

With elbow for gluing Ø 50 mm pipe.

	Code	Standard Pack	Standard weight in kg	Standard volume in m³
Chrome-plated bronze front panel	04104	3	7.5	0.028



Adjustable air inlet

ASTRALPOOL 🔨



3/4" to control air massage to Venturi system for jet function.

	Code	Standard Pack	Standard weight in kg	Standard volume in m³
Chrome-plated bronze front panel	04108	10	9.0	0.028
White plastic front panel	04110	10	3.0	0.028



Pneumatic push button

ASTRALPOOL 🔨

DESCRIPTION

For starting and stopping massage and hydromassage functions.

	Code	Standard Pack	Standard weight in kg	Standard volume in m³
Chrome-plated bronze front panel	04111	10	6.0	0.028
White plastic front panel	04113	12	6.0	0.028



Blower Inlet

ASTRALPOOL A

DESCRIPTION

For minispa air distribution from the blower. 1 ½" thread.

	Code	Standard Pack	Standard weight in kg	Standard volume in m³
Chrome-plated bronze front panel	04114	20	7.5	0.028



Chrome accessories only suitable for tubs that do not use any chemical treatment.

Not suitable for pools.

11/4" jet with adaptor to water return





DESCRIPTION

Jet with adaptor to return water to pipe. Also adaptor to connect to water return and air circulation pipe, solvent for inner \emptyset 32 mm, directional.

	Code	Standard Pack	Standard weight in kg	Standard volume in m³
Chrome-plated bronze front panel	04095	8	12.0	0.028
White plastic front panel	04097	12	12.0	0.028



11/4" jet

ASTRALPOOL 🔨

DESCRIPTION

With adaptor to connect to return water pipe and Venturi system to glue to Ø 32 mm pipe, directional.

	Code	Standard Pack	Standard weight in kg	Standard volume in m³
Chrome-plated bronze front panel White plastic front panel	04092	8	10.0	0.028
	04094	24	5.0	0.028



11/4" return inlet

ASTRALPOOL 🔨

	Code	Standard Pack	Standard weight in kg	Standard volume in m³
Built in chrome brass	04100	4	15.0	0.028
Built in white plastic	04103	12	3.5	0.028



Programmable digital thermostat



DESCRIPTION

To operate ON/OFF contactor.

Code	Standard Pack	Standard weight in kg	Standard volume in m³
11288	20	0.5	0.003



Electric press button

ASTRALPOOL 🔨

DESCRIPTION

230 V 50 Hz.

Code	Standard Pack	Standard weight in kg	Standard volume in m³
74467	1	1.5	0.003



Electropneumatic equipment

ASTRALPOOL 🔨

DESCRIPTION

With two switches. Up to 1.47 kW (2HP).

Code	Standard Pack	Standard weight in kg	Standard volume in m³
04053	2	4.0	0.028



Pneumatic switch

ASTRALPOOL A

DESCRIPTION

For starting and stopping massage and hydromassage functions.

	Code	Standard Pack	Standard weight in kg	Standard volume in m³
Pneumatic switch	04050	25	1.0	0.028
Pneumatic switch and presostat	11290	6	0.5	0.028
Pneumatic presostat	11291	12	1.0	0.028

AIR BLOWERS

Continuous operation

lateral turbo blower pump





DESCRIPTION

Air pump designed for spas, hydromassage tubs and similar which produces a constant stream of air bubbles at medium and high air volume levels. It can also be used to stir up the filter bed, for example in backwash cycles where a low intensity air current is required. The filter casing and impeller are made from an injected aluminium alloy whilst the motor spindle is manufactured from stainless steel, with the impeller dynamically balanced and directly adapted to the spindle. The motors, 2 single phase or 3 phase for continuous use, are made from steel in compliance with CEI 2/3 1988 regulations, and feature IP54 external protection and class-F insulation. The pumps can be mounted horizontally or vertically. Moreover, since there is no contact between the mobile parts and the pump static discharges, neither lubrication nor maintenance is necessary and it also doesn't cause wear on the parts.

The turbines have a maximum working temperature of 40°C. Do not use in conjunction with aggressive, inflammable or explosive gases.

Model	Code	Frequency (Hz)	Power supply (V)	Phase	Flow rate (m³/h)	Maximum pressure (mbar)	Standard weight (kg)	Standard volume (m³)
Blower 0.4 kW	22070	50	Δ 200-240 Y 345-415	3	80	130	10	0.045
Blower 0.5 kW	33970	60	Δ 220-275 Y 380-480	3	98	170	10	0.045
Blower 0.85 kW	25200	50	200-240	1	145	160	17	0.050
Blower 0.95 kW	35388	60	200-240	1	175	160	17	0.059
Blower 0.85 kW	25207	50	Δ 200-240 Y 345-415	3	145	160	10	0.045
Blower 0.95 kW	35387	60	Δ 220-275 Y 380-480	3	175	160	16	0.045
Blower 1.3 kW	21000	50	200-240	1	210	170	00	0.050
Blower 1.5 kW	31090	60	200-240	1	255	140	23	0.059
Blower 1.3 kW	01001	50	Δ 200-240 Y 345-415	3	210	170	00	0.050
Blower 1.5 kW	31091	60	Δ 220-275 Y 380-480	3	255	140	22	0.059
Blower 1.5 kW	00074	50	200-240	1	210	220	0.4	
Blower 1.75 kW	33971	60	200-240	1	255	220	24	0.064
Blower 1.6 kW	01000	50	Δ 200-240 Y 345-415	3	210	220	00	0.004
Blower 2.1 kW	31092	60	Δ 220-275 Y 380-480	3	255	220	- 23	0.064
Blower 1.6 kW 2V	05000	50	Δ 200-240 Y 345-415	3	150	300	0.5	0.087
Blower 2.06 kW 2V	35389	60	Δ 220-275 Y 380-480	3	180	310	25	
Blower 2.2 kW	04000	50	Δ 200-240 Y 345-415	3	318	230	30	0.097
Blower 2.55 kW	31093	60	Δ 220-275 Y 380-480	3	376	220		
Blower 3.0 kW 2V	01004	50	Δ 200-240 Y 345-415	3	230	410	40	0.126
Blower 3.45 kW 2V	31094	60	Δ 220-275 Y 380-480	3	275	400	40	
Blower 3.0 kW	04005	50	Δ 200-240 Y 345-415	3	318	280	0.0	0.007
Blower 3.45 kW	31095	60	Δ 220-275 Y 380-480	3	376	280	36	0.097
Blower 4.3 kW 2V	01000	50	Δ 345-415 Y 600-720	3	520	600	F.4	0.017
Blower 4.8 kW 2V	31096	60	Δ 380-480 Y 660-720	3	385	320	54	0.217
Blower 5.5 kW	01007	50	△ 345-415 Y 600-720	3	530	320	00	0.10
Blower 6.3 kW	31097	60	Δ 380-480 Y 660-720	3	620	340	63	0.16
Blower 5.5 kW 2V	00070	50	Δ 345-415 Y 600-720	3	320	515	0.0	0.004
Blower 6.3 kW 2V	33972	60	Δ 380-480 Y 660-720	3	385	530	- 66	0.201
Blower 7.5 kW	01000	50	Δ 345-415 Y 600-720	3	530	400		6.10
Blower 8.6 kW	31098	60	Δ 380-480 Y 660-720	3	620	400	66	0.16
Blower 11 kW 2V		50	Δ 345-415 Y 600-720	3	520	600	4	
Blower 12.6 kW 2V	33973	60	Δ 380-480 Y 660-720	3	620	600	104	0.353
Blower 12.5 kW	20074	50	Δ 345-415 Y 600-720	3	1050	270	110	0.050
Blower 14.5 kW	33974	60	Δ 380-480 Y 660-720	3	1250	260	116	0.353



AIR BLOWERS

Intermittent operation

air blower, 900 W



	Code	Standard Pack	Standard weight in kg	Standard volume in m³
0.90 kW flow 54 m³/h at 1.5 m water head	19289	1	3.5	0.028



Water pump



DESCRIPTION

ABS (25%) and fibreglass (75%) housing. A 0.37 kW (0.5 hp) motor. IP-55 electrical connection rating of 24 V 220 V $1\sim 50$ Hz . 2" male suction connection. 11/2" male return connection.

	Code	Standard Pack	Standard weight in kg	Standard volume in m ³
Water pump	04091	1	6.0	0.016

TECHNICAL FEATURES						
Water head	m³/h					
2	16.5					
4	14.8					
6	12.6					
8	10					
10	7					



Intermittent operation

air blower



	Code	Standard Pack	Standard weight in kg	Standard volume in m³
At 1 m water head				
0.74 kW, Flow 65 m ³ /h	06862	1	3.5	0.028
1.10 kW, Flow 133 m ³ /h	06863	1	3.5	0.028

Cala Pump





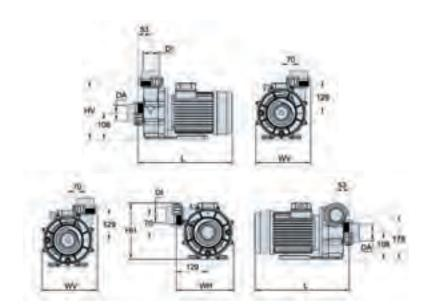


DESCRIPTION

Centrifugal pump for spas, backwashes and other applications.

- Pump body manufactured in polypropylene reinforced with fibreglass, resistant to pool chemical products thus guaranteeing long and excellent duration.
- Turbine in Noryl.
- Graphite and ceramic mechanical seal.
- AISI 316L stainless steel motor spindle.
- Enclosed motor, completely silent, with IP-55 protection at 2850 r.p.m. Single phase power voltage at 230V-50Hz or triphase at 230/400-50Hz.
- Versions from 1.5 to 4.5 HP.
- Suction and return connections for gluing hoses included with the pump.
- Suction and return at Ø63.

	Code	Standard Pack	Standard weight in kg	Standard volume in m³
Single phase 1.1 kW Cala Pump	CA150M	1	15.0	0.058
Tri phase 1.1 kW Cala Pump	CA150T	1	15.0	0.058
Single phase 1.5 kW Cala Pump	CA200M	1	16.5	0.058
Tri phase 1.5 kW Cala Pump	CA200T	1	16.5	0.058
Single phase 2.2 kW Cala Pump	CA300M	1	19.5	0.058
Tri phase 2.2 kW Cala Pump	CA300T	1	19.5	0.058
Single phase 2.9 kW Cala Pump	CA400M	1	22.5	0.058
Tri phase 3.3 kW Cala Pump	CA450T	1	22.5	0.058



TECHNICAL FEATURES									
0.1	Pov	wer				Size			
Code	kW	HP	L	WV	HV	WH	НН	DA	DI
CA150M	1.1	1.5	350	225	237	235	228	Ø63	Ø63
CA150T	1.1	1.0	330	223	231	230	220	M02	M02
CA200M	1.5	2.0	365	225	237	235	228	Ø63	Ø63
CA200T	1.0	2.0	303	223	231	233	220	Ø03	Ø03
CA300M	2,2	3.0	385	225	237	235	228	063	063
CA300T	2.2	3.0	363	223	231	233	220	Ø03	Ø03
CA400M	2.9	4.0	415	225	237	235	228	Ø63	Ø63
CA450T	3.3	4.5	415	223	231	235	228	M03	M03



The sauna pictures do not show the standard product (some accessories can be included from table Accessories Summary). Please note the codes of the accessories when ordering.

- The benefits of an AstralPool sauna range from muscle relaxation to sweat stimulation thanks to their hot and dry environment (relative humidity between 20% and 50%).
- AstralPool saunas are made from prefabricated panels with interior insulation in mineral wool and aluminium.
- The wall coating is covered with pre-treated wood that has been fired and dried to last for many years.



Miramonte sauna



DESCRIPTION

Miramonte sauna reflects the excellence of a Finnish sauna formed of high-quality white pinewood vertical panels and abachi timber flooring. The entire front panel of the Miramonte sauna is glazed to showcase the LED lighting inside. Also includes 2 benches with abachi headrests and a heater adapted to each size.

Dimensions (mm)	Code	Standard Pack	Standard weight in kg	Standard volume in m³
Saunas				
200 x 150 x 210	70470	-	-	-
200 x 200 x 210	70471	-	-	-
250 x 200 x 210	70439	-	-	-
250 x 250 x 210	70440	-	-	-
300 x 250 x 210	70441	-	-	-
300 x 300 x 210	70442	-	-	-
Accessories				
Stainless steel accessories set	70443	un.	-	-
Set of decorative salt elements	70444	un.	-	-
Outside wall finished with vertical timber panels	70447	metre length	-	-
Stone-based decorative wall protection	70456	un.	-	-
Remote control kit for RGB colours	70457	un.	-	-



2 seats, code 70470-70471

4 seats, code 70439-70442



The Miramonte sauna can be made to order in the following woods: spruce, thermo Aspen, Canadian spruce and red cedar.

TECHNICAL FEATURES								
Code	Туре	Dimensions (cm)	Heating (kW)	Control unit				
70470	Miramonte sauna	200 x 150 x 210	7 kW 230/400V 3~	Touchscreen / Exterior				
70471	Miramonte sauna	200 x 200 x 210	7 kW 230/400V 3~	Touchscreen / Exterior				
70439	Miramonte sauna	250 x 200 x 210	9 kW 230/400V 3~	Touchscreen / Exterior				
70440	Miramonte sauna	250 x 250 x 210	9 kW 230/400V 3~	Touchscreen / Exterior				
70441	Miramonte sauna	300 x 250 x 210	10.8 kW 230/400V 3~	Touchscreen / Exterior				
70442	Miramonte sauna	300 x 300 x 210	13.5 kW 230/400V 3~	Touchscreen / Exterior				



Classic Select sauna





The Classic sauna can be made to order in the following woods: white pine, thermo Aspen, Canadian spruce and red cedar.

Optional: glass panel follow-on from door.

DESCRIPTION

The Classic sauna is designed with vertical panels and spruce wood flooring. It has a timber-framed glass door, two seats with a backrest against the wall and an abachi headrest. Includes: Wooden accessories kit, ergonomic seating, rounded backrest, heater with premium protection.

Dimensions (mm)	Code	Standard Pack	Standard weight in kg	Standard volume in m³
Saunas				
150 x 150 x 210	70431	-	-	-
200 x 150 x 210	70432	-	-	-
200 x 200 x 210	70433	-	-	-
250 x 200 x 210	70455	-	-	-
250 x 250 x 210	70434	-	-	-
300 x 250 x 210	70436	-	-	-
300 x 300 x 210	70437	-	-	-
400 x 300 x 210	70438	-	-	-
Accessories				
Stainless steel accessories set	70443	un.	-	-
Set of decorative salt elements	70444	un.	-	-
Remote control kit for RGB LED colours	70445	un.	-	-
Touchscreen control unit for sauna heater	70446	un.	-	-
Outside wall finished with vertical timber panels	70447	metre length	-	-
Roof extension	70448	m ²	-	-
Tinted/transparent glass window	70449	m²	-	-
Concealed heater for sauna up to 300 x 250 cm	70450	un.	-	-
Concealed heater for sauna more than 300 x 250 cm	70451	un.	-	-
Extra wall for concealed heater	70452	metre length	-	-
Aroma dosing system	70453	un.	-	-

TECHNICA	TECHNICAL FEATURES						
Code	Туре	Dimensions (cm)	Heating (kW)	Control unit			
70431	Classic sauna	150 x 150 x 210	4.5kW 230/400 3~	Exterior			
70432	Classic sauna	200 x 150 x 210	6kW 230/400 3~	Exterior			
70433	Classic sauna	200 x 200 x 210	6kW 230/400 3~	Exterior			
70455	Classic sauna	250 x 200 x 210	8kW 230/400 3~	Exterior			
70434	Classic sauna	250 x 250 x 210	9kW 230/400 3~	Exterior			
70436	Classic sauna	300 x 250 x 210	10.5kW 230/400 3~	Exterior			
70437	Classic sauna	300 x 300 x 210	13.5kW 230/400 3~	Exterior			
70438	Classic sauna	400 x 300 x 210	16.5kW 230/400 3~	Exterior			



St. Moritz sauna





DESCRIPTION

- Hemlock playwood panels 14 mm.
- Console benches and backrest of Abichi 21 mm.
- Secured transparent glass 8 mm.
- Wall mounted Harvia sauna heater.
- Outfoor touch control panel.
- Led light Warm White 3000 K.



The St. Moritz sauna can be made to order in the following woods:

- Standard wood: Hemlock Playwood - Bench wood: Abichi

	Codo	Ctondoud	Ctondoudoimbt	Ctondoud values
Dimensions (mm)	Code	Standard Pack	in kg	Standard volume in m³
Saunas				
180 x 180 x 210	72908	-	-	-
220 x 220 x 210	72909	-	-	-
260 x 220 x 210	72910	-	-	-
300 x 250 x 210	72911	-	-	-
Accessories				
Stainless steel accessories set	70443	un.	-	-
RGB Led lighting kit with remote control	70445	un.	-	-
Salt decorative elements set	70444	lin.m	-	-
Hidden heater	70450	un.	-	-
Additional Wall for hidden heater	70452	lin.m	-	-

TECHNICAL FEATURES								
Code	Dimensions (cm)	Light	Control Unit	Heater				
72908	180 x 180 x 210	Led White / RGB	Touchscreen Exterior	6 kW 230 / 400 3~				
72909	220 x 220 x 210	Led White / RGB	Touchscreen Exterior	8 kW 230 / 400 3~				
72910	260 x 220 x 210	Led White / RGB	Touchscreen Exterior	9 kW 230 / 400 3~				
72911	300 x 250 x 210	Led White / RGB	Touchscreen Exterior	10.5 kW 230 / 400 3~				



Innsbruck sauna





DESCRIPTION

- Hemlock playwood panels 14 mm.
- Ergonomic benches and backrest of Abichi 21 mm.
- Secured transparent glass 8 mm.
- Wall mounted Harvia sauna heater.
- Outfoor touch control panel.
- Led light Warm White 3000 K.
- Ceiling led light with optional chromotherapy.



The Innsbruck sauna can be made to order in the following woods:

- Standard wood: Hemlock Playwood - Bench wood: Abichi

Dimensions (mm)	Code	Standard Pack	Standard weight in kg	Standard volume in m ³
Saunas				
135 x 135 x 210	72901	_	-	-
180 x 180 x 210	72902	-	-	-
220 x 220 x 210	72903	-	-	-
260 x 220 x 210	72904	-	-	-
300 x 250 x 210	72905	-	-	-
Accessories				
Stainless steel accessories set	70443	un.	-	-
RGB Led lighting kit with remote control	70445	un.	-	-
Outside Wall finished with vertical playwood panels	To consult	lin.m	-	-
Salt decorative elements set	To consult	un.	-	-
Hidden heater	To consult	un.	-	-
Additional Wall for hidden heater	To consult	lin.m		

TECHNICAL FEATURES								
Code	Dimensions (cm)	Light	Control Unit	Heater				
72901	135 x 135 x 210	Led White / RGB	Touchscreen Exterior	6 kW 230 / 400 3~				
72902	180 x 180 x 210	Led White / RGB	Touchscreen Exterior	6 kW 230 / 400 3~				
72903	220 x 220 x 210	Led White / RGB	Touchscreen Exterior	8 kW 230 / 400 3~				
72904	260 x 220 x 210	Led White / RGB	Touchscreen Exterior	9 kW 230 / 400 3~				
72905	300 x 250 x 210	Led White / RGB	Touchscreen Exterior	10.5 kW 230 / 400 3~				



Bella sauna

DESCRIPTION

- Hemlock playwood panels 14 mm.
- Curved decorative elements of Thermo Aspen 21 mm.
- Benches of thermos Aspen 21 mm.
- Secured transparent glass 8 mm.Harvia design sauna heater.
- Outdoor touch control panel.
- Aromatherapy/Salt Metal Bowl.
- Led light warm white 3000 K.





The Bella sauna can be
made to order in the
following woods:
Standard woods

- Standard wood: **Hemlock Playwood** - Bench wood: Thermo Aspen

Dimensions (mm)	Code	Standard Pack	Standard weight in kg	Standard volume in m³
Saunas				
180 x 180 x 210	72916	-	-	-
230 x 180 x 210	72917	-	-	-
230 x 230 x 210	72918	-	-	-
280 x 230 x 210	72919	-	-	-
Accessories				
Stainless steel accessories set	70443	un.	-	-
RGB Led lighting kit with remote control	70445	un.	-	-
Outside wall finished with vertical playwood panels	To consult	lin.m	-	-
Glass roof panel	To consult	sq.m	-	-
Heater safety railing	To consult	un.	-	-

TECHNICAL F	TECHNICAL FEATURES								
Code	Dimensions (cm)	Light	Control Unit	Heater					
72916	180 x 180 x 210	Led White / RGB	Touchscreen Exterior	6.9 kW 230 / 400 3~					
72917	230 x 180 x 210	Led White / RGB	Touchscreen Exterior	6.9 kW 230 / 400 3~					
72918	230 x 230 x 210	Led White / RGB	Touchscreen Exterior	10.5 kW 230 / 400 3~					
72919	280 x 230 x 210	Led White / RGB	Touchscreen Exterior	10.5 kW 230 / 400 3~					









DESCRIPTION

- Hemlock playwood panels 14 mm.
- Benches of Abachi 21 mm.
- Secured transparent glass 8 mm.
- Exclusive Harvia sauna heater.
- Outfoor touch control panel.
- Led light Warm White 3000 K.

The Lobos sauna can be made to order in the following woods: - Standard wood:

- Standard wood: Hemlock Playwood - Bench wood: Abichi

Dimensions (mm)	Code	Standard Pack	Standard weight in kg	Standard volume in m³
Saunas				
134 x 254 x 210	72913	-	-	-
194 x 195 x 210	72914	-	-	-
254 x 254 x 210	72915	-	-	-
Accessories				
Stainless steel accessories set	70443	un.	-	-
Salt decorative elements set	70444	un.	-	-
Remote control kit for RGB LED colours	70445	un.	-	-
Outside wall finished with vertical timber panels	70447	lin.m	-	-
Roof extension	70448	sq.m	-	-
Tintes/transparent glass window	70449	sq.m	-	-

TECHNICAL F	TECHNICAL FEATURES								
Code	Dimensions (cm)	Light	Control Unit	Heater					
72913	134 x 254 x 210	Led White / RGB	Touchscreen Exterior	6 kW 230 / 400 3~					
72914	194 x 195 x 210	Led White / RGB	Touchscreen Exterior	8 kW 230 / 400 3~					
72915	254 x 254 x 210	Led White / RGB	Touchscreen Exterior	9 kW 230 / 400 3~					

Sauna accessories























2nd full glass side

Heater safety railing

TECHNICAL FEATURES								
Code	Accessory type	Measure	CLASSIC	MIRAMONTE	INNSBRUCK	ST.MORITZ	LOBOS	BELLA
70443	Stainless steel sauna accessories set	un.	optional	optional	optional	optional	optional	optional
70444	Salt decorative elements set	un.	optional	optional	optional	optional	optional	N/A
70445	RGB Led lighting kit with remote control	un.	optional	optional	optional	optional	optional	optional
70446	Touchscreen control unit for sauna heater	un.	optional	Standard	Standard	Standard	Standard	Standard
70447	Outside wall finished with vertical timber panels	lin.m.	optional	optional	optional	optional	optional	optional
70448	Roof extension	sq.m.	optional	optional	optional	optional	optional	optional
70449	Tintes / transparent glass window	sq.m.	optional	optional	optional	optional	optional	optional
70450	Concealed heater for sauna up to 300 x 250 cm	un.	optional	optional	optional	optional	optional	N/A
70451	Concealed heater for sauna more than 300 x 250 cm	un.	optional	optional	optional	optional	optional	N/A
70452	Additional wall for hidden heater	lin.m.	optional	optional	optional	optional	optional	N/A
70453	Aroma dosing system	un.	optional	optional	optional	optional	optional	optional
70456	Decorative wall protection made of stones	un.	optional	optional	optional	optional	optional	N/A
70457	RGB Chromo therapy kit with remote control	un.	optional	optional	optional	optional	optional	N/A
Request	2nd full glass side	sq.m.	N/A	N/A	N/A	N/A	optional	optional
Request	Glass roof panel	sq.m.	optional	optional	optional	optional	optional	optional
Request	Heater safety railing	un.	Standard	optional	Standard	Standard	Standard	optional

Standard: Included with sauna code.

Optional: Additional code.

N/A: Not available.





Harvia Helix steam generators

DESCRIPTION

Includes control panel and temperature sensor.

	Code	Standard Pack	Standard weight in kg	Standard volume in m³
Steam generator Harvia Helix				
4.5 kW	61400	1	-	-
6 kW	61401	1	-	-
9 kW	61402	1	-	-
11 kW	60327	1	-	-
15 kW	61403	1	-	-

Harvia Helix Pro steam generators



DESCRIPTION

Includes control panel, temperature sensor, automatic discharge valve and fragrance pump.

	Code	Standard Pack	Standard weight in kg	Standard volume in m³
Steam generator Harvia Helix Pro				
22 kW	61404	1	-	-
30 kW	61405	1	-	-
Auto Clean Valve Harvia	60328	1	-	-

Steam Pack



DESCRIPTION

The new generation of Steam room equipment. Single unit with metal structure. Compact design. Easy and simple installation.

Description	Heating (kW)
Steam pack for room 2-5 m ³	4.5 kW 230/400V 3~
Steam pack for room 3-8 m³	5.7 kW 230/400V 3~
Steam pack for room 6-12 m³	9 kW 230/400V 3~
Steam pack for room 10-15 m ³	10.8 kW 230/400V 3~
Steam pack for room 12-20 m ³	15 kW 230/400V 3~
Steam pack for room 20-29 m³	22 kW 230/400V 3~
Steam pack for room 20-29 m³	30 kW 230/400V 3~



ACCESSORIES - SAUNAS



Harvia Vega sauna heater



DESCRIPTION

Stones included.

	Code	Standard Pack	Standard weight in kg	Standard volume in m³
Harvia Vega sauna heater				
4.5 kW	61387	1	-	-
4.5 kW E	61388	1	-	-
6 kW	61389	1	-	-
6 kW E	61390	1	-	-
8 kW	60323	1	-	-
8 kW E	60325	1	-	-
9 kW	60324	1	-	-
9 kW E	60326	1	-	-



Xenio Control

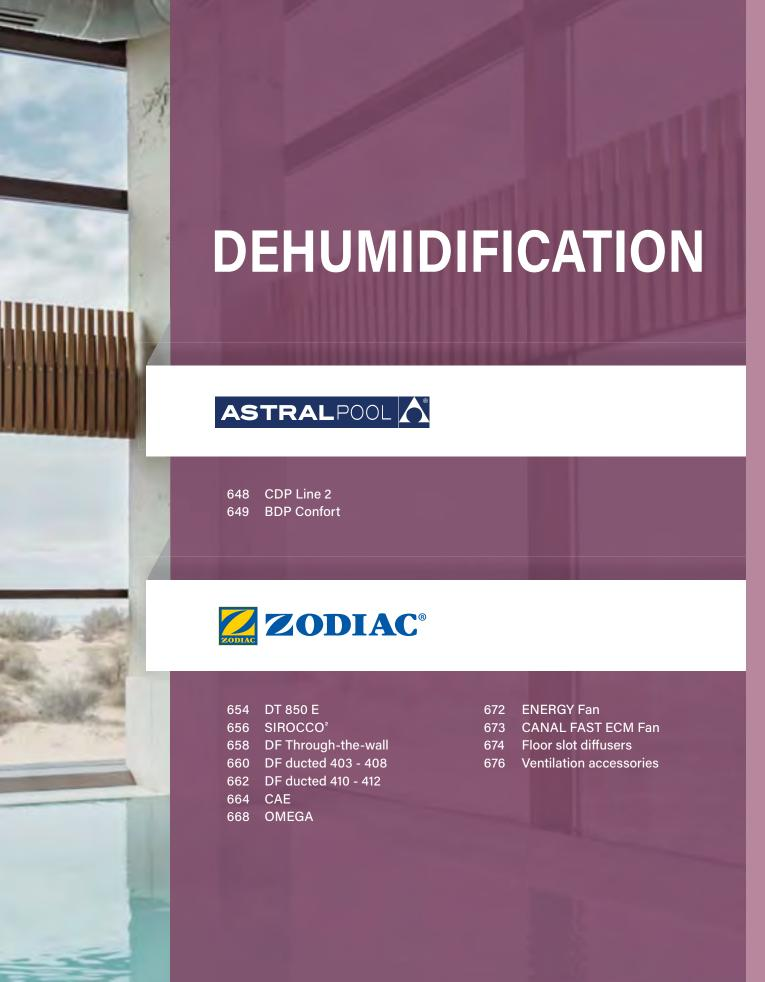


DESCRIPTION

Harvia Xenio is a control unit with a touch control panel. Xenio provides a modern and subtly stylish user interface for controlling the heart of the sauna, the heater. The stylishly small yet clear touch control panel is easy to install where you want it: in the sauna, the shower room, the dressing room, or even the living room. The control panel enables you to see with just one look when your sauna is at the right temperature for you.

	Code	Standard Pack	Standard weight in kg	Standard volume in m³
XENIO 110 max. for 11kW electric heathers XENIO 170 for up to 17 kW heaters	-	-	-	-







DEHUMIDIFIERS

CDP LINE 2 Dehumidifier





DESCRIPTION

The new CDP LINE 2 dehumidifier console is used in installations where humidity and temperature control of small pools and spas is required.

- Evaporation and condensation battery made out of copper pipes with lacquered aluminium fins (specially designed for corrosive environments).
- New generation of rotative compressors, more efficient, reliable and quieter.
- Electric heating or hot water coil option.

CDP LINE 2 casing is made of polypropylene (EPP) which reduces its weight and noise level. It is also possible to personalize the front panel with a dedicated image, as an optional extra.

TECHNICAL FEATURES	Mar. 4-1				_		CDP LINE - 3		CDP LINE - 4								
Model		(JDP L	INE -	2	(JDP L	INE -	3		DP L	INE -	4		CDP LINE - 5		
Dehumidifier only			65	891			65	892			658	893			658	394	
With hot water coil option			658	895			65	896			658	897			658	398	
With electric heating option			658	899			65	900			659	901			659	902	
Dehumidification capacity* I/hour				2				3			2	4			5	5	
Unating consoity	Hot water coil option kW	6.0				12.0											
Heating capacity	Electric heating option kW	4.0				5.0											
Voltage	V/Ph/Hz								230 /	/1/50							
Fan	m³/h	850 (centrifugal fan) 1,000 (centrifugal fan)															
Refrigerant	Туре	R-410A															
Noise level 1m	dB (A)	62 65															
Noise level 3m	dB (A)				54	4.7				60							
Size	mm	А	В	С	D	Е	F	G	Н	- 1	J	K	L	M	N	0	Р
3126	mm	400	800	1075	290	67	80	610	30	480	152	120	531	825	325	45	50
Netweight	Hot water coil option (kg)		5	54		56			63			65					
Net weight	Electric heating option (kg)		50		52		58			60							

^{*} General operating conditions: Installation air temperature: 28°C. Humidity: 75 %. Installation minimum air temperature: 20°C.

FURTHER INFORMATION INCLUDED IN THE QR CODE:

- Dehumidifier configurator
- Spare Parts











Web Dehumidifier configurator: www.astralpool.com -> Calculation tools

OPTIONAL U.V. DISINFECTION SYSTEM

BDP Confort Dehumidifying Unit

DESCRIPTION

The BDP Confort heat pump is used for the dehumidification of indoor pools, using the latent heat of evaporation and the performance of the system itself to heat the pool water and the room air.

The energy savings achieved with these systems compared to traditional heating systems mean that they are virtually essential when you wish to heat an indoor pool. The wide range of models covers all market requirements.

- Made of non-corrosive magnesium coated aluminium.
- Thermal-acoustic inside insulation.
- Direct transmission single centrifugal ventilator. Radial Ventilator Optional.
- Air filter can be changed for a G4 type filter.
- Condensation collection gutter with drainpipe.
- A copper nitrogen, dehydrated and deoxidized refrigerated circuit. Air condensation.
- Ozone-safe R407C refrigerant gas charge (ecological).
- Evaporation, condensation and hot water batteries made of copper pipes with lacquered aluminium fins (specially designed for corrosive environments).
- Airtight compressor mounted on anti-vibration mounts.
- Pressure balancing expansion valve.
- High and low pressure switch.
- · General security switch.
- Power source, compressor and ventilator motor protection mechanisms.
- Full adjustment of all the items included.
- Three-way valves and their regulation when a hot water coil is incorporated.

OPTIONAL

- 1 or 2 stage electric heating option to support air heating.
- Hot water coil to support air heating, with three-way valve, temperature probe and regulation (ask about primary temperatures different to standard equipment).
- Freecooling or mixed chamber and shutter to bring in outside air.
- · Optional enthalpic regulation in the case of freecooling.

GENERATION OPERATING CONDITIONS

The thermo-hygrometric conditions for these facilities that are considered optimal for materials and people include:

- Air 28°C 30°C
- 65% HR
- Water 2°C below air temperature.

TECHN	IICAL FEATURES								
	Model		BDP-4	BDP-5	BDP-6	BDP-8	BDP-10	BDP-12	BDP-16
Dehumidif	fication CAP. (1)	I/h	4,2	5,2	5,9	8,3	11	12,5	17,35
Air conder	nsation power	kW	7.1	8.5	11.6	12.4	13.8	19.1	26.7
COOLING	CIRCUIT								
Type of co	mpressor					ROTARY			
Gas Load		Kg.	3	3,5	4	5	9	9	10
Voltage		V/Ph/Hz		230 / 1 / 50			400 /	3 / 50	
Max. Cons	umption	kW	1,8	2,4	3,71	3,66	4,33	5,49	6,81
FANS									
Туре						CENTRIFUGAI	L		
Air flow ra	te	m³/h	1000	1200	1800	2800	3800	4300	5500
Total avail	able pressure (2)	mca	15	15	20	20	20	20	20
Max. cons	umption kW	RETURN	0,2	0,2	0,25	0,55	1,1	1,1	3,00
OTHER D	ATA								
0 Drain		mm				22			
Noise leve	I AT 1 M	dB		6	8		6	9	70
Weight		kg	100	110	160	182	270	360	448
Air filters						G4			
OPTIONA	L								
Electric he	eating power	W	5	.0	-	-	-	-	-
	Power	W	11	1.6	22.2 35.8			5.8	54.9
iii	Primary T.	Ĵ°				90			
Hot water coil power		°C				70			
Hot wa power	Flow rate	l/h	500	500	990	990	1590	1590	2420
포 교	Connection	Inches	3/4"	3/4"	3/4"	3/4"	3/4"	3/4"	3/4"




> THE RIGHT DEHUMIDIFIER FOR EVERY POOL

A room or veranda sheltering a pool is a place where **the relative humidity in the air is high.** Water vapour trapped inside condenses on the cold walls, forming water droplets and condensation, while the air is progressively saturated with humidity. There are many consequences of these phenomena: **appearance of mould, peeling, rusting, etc.** To ensure the comfort of bathers and long life of an indoor pool, **it is essential to install a dehumidifier.**

> SWIMMING POOLS IN CONSERVATORIES

Given the large area of glazed surfaces in a conservatory, it is strongly recommended to install a dehumidifier system with a system of ducts fitted around the room.



> COVERED POOLS

- For use from March to November: a simple dehumidifier, free-standing or fitted, combined with a cover can ensure a comfortable atmosphere.
 The ambient air can be heated as necessary, but it is generally the sun's rays that increase the air temperature.
- For use throughout the year: only a gas or oil boiler, accompanied by a dehumidifier unit
 with a hot water coil installed in a room close to the shelter, can keep bathers
 comfortable throughout the year.

> SPAS

In a room housing a private pool, there is very often a spa, either integrated or independent of the pool. In this case, the quantity of water evaporated by the spa must be added to that evaporated by the pool and fit the appropriate equipment.





> PROFESSIONAL SWIMMING POOLS

The greater use and higher water temperature of this type of pool causes a much greater level of evaporation. Calculating evaporation here requires complete understanding of the parameters and equipment to conduct a thermal audit.

Important: it is essential to ensure replacement of fresh air at a minimum of 22 m³/hr per person.

3 CRITERIA TO BE MET FOR OPTIMUM COMFORT:

- **1. Water temperature:** from 26°C to 30°C, or higher for medical or professional uses.
- **2. Air temperature:** from 26°C to 30°C, often set to the same value as the water temperature.
- **3. Relative humidity:** between 60% and 70%. Below 60%, it feels too cool when getting out of the water. Above 70%, it feels too muggy and condensation forms in the room.



> 3 TYPES OF DEHUMIDIFYING SYSTEMS

Zodiac® offers a wide range of solutions, split into three categories: **free-discharge, through-the-wall and ducted units.**All these systems operate on the principle of the heat pump: drawing in warm, moist air and blowing out warmer, dry air.



Free-discharge systems



Through-the-wall systems



Ducted systems

> FREE-DISCHARGE UNITS

These monoblock DT or Sirocco² systems are **designed for small volumes and require no ducting.** The units can be placed **in the room housing the pool**, more than 2 metres from the pool.

This free-discharge solution is the **simplest and most economical** for maintaining the relative humidity at a comfortable 65% level in the room. However, it is not effective in dealing with condensation on the windows.



DT 850 E



SIROCCO² FREE-DISCHARGE



Through-the-wall DF

> THROUGH-THE-WALL

These Sirocco² or DF monoblock systems are installed **in an adjacent plant room through the walls.** Only an inlet grille and an outlet grille are visible in the pool room.

This simple solution allows the **dehumidifier to be installed outside the pool hall (plant room adjacent to the pool)** but does not deal effectively with condensation on the windows.

> DUCTED MODELS

A ducted system (DF or unit) is the only solution for **dealing effectively with condensation on the windows,** because it is possible to fit outlet grilles along the glazed walls.

Only these grilles are visible in the pool room while the equipment itself can be installed **in the nearby plant room.**



Ducted DF



Ducted CAE



Ducted OMEGA

We offer an entire series of complementary accessories to enable you to build your complete installation:

- ventilation accessories
- inlet and outlet grilles
- ducts and diffusers





DEHUMIDIFIERS

A silent instalation

> EXPRESSING THE NOISE LEVEL WITH PRECISION

Sound level is expressed:

- Either as acoustic power dB(A): this is the unmodified noise level of the emitting source.
- Or as acoustic pressure dB(A): this is the sound level perceived by the human ear.

It depends on the installation environment and distance at which the measurement is made.

It must therefore always include a measuring distance.

The further you are from the emitting source, the more the sound level falls: it is reduced by 6 dB(A) for every doubling of the distance.



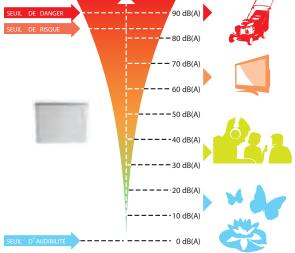
Acoustic pressure



To compare the noise level of several machines, check what type of value you have, power or pressure, and if it is pressure then at what distance was it measured!

- 80 dB(A) 70 dB(A)

NOISE SCALE



> REDUCE NOISE TRANSMISSION THROUGH THE DUCTS

Special attention will be given to the aeraulic networks:

- Size the ducts appropriately for the air flow, limit turbulent sections, provide straight lines between each turbulent section.
- · Reduce the transmission of vibrations through the ducts:
 - Install sleeves where they pass through walls,
 - Use anti-vibration collars to support ducts,
 - Use flexible couplings between the equipment and the duct network.
- Size the inlet and outlet grilles appropriately for the air flow rates passing through them. Provide expansion chambers between the grille and the duct.
- Fit a sound trap, if necessary, in the outlet ducts, particularly to avoid the noise propagating.



Example of duct installation



Support frame

> RECOMMENDATIONS FOR INSTALLING A DEHUMIDIFIER

A dehumidifier system includes 'moving' parts (compressor, fan, etc.), vibrations from which can spread and build up. A ducted unit installed in a plant room will provide the best possible noise solution.

However, to avoid or reduce disturbances, a few installation rules should be observed:

- Install the dehumidifier on suitable anti-vibration blocks. Renew them if necessary, because they lose effectiveness over time.
- Install the system either on a mounting base independent from the building and weighing twice as much as the dehumidifier, or on a very rigid support frame.



HYGRO CONTROL

Simple dehumidification

Hygro Control is a hygro-thermostat designed exclusively by Zodiac[®] for easy and intuitive control of the dehumidification equipment.





REFERENCE POINT

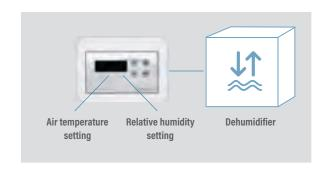
Find Zodiac® dehumidification products equipped with the Hygro Control function by locating this pictogram in the catalogue.

> HOW DOES IT WORK?

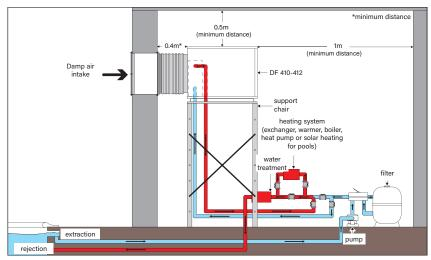
Hygro Control is an accurate and easy to use digital control unit for **setting the desired relative humidity.** Relative humidity characterises the moisture in the air, specifically the quantity of water present as gas in the air in the room or conservatory housing the pool.

If the dehumidifier is fitted with the 'heating' option, Hygro Control can also set the room air temperature.

The unit is supplied with CAE, DF and OMEGA dehumidifiers. Mounted on the wall, it is connected to the dehumidifier.



STANDARD INSTALLATION



- Hygro Control should be installed at least 50cm from the outlet
- Do not put it above an outlet grille (CAE, DF, OMEGA)
- · It should be at least 1.5m from the floor

Example of an installation with a CAE

Equipping a pool with a good roof and a suitable ventilation system for the room increases the efficiency of the dehumidification system.





DT 850 E





- + Ideal for small pools
- + All-in-one, free-standing design: easy to install
- + Regulation with digital display

DESCRIPTION

- Indoor, single block dehumidifier, to be installed in the area to be treated
- ABS body
- Sealed type thermodynamic circuit
- Very silent centrifugal turbine
- Hermetic compressor with built-in protection
- Thermostatic defrosting using forced ventilation
- Electronic regulation using a built-in hygrometer
- Thermoformed anti-rust casing
- Washable air filter
- 2 ventilation speeds





PRODUCT REFERENCES	
Model	DT 850 E
Standard Model	W28DT850R290

TECHNICAL FEATURES	
Model	DT 850 E
Capacity (I/h)*	2,2
Absorbed power (W)	970
Air flow (m³/h)	500
Electric power supply	220-240V / 1 N~ / 50Hz
Nominal operating power (A)	4,3
Refrigerant fluid	R290
Refrigerant fluid quantity (kg)	0,3

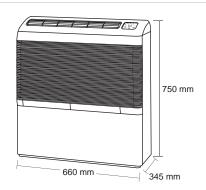
^{*}in the following nominal conditions: air 30°C, humidity 70%.

It is recommended to change the filters every year to allow the maximum preformance of the dehumidifier.

WEIGHT AND DIMENSIONS	
Model	DT 850 E
Weight (kg)	37

OPTIONAL ACCESSORIES

Filter DT 850 / DT 850 E - W28FIDT5





SIROCCO²

Comfort and intelligence



Thanks to its silence mode and vertical air outlet, the Sirocco² is a discreet dehumidification unit, helping you forget it's here.

> BUILT-IN INTELLIGENCE

With its humidity sensor's self-diagnostic feature, the Sirocco² **ensures the right relative humidity level** in all circumstances to preserve the facility's sustainability. Furthermore, when the pool is inoccupied (closed cover), **it reduces its energy consumption** by lowering the air heating temperature.

> HARMONIOUS DESIGN

With its sleek lines and no visible grid, the Sirocco² fits elegantly and discreetly into all indoor pool environments.



HUMIDITY SENSOR

Located in the air flow, with easy access through the side panel.



« TEST » MODE

To check, whether at first installation or during diagnostics, the right configuration of the dehumidifier and its options.



SELF-DIAGNOSTIC

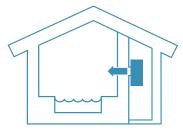
Automatic detection of the humidity measures inconsistencies. Dehumidifying fuction is always ensured by default.

2 possible configurations, on-site



FREE-DISCHARGE:

wall-mounted or floor-standing



THROUGH-THE-WALL













SIROCCO²



- + Optimal comfort
- + Built-in intelligence
- + Harmonious design

- Vertical blowing
- Free-discharge or Through-the wall mounting (with accessories)
- Galvanized, epoxy painted body
- Built-in hygro-sensor
- Embedded LCD (LED) display (remote control as an option)
- 2-speed centrifugal fan with Silence mode
- Energy-saving mode (with pool cover contact)
- · Air heating options electric resitance or hot water coil, on-site integrable, into the main body of the dehumidifier (no additional space required).

ACCESSORIES INCLUDED IN THE PACK

- Wall fixing profile
- Air inlet filter

PRODUCT REFERENCES SIROCCO² SIROCCO² 2M SIROCCO² 3M SIROCCO² 5M SIROCCO² 5T WD002088 WD002089 WD002090 WD002091 **Standard model**

TECHNICAL FEATURES					
SIROCCO ²	SIROCCO ² 2M	SIROCCO ² 3M	SIROCCO ² 5M	SIROCCO ² 5T	
Capacity (I/h)*	2,5	3,8	5,5	5,7	
Absorbed power*** (W)	1210	2120	2580	2810	
Air flow (m³/h)	600	800	10	000	
Electric power supply		220-240V / 1 N~ / 50Hz	380-400V / 3N~ / 5		
Nominal absorbed intensity (A)***	5,3	9,5	11,8	4,8	
Max. absorbed intensity (A)***	6,9	12,5	16,7	5,7	
Refrigerant fluid		R4	10A		
Refrigerant fluid quantity (kg)	0,93	1,15	1,	65	
Evacuation of condensate		Flexible tu	be Ø12/18		
Accoustic Power, (dB(A) in Standard / Silence mode)**	61,5 / 58,5	65 / 62	63,5 / 60	64,5 / 61	
Acoustic pressure at 1m (dB(A) in Standard / Silence mode)**	47 / 44	51 / 48	49 / 45	50 / 46	

^{*} Standard unit, in the following nominal conditions: air 30°C, humidity 70%, Standard mode
** According to EN60704-1:2010+A11:2012 standard. Values measured and certified by the CCTM (Centre de Transfert de Technologie du Mans) on standard units (without options)
*** Excluding the power consumption of electric heating options.

OPTIONAL ACCESSORIES											
Through-the-wall kit Sirocco ²	Electric resistance Sirocco ²	Hot water coil Sirocco ²	Stander, Sirocco ² Light Grey	Stander, Sirocco² Dark Grey	Remote control, Sirocco ²	Retrocompatible through the wall kit between Siroc- co 80M and Sirocco ² 3M					
2M/3M: R0829500 5M/5T: R0829600	2M: R0829800 3M: R0829900 5M: R0830000 5T: R0894100	2M: R0830100 3M: R0830200 5M/5T: R0830300	2M/3M: R0893700 5M/5T: R0893800	2M/3M:R0893900 5M/5T: R0893800	R0829700	R0829700					



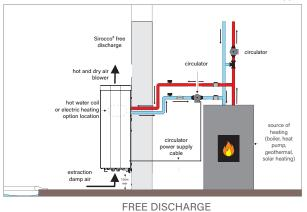
ELECTRIC RESISTANCE SPECIFICATIONS									
SIROCCO ²	SIROCCO ² 2M	SIROCCO ² 3M	SIROCCO ² 5M	SIROCCO ² 5T					
Electric resistance power (kW)	2	3	4,5						
Electric resistance Max. absorbed intensity (A)	8,7	13,1	19,6						

HOT WATER COIL SPECIFICATIONS									
SIROCCO ²	SIROCCO ² 2M	SIROCCO ² 3M	SIROCCO ² 5M	SIROCCO ² 5T					
Power (kW) with primary at 50-40 °C / 90-70 °C	2,2 / 7,1	3,2 / 8,1	3,7 / 11,1						
Water flow (m³/h) with primary at 50-40 °C / 90-70 °C	0,18 / 0,3	0,27 / 0,35	0,31 / 0,47						
Load loss (mCE) with primary 90/70°C	1,6 / 2,8	2,3 / 3,9	1,7 / 3,5						
Connection (mm)	15 / 21 male thread								

INSTALLATION

- Operating conditions (ambiant air temperature range): +10°C to +40°C for the dehumidication function; +5°C to +40°C for the air heating function alone
- Air heating options can be added within the unit: electric resistance or hot water coil
- When the wall cannot withstand the load of the unit, it is mandatory to mount the optional stander as an additional support.
- The unit shall always be attached to the wall in order to prevent any tilt, even when equipped with a stander.
- For more information, read the installation and user guide

Installation of an appliance with the hot water coil or electric heating option.



hot and dry alr

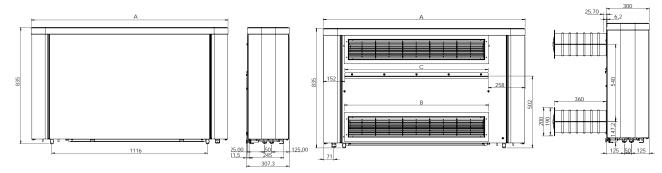
hot and dry alr

hot water coil or electric heating option location circulato power supply cable

damp air

THROUGH-THE-WALL

WEIGHT AND DIMENSIONS									
Model	SIROCCO ² 2M	SIROCCO ² 3M	SIROCCO ² 5M	SIROCCO ² 5T					
A	1060 1410								
В	63	330 1010							
C : Anchor points	70	00	1000						
Space: Tolerance +2/-0 mm	580	x 145	998 x 165						
Number of grates	2 x 3		2 x 5						
Weight (kg) (basic model)	70	80	95						













- + Hidden installation without ducts, for simplified project design
- + Available in 3 capacities (3.5 to 8 l/h)
- + Air heating options (electric heating or hot water coil)

ACCESSORIES INCLUDED IN THE PACK



Hygro control box











PRODUCT REFERENCES										
DF Through-the-wall	DF 403M	DF 405M	DF 405T	DF 408M	DF 408T					
Standard Model	W28DF403ME	W28DF405ME	W28DF405TE	W28DF408ME	W28DF408TE					
Model with electric heating option	W28DF403MEE	W28DF405MEE	W28DF405TEE	W28DF408MEE	W28DF408TEE					
Model with hot water coil option	W28DF403MEB	W28DF405MEB	W28DF405TEB	W28DF408MEB	W28DF408TEB					

TECHNICAL FEATURES							
DF Through-the-wall	DF 403M	DF 405M	DF 405T	DF 408M	DF 408T		
Capacity (I/h)*	3,5	5 8					
Absorbed power** (W)	1500	1500 1860 20			00		
Air flow (m³/h)		1300		1700			
Electric power supply	220-240V /	1 N~ / 50Hz	380-400V / 3N~ / 50Hz	220-240V / 1 N~ / 50Hz	380-400V / 3N~ / 50Hz		
Max. absorbed intensity (A)**	13,2	16,1	7,3	24,8	9,5		
Refrigerant fluid			R407C				
Refrigerant fluid quantity (kg)	1,18	1,21 1,52					
Evacuation of condensate		PVC 1/2 union, Ø 32, glued					

OPTIONAL ACCESSORIES		
Double deflector supply grate	DF support frame	Remote control electrical unit
WTT02365	WTO04000	W28DEPORT

For all DF orders a deposit of 30% will be requested with the order.

* Standard unit, in the following nominal conditions: air 30°C, humidity 70%.

** Excluding the power consumption of electric heating options.

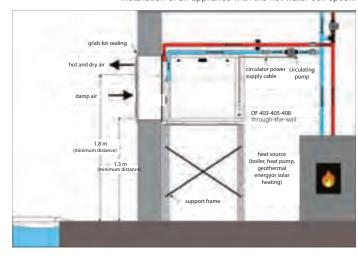


HOT WATER COIL SPECIFICATIONS							
DF Through-the-wall	DF 403M	DF 405M	DF 405T	DF 408M	DF 408T		
Power (kW) with primary at 50-40 °C / 90-70 °C	3,9 / 12,4			4,6 / 14,8			
Water flow (m³/h) with primary at 90/70°C	0,56			0,6	65		
Load loss (mCE) with primary 90/70°C	0,059			0,0	81		
Connection (mm)			20 / 27 male thread				


INSTALLATION


- Installation in a technical room nearby the pool hall.
- Blower and intake grates mounted on the part to be mortared included with the appliance.
- Possibility of double deflector grates to direct the hot dry air towards the windows.
- Hot water coil assembled inside the appliance (option).
- Extra electric heating using incorporated electric heating elements (option).
- Filter on the intake.
- Reversible installation: right-hand (standard) or left-hand (optional) access to the technical door.

Installation of an appliance with the hot water coil option.



WEIGHT AND DIMENSIONS						
DF Through-the-wall	DF 403M	DF 405M	DF 405T	DF 408M	DF 408T	
Weight (kg)	129	130		133		






Access panel as standard for electrical connections













DF ducted 403 - 408





- + Horizontal, ducted installation
- + Available in 5 capacities (3.5 to 12 l/h)
- + Air heating options (electric heating or hot water coil)



Hygro control box







PRODUCT REFERENCES							
DF ducted	DF 403M	DF 405M	DF 405T	DF 408M	DF 408T		
Standard Model	W28DF403MG	W28DF405MG	W28DF405TG	W28DF408MG	W28DF408TG		
Model with electric heating option	W28DF403MGE	W28DF405MGE	W28DF405TGE	W28DF408MGE	W28DF408TGE		
Model with hot water coil option	W28DF403MGB	W28DF405MGB	W28DF405TGB	W28DF408MGB	W28DF408TGB		

TECHNICAL FEATURES					
DF ducted	DF 403M	DF 405M	DF 405T	DF 408M	DF 408T
Capacity (I/h)*	3,5	5		8	
Absorbed power*** (W)	1500	18	60	2600	
Air flow (m³/h)	1300 1700				
Available pressure (mCE)	10				
Electric power supply	220-240V / 1 N~ / 50Hz		380-400V / 3N~ / 50Hz	220-240V / 1 N~ / 50Hz	380-400V / 3N~ / 50Hz
Max. absorbed intensity (A)***	13,2	16,1	7,3	24,8 ***	9,5 ***
Refrigerant fluid			R407C		
Refrigerant fluid quantity (kg)	1,18	1,18 1,21 1,52			52
Evacuation of condensate		P'	VC 1/2 union, Ø 32, glu	ed	
Accoustic Power ((dB(A))**		71,5		73	3,6

For all DF orders a deposit of 30% will be requested with the order.

* Standard unit, in the following nominal conditions: air 30°C, humidity 70%.

** Values measured and certified in compliance with EN ISO 3741 & EN ISO 354 standards, by CCTM (Centre de Transfert de Technologie du Mans) on standard units.

*** Excluding the power consumption of electric heating option.

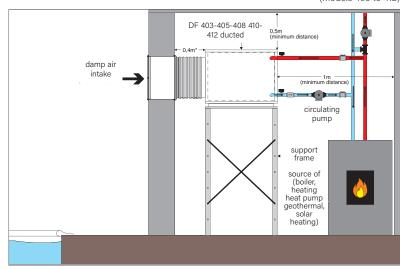


HOT WATER COIL SPECIFICATIONS						
Model	DF 403M ducted	DF 405M ducted	DF 405T ducted	DF 408M ducted	DF 408T ducted	
Power (kW) with primary at 50-40 °C / 90-70 °C	4,6 / 14,6			5,5 / 17,6		
Water flow (m³/h) with primary at 90/70°C	0,65			0,	78	
Load loss (mCE) with primary 90/70°C	0,059			0,081		
Connection (mm)			20 / 27 male thread			

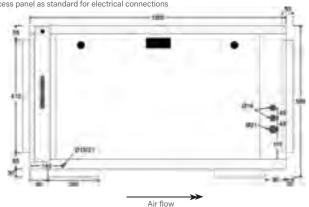
INSTALL ATION


- Installation in a technical room nearby the pool hall.
- Blower and intake grates mounted on the part to be mortared included with the appliance.
- Duct diameter: Ø 315 mini or 400 x 200.
- Possibility of double deflector grates to direct the hot dry air towards the windows.
- Reversible installation: right-hand (standard) or left-hand (optional) access to the technical door.
- Hot water coil and electric heating options are integrated outside the air outlet which adds a thickness to the installation. It is highly recommended to integrate these options during first installation.
- Air heating options (electric resistance and hot water coil) increase the overall dimensions of the units. It is recommended to plan their integration early in the design process. Find out more details in the installation guide.

Installation of an appliance with the hot water coil option (models 403 to 412).

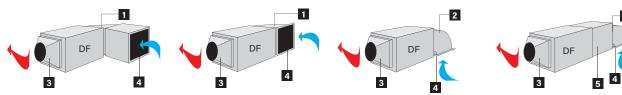


DF ducted	DF 403M	DF 405M	DF 405T	DF 408M	DF 408T
Weight (kg)		113		11	7





ACCESSOIRES	EN OPTION							
Double deflector supply grate	Vertical angle 90°	Outlet DF Ø 315	Outlet DF Ø 400	Standard outlet 625 x 425		Sound trap rec- tangular length 500 mm		Remote control electrical unit
WCH03716	WCH03717	WCH03715	WCH03729	WTT02355	WCH03681	WCH03718	WTO04000	W28DEPORT







DF ducted 410 - 412



- + Horizontal, ducted installation
- + Available in 5 capacities (3.5 to 12 l/h)
- + Air heating options (electric heating or hot water coil)
- + Titanium water condenser option, enabling to re-use the excess heat to warm the pool











PRODUCT REFERENCES			
DF ducted	DF 410M	DF 410T	DF 412T
Standard Model	W28DF410MG	W28DF410G	W28DF412G
Model with water condensed option	W28DF410MGC	W28DF410GC	W28DF412GC
Model with electric heating option	W28DF410MGE	W28DF410GE	W28DF412GE
Model with electric heating option and water condenser	W28DF410MGEC	W28DF410GEC	W28DF412GEC
Model with hot water coil option	W28DF410MGB	W28DF410GB	W28DF412GB
Model with hot water coil option and water condenser	W28DF410MGBC	W28DF410GBC	W28DF412GBC

TECHNICAL FEATURES						
DF ducted	DF 410M	DF 410T	DF 412T			
Capacity (I/h)*	10		12			
Absorbed power*** (W)	3	4170				
Air flow (m³/h)	2000					
Available pressure (mCE)	10					
Electric power supply	220-240V / 1 N~ / 50Hz	380-400V /	3N~ / 50Hz			
Max. absorbed intensity (A)***	20,5	11,9	14			
Refrigerant fluid quantity (kg)	2,7 /	2,82 (1)	2,9 /3,82 (1)			
Evacuation of condensate		PVC 1/2 union, Ø 32, glued				
Accoustic Power ((dB(A))**		-	76,7			

For all DF orders a deposit of 30% will be requested with the order.

* Standard unit, in the following nominal conditions: air 30°C, humidity 70%.

** Values measured and certified in compliance with EN ISO 3741 & EN ISO 354 standards, by CCTM (Centre de Transfert de Technologie du Mans) on standard units.

*** excluding the power consumption of electric heating option.

*** DF412 in single phase on request.

(1) for units with water condenser option.



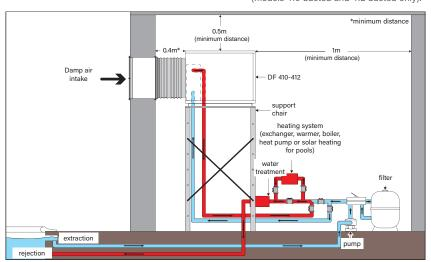
ELECTRIC RESISTANCE SPECIFICATIONS						
DF ducted	DF 410M	DF 410T	DF 412T			
Electric resistance power (kW)		23				
Electric resistance Max. absorbed intensity (A)		7				

HOT WATER COIL SPECIFICATIONS						
DF ducted	DF 410M	DF 410T	DF 412T			
Power (kW) with primary at 50-40 °C / 90-70 °C		7 / 23				
Water flow (m³/h) with primary at 90/70°C	1,1					
Load loss (mCE) with primary 90/70°C	0,204					
Connection (mm)		20 / 27 male thread				

INSTALL ATION


- Installation in a technical room nearby the pool hall.
- Available pressure 0,01 mCE making it possible to install a duct network to carry hot, dry air the length of the window bays.
- Duct diameter: Ø 400 mini or 400 x 300.
- Reversible installation: right-hand (standard) or left-hand (optional) access to the technical door.
- Hot water coil and electric heating options are integrated outside the air outlet which adds a thickness to the installation.
 It is highly recommended to integrate these options during first installation.
- Air heating options (electric resistance and hot water coil) increase the overall dimensions of the units. It is recommended to plan their integration early in the design process. Find out more details in the installation guide.


Installation of an appliance with the condenser option (models 410 ducted and 412 ducted only).



WEIGHT AND DIMENS	IONS		
DF ducted	DF 410M	DF 410T	DF 412T
Weight (kg)	14	17	149

Access panel as standard for electrical connections





Horizontal angle 90°	Vertical angle 90°	Outlet DF Ø 400	Standard outlet 625 x 425	Sound trap rectangular length 635 x 525 long. 500 mm	DF Chassis support	Remote contro electrical unit
WCH03698	WCH03699	WCH03700	WTT02355	WCH03709	WTO04000	W28DEPORT



CAE



- + Vertical, ducted installation with modular air intake/outlet configurations
- + Available in 4 capacities (8 to 13.5 l/h)
- + Air heating options (electrical heating or hot water coil)
- + Titanium water condenser option, enabling to re-use the excess heat to warm the pool



ACCESSORIES INCLUDED IN THE PACK









Hygro control box

CAE ducted	508M	508T	510T		513T		
Standard model	W28CAE8M	W28CAE8	W28CAE10		W28CAE13		
Model with water condenser option	W28CAE8MC	W28CAE8C	W28C	W28CAE10C		W28CAE13C	
Model with electric beating aution	W28CAE8ME	W28CAE8E	W28CAE10E9	W28CAE10E18	W28CAE13E9	W28CAE13E18	
Model with electric heating option	4,5 kW	9 kW	9 kW	18 kW	9 kW	18 kW	
Model with electric heating option	W28CAE8MEC	W28CAE8EC	W28CAE10E9C	W28CA10E18C	W28CAE13E9C	W28CA13E18C	
and water condenser	4,5 kW	9 kW	9kW	18kW	9 kW	18 kW	
Mandal with heavy and a said	W28CAE8MB	W28CAE8B	W28C	AE10B	W28C	AE13B	
Model with hot water coil option	23 kW	23 kW	35	¢W	41 k	W W	
Model with Model with hot water coil	W28CAE8MBC	W28CAE8BC	W28CA	E10BC	W28CA	E13BC	
Model with Model with hot water coil option and water condenser	23 kW	23 kW	35 kW		41 kW		

TECHNICAL SPECIFICATION	S				
CAE ducted****	508M	508T	510T	513T	
Capacity (I/h)*	8		10	13,5	
Absorbed power*** (W)	2710)	4040	5430	
Nominal airflow (m³/h)	2040)	2720	3400	
Air flow (m³/h)	2400)	3050	3800	
Min. air flow (m³/h)	1780		2380	2970	
Available pressure (mCE)	15		19	23	
Electric power supply	220-240V / 1 N~ / 50Hz		380-400V / 3N~ / 50Hz		
Nominal absorbed intensity (A)***	17,5	5,3	8,5	11	
Max. absorbed intensity (A)***	37,1	8	14,5	17	
Refrigerant fluid quantity (kg)	1,3/1,45	(1)	2,2/2,5 (1)		
Accoustic Power ((dB(A))**	-	77,6	-	77,6	

For all CAE orders a deposit of 30% will be requested with the order.

* Standard unit, in the following nominal conditions: air 30°C, humidity 70%.

** Values measured and certified in compliance with EN ISO 3741 & EN ISO 354 standards, by CCTM (Centre de Transfert de Technologie du Mans) on standard units.

*** excluding the power consumption of electric heating option.

**** An annual check of the sealing of the refrigerating circuit must be carried out for all refrigerating equipment with a load in refrigerating fluid >2 kg and < 30 kg (cf. Art 3 7/05/05 regulation, French decree n° 737-2007).

CAE 510 single phase on request

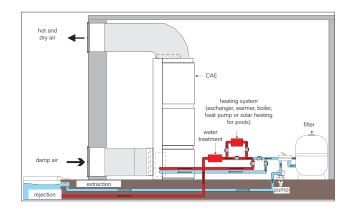
CAE 510 single phase on request.
(1) for units with water condenser option.



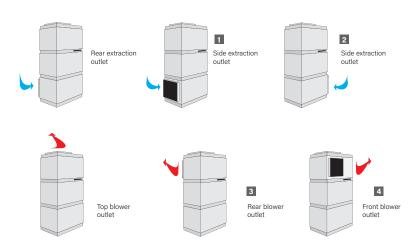
HOT WATER COIL SPECIFICATIONS					
CAE ducted	508M	508T	510T	513T	
Power (kW) with primary at 50-40 °C / 90-70 °C	5,9 / 23		9,8 / 35	11,6 / 41	
Water flow (m³/h) with primary at 90/70°C	1		1,6	1,9	
Load loss (mCE) with primary 90/70°C	1,25		1,9	2,5	
Connection (mm)	20 / 27 male thread				

EXTRACTION AND BLOWER OPTIONS

- Installation of an appliance with the TITANIUM water condenser option.
- Damp air intake: the standard intake is installed in the lower part at the rear of the CAE. Optionally, the intake can be installed in the lower part on the left or right hand sides of the CAE.
- Dry air blower: the standard dry air blower is installed in the upper part on the top of the CAE. Optionally the blower can be installed on the top part on the front or rear face of the CAE.



EXTRACTION AND SUPPLY						
CAE ducted		508M	508T	510T	513T	
Extractor on the left (frame + filter)	П	W28REGA				
Extractor on the right (frame + filter)	2	W28REDR				
Rear blower (frame)	3	W28SOAR				
Front blower (frame)	4		W28SOAV			





CAE



EXTRACTION AND SUPPLY BOX							
CAE ducted	508M	508T	510T	513T			
Diameter	Ø 4	100	Ø 500				
Circular angled outlet	WCH01251		WCH01252				
System central intake box	WCH01253		WCH01254				
Intake box for 625 x 425 grate	WCH	03719	Conta	nct us			

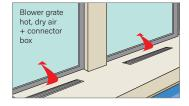
Other accessories or casing: contact us

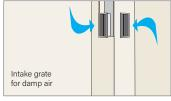


SOUND TRAP					
CAE ducted	508M	508T	510T	513T	
Diameter	Ø 400		Ø 500		
Sound trap	WCH03682		WCH03683		

CAE TECHNICAL ROOM + DUCTS

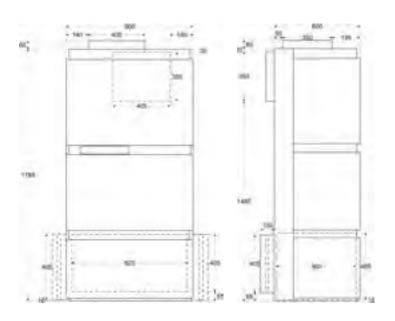
- Installation of an appliance with the TITANIUM water condenser option.
- Damp air intake: the standard intake is installed in the lower part at the rear of the CAE. Optionally, the intake can be installed in the lower part on the left or right hand sides of the CAE.
- Dry air blower: the standard dry air blower is installed in the upper part on the top of the CAE. Optionally the blower can be installed on the top part on the front or rear face of the CAE.





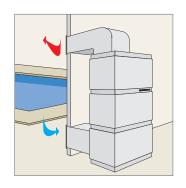


DIMENSIONS (MM) AND WEIGHT					
CAE ducted	508M	508T	510T	513T	
Weight (kg, excluding accessories and options)	2.	28	235	240	



AIR EXTRACTION AND SUPPLY ACCESSORIES							
CAE ducted	508M	508T	510T	513T			
Diameter	Ø 400		Ø 500				
Circular rear extraction accessories (1)	WCH01245		WCH01246				
Circular side extraction accessories (1)	WCH	01247	WCH01248				
Circular top extraction accessories (2)	WCH01249		WCH01250				
Circular front/rear bloweraccessories (1)	WCH	01249	WCH	01250			

OPTIONAL AC	OPTIONAL ACCESSORIES					
625 x 425 grate (plan for 2 grates)	Double 625 x 425 deflector (blower)	Sound trap	Blower angle	Remote regulator box for the dehumidifier	Remote regulator box for 2 dehumidifiers	
WTT02355	WTT02366	WCH01234	WCH01255	R0771000	R0771100	







OMEGA



- + Vertical, ducted installation with modular air intake/outlet configurations
- + Available in 5 capacities (10 to 28 l/h)
- + Air heating options (electrical heating or hot water coil)
- + Titanium water condenser option, enabling to re-use the excess heat to warm the pool



Hygro control box







PRODUCT REFERENCES						
OMEGA ducted	10T	14T	16T	20T	28T	
Standard model	W28OM10	W280M14	W280M16	W280M20	W280M28	
Model with water condenser option	W280M10C	W280M14C	W280M16C	W280M20C	W280M28C	
Model with electric heating option	W28OM10E	W280M14E	W28OM16E	W280M20E	W280M28E	
Model with electric heating option and condenser	W28OM10EC	W28OM14EC	W28OM16EC	W28OM20EC	W28OM28EC	
Model with hot water coil option	W28OM10B	W280M14B	W28OM16B	W280M20B	W28OM28B	
Model with hot water coil option and condenser	W28OM10BC	W28OM14BC	W28OM16BC	W28OM20BC	W28OM28BC	

TECHNICAL FEATURES						
OMEGA ducted	10T	14T	16T	20T	28T	
Capacity (I/h)*	10	14	16	20	28	
Absorbed power*** (W)	3 840	4 390	5 830	6 430	9 900	
Air flow (m³/h)	3 000	4 000	5 000	6 000	8 500	
Available pressure (mCE)	20					
Electric power supply		3	380-400V / 3N~ / 50Hz	7		
Nominal absorbed intensity (A)***	7,6	9	12	16,4	19	
Max. absorbed intensity (A)***	13	16	18,5	20,1	23,8	
Refrigerant fluid	R407C					
Refrigerant fluid quantity (kg)	3,5/3,8 (1) 3,5/3,9 (1) 3,5/3,8 (1)			8,2/8,5 (1)		
Accoustic Power ((dB(A))**	-	83,6	-	82	-	

For all OMEGA orders a deposit of 30% will be requested with the order.

* Standard unit, in the following nominal conditions: air 30°C, humidity 70%.

** Values measured and certified in compliance with EN ISO 3741 & EN ISO 354 standards, by CCTM (Centre de Transfert de Technologie du Mans) on standard units.

*** excluding the power consumption of electric heating option.

**** An annual check of the sealing of the refrigerating circuit must be carried out for all refrigerating equipment with a load in refrigerating fluid >2 kg and < 30 kg (cf. Art 3 7/05/05 regulation, French decree nº 737-2007).

⁽¹⁾ for units with water condenser option.

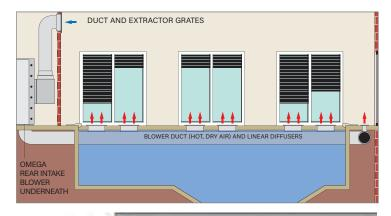


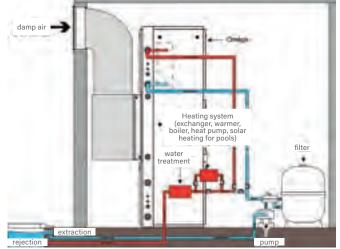
ELECTRIC RESISTANCE SPECIFICATIONS					
OMEGA ducted	10T	14T	16T	20T	28T
Electric resistance power (kW)	24	34	42	53	76
Electric resistance Max. absorbed intensity (A)	9,5	11,6	13,6	15,2	23

HOT WATER COIL SPECIFICATIONS					
OMEGA ducted	10T	14T	16T	20T	28T
Power (kW) with primary at 50-40 °C / 90-70 °C	9,5 / 24	11,6 / 34	13,6 / 42	15,2 / 53	23 / 76
Water flow (m³/h) with primary at 90/70°C	1,66	2,03	2,35	2,64	3,98
Load loss (mCE) with primary 90/70°C	0,93	1,34	1,76	2,17	1,41
Connection (mm)	20 / 27 male thread				

INSTALL ATION

- Installation in a technical room nearby the pool hall.
- Damp air extractor frame on the rear face for connection to wall or ceiling extractor duct.
- Hot, dry air blower either under or over the system for direct assembly on buried ducts or ceiling service area ducts.
- Simplified aeraulic assembly with very little load loss making it possible to keep the available ventilator pressure for the duct network.
- Hot water coil or extra electric heating fitted inside the system (see options).
- A remote regulator box, temperature sensor and humidity sensor in a duct and box enable you to adjust the operation of one unit or two dehumidifier units.

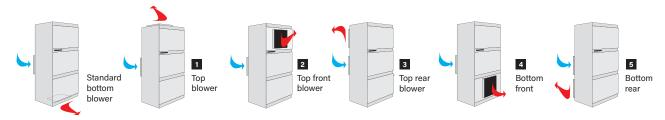






BLOWER OPTIONS						
OMEGA ducted		10T	14T	16T	20T	28T
Blower on the top	1	W28SODE			W28SODE20	W28SODE28
Blower on the top to the front	2	W28SOHAV			W28SOHAV20	W28SOHAV28
Blower on the top to the rear	3	W28SOHAR			W28SOHAR20	W28SOHAR28
Blower on the bottom to the front	4	W28SOBAV				
Blower on the bottom to the rear	5			W28SOBAR		

The standard blower on the OMEGA systems is installed under the system (blower inversed compared to the CEA). Optionally, blower can be installed on the top or bottom and either to the front of the rear.



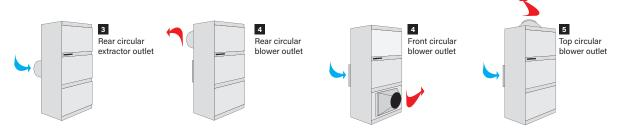
OMEGA INTAKE						
OMEGA ducted		10T	14T	16T	20T	28T
Extractor grate 1000 x 600	Grate			WFA01477		
(4000 à 6000 m³/h) with counter frame	Counter frame	WFA01479				
Sound trap 600 mm (for direct intake from 1 100 X 600 grate)		WCH01236				
Extraction box 2	Caisson	WCH02822		WCH03048		WCH03049
for Omega systems	Diameter	Ø500)	Ø630		Ø500
Intake box for	Caisson	WCH02822		WCH03048		WCH03049
1000 x 600 grate	Diameter	Ø500)	Ø630		Ø500





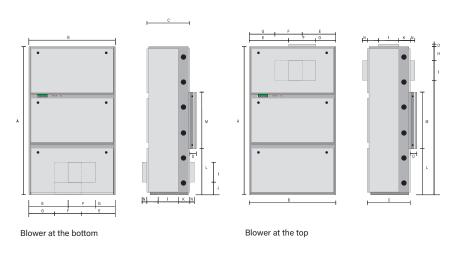
EXTRACTION AND SUPPLY ACCESSORIES						
OMEGA ducted	10T	14T	16T	20T	28T	
Diameter	Ø5	500	Ø6	30	2 x Ø500	
Rear circular extractor accessories	WCH	WCH03701		WCH03702		
Front/rear circular blower accessories 4	WCH	WCH03595		WCH03331		
Upper circular blower accessories 5	WCH	03705	WCH	03706	WCH03707	

Other accessories or casing: contact us.



WEIGHT AND DIMENS	IONS				
OMEGA ducted	10T	14T	16T	20T	28T
Weight (kg)	342	344	346	397	505

	Oméga 10 to 20	Oméga 28
А	1940	2170
В	1150	1734
С	625	652
D	70	102
E	445	413
F	410	908
G	295	413
Н	240	190
I	345	387
J	75	240
K	225	216
L	655	673
M	630	824
N	60	50
0	20	0
Extractor Width	1060	1650



ACCESSOIRES EN OPTION		
Filters for OMEGA 10, 14, 16 et 20 tri	Filters for OMEGA 28 tri	Remote regulator box for the dehumidifier
WSD01916	WSD03350	R0771000





ENERGY Fan





- + Air renewal: better pool hall hygiene
- + Wall-mounted fan with backdraft damper
- + Aesthetic finish and silent working

DESCRIPTION

- Plan a fresh air intake (featuring an incoming airflow lower or equal to the fan's extraction airflow so as to guarantee a slight underpressure in the pool hall.)
- Axial fan
- ABS body
- 150 Model : 1 speed extract fan, control with switch or servo control (cord included)
- 500, 900 and 1800 Models : variable speed, start only with RC4M control box (sold as accessory)







ACCESSORIES INCLUDED IN THE PACI

- Through-the-wall duct
- Outdoor grate

PRODUCT REFERENCES				
Model	ENERGY 150 FAN	ENERGY 500 FAN	ENERGY 900 FAN	ENERGY 1800 FAN
Standard Model	WD001208	WD001209	WD001210	WD001211

TECHNICAL FEATURES						
Model	ENERGY 150 FAN	ENERGY 500 FAN	ENERGY 900 FAN	ENERGY 1800 FAN		
Max. extraction airflow	280	445	918	1820		
Eco extraction airflow	-	245	820	1341		
Max. absorbed power (W)	33	38	50	100		
Eco absorbed power (W)	-	20	37	70		
Max. sound pressure at 3 m	43	45	49	51		
Eco sound pressure at 3 m	-	27	46	45		
Electric power supply		220-240V / 1 N~ / 50Hz				

WEIGHT AND DIMENSIONS						
Model	ENERGY 150 FAN	ENERGY 500 FAN	ENERGY 900 FAN	ENERGY 1800 FAN		
Weight (kg)	0,99	4,6	4,9	9,5		
AxB	200 x 200	269 x 272	342 x 342	420 x 420		
С	100	134,5	171	206,5		
D	100	737,5	175	214,5		
E	200	269	337	413		
F	114,5	128	130	169,4		
Wall opening	Ø160	260 x 260	330 x 330	410 x 410		
Wall width (min/max)	100/375	200/380	200/380	200/380		

ACCESSOIRES EN OPTION

RC4M control box for Energy 500, 900 and 1800 Box to control up to 5 fans

WD001212









CANAL FAST ECM Fan





+ Air renewal: swimming pool hygiene maintained

- + Low energy centrifugal duct fan with embedded variable speed
- + Easy to install with quick-fix system

DESCRIPTION

- Use a fresh air inlet (fresh air flow less than or equal to the ventilator flow rate) to slightly reduce pressure in the pool room
- Install horizontally or vertically at all points along the duct
- · Housing: polypropylene body and flanges IP44 protection
- Turbine: centrifugal with diagonal blades, propeller in ABS, mounted directly onto the body of the engine
- Motorization: High efficiency ECM motor (Electronic Communication motor) with external rotor, singles phase 220-240V - 50/60Hz
- Speed variation by integrated potentiometer

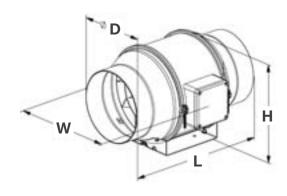




PRODUCT REFERENCES				
Model	CANAL FAST ECM125	CANAL FAST ECM160	CANAL FAST ECM200	CANAL FAST ECM250
Standard Model	WFA03484	WFA03485	WFA03486	WFA03487

TECHNICAL FEATURES						
Model	CANAL FAST ECM125	CANAL FAST ECM160	CANAL FAST ECM200	CANAL FAST ECM250		
Max. extraction airflow	280/561	320/647	620/1250	800/1650		
Power (W)	70	70	165	255		
Electric power supply	220-240V / 1 N~ / 50/60 Hz					

WEIGHT AND DIMENSIONS					
Model	CANAL FAST ECM125	CANAL FAST ECM160	CANAL FAST ECM200	CANAL FAST ECM250	
Weight (kg)	1,4	2,0	4,0	6,0	
D	123	147	197	247	
W	221	241	266	327	
L	257	313	302	383	
Н	195	208	237	286	





Floor slot diffusers





Minimum manufacturing time: 3 weeks

- + Attractive and discreet design : perfect integration flush with the level of the floor
- + Ideal air supply distribution: solution specially adapted for bay windows (air supply along the bay window)
- + New products, new heights, and new kits to make installation easier

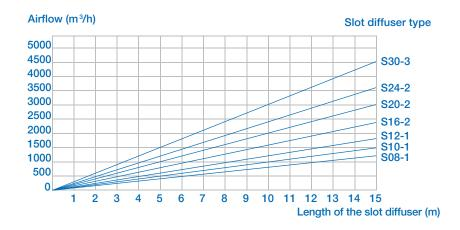
PRODUCT REFERENCES							
Height (mm)	S08-1	S10-1	S12-1	S16-2	S20-2	S24-2	S30-3
100-150	WD001422	WD001424	WD001426	WD001429	WD001431	WD001433	WD001435
150-200	WD001423	WD001425	WD001427	WD001430	WD001432	WD001434	WD001436

^{*}The height corresponds to that between the concrete slab and the finished level. It must not be less than 10 cm.

Floor slot diffusers can be cut straight across or at a 45° angle to the desired length (within dimension limits). Floor slot diffusers are provided with any Zodiac dehumidifier unit order. Contact our Design Office (BE@zodiac.com) for design and quotation.

TECHNICAL SPECIFICATIONS

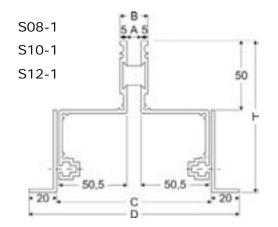
The slot diffuser selection (number of slots) depends on the airflow and on the length of the diffuser.

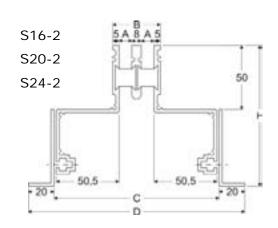


TYPE AND QUA	TYPE AND QUANTITY OF TAPPING TO ORDER FOR EACH METRE OF FLOOR SLOT DIFFUSER						
Type of floor slot diffuser	S08-1	S10-1	S12-1	S16-2	S20-2	S24-2	\$30-3
Tapping/linear metre	2xD100	2xD100	2xD100	3xD100 or 2xD125	3xD100 or 2xD125	2xD160	2xD160



DIMENSIONS (EN MM)					
	A	В	С	D	Н
S08-1	8	18	109	149	
S10-1	10	20	111	151	2 possible heights: • 100 to 150 mm • 150 to 200 mm
S12-1	12	22	113	153	
S16-2	8	34	125	165	
S20-2	10	38	129	169	
S24-2	12	42	133	173	
S30-3	10	56	147	187	

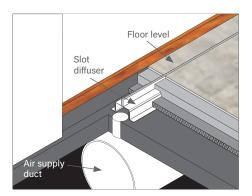




INSTALLATION

Example with a hollow block floor





Ventilation accessories



FRESH AIR ACCESSORIES

Fresh air grate with weather protection grate and wall duct (wall thickness 250 to 400mm) Canal Fast: compact fan to be installed in a duct

Designation / Model	Reference
grate PA160 (200 m³/h)	WFA03480
grate PA200 (300 m³/h)	WFA03481
grate PA250 (400 m³/h)	WFA03482
grate PA315 (700 m³/h)	WFA03483
Damper Ø160	WCH03758
Damper Ø200	WCH03759
Damper Ø250	WCH03760
Damper Ø315	WCH03761

EXTRACTOR OR BLOWER GRATE

Natural anodised aluminium grate with sealing frame. Plan to use standard grates for the intake and double deflector option grates for the blowers. Plan for adjusters when there are several blower grates. Wall or ceiling mounted. Galvanised adapters can be used to connect the grate directly to the circular duct. Res.: 610 x 210 or 610 x 410.

Position	Designation / Model	Reference
	Damper + double defection 625 x 225	WTT02369
	Damper + double defection 625 x 425	WTT02370
	625 x 225 grate (flow 500 to 1250 m³/h)	WTT02354
	625 x 225 counter frame	WTT02358
	625 x 425 grate (flow 1250 to 2500 m³/h)	WTT02355
6	625 x 425 counter frame	WTT02359
0	Double deflector 625 x 225	WTT02365
	Double deflector 625 x 425	WTT02366
	Regulator 625 x 225	WTT02367
	Regulator 625 x 425	WTT02368
	Adapter 600 x 200 (Ø 315)	WCH01226
7	Adapter 600 x 200 (Ø 400)	WCH03684
1	Adapter 600 x 400 (Ø 500)	WCH01227
	Adapter 600 x 400 (Ø 630)	WCH03685



GRATE FOR CIRCULAR DUCT

Steel grey painted blower grate, double deflector flow regulator. Direct assembly onto circular ducts.

Designation / Model	Reference
grate 625 x 75 on Ø 160 to 400 (250 m³/h)	WFA03467
grate 625 x 125 on Ø 315 to 900 (400 m³/h)	WFA03309
Regulator 625 x 75	WFA03468
Regulator 625 x 125	WFA03310

REINFORCED 600 X 400 GROUND ATE

 $Reinforced\ natural\ aluminium\ ground\ grate.\ Sealing\ frame\ supplied.\ Reinforced\ frames\ and\ profiles.$

Position	Designation / Model	Reference
1	Floor grate 600 x 400 (flow 1000 to 2500 m³/h)	WPA01804



CEILING SLOT DIFFUSER

Anodised natural aluminium ceiling slot diffuser with adapter and regulator. Installation in ceiling service area. Height 285 mm. Ø 160 connection prepared.

Position	Designation / Model	Reference
8	2 Slot diffuser L 900 mm (250 m³/h)	WAL03030
9	Flexible duct Ø 160 (linear m)	WCH01183
	Connection 45°, Ø 160/315	WCH01256
10	Connection 45°, Ø 160/315	WCH01256
	Punching 45° Ø 160/400	WCH01260

FLEXIBLE DUCT

Position	Designation / Model	Reference
9	Flexible duct Ø 160 (linear m)	WCH01183
	Flexible duct Ø 200 (linear m)	WCH01185
	Flexible duct Ø 315 (linear m)	WCH01186
	Flexible duct Ø 400 (linear m)	WCH01187
	Flexible duct Ø 500 (linear m)	WCH01188

BLOWER GRATE

Natural anodised aluminium, fixed wing, flow regulation included. Connection, rectangular and connecting boxes: galvanised metal box fitted between the grate and the blower duct, see diagram below.

Position	Designation / Model	Reference	
	Supply grate 500 x 50 (flow 75 to 125 m³/h) reservation	WAL03029	
	Supply grate 500 x 75 (flow 125 to 175 m³/h) reservation	WAL02750	
2	Supply grate 1000 x 50 (flow 150 to 250 m³/h) reservation	WAL02748	
	Supply grate 1000 x 75 (flow 250 to 350 m³/h) reservation	WAL02751	
	Supply grate 1000 x 100 (flow 350 to 500 m³/h) reservation	WAL03028	
3	Rectangular Connection 500 x 50 Adjustable height 200 to 340 mm	WCH03691	
	Rectangular Connection 500 x 75 Adjustable height 200 to 340 mm	WCH01219	
	Rectangular Connection 1000 x 50 Adjustable height 200 to 340 mm	WCH01220	
	Rectangular Connection 1000 x 75 Adjustable height 200 to 340 mm	WCH01221	
	Rectangular Connection 1000 x 100 Adjustable height 200 to 340	WCH03692	
	Connection box 500 x 50 Connection Ø 160 mm	WCH03693	
	Connection box 500 x 75 Connection Ø 160 mm	WCH01222	
4	Connection box 1000 x 50 Connection Ø 160 mm	WCH01223	
	Connection box 1000 x 75 Connection Ø 160 mm	WCH01224	
	Connection box 1000 x 100 Connection Ø 200 mm	WCH03000	
5	Under-floor connection box 500 x 50 Connection Ø 160 mm	WCH03710	
	Under-floor connection box 500 x 75 Connection Ø 160 mm	WCH03711	
	Under-floor connection box 1000 x 50 Connection Ø 160 mm	WCH03712	
	Under-floor connection box 1000 x 75 Connection Ø 160 mm	WCH03713	
	Under-floor connection box 1000 x 100 Connection Ø 200 mm	WCH03714	



FITTING ACCESSORIES

Complete set including: perforated fixing band (2 25 m rolls), cement (3 cartridges), adhesive (2 50 m rolls), suspenders with washers and fixtures.

Position	Designation / Model	Reference
	Fixing accessories set	WCH03728
	Fixing accessories set	WCH03728
9	Flexible anti-vibration sleeve width 150 mm (price per metre)	WCH03409
	Flexible anti-vibration sleeve width 150 mm (price per metre)	WCH03409




Ventilation accessories



Galvanised metal elements thickness 6/10. Diameter Ø 315 for connection to DF 403, 405, 408. Ducts to be installed in galleries, ceiling service area, technical facility. Plan to use PVC for buried ducts.

Designation / Model	Reference
Flange (flat punching 90°) Ø 315	WCH01231
Galvanised duct Ø 315 (lm) shipped in 2m lengths	WCH01179
Galvanised elbow 90°, Ø 315	WCH01201
Galvanised elbow 45°, Ø 315	WCH01207
Male sleeve Ø 315	WCH01191
Female sleeve Ø 315	WCH03050
Cap Ø 315	WCH01196
T 90° equal Ø 315	WCH01211
Reduction Ø315/250	WCH03755



Elbow 90°



Ø 400 DUCTS AND ACCESSORIES

Galvanised metal elements thickness 6/10. Diameter Ø 400 for 410, 412 CAE 508. Ducts to be installed in galleries, ceiling service area, technical facility. Plan to use PVC for buried ducts.

Designation / Model	Reference
Punching 45° Ø 160/400	WCH01260
Galvanised duct Ø 400 (ml) shipped in 2m lengths	WCH01180
Galvanised elbow 90° Ø 400	WCH01203
Galvanised elbow 45° Ø 400	WCH01208
Male sleeve Ø 400	WCH01192
Female sleeve Ø 400	WCH03051
Cap Ø 400	WCH01197
T 90° equal Ø 400	WCH01212
Reducer Ø 400/315	WCH01215

Elbow 45°



Sleeve



Ø 500 DUCTS AND ACCESSORIES

Galvanised metal elements thickness 6/10. Diameter \emptyset 500 for CAE 510-513 and OMEGA. Ducts to be installed in galleries, ceiling service area, technical facility. Plan to use PVC for buried ducts.

Designation / Model	Reference	
Galvanised duct Ø 500 (ml) shipped in 2m lengths	WCH01181	
Galvanised elbow 90° Ø 500	WCH01204	
Galvanised elbow 45° Ø 500	WCH01209	
Male sleeve Ø 500	WCH01193	
Female sleeve Ø 500	WCH03052	
Cap Ø 500	WCH01198	
T 90° equal Ø 500	WCH01213	
Reducer Ø 500/400	WCH01216	
Reducer Ø 500/315	WCH01217	





T 90° equal






Ø 630 DUCTS AND ACCESSORIES

Galvanised metal elements thickness 6/10. Diameter 630, for Omega 16-20. Ducts to be installed in galleries, ceiling service area, technical facility. Plan to use PVC for buried ducts.

Designation / Model	Reference
Galvanised duct Ø 630 (ml) shipped in 2m lengths	WCH01182
Galvanised elbow 90° Ø 630	WCH03329
Galvanised elbow 45° Ø 630	WCH03424
Male sleeve Ø 630	WCH03325
Female sleeve Ø 630	WCH03720
Cap Ø 630	WCH03330
T 90° equal Ø 630	WCH03326
Reducer Ø 630/500	WCH03327
Reducer Ø 630/400	WCH03328



HEATING

ASTRALPOOL 🖍

682 HEAT PUMPS

688 AstralPool Heat 3

690 Pro Elyo Touch

692 Bering Inverter

694 Evoline

696 CHILLERS SOLUTIONS

696 Alaska - Siberia

698 ELECTRIC HEATERS

698 Compact ElectricHeat

700 HEAT EXCHANGERS

700 Equipped Waterheat

701 Waterheat EVO

702 Etna



704 HEATING SOLUTIONS

712 HEAT PUMPS

712 Z550iQ

714 Z400iQ

716 Z400iQ Stainless

718 Z350iQ

720 Z250

722 PX50

724 PM40

726 Zodiac HPO

728 Z300

730 Z200 defrost

732 Z200

734 Power Force

736 Z700 Duo

738 ELECTRIC HEATERS

739 RE/U

740 RED LINE

741 RE/L

742 HEAT EXCHANGERS

743 Uranus

745 Heat Line



748 HEAT PUMPS

748 VSN

750 VSP

752 FSN

754 FSP



Swimming pool heating solutions

Did you know it?

- Equipping the pool with an isothermal cover allows to divide the power need by 2!

 As a result, if 12kW is needed to heat a pool without cover, 6kW is enough to heat the same pool with a cover.
- Using the heat pump when the outdoor air is the hottest will allow to maximize the performances (hence minimize the electricity consumption). Heating during hot sunny days and covering at night is the optimal solution!
- Covering the pool at night (or when the outdoor air T°C is fresher) with an isothermal cover, will slow down the decrease of pool T°C.

Parameters for choosing a heating system

To define a system suitable for a pool, many parameters need to be considered. The most important parameters (but non-exhaustive) are the ones below:

- 1. Average outdoor air temperature (°C)
- 2. Pool water target temperature (in °C)
- 3. Period of use
- 4. Pool volume (m3)
- 5. Presence of an isothermal cover or not
- 6. Filtration time

To consider all the parameters which impact the sizing of a heating system, online AstralPool configurators are available:

- For professional use, visit our Profluidra website.
- For public use, visit our simplified configurator on AstralPool website.

The choice of heating equipment also depends on the energy source that will be used.

COMPARATIVE TABLE OF RANGES				
	Heat pumps	Electric heaters	Heat exchangers	
	SOUTH VOICE			
Solution	Stand-alone, dedicated to the pool	Stand-alone, dedicated to the pool	Coupled to the domestic heating	
Energy used	Electricity	Electricity	Domestic heating source (gas, oil, electricity, renewable, etc.)	
Running cost	€*	€€€	€ to €€€ **	
Investment	€€	€	€	
Advantages	Energy efficient Low operating cost	Simple installation	Compatible with all heating systems	
Uses	All open air or indoor pools	Spas and pools used at weekends or holiday homes	Indoor and outdoor pools close to the boiler in the house	

^{*} A heat pump is a very efficient solution which can restitute great more power than it consumes thanks to its thermodynamic system.

HEATIN(

^{**} The running cost will depend on the heating source. If renewable (e.g solar energy), it will be very low. However, with a gas, oil or electricity heating source, the running costs will be higher.



Heat pumps

Understand the concept of performance

To compare the performance of different heat pumps, it is essential to compare restituted power and performance coefficient.

Two main values characterise the performance of heat pumps: their power and their performance coefficient.

- **Power**, expressed in kW, indicates the quantity of heat transferred to the water. It is expressed in specific climatic conditions to which the heat pump is exposed during use:
 - Temperature of the outside air (in °C)
 - Humidity of the outside air (in %)
 - Temperature of the water in the pool (in °C)

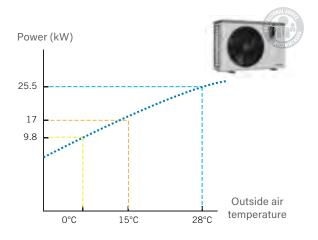
For instance (see graphic below), a Proelyo Touch will restitute 9.8kW @0°C air / 26°C water / 70% humidity, 17kW @15°C air / 26°C water / 70% humidity and 25.5kW @28°C air / 28°C water / 80% humidity.

• The coefficient of performance (COP) is the ratio between the restituted power and the power consumption of the heat pump. As a result, it is the ratio at specific climatic conditions too.

As an example, a performance coefficient of 5 means that for 1 kWh consumed at the electricity meter, the heat supplies 5 times more energy to the water in the pool, or 5 kWh.

So the higher the performance coefficient, the more efficient the system.

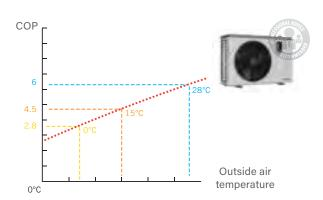
Power and COP for Inverter heat pumps: It will be indicated as a range (e.g 12 - 3). Indeed, as the
purpose of an Inverter heat pump is to adjust its power (=compressor speed) to optimise the efficiency,
the power and COP are given at the maximum-minimum speed of the compressor.



air

hygro

water



Advices for a successful installation

A heat pump system includes 'moving' parts (compressor, fan, etc.), vibrations from which can spread and build up.

To avoid or reduce disturbances, a few installation rules should be followed:

- Favour open spaces (avoid corners or interior courtyards), because sound waves coming from all sides of the system are reflected by the surfaces facing them.
- Do not install the system below or facing a window.
- Relative to neighbouring properties:
 - Install the system as far as possible from property boundaries.
 - The fan should not point towards neighbouring properties.



Understanding the main features of heat pumps

Full Inverter technology

Inverter technology enables a heat pump to change its power mode depending on the temperature of the pool water and the weather conditions.

It therefore runs to achieve the best energy efficiency at the lowest noise level.

3 operating modes:

1. Silent: Ideal to maintain the temperature or at night time

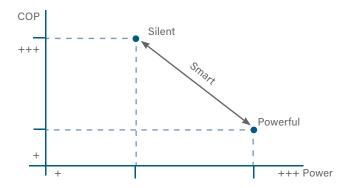
- Heat Pump runs at low power setting
- Compressor operates on low speed ranges to minimize energy consumption
- · Lowest noise and highest COP

2. Smart: Automatic power adjustment to maximize comfort and efficiency

- Compressor operates smartly from low to high speed ranges
- Reduced noise and energy consumption

3. Powerful: Ideal to begin the season or to operate in cold conditions

- · Heat Pump runs at high power setting
- Compressor operates on high speed ranges to heat the pool faster
- Maximum heating power



Vertical vs Horizontal blowing

Vertical blowing has 2 main advantages:

- It is typically suitable for small spaces as a reduced free area is required around the unit.
- With a same sound level between a horizontal and vertical heat pump, the perceived sound level will be lower for vertical heat pumps because the air is blown upwards.

Active or Passive defrosting

When the outside temperature is low, the evaporator will tend to ice up, which reduces its efficiency: this ice must therefore be removed. There are 2 types of defrosting:

- Passive defrosting: By ventilation for a seasonal use (Minimum outside air temperature >+5°C)
 The heat pump will stand by for a few minutes. Only the fan operates, forcing outside air to defrost naturally.
 This type of defrosting is only efficient when the outside air temperature is above +5°C, for a seasonal use only.
- Active defrosting: By cycle inversion for extended or full season (Minimum outside air temperature <5°C)

The refrigerating circuit is reversed, calories from the pool water are used to defrost the evaporator. This type of defrosting allows an extended use as it is able to defrost when the outside temperature is below +5°C.

Choosing a heat pump with an automatic cooling mode

It is not recommended to maintain the temperature of the water in the pool at a higher temperature than +30°C to prevent water quality from deteriorating, turning green and damaging the liner. In hot areas, during hot seasons or if the pool is equipped with a shelter, it is common that the pool water temperature can exceed +30°C.

A heat pump with an automatic cooling mode will stabilize the pool water temperature at the desired target, below 30°C.



SWIMMING POOL HEATING SOLUTIONS

COMPARATIVE TABLE OF HEAT PUMP	S			
	Evoline	Bering Inverter	Proelyo Touch	АРН3
	0_		0'	
KEY DRIVERS FOR A FAST PRE-SELEC				
Maximum pool size (m³) *	185	110	205	150
Min Air T°C	+0°C	-7°C	-20°C	-20°C
Seasonality	Extended season	Extended season	All year round	All year round
Technology	ON-OFF	INVERTER	FULL INVERTER	FULL INVERTER
Cooling mode	✓	✓	✓	✓
App control (WiFi)	✓ iAquaLink+ (with optional iQ Bridge RS)	-	✓ iAquaLink+ (with optional iQ Bridge RS)	-
Air blowing type	Horizontal	Horizontal	Horizontal	Vertical
Free area around the heat pump	++	++	++	+++
Electric power supply	Single-phase and three phase	Single-phase	Single-phase and three phase	Single-phase
Can be installed indoor	×	×	×	×
PERFORMANCES				
Range of powers (@28°C Air / 28°C Water)	4.7kW to 30.9kW (10 powers)	7kW to 19kW (6 powers)	8.5kW to 35kW (10 powers)	14kW to 26kW (4 powers)
Range of powers (@15°C Air / 26°C Water)	3.2kW to 22.8kW (10 powers)	4.7kW to 13.5kW (6 powers)	6kW to 25kW (10 powers)	9.6kW to 18.5kW (4 powers
Compressor type	0N/0FF	Inverter	Inverter	Inverter
Fan type	ON/OFF	ON/OFF	Inverter	Inverter
Gas type	R32/R410A	R32	R32/R410A	R32
MODES				
Silence mode	×	✓	✓	✓
Smart mode	×	✓	✓	✓
Boost / Standard mode	✓	✓	✓	✓
TECHNICAL FEATURES				
Defrosting type	Cycle inversion	Cycle inversion	Cycle inversion	Cycle inversion
Casing	ABS	Galvanized steel	ABS	ABS
EASE OF USE				
Heating priority (filtration control)	✓	✓	✓	✓
Remote HMI	✓	✓	✓	✓

^{*}For a pool with cover, depth 1.5m, zone 7, 14h filtration time, from May to September.



COMPARATIVE TABLE OF HEAT PUMPS				
	Evoline	Bering Inverter	Proelyo Touch	АРН3
	0_		0'	
PERFORMANCES COMPARISON AT CLO	OSE POWERS (@15°C AIR /	26°C WATER)		
Power in kW @28°C	14,9 kW	14 kW	15,9 kW	14 kW
COP @28°C	6.3	5.6-8.5**	6-16**	6.7-13**
Power in kW @15°C	10,7 kW	9,5 kW	11 kW	9.6 kW
COP @15°C	4.9	4-5.8**	4.5-8**	5.1-8.5**
Acoustic pressure (dB) @1m	56	47-56**	40-54**	40-54**
WARRANTY				
Heat Pump	2 years	2 years	2 years	2 years
INCLUDED ACCESSORIES				
	•1x Winter Cover.	•1x Winter Cover.	-1x Winter Cover.	- 1 x Winter Cover.
	- Condensate drain kit	- Condensate drain kit	- Condensate drain kit	- Condensate drain kit
	• PVC and gaskets, 1/2 unions, Ø 38 (1"1/2)	• PVC and gaskets, 1/2 unions, Ø 50	• PVC and gaskets, 1/2 unions, Ø 50	• PVC and gaskets, 1/2 union Ø 50
	- Anti-vibration feet	- Anti-vibration feet	- Anti-vibration feet	- Anti-vibration feet
	- Remote control kit (including 10m extension cable).	Remote control kit (including 10m extension cable).		- Remote control kit (including 10m extension cable).
			-1 x 10m Modbus Signal wire (to connect the Heat Pump to the Connect Box).	- 1 x 10m Modbus Signal wire connect the Heat Pump to the Connect Box).
OPTIONAL ACCESSORIES				
	• iQBridge RS.		• iQBridge RS. •1 x remote display kit (new display + 10m wire).	

^{** @}max-min speed.

NEW: OPTIONAL CONNECTIVITY!



>DID YOU KNOW?



BRING CONNECTIVITY WITH IQBRIDGE RS

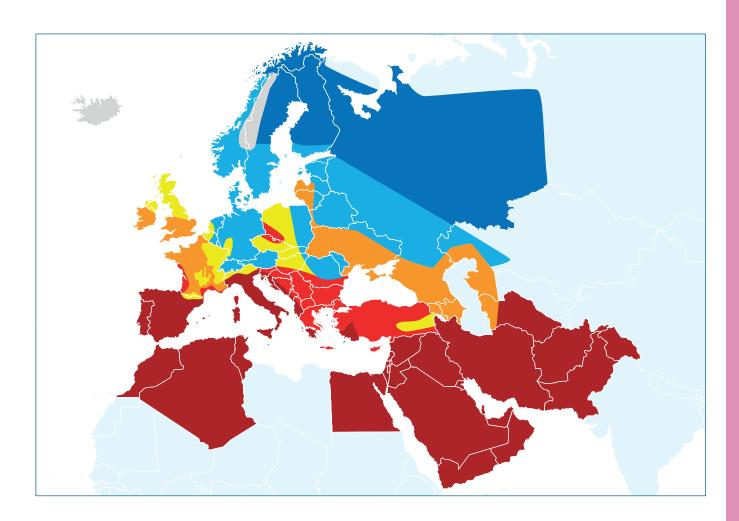
Evoline and ProElyo Touch can be remotely controlled with iAquaLink+ free app using the optional iQBridge RS for anytime & anywhere management.

iQBridge RS is a plug & play WiFi gateway to easily connect Evoline and ProElyo Touch to the homeowner WiFi network and benefit from iAquaLink+ app control experience.

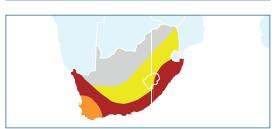
See "Internet of Pools" section for more details about iQBridge RS and iAquaLink+ app benefits.



CLIMATE ZONES



SOUTH AFRICA

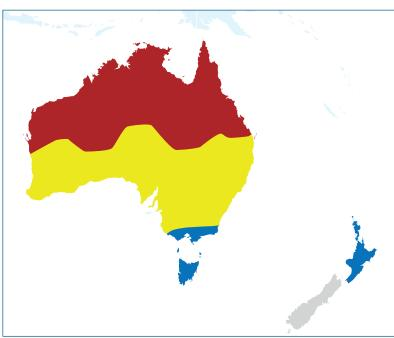


Pool location zones



Caribbean Islands, Reunion Island, Canary Islands are part of Zone 7.

AUSTRALIA











- + Vertical air blowing for increased comfort.
- + 20°C lowest outdoor air working temperature.

+ Full inverter technology: silent and energy saving.

DESCRIPTION

- Detachable display.
- Digital touchscreen.
- Heating priority mode (filtration pump control).
- ABS plastic housing.
- DC, variable speed fan.
- Automatic cooling mode.
- Titanium water exchanger condenser.
- Inverter Rotary compressor.

ACCESSORIES INCLUDED IN THE PACK

- 1 x Winter Cover.
- 4 x Anti-vibration feet.
- Condensate drainage kit.
- 1 x remote display kit (including 10m extension cable).
- 1 x 10m Modbus Signal wire (to connect the Heat Pump to the Connect Box).
- 2 x PVC fittings ½ union Ø 50.















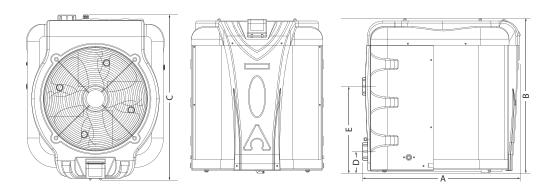
TECHNICAL FEATURES					
Model		APH3-14	APH3-17	APH3-21	APH3-26
Reference		68837	68838	68839	68840
Refrigerant fluid			R	32	
Refrigerant fluid quantity	Kg	1.4	1.	8	2.6
Recommended water flow	m³/h	4	5	6	8
Hydraulic connection	mm		Ø:	50	
Electric power supply	V/Ph/Hz		220*240V/ 50H	lz or 60Hz/1PH	
Nominal operating power	A	8.1	9.8	12	16
Maximum operating power	Α	11.5	14	17	22.5
Recommended power cable section (1)	mm ²	3 x	2.5	3	x 4
Acoustic pressure (lp) at 1m (@max-min speed)	dB (A)	40 - 54	41 -	- 56	42 - 60

HEATING PERFORMANCE					
Model		APH3-14	APH3-17	APH3-21	APH3-26
AIR 28°C / WATER 28°C / HUMID. 80	%				
Heating capacity (@max-min speed)	(kW)	14 - 3	17 - 3.6	21 - 4.6	26 - 6
Power consumption (@max-min speed)	(kW)	2.1 - 0.2	2.5 - 0.3	3.1 - 0.4	3.9 - 0.5
COP (@max-min speed)			6.7	- 13	
AIR 15°C / WATER 26°C / HUMID. 709	%				
Heating capacity (@max-min speed)	(kW)	9.6 - 2.1	11.5 - 2.5	14.3 - 3.2	18.5 - 4.2
Power consumption (@max-min speed)	(kW)	1.9 - 0.2	2.3 - 0.3	2.9 - 0.4	3.6 - 0.5
COP (@max-min speed)			5.1 -	8.5	

⁽¹⁾ For a maximum length of 20 meters.



WEIGHT AND DIMENSIONS						
Model		APH3-14	APH3-17	APH3-21 APH3-26		
Weight	kg	70	75	92	111	
A	mm	82				
В	mm	83	30	1025		
C	mm	69	95	900		
D	mm	13	30	130		
E	mm	47	70	660		



For complete technical & dimensional details, refer to the datasheet/user manual.

HEAT PUMPS SELECTION GUIDE

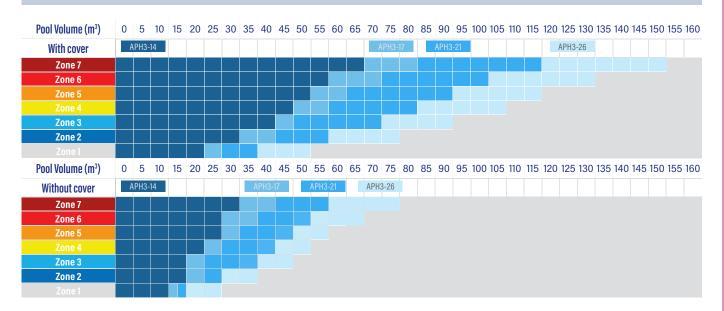
Parameters of the quick selection guide

This quick selection guide has been configured with the following parameters: private pool, for a use from beginning of may to end of september, average depth 1.5m, 14h filtration time, target pool water temperature 28°C.

Select the power in less than 1 minute

How to read: For a 35m³ pool, with cover, located in zone 4, an APH3-14 is needed*.

*To find the corresponding pool location zone, consult our climate map in page 687.



AstralPool recommends to use the web configurators to get a more accurate sizing

For professional use, visit our configurator on Profluidra website. For public use, visit our simplified configurator on AstralPool website.











- + Full inverter technology: silent and energy saving.
- + 8 power levels from 8.5 kW to 35 kW*.
- + 20°C lowest outdoor air working temperature.

*Temperature conditions of 28°C Air / 28°C Water

DESCRIPTION

- LED touchscreen.
- Heating priority mode (filtration pump control).
- ABS plastic housing with new injected fan grid; galvanized steel protection grid around the evaporator.
- DC, variable speed fan.
- Automatic cooling mode.
- · Automatic defrosting.
- Titanium water exchanger.
- Inverter Rotary compressor.

New: Now controllable via the iAqualink+ app with the addition of the iQBridge RS (available separately as an option - for more details see Internet of Pools chapter)

















ÎAquaLink'e <205M3

ACCESSORIES INCLUDED IN THE PACK

- 1 x Winter Cover.
- 4 x Anti-vibration feet.
- Condensate drainage kit.
- 1 x 10m Modbus Signal wire (to connect the heat pump to the Connect Box).
- 2 x PVC fittings ½ union Ø 50.

OPTIONAL ACCESSORIES

• iQBridge RS. Code: WA000068



• Remote display kit. Code: 74199.

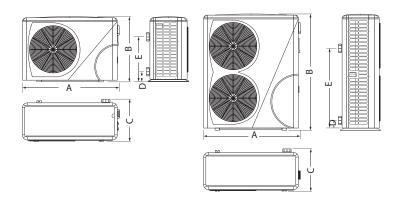
TECHNICAL FEATURES											
Model		PET-08	PET-10	PET-13	PET-15	PET-19	PET-25	PET-30	PET-35	PET-30T	PET-35T
Reference		74166	74167	74168	74169	74170	74171	74172	74173	74174	74175
Connected Model with iQBridge RS		74166 + WA000068	74167 + WA000068	74168 + WA000068	74169 + WA000068	74170 + WA000068	74171 + WA000068	74172 + WA000068	74173 + WA000068	74174 + WA000068	74175 + WA000068
Refrigerant fluid			R32 F								10A
Refrigerant fluid quantity	Kg	0.65	0.7	1	1.1	1.5	1.9	2	2.6	3.8	4
Recommended water flow	m³/h	4	5	6	7	8	10		1	3	
Hydraulic connection	mm					PVC 1/2 u	nion Ø50				
Electric power supply	V/Ph/Hz			22	20*240V/ 50H	Hz or 60Hz/1	PH				50Hz or :/ 3PH
Nominal operating power	Α	4.6	5.9	7.2	9.2	10.5	13.2	17.0	22.9	7	8.4
Maximum operating power	Α	6.4	8.3	10.0	13.0	14.7	18.5	24.0	32.0	9.8	11.8
Recommended power cable section (1)	mm ²	3x	1.5		3x2.5		3:	κ4	3x6 5x2.5 5x4		
Acoustic pressure (Lp) at 1m (@max-min speed)	dB (A)	38-51	39-52	40-52	40-54	40-54	41-56	42-60	42-60	42-60	42-60
Number of fans	Units				1					2	

Madel		DET OO	DET 10	DET 10	DET 15	DET 10	DET OF	DET 00	DET OF	DET OOT	DET OF
Model		PET-08	PET-10	PET-13	PET-15	PET-19	PET-25	PET-30	PET-35	PET-30T	PET-35T
AIR 28°C / WATER 28°C / HUMID	.80%										
Heating capacity (@max-min speed)	(kW)	8.50 - 1.9	10.5 - 2.3	13.5 - 3	15.9 - 3	19.8- 3.8	25.5 - 4.7	30.0 - 6	35 - 8	30.0 - 6	35 - 8
Power consumption (@max-min speed)	(kW)	1.5 - 0.2	1.7 - 0.15	2.2 - 0.2	2.6 - 0.2	3.3 - 0.25	4.2 - 0.3	5 - 0.35	5.9 - 0.5	5 - 0.35	5.9 - 0.5
COP (@max-min speed)		5.8 - 15	6.2	- 16				6 - 16			
AIR 15°C / WATER 26°C / HUMID.	70%										
Heating capacity (@max-min speed)	(kW)	6.0 - 2.5	7.5 - 2	9.0 - 2	11.0 - 2.5	13 - 3	17 - 4	21.0 - 5.5	25.0 - 5.5	21.0 - 5.5	25.0 - 5.5
Power consumption (@max-min speed)	(kW)	1.4 - 0.3	1.75 - 0.25	2.0 - 0.25	2.5 - 0.3	2.9 - 0.4	3.9 - 0.5	4.6 - 0.7	5.4 - 0.7	4.6 - 0.7	5.4 - 0.7
COP (@max-min speed)						4.5	- 8				

(1) For a maximum length of 20 meters.



WEIGHT AND DIMENSIONS											
Model		PET-08	PET-10	PET-13	PET-15	PET-19	PET-25	PET-30	PET-35	PET-30T	PET-35T
Weight	kg	56	68	73	78	98	117	128	130	128	130
A	mm	1008	1050 1050 1050					050			
В	mm	577		709		870		1285			
C	mm	380		440		4	450		4		
D	mm	111.5	101			111.5			1	11.5	
E	mm	411.5		491		711.5			9	11.5	



For complete technical & dimensional details, refer to the datasheet/user manual.

HEAT PUMPS SELECTION GUIDE

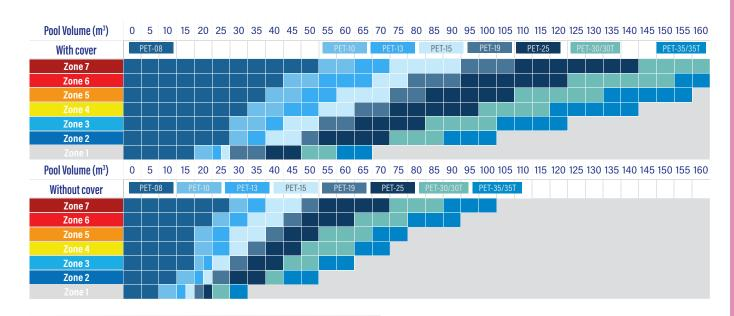
Parameters of the quick selection guide

This quick selection guide has been configured with the following parameters: private pool, for a use from beginning of may to end of september, average depth 1.5m, 14h filtration time, target pool water temperature 28°C.

Select my heat pump in less than 1 minute

For a 35m³ pool, with cover, located in zone 4, a PET-10 is needed*.

*To find the corresponding pool location zone, consult our climate map in page 687.



AstralPool recommends to use the web configurators to get a more accurate sizing (change pool shape, pool depth, target pool water temperature, period of use...).

For professional use, visit our configurator on Profluidra website. For public use, visit our simplified configurator on AstralPool website.







Bering Inverter

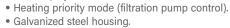




- + Heating and Cooling regulation.
- + -7°C lowest outdoor air working temperature.

DESCRIPTION







• Detachable display. • LCD display

- Automatic cooling mode.
- Automatic defrosting.
- Titanium water exchanger.
- Inverter Rotary compressor.especially for corrosive environments.
- Control of purifying system.
- Automatic electrical protections.

ACCESSORIES INCLUDED

- 1 x Winter Cover.
- 4 x Anti-vibration feet.
- Condensate drainage kit.

- 1 x remote display kit (including 10m extension
- cable).
- 2 x PVC fittings Ø 50.

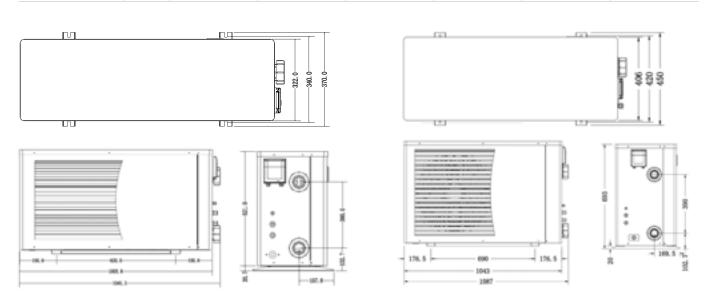
TECHNICAL FEATURES										
Model		Bering Inverter 7kW	Bering Inverter 9kW	Bering Inverter 11kW	Bering Inverter 14kW	Bering Inverter 16kW	Bering Inverter 20kW			
Reference		BEXP07i	BEXP09i	BEXP11i	BEXP14i	BEXP16i	BEXP20i			
Refrigerant fluid				R	32					
Refrigerant fluid quantity	Kg	0.5	0.65	0.7	0.7	1.1	1.1			
Recommended water flow	m³/h	2.5	2.8	3.7	4	4.6	5.6			
Hydraulic connection	mm			Ø	50					
Electric power supply	V/Ph/ Hz			220*240V / 50H	Hz or 60Hz / 1PH					
Nominal operating power	Α	5.9	7.2	8.7	11	12.4	15			
Maximum operating power	Α	8.5	10	12.5	15.5	17	21			
Recommended power cable section (1)	mm ²	3 x 2.5 3 x 4								
Acoustic pressure (Lp) at 1m (@max-min speed)	dB (A)	45	45 - 52 46 - 54 47 - 56 49 - 58							

HEATING PERFORMANCE							
Model		Bering Inverter 7kW	Bering Inverter 9kW	Bering Inverter 11kW	Bering Inverter 14kW	Bering Inverter 16kW	Bering Inverter 20kW
AIR 28°C / WATER 28°C / HUI	WIDITY 80%						
Heating capacity	(kW)	7 - 3.3	9 - 3.5	11 - 4.8	14 - 5	16 - 5.3	19 - 5.7
Power consumption	(kW)	1.32 - 0.43	1.61 - 0.43	1.96 - 0.6	2.5 - 0.63	2.85 - 0.66	3.39 - 0.67
COP		8.0 - 5.3			8.5 - 5.6		
AIR 15°C / WATER 26°C / HUN	MIDITY 70%						
Heating capacity	(kW)	4.7 - 2.4	6.3 - 2.5	7.8 - 3.4	9.5 - 3.5	11.2 - 3.6	13.5 - 3.9
Power consumption	(kW)	1.18 - 0.41	1.56 - 0.42	1.94 - 0.57	2.38 - 0.59	2.8 - 0.62	3.36 - 0.66
COP		5.6 - 4			5.8 - 4		

⁽¹⁾ For a maximum length of 20 meters.



STANDARD AND CHI	LLER MOD	DELS - WEIGHT AND	DIMENSIONS				
Model		Bering Inverter 7kW	Bering Inverter 9kW	Bering Inverter 11kW	Bering Inverter 14kW	Bering Inverter 16kW	Bering Inverter 20kW
Weight	kg	54	56	68	73	78	98



For complete technical & dimensional details, refer to the datasheet/user manual.

HEAT PUMPS SELECTION GUIDE

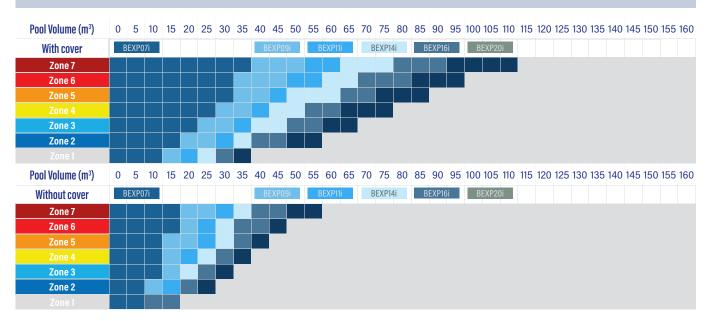
Parameters of the quick selection guide

This quick selection guide has been configured with the following parameters: private pool, for a use from beginning of may to end of september, average depth 1.5m, 14h filtration time, target pool water temperature 28°C.

Select my heat pump in less than 1 minute

For a 35m³ pool, with cover, located in zone 4, an BEXP09i is needed*.

*To find the corresponding pool location zone, consult our climate map in page 687.



AstralPool recommends to use the web configurators to get a more accurate sizing (change pool shape, pool depth, target pool water temperature, period of use...).

For professional use, visit our configurator on Profluidra website. For public use, visit our simplified configurator on AstralPool website.







Evoline



- + 8 power levels from 4.7 kW to 30.9 kW*.
- + Smooth and quiet performance down to 0°C outdoor air temperature.
- + Automatic Heating and Cooling regulation.
 - *Temperature conditions of 28°C Air / 28°C Water

DESCRIPTION



- Heating priority mode (filtration pump control).
- ABS plastic housing.
- AC fan.
- · Automatic cooling mode.
- Automatic defrosting.
- Titanium water exchanger.
- · Scroll compressor.

• 1 x Winter Cover.

New: Now controllable via the iAqualink+ app with the addition of the iQBridge RS (available separately as an option - for more details see Internet of Pools chapter)



ACCESSORIES INCLUDED IN THE PACK

OPTIONAL ACCESSORIES

• iQBridge RS. Code: WA000068












AquaLink®



• Condensate drainage kit. 1 x remote display kit (including 10m extension cable).

• 2 x PVC fittings Ø 38 (1"1/2).



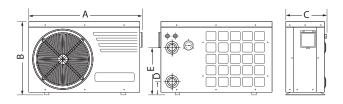
TECHNICAL FEATURES											
Model		Evoline 6	Evoline 10	Evoline 13	Evoline 15	Evoline 17	Evoline 20	Evoline 25	Evoline 20T	Evoline 25T	Evoline 35T
Reference		66069-R32	66070-R32	66071-R32	66072-R32	67405-R32	66073M-R32	66074M-MOD	66073-R32	66074-R32	66075-R32
Connected Model with iQBridge RS		66069 + WA000068	66070 + WA000068	66071 + WA000068	66072 + WA000068	67405 + WA000068	66073M + WA000068	66074M + WA000068	66073 + WA000068	66074 + WA000068	66075 + WA000068
Refrigerant fluid			R32 R410A R32								
Refrigerant fluid quantity	Kg	0.4	0.75	0.9	1.1	1.15	1.1	2.3	1.1	1.45	2.2
Recommended water flow	m³/h	2.5	4.5	6	7.5	9	11	13	11	13	19
Hydraulic connection	mm					ø38	(1"1/2)				
Electric power supply	V/Ph/Hz			2	20*240V / 50 / 1P	H			380	V / 50Hz or 60Hz /	3PH
Nominal operating power	Α	4.1	6.2	8.9	9.7	11	13.5	16.8	5.1	5.6	10.1
Maximum operating power	Α	5.3	8	11.6	12.6	14.2	20.3	25.2	6.7	7.3	13.6
Recommended power cable section (1)	mm ²	3x1.5	3x1.5 3x2.5 3x4 5x2.5					2.5	5x4		
Acoustic pressure (Lp) at 1m	dB (A)	<55	<55 <52 <56 <51 <59 <56 <59 <6							60	
Number of fans	Units					1					2

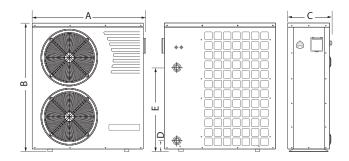
Model		Evoline 6	Evoline 10	Evoline 13	Evoline 15	Evoline 17	Evoline 20	Evoline 25	Evoline 20T	Evoline 25T	Evoline 35T
AIR 28°C / WATER	28°C /	-					20	20	201	20.	001
Heating capacity	(kW)	4.7	7.4	10.4	11.6	14.9	17.4	22.7	18.5	22.3	30.9
Power consumption	(kW)	0.9	1.3	1.9	2.1	2.4	2.9	3.6	3.0	3.2	4.9
COP		5.4	5.6	5.4	5.6	6.3	5.9	6.4	6.3	6.9	6.4
AIR 15°C / WATER	26°C / I	HUMID. 70%									
Heating capacity	(kW)	3.2	5.5	7.6	8.4	10.7	12.9	16.3	13.4	16.1	22.8
Power consumption	(kW)	0.8	1.2	1.7	1.9	2.2	2.8	3.5	2.9	3.2	4.8
COP		4.0	4.7	4	.5	4.9	4.6	4	.7	5.0	4.8

(1) For a maximum length of 20 meters.



WEIGHT A	ND DIN	MENSIONS									
Model		Evoline 6	Evoline 10	Evoline 13	Evoline 15	Evoline 17	Evoline 20	Evoline 25	Evoline 20T	Evoline 25T	Evoline 35T
Weight	kg	33	48	54	60	68	92	99	92	103	120
A	mm	798	958	10	15		1080				
В	mm	511	581	6	21		708				
C	mm	293	360	3:	70		416				
D	mm	100	115	111 98.5 99							
E	mm	335	365	4	11	498.5	49	99	5	99	819





For complete technical & dimensional details, refer to the datasheet/user manual.

HEAT PUMPS SELECTION GUIDE

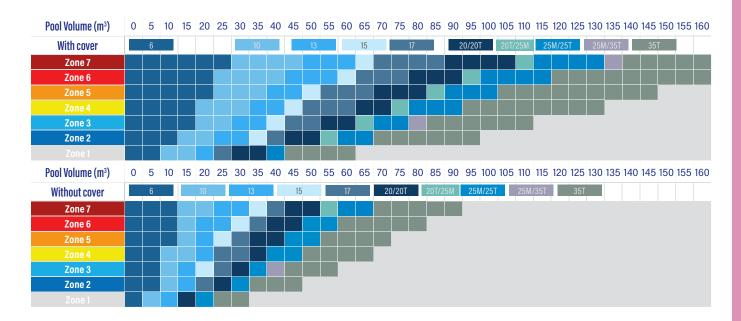
Parameters of the quick selection guide

This quick selection guide has been configured with the following parameters: private pool, for a use from beginning of may to end of september, average depth 1.5m, 14h filtration time, target pool water temperature 28°C.

Select my heat pump in less than 1 minute

For a 35m³ pool, with cover, located in zone 4, an EVOLINE 13 is needed*.

*To find the corresponding pool location zone, consult our climate map in page 687.



AstralPool recommends to use the web configurators to get a more accurate sizing (change pool shape, pool depth, target pool water temperature, period of use...).

For professional use, visit our configurator on Profluidra website. For public use, visit our simplified configurator on AstralPool website.



CHILLERS SOLUTIONS

Alaska - Siberia





ALASKA



SIBERIA

DESCRIPTION

- +5°C minimum outdoor air temperature.
- 2 compact models: For outdoor (Alaska) or indoor (Siberia) installation.
- Digital display.
- Heating priority (filtration pump control).
- Made of non-corrosive magnesium coated aluminium.
- Helicoidal ventilators with direct coupling motor for the Alaska model, centrifugal for the Siberia model.
- Defrosting thermostat in evaporator for enhanced performance.
- HP & LP safety pressure switch.
- · Water flow switch.
- Condensor made of copper pipe with coated aluminium fins (special for corrosive environments).
- Scroll compressor with carter resistance and deoxidized copper.
- Thermostatic expansion valve.
- Titanium evaporator with PVC shell and in G2 titanium coil according to ASTM B 338.99 standard. Guaranteed against corrosion.
- Anti-acid dehydrating filter.





Includes Modbus connection

The fan is fitted vertically in the Alaska 10, 15 and 17 models

TECHNICAL FEATURES								
Model		ALASKA-4	ALASKA-6	ALASKA-8	ALASKA-10	ALASKA-15	ALASKA-17	
Reference		32535-MOB	32536-MOB	32537-M0B	32538-MOB	32540-M0B	32541-MOB	
Model		SIBERIA-4	SIBERIA-6	SIBERIA-8	SIBERIA-10	SIBERIA-15	SIBERIA-17	
Reference		33301-M0B	33302-M0B	33303-M0B	33304-MOB	33306-M0B	33307-MOB	
Refrigerant fluid		R-407C						
Recommended pool volumne	m³	5-9	7-14	10-20	13-26	18-36	25-50	
Recommended water flow	m³/h	6-10	6-10	7-12	7-12	10-15	10-15	
Air flow	m³/h	3800	4900	5500	9800	110	100	
Hydraulic connection	mm			5	0			
Electric power supply	V/Ph/Hz	230/1/50 400/3/50						
Refrigerant fluid quantity	Kg	2	4.3	4.8	5.5	6.3	6.6	
Number of fans			1 2					

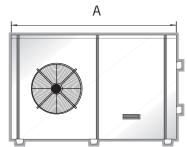
COOLING PERFORMA	ANCE						
Alaska models		ALASKA-4	ALASKA-6	ALASKA-8	ALASKA-10	ALASKA-15	ALASKA-17
AIR 27°C / WATER 12°C							
Cooling capacity	(kW)	4.4	5.7	8.9	10.7	16.6	22.7
Power consumption	(kW)	1.3	2.0	2.8	3.6	5.0	6.6
EER		3.3	2.9	3.1	3.0	3.4	3.5
Siberia models		SIBERIA-4	SIBERIA-6	SIBERIA-8	SIBERIA-10	SIBERIA-15	SIBERIA-17
AIR 27°C / WATER 12°C	*						
Cooling capacity	(kW)	4.4	5.7	8.9	10.7	16.6	22.7
Power consumption	(kW)	1.8	2.3	3.2	4.5	7.7	9.3
EER		2.4	2.5	2.8	2.4	2.2	2.5

Maximum air temperature 40°C, minimum water temperature 10°C. Maximum water pressure 3.5 bar.



Model			ALASKA-4	ALASKA-6	ALASKA-8	ALASKA-10	ALASKA-15	ALASKA-17
Weight	kg		80	92	102	133	167	197
Dimensions mm A		1311 (+80)		1411 (+80)	1372 (+80)	1728 (+80)		
B	В	512	540	556	650	70	08	
	С	74	46	846	890	866		
Model			SIBERIA-4	SIBERIA-6	SIBERIA-8	SIBERIA-10	SIBERIA-15	SIBERIA-17
Weight	kg		97	112	120	188	219	224
Dimensions	mm	A	1311	(+80)	1411 (+80)	1372 (+80)	1728 (+80)	
	В	550+50	700	+50	655+50	655	+50	
		С	746		846	890	866	









Electronic model



Mechanical model (Eco)





ELECTRIC HEATERS

Compact ElectricHeat



- + From 3 to 18kW
- + Electronic models for more comfort
- + Titanium resistances models compatible with salt pools

DESCRIPTION

- Linear configuration that offers ease of installation.
- OLED display for electronic models
- LCD display for mechanical model
- Incoloy or Titanium resistances models
- Single or 3 phase wiring
- Simple and fast electrical connection system.
- Replaceable parts: the internal components are easy to access and replace.

PRODUCT REFERENCES					
ELECTRONIC MODELS	COMPACT 3	COMPACT 6	COMPACT 9	COMPACT 12	COMPACT 18
Incoloy version	60170	60171	60172	60173	60174
Titanium version	65321	65322	65323	65324	65325
MECHANICAL MODELS	ECO 3	ECO 6	ECO 9	ECO 12	ECO 18
ECO Incoloy version	69193	69194	69195	69196	69197

HEATING PERFORMANCES & TECHNICAL FEATURES								
ELECTRONIC MO	ELECTRONIC MODELS		COMPACT 6	COMPACT 9	COMPACT 12	COMPACT 18		
MECHANICAL MODELS		ECO 3	ECO 6	ECO 9	ECO 12	ECO 18		
Power	kW	3	6	9	12	18		
Electrical supply*	V/Ph/Hz	230 / 1 / 50-60 or 400 / 3 / 50-60				400 / 3 / 50-60		
Min. Water flow rate	m³/h			2.4				
Max. Water flow rate	m³/h			15				
Water connection	mm 0	50/63						
Maximum operating	220V/50Hz/1PH	14	27	41	-	-		
power (A)	400V/50Hz/3PH	5	9	14	18	27		

^{*}In the case of 230/1/50-60, check special code.

NB: INCOLOY models do NOT provide protection for salt electrolysis facilities, so this type of facility should use the TITANIUM model to prevent operational problems that would not be covered under warranty.



TECHNICAL FEATURES							
ELECTRONIC MODELS		COMPACT 3	COMPACT 6	COMPACT 9	COMPACT 12	COMPACT 18	
MECHANICAL MODELS		ECO 3	ECO 6	ECO 9	ECO 12	ECO 18	
Gross weight	kg	4.8					
Net weight	kg	4.2					







Electronic model

Mechanical model (Eco)

ELECTRIC HEATERS SELECTION GUIDE

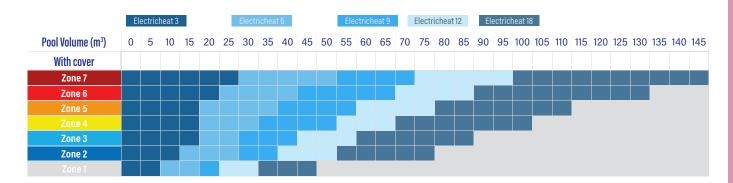
Parameters of the quick selection guide

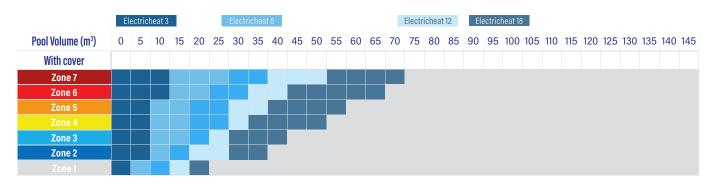
This quick selection guide has been configured with the following parameters: private pool, for a use from beginning of may to end of september, average depth 1.5m, 14h filtration time, target pool water temperature 28°C.

Select my heat pump in less than 1 minute

For a 35m³ pool, with cover, located in zone 2, a Electricheat 9 is needed*.

*To find the corresponding pool location zone, consult our climate map in page 687.





AstralPool recommends to use the web configurators to get a more accurate sizing (change pool shape, pool depth, target pool water temperature, period of use...).

For professional use, visit our configurator on www.pro.fluidra.com For public use, visit our simplified configurator on www.astralpool.com

HEAT EXCHANGERS



Equipped Waterheat



DESCRIPTION

Heat exchanger suitable for warming the water temperature of pools and SPAS, thanks to the heat exchange between the primary circuit (warm area) and a secondary one (cold area that we want to warm).

- Regulator with secondary pump control, voltage free contact and timer.
- Casing built in Alucoil and ABS plastic.
- Body made in Titanium (secondary, water from pool).
- Coils made in titanium alloy (primary, water from boiler).
- Fully fitted, anti-return valve, primary recirculation pump and control thermostat with immersion probe.
- Primary work pressure 10 bars and secondary work pressure 3 bars.

CONNECTIONS:

- Primary (heating): 1".
- Secondary (pool): D-50 three piece link.

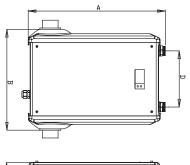
PRODUCT REFE	PRODUCT REFERENCES								
Model	Model TIT-20 kW TIT-40 kW TIT-60 kW								
Reference	43506	43507	43508						

TECHNICAL FEATURES				
Model		TIT-20 kW	TIT-40 kW	TIT-60 kW
	90°C	20	40	60
Power	60°C	10	20	30
	45°C	5	10	15


HEATING PERFORMA	ANCE			
Model		TIT-20 kW	TIT-40 kW	TIT-60 kW
Heater	m³/h	1.6	2.7	3.0
Heater load loss	bar	0.12	0.41	0.70
Heater connection	Inch		-	
Pool volume	m³/h	10	15	20
Pool head loss	bar	0.14	0.24	0.29
Pool connection	Inch	-	-	-

DIMENSIONS AND WEIGHT								
Model			TIT-20 kW	TIT-40 kW	TIT-60 kW			
	A (mm)	530	530	530				
	C	B (mm)	450	590	650			
Dimensions	A	C (mm)	160	160	160			
	В	D (mm)	215	225	305			
		E (mm)	1"	1"	1"			
Weight		kg	10	11	18			

Consult your service engineer about the right selection of unit depending on your installation. Figures for power settings calculated for pool water at 20°C.









HEAT EXCHANGERS

Waterheat EVO





DESCRIPTION

Heat exchanger suitable for warming the water temperature of pools and SPAS, thanks to the heat exchange between the primary circuit (warm area) and a secondary one (cold area that we want to warm).

- Titanium housing (secondary, pool water).
- Titanium coil (primary, water for boiler).
- Primary working pressure of 10 bar.
- Secondary working pressure of 3 bar.

PRODUCT REFI	PRODUCT REFERENCES											
Model	TIT-20 kW	TIT-40 kW	TIT-60 kW	TIT-105 kW	TIT-140 kW	TIT-210 kW	TIT-300 kW	TIT-450 kW				
Reference	71607	71608	71609	71610	71611	71612	71613	71614				

TECHNICAL FEATURES									
Model		TIT-20 kW	TIT-40 kW	TIT-60 kW	TIT-105 kW	TIT-140 kW	TIT-210 kW	TIT-300 kW	TIT-450 kW
	90°C	20	40	60	105	140	210	300	450
Power	60°C	10	20	30	40	60	80	120	210
	45°C	5	10	15	20	3	40	60	100

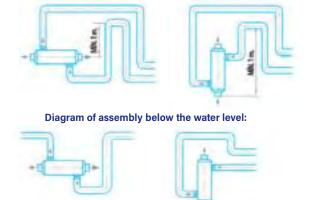
HEATING PERFORMANCE	HEATING PERFORMANCE										
Model		TIT-20 kW	TIT-40 kW	TIT-60 kW	TIT-105 kW	TIT-140 kW	TIT-210 kW	TIT-300 kW	TIT-450 kW		
Heater	m³/h	1.6	2.7	3.1	6.6	7.0	10.0	11.0	16.0		
Heater load loss	bar	0.006	0.024	0.040	0.030	0.040	0.122	0.214	0.470		
Heater connection	Inch		G 3/4"				G 1 1/2"				
Pool head loss	bar	0.119	0.192	0.418	0.293	0.316	0.633	0.596	0.860		
Pool connection	Inch	G 1"				G 11/2"					

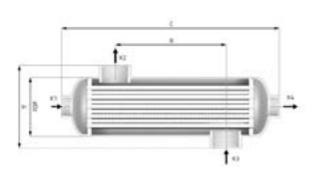
DIMENSIONS AND WEIGHT										
Model			TIT-20 kW	TIT-40 kW	TIT-60 kW	TIT-105 kW	TIT-140 kW	TIT-210 kW	TIT-300 kW	TIT-450 kW
		A (mm)		122				140		
Dimensions	C	B (mm)	75	175	225	170	270	420	670	920
DIIIIGIISIOIIS	B	C (mm)	290	390	440	357	457	607	857	1107
	, D	0 Dz		80				102		
Weight		kg	1.2	1.7	1.9	2.2	2.7	3.8	5.3	6.8

 $Consult\ your\ service\ engineer\ about\ the\ right\ selection\ of\ unit\ depending\ on\ your\ installation.$

Figures for power settings calculated for pool water at 20°C.

Diagram of assembly below the water level:







HEAT EXCHANGERS

Etna





Basic model

- Corrugated plates in AISI-316 or titanium.
- EPDM gaskets.
- Housing in epoxy painted carbon steel.
- In non-equipped heat exchangers, AISI-316 stainless steel connections in ISO G2 direct thread.
 In equipped heat exchangers, primary connections in copper, and secondary in PVC.
- In equipped heat exchangers, full regulation, with control of the filtering pump. Double display (setpoint and current reading).
- Simple recirculating pump in the primary circuit is optional.




Equipped model

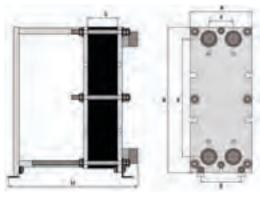


Equipped model + recirculating pump

- 1 Primary, inlet.
- 2 Primary, outlet.
- 3 Secondary, inlet.4 Secondary, outlet.



ETNA 250 - ETNA 580







Model		AISI-316 codes			Titanium codes	
Model	Basic model	Equipped model	Model Eq+B ⁽¹⁾	Basic model	Equipped model	Model Eq+B ⁽¹⁾
	Ref.	Ref.	Ref.	Ref.	Ref.	Ref.
ETNA-15	67985	68230	68021	67994	68012	68030
ETNA-35	68223	68004	68022	67995	68013	68031
ETNA-50	68224	68005	68023	67996	68014	68032
ETNA-60	68225	68006	68024	67997	68015	68033
ETNA-90	67989	68007	68025	67998	68016	68034
ETNA-120	67990	68008	68026	68226	68017	68035
ETNA-150	67991	68009	68027	68227	68018	68036
ETNA-180	67992	68010	68028	68228	68019	68037
ETNA-200	67993	68011	68029	68229	68020	68038
ETNA-250	32550	32563	32576	33137	33155	33173
ETNA-300	32552	32565	32578	33139	33157	33175
ETNA-350	32553	32566	32579	33140	33158	33176
ETNA-400	33114	33119	33124	33141	33159	33177
ETNA-460	33115	33120	33125	69796	33160	33178
ETNA-500	32554	32567	32580	69797	33161	33179
ETNA-580	33116	33121	33126	69798	33162	33180



TECHNIC	AL FEATUI	RES															
	Co	ode	P	ower	Primary circuit			circuit	Secondary circuit			Dimensions (mm)					
Model	Basic models AISI-316	Basic models Titanium	KW	(kcal/h)	Num. Plates	Flow rate (m³/h)	Head loss (bar)	Connections	Flow rate (m³/h)	Head loss (bar)	Connections	Н	A	E	F	Lt	L
ETNA-15	67985	67994	17	15,000	5	0.75	0.3	11/4"	0.74	0.3	11/4"	320	200	235	69	220	16.5
ETNA-35	68223	67995	40	35,000	7	1.55	0.3	11/4"	1.52	0.3	11/4"	320	200	241	69	220	23.1
ETNA-50	68224	67996	58	50,000	9	2.56	0.3	11/4"	2.51	0.3	11/4"	320	200	235	69	220	29.7
ETNA-60	68225	67997	70	60,000	11	3.09	0.3	11/4"	3.03	0.3	11/4"	320	200	235	69	220	36.3
ETNA-90	67989	67998	105	90,000	15	4.64	0.3	11/4"	4.55	0.3	11/4"	320	200	235	69	220	49.5
ETNA-120	67990	68226	140	120,000	19	6.19	0.3	11/4"	6.07	0.3	11/4"	320	200	235	69	220	62.7
ETNA-150	67991	68227	174.4	150,000	23	7.71	0.3	11/4"	7.56	0.3	11/4"	320	200	235	69	220	75.9
ETNA-180	67992	68228	209	180,000	29	9.23	0.3	11/4"	9.06	0.3	11/4"	320	200	235	69	220	95.7
ETNA-200	67993	68229	233	200,000	31	10.3	0.3	11/4"	10.1	0.3	11/4"	320	200	235	69	220	102.3
ETNA-250	32550	33137	291	250,000	15	12.86	0.3	2 1/2"	12.61	0.3	2 1/2"	745	310	603	124	630	49.5
ETNA-300	32552	33139	349	300,000	17	15.42	0.3	21/2"	15.13	0.3	2 1/2"	745	310	603	124	630	56.1
ETNA-350	32553	33140	407	350,000	21	17.98	0.3	21/2"	17.64	0.3	2 1/2"	745	310	603	124	630	69.3
ETNA-400	33114	33141	465	400,000	23	20.55	0.3	2 1/2"	20.13	0.3	2 1/2"	745	310	603	124	630	75.9
ETNA-460	33115	69796	535	460,000	27	23.64	0.3	2 1/2"	23.19	0.3	2 1/2"	745	310	603	124	630	89.1
ETNA-500	32554	69797	581	500,000	29	25.67	0.3	2 1/2"	25.18	0.3	2 1/2"	745	310	603	124	630	95.7
ETNA-580	33116	69798	675	580,000	33	29.83	0.3	2 1/2"	29.26	0.3	2 1/2"	745	310	603	124	630	108.9

TECHNIC	AL FEATURES											
	Со	de	Co	de	Power				Dimensio	ons (mm)		Weight
Model	Equipped models AISI-316	Equipped models Titanium	Model Eq+B ⁽¹⁾ AISI-316	Model Eq+B ⁽¹⁾ Titanium	KW	(kcal/h)	Num. Plates	Α	M1	M2	К	kg
ETNA-15	68230	68012	68021	68030	17	15.000	5	200	659	1148	470	38 + 4,5
ETNA-35	68004	68013	68022	68031	40	35.000	7	200	659	1148	470	38 + 4,5
ETNA-50	68005	68014	68023	68032	58	50.000	9	200	659	1148	470	39 + 9
ETNA-60	68006	68015	68024	68033	70	60.000	11	200	659	1148	470	39 + 9
ETNA-90	68007	68016	68025	68034	105	90.000	15	200	659	1148	470	40 + 9
ETNA-120	68008	68017	68026	68035	140	120.000	19	200	659	1148	470	41 + 15
ETNA-150	68009	68018	68027	68036	174,4	150.000	23	200	659	1148	470	42 + 15
ETNA-180	68010	68019	68028	68037	209	180.000	29	200	659	1148	470	43 + 15
ETNA-200	68011	68020	68029	68038	233	200.000	31	200	659	1148	470	44 + 15
ETNA-250	32563	33155	32576	33173	291	250.000	15	310	1070	1558	905	128 + 17
ETNA-300	32565	33157	32578	33175	349	300.000	17	310	1070	1558	905	129 + 17
ETNA-350	32566	33158	32579	33176	407	350.000	21	310	1070	1558	905	133 + 20
ETNA-400	33119	33159	33124	33177	465	400.000	23	310	1070	1558	905	134 + 20
ETNA-460	33120	33160	33125	33178	535	460.000	27	310	1070	1558	905	138 + 22
ETNA-500	32567	33161	32580	33179	581	500.000	29	310	1070	1558	905	139 + 22
ETNA-580	33121	33162	33126	33180	675	580.000	33	310	1070	1558	905	143 + 24

⁽¹⁾ Eq + B: Equipped model + recirculating pump.



HEATING

SWIMMING POOL HEATING SOLUTIONS

why choosing a heating system

Did you know it?

• Equipping the pool with an isothermal cover allows to divide the power need by 2!

As a result, if 12kW is needed to heat a pool without isothermal cover, 6kW is enough to heat the same pool with isothermal cover.

- Using the heat pump when the outdoor air is the hottest will allow to maximize the performances (hence minimize the electricity consumption). Heating during hot sunny days and covering at night is the optimal solution!
- Covering the pool at night (or when the outdoor air T°C is fresher) with an isothermal cover, will slow down the decrease of pool T°C.

> PARAMETERS FOR CHOOSING A HEATING SYSTEM

To define a system suitable for a pool, many parameters need to be considered. The most important parameters (but non-exhaustive) are the ones below:

- 1. Average outdoor air temperature (°C)
- 2. Desired pool water target temperature (in °C)
- 3. Period of use
- 4. Pool volume (m³)
- 5. Presence of an isothermal cover or not
- 6. Filtration time

To consider all the parameters which impact the sizing of a heating system, online Zodiac configurators are available:



- For professionals, visit our pro space website: https://pro.zodiac-poolcare.com/
- For public use, visit our Zodiac website with a simplified and user-friendly interface: https://www.zodiac-poolcare.co.uk/solutions/configurators/heat-pumps, maximum comfort at a lower cost.



The choice of heating equipment also depends on the energy source that will be used.



	Heat pumps	Electric heaters	Heat exchangers
COMPARATIVE TABLE OF RANGES			
Solution	Stand-alone, dedicated to the pool	Stand-alone, dedicated to the pool	Coupled to the domestic heating
Energy used	Electricity	Electricity	Domestic heating source (gas, oil, electricity, renewable, etc.)
Running cost	€*	€€€	€ to €€€**
Investment	€€	€	€
Advantages	Economical Efficient	Simple installation	Compatible with all heating systems
Uses	All open air or indoor pools	Spas and pools used at weekends or holiday homes	Indoor and outdoor pools close to the boiler in the house

^{*} A heat pump is a very efficient solution which can restitute great more power than it consumes thanks to its thermodynamic system.

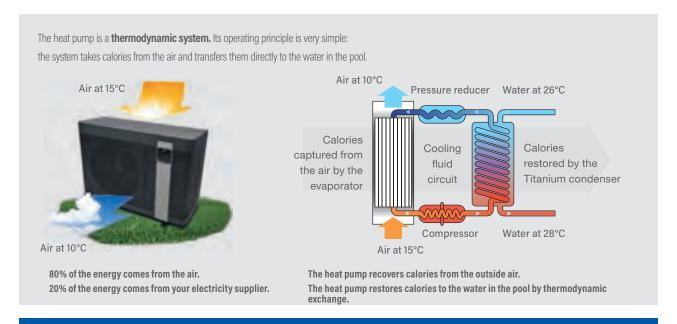
^{**} The running cost will depend on the heating source. If renewable (e.g solar energy), it will be very low. However, with a gas, oil or electricity heating source, the running costs will be higher.



The economical and ecological solution

Heat pumps are the ideal solution for heating the pool while also saving energy.

> HOW DOES IT WORK?



Heat pumps can be installed easily on pools under construction and on existing pools, by a simple electrical or hydraulic connection.

> ACTIVE OR PASSIVE DEFROSTING

When the outside temperature is low, the evaporator will tend to ice up, which reduces its efficiency: this ice must therefore be removed. There are 2 types of defrosting:

- Passive defrosting: By ventilation for a seasonal use (minimum outside air temperature > 5°C)
 Heat pump will stand by for a few minutes. Only the fan operates, forcing outside air to defrost naturally.
 This type of defrosting is only efficient when the outside air temperature is above +5°C, for a seasonal use only.
- Active defrosting: By cycle inversion for extended or full season (minimum outside air temperature <5°C)

 The refrigerating circuit is reversed, heat from the water in the pool is taken to defrost the evaporator. This allows operation at temperatures down to -12°C.

 This type of defrosting allows an extended use as it is able to defrost when the outside temperature is below +5°C.





HEATING

> UNDERSTANDING THE CONCEPT OF PERFORMANCE

Two main values characterise the performance of heat pumps: their power and their performance coefficient.

eau

air

 Power, expressed in kW, indicates the quantity of heat transferred to the water.

It is expressed in specific climatic conditions to which the heat pump is exposed during use:

- Temperature of the outside air
- Humidity of the outside air
- Temperature of the water in the pool.

The power of a heat pump will mostly depend on the outside air temperature.

The hotter the air is, the higher the power in kW, hence the higher COP.

Power (kW)

10

8

Outside air temperature

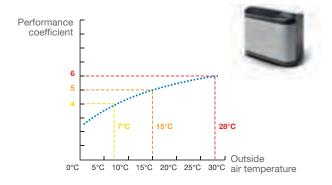
For instance (see graphic), a Z400iQ will restitute 9,96kW @15°C air / 26°C water / 70% humidity and 12,56kW @28°C air / 28°C water / 80% humidity.


Accordingly, it is very important to compare performances in the same conditions !

• The **coefficient of performance (COP)** is the ratio between the restituted power and the power consumption of the heat pump. As a result, it is the ratio at specific climatic conditions too.

As an example, a performance coefficient of 5 means that for 1 kWh consumed at the electricity meter, the heat supplies 5 times more energy to the water in the pool, or 5 kWh.

So the higher the performance coefficient, the more efficient and economical the system.







A silent installation

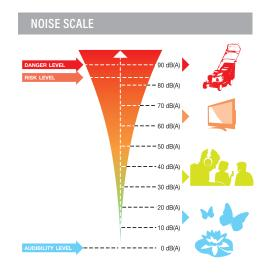
> MEASURING NOISE LEVEL ACCURATELY

The latest technologies used in the design of evaporators, fans and compressors make Zodiac[®] heat pumps extremely quiet.

The noise level should be measured by a certified body to obtain a real and objective value. It is expressed:

- Either as acoustic power dB(A): this is the unmodified noise level of the emitting source.
- Or as acoustic pressure dB(A): this is the sound level perceived by the human ear.
 It depends on the installation environment and distance at which the measurement is made. It must therefore always include a measuring distance.

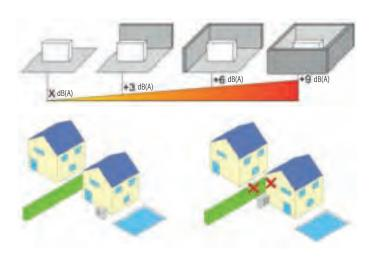




To compare the noise level of several machines, check what type of value you have, power or pressure, and if it is pressure then at what distance it is measured!

> OPTIMIZING THE INSTALLATION OF A HEAT PUMP

A heat pump system includes 'moving' parts (compressor, fan, etc.), vibrations from which can spread and build up.



To avoid or reduce disturbances, a few installation rules should be followed:

- Favour open spaces (avoid corners or interior courtyards),
 because sound waves coming from all sides of the system are reflected
 by the surfaces facing them.
- · Do not install the system below or facing a window.
- $\cdot \ \mbox{Relative to neighbouring properties:}$
 - Install the system as far as possible from property boundaries.
 - The fan should not point towards neighbouring properties.

> REDUCE TRANSMISSION OF VIBRATIONS THROUGH THE BASE

- · Use suitable anti-vibration blocks.
- Renew them if necessary to absorb vibrations, because they lose effectiveness over time.
- Build a mounting base. It should weigh at least twice as much as the heat pump.
 It must be independent from a building.





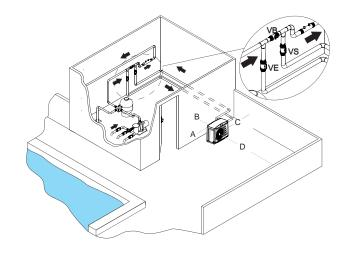
> INSTALLATION RECOMMENDATIONS

- Outside, close to the technical room, at sufficient distance from the pool (according to applicable electrical standards).
- On a stable, solid and level surface.
- · Between the heat pump and its surroundings (walls, plants, etc.), maintain minimum distances as shown in the diagram below.

INSTALLATION OF A HORIZONTAL HEAT PUMP

Minimum free area in meter

	Α	В	C	D
Z200 / Z200D				
PI20 / PI20D				
Z300				
PM40	0.5	0.5	0.5	2
PX50	0,5	0,5	0,5	
POWERFORCE				
HP0				
Z250				



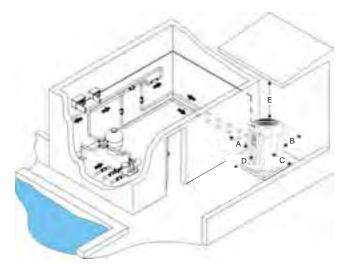
INSTALLATION OF A VERTICAL HEAT PUMP

Minimum free area in meter

	Α	В	C	D	E
Z400iQ	0.5				
Z550iQ	0,5	0,5	0,5	0,5	2
Z350iQ	0,15				

These schemes show the recommended distances for maximum efficiency and ease of maintenance. Alternative installation layout may be considered, with possible impacts on performances and serviceability.

For complete installation instructions, please refer to the user manual.



VERTICAL VS HORIZONTAL BLOWING

Vertical blowing has 3 main advantages:

- It is typically suitable for small spaces as a reduced free area is required around the unit.
- With a same sound level between a horizontal and vertical heat pump, the perceived sound level will be lower for vertical heat pumps because the air is blown upwards.
- Thanks to the vertical blowing, the cold air is not blown to the feet.

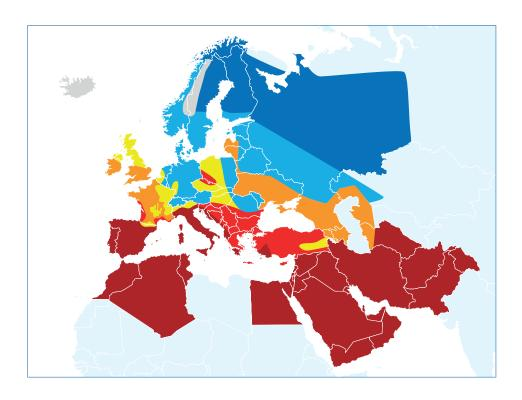
CHOOSING A HEAT PUMP WITH AN AUTOMATIC COOLING MODE

It is not recommended to maintain the temperature of the water in the pool at a higher temperature than +30°C to prevent water quality from deteriorating, turning green and damaging the liner. In hot areas, during hot seasons or if the pool is equipped with a shelter, it is common that the pool water temperature can exceed +30°C.

A heat pump with an automatic cooling mode will stabilize the pool water temperature at the desired target, below 30°C.



> CLIMATE ZONES









Caribbean Islands, Reunion Island, Canary Islands are part of zone 7.



Comparative Table

	COMPARATIVE	Z550iQ	Z400iQ	Z350iQ	Z250	PX50
	TABLE OF RANGES TECHNICAL SPECIFICATIONS	C			J	0
	Claims	The eco-silent choice	Elegant and discrete		Horizontal Full Inverter	Full Inverter Technology
	Professional advice recomended	√	√	√	√	√
	Maximum pool size (m³) *	120	145	95	90	195
	Min Air T°C	-12°C	-12°C	-7°C	-7°C	-12°C
ion	Seasonality	All year round	All year round	Extended season	Extended season	All year round
elect	Technology	FULL INVERTER	ON-OFF	FULL INVERTER	FULL INVERTER	FULL INVERTER
re-s	Cooling mode	√	√	√	√	✓
Key drivers for a fast pre-selection	App control	√ (embedded) iAquaLink	✓ (embedded) iAquaLink	√ (embedded) iAquaLink+		iAquaLink+ (with optional iQBridge RS)
vers	Air blowing type	Vertical	Vertical	Vertical	Horizontal	Horizontal
/ dri	Free area around the heat pump	++	++	+++	+	+
Ke	Electric power supply	Single-phase and three phase	Single-phase and three phase	Single phase	Single-phase	Single-phase and three phase
	Can be installed indoor	√				
	Range of powers	12,5kW to 20kW	9.83 to 22,05KW	11 to 16 kW	7kW to 15kW	9 to 35kW
S	(@28°C Air / 28°C Water)	(5 powers)	(8 powers)	(3 powers)	(4 powers)	(10 powers)
Performances	Range of powers (@15°C Air / 26°C Water)	9,5 to 15kW (5 powers)	7.94kW to 17,5kW (8 powers)	8 to 12 k (3 powers)	5,5kW to 11kW (4 powers)	6.3 to 24kW (10 powers)
rforn	Compressor type	Inverter	ON/OFF	Inverter	Inverter	Inverter
Pe	Fan type	Inverter	ON/OFF (2 speeds)	Inverter	Inverter	Inverter
	Gas type	R410A	R32/R410A	Rotary vane	R32	R32/R410A
_	Power in kW @28°C	12,5 kW	12,56 kW	14 kW	15 Kw	13,5 kW
ariso er)	COP @28°C	6,1-7,6 **	5,23	5,4-8,8**	6-16,3 **	5,8-16 **
ompa wers c wat	Power in kW @15°C	9,5 kW	9,96 kW	10 kW	11 kW	9,4 kW
es co e po	COP @15°C	4,9-5,7 **	4,40	4,3-5,4**	4,6-7,7**	4,5-8 **
Performances comparison at close powers (@15°c air / 26°c water)	Acoustic power (dB)	62-54 **	Standard: 65 Silent: 63	71-63**	67-54**	Boost: 71 Silent: 54
Perfo	Acoustic pressure (dB) @10m	31-23 **	Standard: 34 Silent: 32	40-32**	36-23**	Boost: 39 Silent: 23
တ္သ	Silence mode	✓	√	√	✓	√
Modes	Smart mode	√		✓	√	✓
2	Boost/Standard mode	√	√	√	√	√
Sal	Defrosting type	Cycle inversion	Forced Ventilation & Cycle inversion	Cycle inversion	Cycle inversion	Cycle inversion
Technical features	Casing	Polypropylene & Galvanized steel	Polypropylene & Galvanized steel	Polypropylene & Galvanized steel	Galvanized steel	Galvanized steel + ABS top panel
	OTA (over-the-air firmware update)	✓	√	✓		
. 0	Heating priority (filtration control)	√	√	✓	√	√
Ease of use	Remote HMI	App'	App'	App'		√
O	HMI type	LCD LED	LCD LED	LCD LED	LCD	LCD LED
at .	Heat Pump			3 years		
Warranty	Compressor			5 years		
Š	Condenser (Corrosion)			10 years		
Included Accessories		Winter cover Condensate drain kit PVC and gaskets, 1/2 unions, Ø 50 Anti-vibration pads Free mobile app	Winter cover Condensate drain kit PVC and gaskets, 1/2 unions, Ø 50 Anti-vibration pads Free mobile app	Winter cover Condensate drain kit PVC union Ø40 PVC reduction Ø40/50 PVC union 45° Ø50 Anti-vibration feet Free mobile app	Winter cover Condensate drain kit PVC and gaskets, 1/2 unions, Ø 40 & Ø 50 Anti-vibration U-shape feet	Winter cover Condensate drain kit PVC and gaskets, 1/2 unions, Ø 50 Anti-vibration pads Remote control kit (including 10m extension cable).
Optional accessories		Technical room kit Condensate tray				• iQBridge RS

^{*}For a pool with cover, depth 1,5m, zone 7, 14h filtration time, from May to September.

^{** @}maximum-minimum compressor speed



Z200D Z200 POWER FORCE

	COMPARATIVE	PM40	HPO	Z300	Z200D	Z200	POWER FORCE
	TABLE						The same of
	OF RANGES TECHNICAL SPECIFICATIONS		0'	0	0	0	0
	Claims	The silent On-Off solution	Full Inverter Technology	High performance and quiet-certified	Pool heating made simple	Pool heating made simple	Small to medium public pool
	Professional advice recomended	V		V	V	V	V
	Maximum pool size (m³) *	190	145	110	80	80	305
	Min Air T°C	-8°C	-12°C	+5°C	-5°C	+5°C	-12°C
e e	Seasonality	Extended season	All year round	Season	Extended season	Season	All year round
lecti	Technology	ON-OFF	FULL INVERTER	ON-OFF	ON-OFF	ON-OFF	ON-OFF
e-se	Cooling mode	√	V				J
Key drivers for a fast pre-selection	App control	iAquaLink+ (with optional iQBridge RS)	√ iAquaLink+				
vers	Air blowing type	Horizontal	Horizontal	Horizontal	Horizontal	Horizontal	Horizontal
/ dri	Free area around the heat pump	+	+	+	+	+	+
Š.	Electric power supply	Single-phase and three phase	Single-phase	Single-phase and three phase	Single-phase	Single-phase	Single-phase and three phase
	Can be installed indoor			√			
Ø	Range of powers (@28°C Air / 28°C Water)	4.7 to 32kW (10 powers)	9 to 25kW (6 powers)	9W to 16.1kW (4 powers)	6.7kW to 14.8kW (4 powers)	6.7kW to 14.8kW (4 powers)	33kW and 45,5kW (2 powers)
ınce	Range of powers	3,2 to 23kW	6.3 to 17.7kW	7.6W to 13.7kW	4.8kW to 10.1kW	4.8kW to 10.1kW	28,7kW and 37kW
Performances	(@15°C Air / 26°C Water)	(10 powers)	(6 powers)	(4 powers)	(4 powers)	(4 powers)	(2 powers)
Perfc	Compressor type	ON/OFF	Inverter	Inverter	ON/OFF	ON/OFF	ON/OFF
	Fan type	ON/OFF (2 speeds)	Inverter	Inverter	ON/OFF	ON/OFF	Inverter
	Gas type	R32/R410A	R32	R410A	R32	R32	R410A
uog	Power in kW @28°C	14,7 kW	13,5 kW	13 kW	14,8 kW	14,8 kW	33 kW
pari; rs ater)	COP @28°C	6,2	5,8-16 **	5,5	4,6	4,6	5,4
owe	Power in kW @15°C	10,5 kW	9,4 kW	10,4 kW	10,1 kW	10,1 kW	28,7 kW
ces (se p	COP @15°C	4,8	4,5-8 **	4,7	4	4	5,1
Performances comparison at close powers (@15°c air / 26°c water)	Acoustic power (dB)	Standard: 69 Silent: 64 Standard: 38	71-54**	68	72	72	70
Pe	Acoustic pressure (dB) @10m	Silent: 33		3/	41	41	
es	Silence mode	√	V				V
Modes	Smart mode		√				
	Boost/Standard mode	√	√	√	√	√	√
<u></u>	Defrosting type	Cycle inversion	Cycle inversion	Forced ventilation	Cycle inversion	Forced ventilation	Cycle inversion
Technical features	Casing	Galvanized steel	Galvanized steel	Polypropylene	Polypropylene	Polypropylene	Galvanized steel, epoxy painted body
	OTA (over-the-air firmware update)						
υ Ψ	Heating priority (filtration control)	√	V	√	√	√	V
Ease of use	Remote HMI	√	√	√	√	✓	V
	HMI type	LCD LED	LCD LED	LCD	LCD	LCD	LCD
£	Heat Pump			3 years			2 years
Warranty	Compressor			5 years			2 years
Š	Condenser (Corrosion)			10 years			5 years
səi		Winter cover Condensate	Winter cover Condensate	• Winter cover	• Winter cover	• Winter cover	
Included Accessories		drain kit PVC and gaskets, 1/2 unions, Ø 50 Anti-vibration pads Remote control kit (including 10m extension cable).	drain kit PVC and gaskets, 1/2 unions, Ø 50 Anti-vibration pads Remote control kit (including 10m extension cable).	Condensate drain kit PVC and gaskets, 1/2 unions, Ø 40 Ø 50 Anti-vibration	Condensate drain kit PVC and gaskets, 1/2 unions, Ø 40 & Ø 50 Anti-vibration	Condensate drain kit PVC and gaskets, 1/2 unions, Ø 40 Ø 50 Anti-vibration pads	Condensate drain kit PVC and gaskets, 1/2 unions, Ø 50 Anti-vibration pads
Optional accessories		iQBridge RS	iQBridge RS	Remote control kit (new display + 20m wire) Wall mounting kit Technical room kit Condensate tray	Remote control kit (new display + 20m wire) Wall mounting kit	Remote control kit (new display + 20m wire) Wall mounting kit	Remote control kit (new display + 50m wire) Condensate tray

Z300

COMPARATIVE



> DID YOU KNOW?

BRING CONNECTIVITY WITH IQBRIDGE RS

PM40, PX50 and HP0 can be remotely controled with iAquaLink+ free app using the optional iQBridge RS for anytime & anywhere management .

iQBridge RS is a plug & play WiFi gateway to easily connect PM40, PX50 and HP0 to the homeowner WiFi network and benefit from iAguaLink+ app control experience.

See "Internet of Pools" section for more details about iQBridge RS and iAquaLink+ app benefits.

^{*}For a pool with cover, depth 1,5m, zone 7, 14h filtration time, from May to September.

^{** @}maximum-minimum compressor speed





Z550iQ



- + Full inverter technology: silent and economical
- + Fits easily into small spaces
- + Embedded connectivity

- Vertical blowing
- Polypropylene body
- · LCD (LED) display
- Embedded wi-fi with dedicated app
- Heating priority mode (filtration pump control)
- Full inverter Technology (variable speed compressor and fan) 3 operating modes:
- Boost: max power for fast heat-up
- Smart: automatic power adjustment from Ecosilence to Boost
- Ecosilence: reduced power to further energy savings and the lowest noise level

Anti-vibration feet

Free mobile app

- · Automatic cooling mode
- Automatic defrosting (cycle inversion)
- Titanium water exchanger, compatible with salt water treatment
- · Inverter, scroll compressor
- DC fan, variable speed (inverter)





WARRANTY











ACCESSORIES INCLUDED

- Winter cover
- Condensate drain kit
- PVC and gaskets, 1/2 unions, Ø 50

OPTIONAL ACCESSORIES

Cleaning kit HP - WMA03491 Technical Room Kit - WH000202 Condensate tray, Z550iQ - R07240

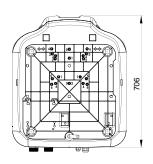
TECHNICAL FEATURES Model **Z550iQ MD4 Z550iQ MD5 Z550iQ TD5 Z550iQ MD8 Z550iQ TD8** Standard Model WH000365 WH000366 WH000367 WH000368 WH000369 Recommended water flow (m³/h) 6 4 **Hydraulic connection** PVC 1/2 unions, ø50 , glued 220-240V / 1 N~ / 380-400V / 3N~/ 380-400V / 3N~/ 220-240V / 1 N~ / 50-60Hz Electric power supply 50-60Hz 50-60Hz 50-60Hz Nominal operating power (A) 9,6 - 5 12 - 4,9 5,9 - 1,6 17,6 - 7,5 6 - 3,5 Maximum operating power (A) 12,5 13,8 6 8 20 Recommended Power cable size* 3 x 2.5 5 x 2.5 3 x 6 5 x 2.5 Refrigerant fluid R410A Refrigerant fluid quantity (kg) 1,50 2,40 2,60 1,30 Acoustic Power 62 - 54 66 - 57 66 - 56 67 - 53 67 - 57 (dB(A)) @ max-min speed Acoustic pressure at 10m 35 - 25 36 - 22 31 - 23 35 - 26 36 - 26 (dB(A)) @ max-min speed**

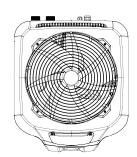
HEATING PERFORMANCE												
Model	Z550iQ MD4	Z550iQ MD5	Z550iQ TD5	Z550iQ MD8	Z550iQ TD8							
AIR 28°C / WATER 28°C / HUM	AIR 28°C / WATER 28°C / HUMID. 80%											
Operating power (kW @ max-min speed)	12,5 - 7,9	15 -7,6	15,5 - 7,1	20 - 10,8	20 - 11,2							
Consumed power (kW @ max-min speed)	2 - 1,05	2,5 - 1,05	2,4 - 0,65	3,6 - 1,55	3,5 - 1,55							
COP @ max-min speed	6,1 - 7,6	5,9 -7,4	6,6 - 10,9	5,5 - 7	5,8 - 7,7							
AIR 15°C / WATER 26°C / HUMI	D. 70%											
Operating power (kW @ max-min speed)	9,5 - 5,5	11,5	- 5,8	15 - 7,8	15 - 8,2							
Consummed power (kW @ max-min speed)	1,9 - 0,95	2,5 - 1,1	2,4 - 0,8	3,7 - 1,65	3,1 - 1,4							
COP @ max-min speed	4,9 - 5,7	4,6 - 5,4	4,9 - 7,2	4,1 - 4,8	4,9 - 6							

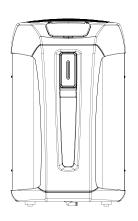
^{*}Cable not provided. Recommended section for a maximum length of 20 meters. **According to EN60704-1:2010+A11:2012 standard

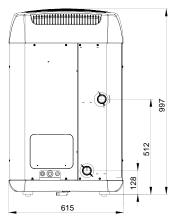


WEIGHT AND DIMENSIONS										
Model	Z550iQ MD4	Z550iQ MD5	Z550iQ TD5	Z550iQ MD8	Z550iQ TD8					
Weight (kg)	54	60	60	70	70					









For complete technical & dimensional details, refer to the datasheet/user manual.

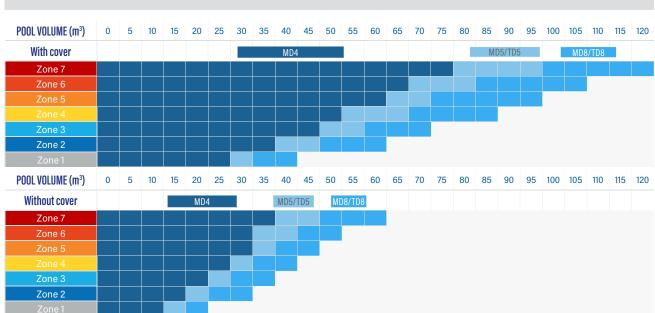
HEAT PUMPS SELECTION GUIDE

PARAMETERS OF THE QUICK SELECTION GUIDE

This quick selection guide has been configured with the following parameters: private pool, for a use from beginning of may to end of september, average depth 1.5m, 14h filtration time, target pool water temperature 28°C.

SELECT THE POWER IN LESS THAN 1 MINUTE

How to read: For a 35m³ pool, with cover, located in zone 4, a Z550iQ MD4 is needed*.



^{*}To find the corresponding pool location zone, consult our climate map p. 709

Zodiac recommends to use the web configurators to get a more accurate sizing

For professional use, visit our configurator on Profluidra website. For public use, visit our simplified configurator on Zodiac website.





Z400iQ



- + Unique design
- + Quiet & discrete
- + Embedded connectivity

DESCRIPTION

- Vertical blowing
- Polypropylene and galvanized steel, epoxy painted (body) or pre-painted (front panel)
- · LCD (LED) display
- Embedded wi-fi with dedicated app
- Heating priority mode (filtration pump control)
- 2-speed fan with automatic noise reduction
- Standard / Silence mode selection
- Automatic cooling mode
- Automatic defrosting (forced ventilation and cycle inversion)
- Titanium water exchanger, compatible with salt water treatment
- On-off compressor, Rotary vane

5 YEAR

COMPRESSOR WARRANTY

<145_{M³}

10 YEAR CONDENSER WARRANTY ANTI-CORROSION







AquaLink



ACCESSORIES INCLUDED

OPTIONAL ACCESSORIES

Cleaning kit HP - WMA03491

Winter cover

- Condensate drain kit

- PVC and gaskets, 1/2 unions, Ø 50
- Anti-vibration feet
- Free mobile app

TECHNICAL FEATURES									
Model	MD4	MD5	MD7	TD7	MD8	TD8	MD9	TD9	
Aluminium Grey (RAL 7006)	WH000382	WH000383	WH000291	WH000385	WH000295	WH000387	WH000299	WH000389	
Recommended water flow (m³/h)	4	5		6		7	8		
Hydraulic connection				PVC ½ union	s, ø 50 , glued				
Electric power supply	220-	240V / 1 N~ / !	50Hz	380-400V / 3N~ / 50Hz	220-240V / 1 N~ / 50Hz	380-400V / 3N~ / 50Hz	220-240V / 1 N~ / 50Hz	380-400V / 3N~ / 50Hz	
Nominal operating power (A)	6,9	10,1	13,4	6,1	17	7,7	19,4	8,5	
Maximum operating power (A)	10	15	19	7,4	28	9,2	32	11,4	
Recommended Power cable size*		3 x 2.5		5 x 2.5	3 x 6	5 x 2.5	3 x 6	5 x 2.5	
Refrigerant fluid	R	32	R410A	R32	R410A	R32	R410A	R32	
Refrigerant fluid quantity (kg)	0,87	0,99	1,45	1,18	1,80	1,59	1,80	1,59	
Acoustic Power (dB(A) in Standard / Silence mode)	64 / 61	65 / 63	66 / 63	68 / 66	64 / 61	65 / 62	64 / 62	66 / 63	
Acoustic pressure at 10m (dB(A) in Standard / Silence mode)**	33 / 30	34 / 32	35 / 32	37 / 35	33 / 30	34 / 31	33 / 31	35 / 32	

HEATING PERFORMANCE								
Model	MD4	MD5	MD7	TD7	MD8	TD8	MD9	TD9
AIR 28°C / WATER 28°C / HUM	IID. 80%							
Operating power (kW)	9,83	12,56	15	,62	18	,65	22	,05
Consumed power (kW)	1,67	2,34	3,20	2,97	3,82	3,51	4,51	4,25
COP	5,89	5,23	4,89	5,25	4,89	5,32	4,90	5,19
AIR 15°C / WATER 26°C / HUMI	D. 70%							
Operating power (kW)	7,94	9,96	12	,40	14	,80	17,	50
Consumed power (kW)	1,61	2,26	2,95	2,87	3,52	3,54	4,16	4,07
COP	4,93	4,40	4,20	4,32	4,20	4,18	4,21	4,29

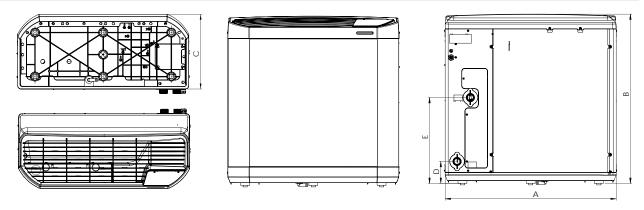
^{*}Cable not provided. Recommended section for a maximum length of 20 meters.



^{**}According to EN60704-1:2010+A11:2012 standard



WEIGHT AND DIMENSIONS										
Model	MD4	MD5	MD7	TD7	MD8	TD8	MD9	TD9		
Weight (kg)	70	71	90	94	105 110			0		
Dimensions (mm)										
A		10	030			11-	45			
В	87	72			1018					
C		449				480				
D		132				125				
Е		516				5	10			



For complete technical & dimensional details, refer to the datasheet/user manual.

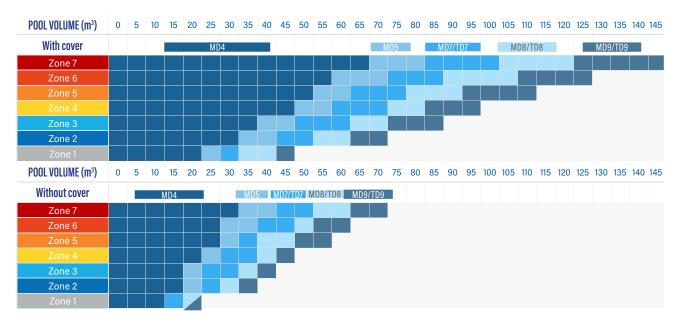
HEAT PUMPS SELECTION GUIDE

PARAMETERS OF THE QUICK SELECTION GUIDE

This quick selection guide has been configured with the following parameters: private pool, for a use from beginning of may to end of september, average depth 1.5m, 14h filtration time, target pool water temperature 28°C.

SELECT THE POWER IN LESS THAN 1 MINUTE

How to read: For a 35m³ pool, with cover, located in zone 4, a Z400iQ MD4 is needed*.



^{*}To find the corresponding pool location zone, consult our climate map p. 709

Zodiac recommends to use the web configurators to get a more accurate sizing

For professional use, visit our configurator on Profluidra website. For public use, visit our simplified configurator on Zodiac website.





Z400iQ Stainless



- + Unique design
- + Quiet & discrete
- + Embedded connectivity

DESCRIPTION

- Vertical blowing
- Polypropylene and galvanized steel, epoxy painted (body). 316L Stainless Steel front panel
- LCD (LED) display
- Embedded wi-fi with dedicated app
- Heating priority mode (filtration pump control)
- 2-speed fan with automatic noise reduction
- Standard / Silence mode selection
- Automatic cooling mode
- Automatic defrosting (cycle inversion and forced ventilation)
- Titanium water exchanger, compatible with salt water treatment
- On-off compressor, Rotary vane

5YEAR COMPRESSOR WARRANTY

<145M3















OPTIONAL ACCESSORIES

Winter cover

Condensate drain kit

PVC and gaskets, 1/2 unions, Ø 50

Anti-vibration feet

Free mobile app

Cleaning kit HP - WMA03491

AquaLink

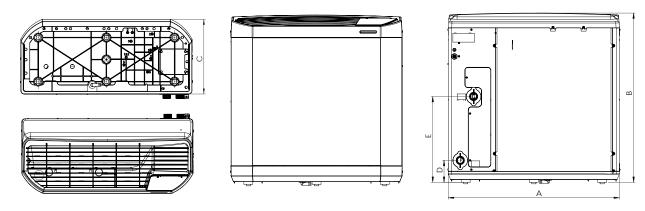
Model	MD4S	MD5 S	MD7 S	TD7 S	MD8 S	TD8 S	MD9 S	TD9 S
Standard Model	WH000398	WH000399	WH000357	WH000401	WH000359	WH000403	WH000361	WH000405
Recommended water flow (m³/h)	4	5		6		7		8
Hydraulic connection				PVC ½ union	s, ø 50 , glued			
Electric power supply	220-	240V / 1 N~ /	50Hz	380-400V / 3N~ / 50Hz	220-240V / 1 N~ / 50Hz	380-400V / 3N~ / 50Hz	220-240V / 1 N~ / 50Hz	380-400V / 3N~ / 50Hz
Nominal operating power (A)	6,9	10,1	13,4	6,1	17	7,7	19,4	8,5
Maximum operating power (A)	10,1	15	19	7,4	28	9,2	32	11,4
Recommended Power cable size*		3 x 2.5		5 x 2.5	3 x 6	5 x 2.5	3 x 6	5 x 2.5
Refrigerant fluid	R	32	R410A	R32	R410A	R32	R410A	R32
Refrigerant fluid quantity (kg)	0,87	0,99	1,45	1,18	1,80	1,59	1,80	1,59
Acoustic Power (dB(A) in Standard / Silence mode)	64 / 61	65 / 63	66 / 63	68 / 66	64 / 61	65 / 62	64 / 62	66 / 63
coustic pressure at 10m dB(A) in Standard / Silence mode)**	33 / 30	34 / 32	35 / 32	37 / 35	33 / 30	34 / 31	33 / 31	35 / 32

HEATING PERFORMANCE								
Model	MD4 S	MD5 S	MD7 S	TD7 S	MD8 S	TD8 S	MD9 S	TD9 S
AIR 28°C / WATER 28°C / HUM	ID. 80%	•		•	•	•	•	•
Operating power (kW)	9,83	12,56	15	,62	18	,65	22	,05
Consumed power (kW)	1,67	2,34	3,20	2,97	3,82	3,51	4,51	4,25
COP	5,89	5,23	4,89	5,25	4,89	5,32	4,90	5,19
AIR 15°C / WATER 26°C / HUMI	D. 70%							
Operating power (kW)	7,94	9,96	12	,40	14	,80	17,	50
Consumed power (kW)	1,61	2,26	2,95	2,87	3,52	3,54	4,16	4,07
COP	4,93	4,40	4,20	4,32	4,20	4,18	4,21	4,29

^{*}Cable not provided. Recommended section for a maximum length of 20 meters. **According to EN60704-1:2010+A11:2012 standard



WEIGHT AND DIMENSIONS										
Model	MD4 S	MD5 S	MD7 S	TD7 S	MD8 S	TD8 S	MD9 S	TD9 S		
Weight (kg)	70	70 71 90 94			105 110			0		
Dimensions (mm)										
А		10)30		1145					
В	8.	72			1018					
C		449				480				
D		132				125				
E		516				5	10			



For complete technical & dimensional details, refer to the datasheet/user manual.

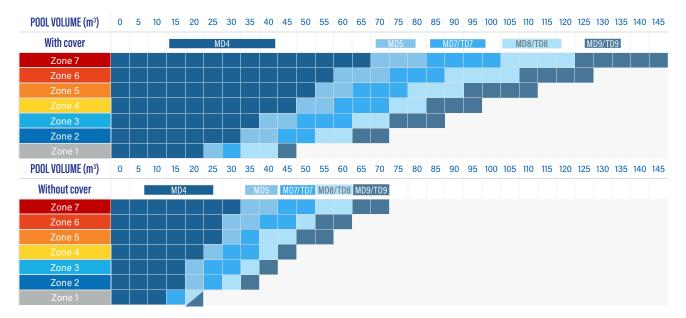
HEAT PUMPS SELECTION GUIDE

PARAMETERS OF THE QUICK SELECTION GUIDE

This quick selection guide has been configured with the following parameters: private pool, for a use from beginning of may to end of september, average depth 1.5m, 14h filtration time, target pool water temperature 28°C.

SELECT THE POWER IN LESS THAN 1 MINUTE

How to read: For a 35m³ pool, with cover, located in zone 4, a Z400iQ MD4 is needed*.



^{*}To find the corresponding pool location zone, consult our climate map p. 709

Zodiac recommends to use the web configurators to get a more accurate sizing

For professional use, visit our configurator on Profluidra website. For public use, visit our simplified configurator on Zodiac website.













Swivel top part

NEW IN 2023



5YEAR COMPRESSOR WARRANTY













- + Guaranteed efficiency
- + Embedded connectivity

DESCRIPTION

Perfect integration and easy installation thanks to its innovative swivel top part and 45° hydraulic outlets (patent pending)

- Vertical blowing
- Polypropylene and galvanized steel body
- LCD (LED) display
- Embedded wi-fi with dedicated app
- Heating priority mode (filtration pump control)
- Full inverter Technology (variable speed compressor and fan) 3 operating modes:
 - Boost: max power for fast heat-up
 - Smart: automatic power adjustment from Ecosilence to Boost
 - Ecosilence: reduced power to further energy savings and the lowest noise level
- · Automatic cooling mode
- Automatic defrosting (cycle inversion)
- Titanium water exchanger, compatible with salt water treatment
- Inverter rotary vane compressor
- DC fan, variable speed (inverter)

ACCESSORIES INCLUDED IN THE PACK

OPTIONAL ACCESSORIES

Cleaning kit HP - WMA03491

- Winter cover
- Condensate drain kit
- 2 PVC union Ø40
- 2 PVC reduction Ø40/50
- 2 PVC union 45° Ø50
- Anti-vibration feet
- · Free mobile app

TECHNICAL FEATURES									
Model	Z350iQ MD4	Z350iQ MD5	Z350iQ MD6						
Standard Model	WH000507	WH000508	WH000509						
Electric power supply		220-240 V / 1 / 50-60 Hz							
Nominal operating power (A)	8	10,1	12						
Maximum operating power (A)	9,1	10,8	13,5						
Recommended Power cable size*		3 x 2,5							
Refrigerant fluid		R32							
Refrigerant fluid quantity (kg)	0,7	0,85	0,95						
Acoustic Power (dB(A)) @ max-min speed	70 - 64	71 - 63	73 - 65						
Acoustic pressure at 10m (dB(A)) @ max-min speed**	39 - 33	40 - 32	42 - 34						

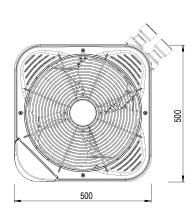
HEATING PERFORMANCE											
Model	Z350iQ MD4	Z350iQ MD5	Z350iQ MD6								
AIR 28°C / WATER 28°C / HUMID. 80% NON											
Operating power (kW @ max-min speed)	11 - 3,1	14 - 4,4	16 - 4,7								
Consumed power (kW @ max-min speed)	1,9 - 0,3	2,6 - 0,5	3,2 - 0,5								
COP @ mx-min speed	5,8 - 10,3	5,4 - 8,8	5,0 - 9,4								
AIR 15°C / WATER 26°C / HUMI	D. 70%										
Operating power (kW @ max-min speed)	8 - 2,5	10 - 2,7	12 - 3,0								
Consummed power (kW @ max-min speed)	1,8 - 0,4	2,3 - 0,5	2,8 - 0,6								
COP @ max-min speed	6,3 - 4,4	5,4 - 4,3	5,0 - 4,3								

^{*}Cable not provided. Recommended section for a maximum length of 20 meters.
** According to EN60704-1:2010+A11:2012 standard

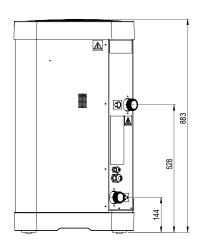




WEIGHT AND DIMENS	IONS		
Model	Z350iQ MD4	Z350iQ MD5	Z350iQ MD6
Poids (kg)	41	46	47







For complete technical & dimensional details, refer to the datasheet/user manual.

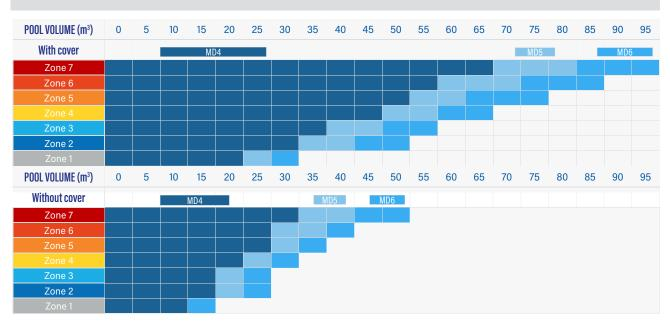
HEAT PLIMPS SELECTION GLUDE

PARAMETERS OF THE QUICK SELECTION GUIDE

This quick selection guide has been configured with the following parameters: private pool, for a use from beginning of may to end of september, average depth 1.5m, 14h filtration time, target pool water temperature 28°C.

SELECT THE POWER IN LESS THAN 1 MINUTE

How to read: For a 35m3 pool, with cover, located in zone 4, a Z350iQ MD4 is needed*.



^{*}To find the corresponding pool location zone, consult our climate map p. 709

Zodiac recommends to use the web configurators to get a more accurate sizing







Z250







2023



5 YEAR COMPRESSOR WARRANTY









+ Simple & efficient

- + Extended pool season
- + Suits most pools up to 90m³

DESCRIPTION

- Horizontal blowing
- Galvanized steel painted body
- LCD display
- Heating priority mode (filtration pump control)
- Timed mode
- Full inverter technology (variable speed compressor and fan) 3 operating modes:
 - Boost: max power for fast heat-up
 - Smart: automatic power adjustment from Ecosilence to Boost
 - Ecosilence: reduced power to further energy savings and the lowest noise level
- Automatic defrosting
- Automatic cooling mode (cycle inversion)
- Titanium water exchanger, compatible with salt water treatment
- Inverter, rotary vane compressor
- DC fan, variable speed (inverter)

ACCESSORIES INCLUDED IN THE PACK

OPTIONAL ACCESSORIES

Cleaning kit HP - WMA03491

ACCESCOMES IN CEODED IN THE TACK

- Winter cover
- Condensate drain kit
- PVC and gaskets, 1/2 unions, Ø 50
- Anti-vibration feet

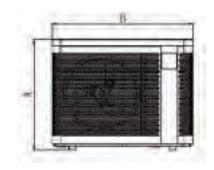
TECHNICAL FEATURES				
Model	Z250 MD3	Z250 MD4	Z250 MD5	Z250 MD6
Standard Model	WH000552	WH000553	WH000554	WH000555
Recommended water flow (m³/h)	3	4	5	6
Hydraulic connection		PVC ½ union	s, ø 50 , glued	
Electric power supply		220-240 V /	1 / 50-60 Hz	
Nominal operating power (A)	4,7	6	8,35	10,65
Maximum operating power (A)	8	9	13	16
Recommended Power cable size*		3 x 2,5		3 x 4
Refrigerant fluid		R	32	
Refrigerant fluid quantity (kg)	0,3	0,45	0,6	0,7
Acoustic Power (dB(A)) @ max-min speed	62-50	65	-52	67-54
Acoustic pressure at 10m (dB(A)) @ max-min speed**	31-19	34	l-21	36-23

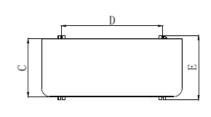
HEATING PERFORMANCE				
Model	Z250 MD3	Z250 MD4	Z250 MD5	Z250 MD6
AIR 28°C / WATER 28°C / HUN	IID. 80% NON			
Operating power (kW @ max-min speed)	7 - 2	9,5 - 2,3	13 - 2,4	15 - 2,5
Consumed power (kW @ max-min speed)	1,1 - 0,15	1,4 - 0,2	2 - 0,1	2,5 - 0,15
COP @ mx-min speed	6,5 - 13,4	6,7 - 13,5	6,5 - 16,4	6- 16,3
AIR 15°C / WATER 26°C / HUM	ID. 70%			
Operating power (kW @ max-min speed)	5,5 - 1,4	7- 1,5	9 - 1,7	11 - 1,9
Consummed power (kW @ max-min speed)	1,1 - 0,2	1,3 - 0,2	1,9 - 0,2	2,3 - 0,25
COP @ max-min speed	5.2- 6.4	5.3 - 6.6	4.8 - 7.8	4.8 - 7.7

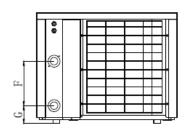




WEIGHT AND DIMENSIONS											
Model	Z250 MD3	Z250 MD3 Z250 MD4 Z250 MD5									
Poids (kg)	42,5	44,5	49,5	56							
Dimensions (mm)											
А		6	46								
В		823		906							
С		33	39,5								
D		590		593							
Е		375									
F	3	300 260									
G	g	93									







For complete technical & dimensional details, refer to the datasheet/user manual.

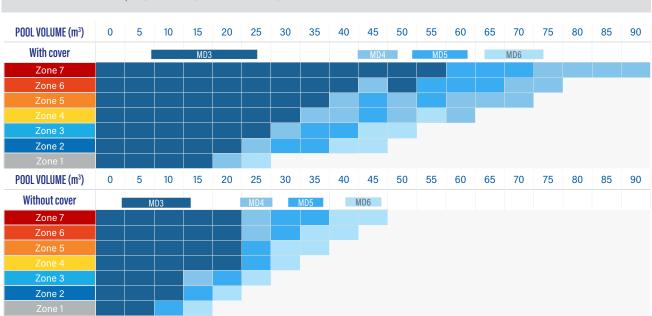
HEAT PUMPS SELECTION GUIDE

PARAMETERS OF THE QUICK SELECTION GUIDE

This quick selection guide has been configured with the following parameters: private pool, for a use from beginning of may to end of september, average depth 1.5m, 14h filtration time, target pool water temperature 28°C.

SELECT THE POWER IN LESS THAN 1 MINUTE

How to read: For a 35m3 pool, with cover, located in zone 4, a Z250 MD4 is needed*.



^{*}To find the corresponding pool location zone, consult our climate map p. 709

Zodiac recommends to use the web configurators to get a more accurate sizing





NEW IN **2023**

5 YEAR

COMPRESSOR WARRANTY



PX50





- + Intelligent heating regulation with power mode selection
- + Wide range of powers

DESCRIPTION

- Horizontal blowing
- Galvanized, epoxy painted body and ABS covering
- LCD (LED) display, detachable
- Heating priority mode (filtration pump control)
- Timed mode

<195_{M³}

CONDENSER WARRANTY

- Full inverter technology (variable speed compressor and fan) 3 operating modes:
 - Boost: max power for fast heat-up
 - Smart: automatic power adjustment from Ecosilence to Boost
 - Ecosilence: reduced power to further energy savings and the lowest noise level
- Automatic defrosting
- Automatic cooling mode (cycle inversion)
- Titanium water exchanger, compatible with salt water treatment
- Inverter, rotary vane compressor
- DC fan, variable speed (inverter)

New: Now controllable via the iAqualink+ app with the addition of the iQBridge RS (available separately as an option - for more details see Internet of Pools chapter)

ACCESSORIES INCLUDED

- - Anti-vibration feet

OPTIONAL ACCESSORIES iQBridge RS - WA000068



Winter cover Condensate drain kit - Remote control kit PVC and gaskets, 1/2 • Free mobile app Cleaning kit HP - WMA03491 AquaLink = (with 10m cable) unions, Ø 50

TECHNICAL FEATURES										
Model	MD3	MD4	MD5	MD6	MD7	MD9	MD11	MD12	TD11	TD12
Standard Model	WH000428	WH000429	WH000430	WH000431	WH000432	WH000433	WH000434	WH000436	WH000435	WH000437
Connected Model with iQBridge RS	WH000428 + WA000068	WH000429 + WA000068	WH000430 + WA000068	WH000431 + WA000068	WH000432 + WA000068	WH000433 + WA000068	WH000434 + WA000068	WH000436 + WA000068	WH000435 + WA000068	WH000437 + WA000068
Recommended water flow (m³/h)	4	5	6	7	8	10		1	3	
Hydraulic connection				Р	VC ½ union	ıs, ø50 , glue	ed			
Electric power supply			2	220-240 V /	1 / 50-60 H	Z			380-400 50-6	V / 3N~/ 60Hz
Nominal operating power (A)	4,6	5,9	7,2	9,2	10,5	13,2	17	22,9	7	8,4
Maximum operating power (A)	6,4	8,3	10	13	14,7	18,5	24	32	9,8	11,8
Recommended Power cable size*	3 x	1,5		3 x 2,5		3:	x 4	3 x 6	5 x 2,5	5 x 4
Refrigerant fluid				R	32				R4	10A
Refrigerant fluid quantity (kg)	0,72	0,55	0,80	0,81	1,50	1,70	2,	40	3,00	4,00
Acoustic Power (dB(A)) @ max-min speed	65 - 53 67 - 54 71 - 54 71 - 55 73 - 56 75 - 58									
Acoustic pressure at 10m (dB(A)) @ max-min speed**	34 - 22	36 - 23	39 - 23	40 - 23	41 - 24	42 - 25	43 - 26	44 - 27	44 - 26	44 - 27

HEATING PERFORMANCE										
Model	MD3	MD4	MD5	MD6	MD7	MD9	MD11	MD12	TD11	TD12
AIR 28°C / WATER 28°C / HUMID. 80%										
Operating power (kW @ max-min speed)	9 - 1,9	10,5 - 2,1	13,5 - 2,5	16,5 - 3	19,5 - 3,5	25 - 4,5	31 - 5,6	35 - 7,6	31 - 5,6	35 - 7,6
Consumed power (kW @ max-min speed)	1,6 - 0,2	1,8 - 0,2	2,2 - 0,2	2,8 - 0,2	3,3 - 0, 3	4,2 - 0,3	5,3 - 0,4	5,9 - 0,5	5,3 - 0,4	5,9 - 0,5
COP @ max-min speed					5,8	- 16				
AIR 15°C / WATER 26°C / HU	MID. 70%									
Operating power (kW @ max-min speed)	6,3 - 1,9	7,6 - 2	9,4 - 2	11,2 - 2,5	13,7 - 3	17,7 - 4	22,1 - 5,4	24 - 5,6	22,1 - 5,4	24 - 5,6
Consummed power (kW @ max-min speed)	1,4 - 0,3	1,8 - 0,3	2,1 - 0,3	2,5 - 0,3	3,1 - 0,4	4 - 0,5	5 - 0,7	5,4 - 0,7	5 - 0,7	5,4 - 0,7
COP @ max-min speed					4,5	i- 8				

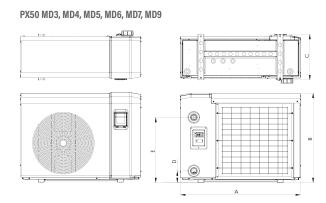
^{*}Cable not provided. Recommended section for a maximum length of 20 meters.

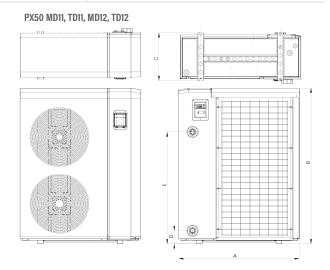
^{*} According to EN60704-1:2010+A11:2012 standard





DIMENSIONS (MM) AND WEIGHT											
Model	MD3	MD4	MD5	MD6	MD7	MD9	MD11	MD12	TD11	TD12	
Weight (kg)	52	58	61	62	89	92	120	126	123	128	
A	859		985		10	74	1039				
В	641		736		94	11	1339				
С	357	375			395		410				
D	97	97			107			1	12		
E	446,5		537		70)7		90	62		





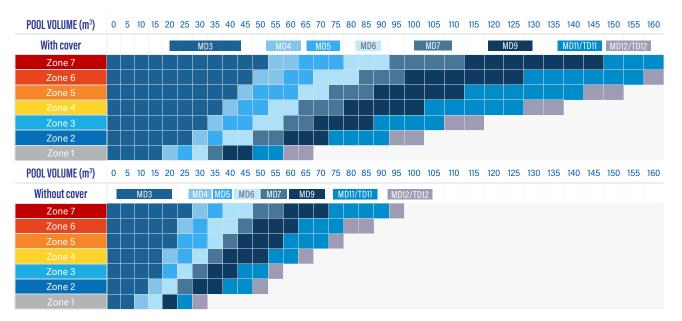
HEAT PLIMPS SELECTION GLUDE

PARAMETERS OF THE QUICK SELECTION GUIDE

This quick selection guide has been configured with the following parameters: private pool, for a use from beginning of may to end of september, average depth 1.5m, 14h filtration time, target pool water temperature 28°C.

SELECT THE POWER IN LESS THAN 1 MINUTE

How to read: For a 35m³ pool, with cover, located in zone 4, a PX50 MD3 is needed*.



^{*}To find the corresponding pool location zone, consult our climate map p. 709

Zodiac recommends to use the web configurators to get a more accurate sizing









5YEAR COMPRESSOR WARRANTY











HEAT PUMPS

PM40





- + Reversible operation down to -8°C outdoor air temperature
- + 2-speed ventilation with automatic silent mode
- + Wide range of powers

DESCRIPTION

- Horizontal blowing
- Galvanized, epoxy painted body
- · LCD (LED) display, detachable
- Heating priority mode (filtration pump control)
- Automatic cooling mode
- Timed mode
- 2-speed fan with automatic noise reduction
- Automatic defrosting (cycle inversion)
- Titanium water exchanger, compatible with salt water treatment
- On-off compressor, Rotary vane or Scroll

New: Now controllable via the iAqualink+ app with the addition of the iQBridge RS (available separately as an option - for more details see Internet of Pools chapter)

OPTIONAL ACCESSORIES

Winter cover

- Condensate drain kit
- PVC and gaskets, unions, Ø 50
- Anti-vibration feets
- Remote control kit
- Free mobile app (with 10m cable)

iQBridge RS - WA000068

Cleaning kit HP - WMA03491



TECHNICAL FEATURES											
Model	MD1	MD2	MD3	MD4	MD5	MD7	MD8	TD7	TD8	TD12	
Standard Model	WH000418	WH000419	WH000420	WH000421	WH000422	WH000488	WH000426	WH000423	WH000425	WH000489	
Connected Model with iQBridge RS	WH000418 + WA000068	WH000419 + WA000068	WH000420 + WA000068	WH000421 + WA000068	WH000422 + WA000068	WH000488 + WA000068	WH000426 + WA000068	WH000423 + WA000068	WH000425 + WA000068	WH000489 + WA000068	
Recommended water flow (m³/h)	2,5	3	5	6	7	9	12	9	12	16	
Hydraulic connection				PV	C unions, ø3	88 (1"1/2) , gl	ued				
Electric power supply			220-2	40V / 1 N~ /	′ 50Hz			380-40	380-400V / 3N~/ 50-60Hz		
Nominal operating power (A)	4,1	6,2	8,9	9,7	11	13,5	16,8	5,1	5,62	10,1	
Maximum operating power (A)	5,2	8,8	10,7	12,3	13,1	20,3	23	7,9	9,8	13,6	
Recommended Power cable size*	3 x 1.5		3 x	2.5		3 >	k 4	5 x	2.5	5 x 4	
Refrigerant fluid			R	32			R410A		R32		
Refrigerant fluid quantity (kg)	0,40	0,75	0,90	1,10	1,15	1,10	2,30	1,10	1,45	2,20	
Acoustic Power (dB(A) in Standard / Silence mode)	63 / 62	66 / 64	67 /	64	69 / 64	74 / 72	77 / 76	75 / 74	76 / 73	76 / 75	
Acoustic pressure at 10m (dB(A) in Standard / Silence mode)**	32 / 31	35 / 33	36	/ 33	38 / 33	43 / 41	45 / 44	44 / 43	44 / 41	45 / 44	

HEATING PERFORMANCE										
Model	MD1	MD2	MD3	MD4	MD5	MD7	MD8	TD7	TD8	TD12
AIR 28°C / WATER 28°C / HUMID. 80%										
Operating power (kW)	4,7	7,5	10,5	11,7	14,7	17,5	22,5	18,5	22,1	31
Consumed power (kW)	0,9	1,3	1,9	2,1	2,4	3	3,6	3	3,2	4,9
COP	5,4	5,7	5,5	5,6	6,2	5,8	6	,3	6,8	6,4
AIR 15°C / WATER 26°C / HUMII	D. 70%									
Operating power (kW)	3,2	5,5	7,5	8,5	10,5	12,9	16	13,5	16	23
Consumed power (kW)	0,8	1,2	1,7	1,9	2,2	2,8	3,5	3,1	3,7	4,8
COP	4	4,8	4,4	4,6	4,8	4	,6	4	,4	4,8

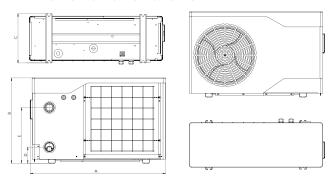
^{*}Cable not provided. Recommended section for a maximum length of 20 meters.
**According to EN60704-1:2010+A11:2012 standard





WEIGHT AND DIMENS	IONS									
Model	MD1	MD2	MD3	MD4	MD5	MD7	MD8	TD7	TD8	TD12
Poids (kg)	38	54	64	70	81	102	119	95	111	147





For complete technical & dimensional details, refer to the datasheet/user manual.

PM40 TD12

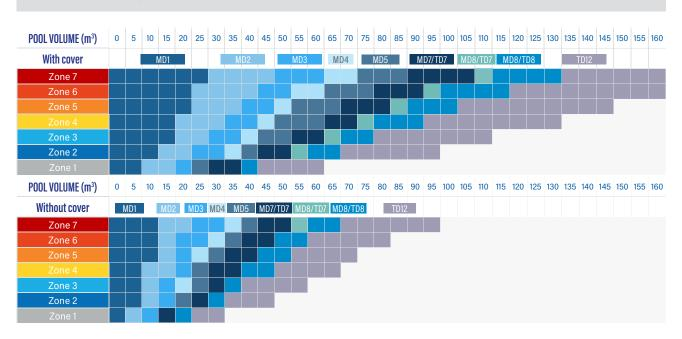
HEAT PUMPS SELECTION GUIDE

PARAMETERS OF THE QUICK SELECTION GUIDE

This quick selection guide has been configured with the following parameters: private pool, for a use from beginning of may to end of september, average depth 1.5m, 14h filtration time, target pool water temperature 28°C.

SELECT THE POWER IN LESS THAN 1 MINUTE

How to read: For a 35m³ pool, with cover, located in zone 4, a PM40 MD3 is needed*.



^{*}To find the corresponding pool location zone, consult our climate map p. 709 $\,$

Zodiac recommends to use the web configurators to get a more accurate sizing







Zodiac HPO







+ Full Inverter Technology: silent and economical

- + Intelligent heating regulation with power mode selection
- + Wide range of powers

DESCRIPTION

- Horizontal blowing
- Galvanized, epoxy painted body
- · LCD (LED) display, detachable
- Heating priority mode (filtration pump control)
- Timed mode
- Full inverter technology featuring 3 operating modes:
- Boost: max power for fast heat-up
- Smart: automatic power adjustment depending on temperature
- Ecosilence: reduced power to further energy savings and the lowest noise level
- Automatic defrosting
- Automatic cooling mode (cycle inversion)
- Titanium water exchanger, compatible with salt water treatment
- Inverter, rotary vane compressor
- DC fan, variable speed (inverter)

New: Now controllable via the iAqualink+ app with the addition of the iQBridge RS (available separately as an option - for more details see Internet of Pools chapter)

Anti-vibration feet

- Remote control kit

Free mobile app



<145_{M³}

10year

WARRANTY



(dB(A)) @ max-min speed Acoustic pressure at 10m

(dB(A)) @ max-min speed**

5 YEAR

COMPRESSOR



36 - 23

- Winter cover
- · Condensate drain kit
- PVC and gaskets, 1/2 unions, Ø 50

OPTIONAL ACCESSORIES

iQ Bridge RS - WA000068

41 - 24

Cleaning kit HP - WMA03491



42 - 25

TECHNICAL FEATURES Model **HPO-6 HPO-8 HPO-9 HPO-11 HPO-14 HPO-18** WH000492 WH000493 WH000494 WH000495 WH000496 WH000497 Standard Model WH000492 WH000493 WH000494 WH000495 WH000496 WH000497 Connected Model with iQBridge RS WA000068 WA000068 WA000068 WA000068 WA000068 WA000068 Recommended water flow (m3/h) PVC 1/2 unions, ø50, glued Hydraulic connection Electric power supply 220-240 V / 1 / 50-60 Hz 10,5 Nominal operating power (A) 4,6 5.9 7,2 9.2 13.2 Maximum operating power (A) 6,3 7,6 9,2 10,8 12,3 16,6 Recommended Power cable size* 3 x 1,5 3 x 2,5 3 x 4 Refrigerant fluid R32 Refrigerant fluid quantity (kg) 0,72 0,55 0,80 0,81 1,50 1,70 Acoustic Power 65 - 53 67 - 54 71 - 54 71 - 55 73 - 56

39 - 23

40 - 23

HEATING PERFORMANCE						
Model	HPO-6	HPO-8	HPO-9	HPO-11	HPO-14	HPO-18
AIR 28°C / WATER 28°C / HUMI	ID. 80%					
Operating power (kW @ max-min speed)	9 - 1,9	10,5 - 2,1	13,5 - 2,5	16,5 - 3	19,5 - 3,5	25 - 4,5
Consumed power (kW @ max-min speed)	1,6 - 0,2	1,8 - 0,2	2,2 - 0,2	2,8 - 0,2	3,3 - 0, 3	4,2 - 0,3
COP @ mx-min speed			5,8	- 16		
AIR 15°C / WATER 26°C / HUMII	D. 70%					
Operating power (kW @ max-min speed)	6,3 - 1,9	7,6 - 2	9,4 - 2	11,2 - 2,5	13,7 - 3	17,7 - 4
Consummed power (kW @ max-min speed)	1,4 - 0,3	1,8 - 0,3	2,1 - 0,3	2,5 - 0,3	3,1 - 0,4	4 - 0,5
COP @ max-min speed			4,5	5-8		

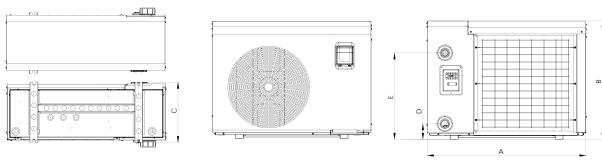
^{*}Cable not provided. Recommended section for a maximum length of 20 meters.
** According to EN60704-1:2010+A11:2012 standard

34 - 22





WEIGHT AND	WEIGHT AND DIMENSIONS											
Model	HPO-6	HPO-8	HPO-9	HPO-11	HPO-14	HPO-18						
Weight (kg)	52	58	61	62	89	92						
A	859		985		107	74						
В	641		736		94	11						
С		3	57		39	5						
D		Ç	97	10	7							
Е	446,5		7									



For complete technical & dimensional details, refer to the datasheet/user manual.

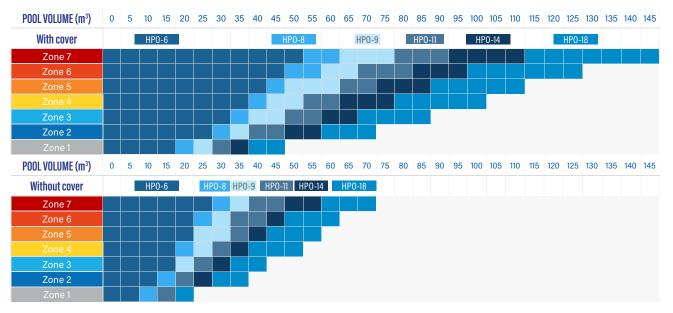
HEAT PUMPS SELECTION GUIDE

PARAMETERS OF THE QUICK SELECTION GUIDE

This quick selection guide has been configured with the following parameters: private pool, for a use from beginning of may to end of september, average depth 1.5m, 14h filtration time, target pool water temperature 28°C.

SELECT THE POWER IN LESS THAN 1 MINUTE

How to read: For a 35m³ pool, with cover, located in zone 4, a HPO-6 is needed*.



^{*}To find the corresponding pool location zone, consult our climate map p. 709

Zodiac recommends to use the web configurators to get a more accurate sizing









- + Certified performances
- + Guaranteed heating thanks to heating priority
- + Can also be installed in a technical room

Horizontal blowing

HEAT PUMPS

- Polypropylene body
- LCD display
- Heating priority mode (filtration pump control)
- Automatic defrosting (forced ventilation)
- Titanium water exchanger, compatible with salt water treatment
- On-off compressor, Rotary vane















- Winter cover
- Condensate drain kit
- PVC and gaskets, 1/2 unions, Ø 50
- Anti-vibration pads

OPTIONAL ACCESSORIES

Cleaning kit HP - WMA03491 Remote control - WTC04004 Technical Room Kit - W20KITPFPREMLT Condensate tray - R07242 Wall mounting kit - R07339

TECHNICAL FEATURES				
Model	Z300 M4	Z300 M5	Z300 T5	Z300 M7
Standard Model*	WH000014	WH000015	WH000016	WH000019
Recommended water flow (m³/h)	4		5	6
Hydraulic connection		PVC ½ unio	ns, ø 50 , glued	
Electric power supply	220-240V /	1 N~ / 50Hz	380-400V / 3N~ / 50Hz	220-240V / 1 N~ / 50Hz
Nominal operating power (A)	7,9	10,3	4,3	13
Maximum operating power (A)	10	14,5	5,3	16,4
Recommended Power cable size**	3 x	2.5	5 x 2.5	3 x 4
Refrigerant fluid		Re	410A	
Refrigerant fluid quantity (kg)	0,92	1,55 1,40		1,40
Acoustic power	67	68	70	67
Acoustic pressure at 10m (dB(A))***	36	37	39	36

HEATING PERFORMANCE				
Model	Z300 M4	Z300 M5	Z300 T5	Z300 M7
AIR 28°C / WATER 28°C / HUMIC	0. 80%			
Operating power (kW)	9	13	13,1	16,1
Consumed power (kW)	1,6	2,4	2,3	2,9
COP	5,6	5,5	5,6	6
AIR 15°C / WATER 26°C / HUMID	.70%			
Operating power (kW)	7,6	10,4	10,5	13,7
Consumed power (kW)	1,7	2,	2	2,9
COP	4,5		4,7	

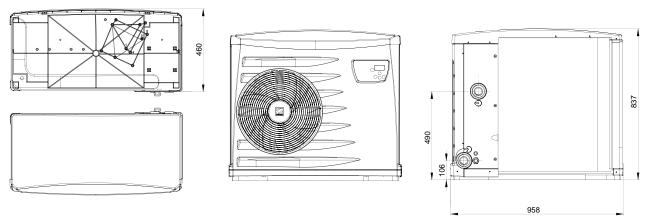
^{*} Until end of stocks

^{***}Cable not provided. Recommended section for a maximum length of 20 meters.

***According to EN60704-1:2010+A11:2012 standard



WEIGHT AND DIMENSIONS					
Model	Z300 M4	Z300 M5	Z300 T5	Z300 M7	
Weight (kg)	52	63	63	68	



For complete technical & dimensional details, refer to the datasheet/user manual.

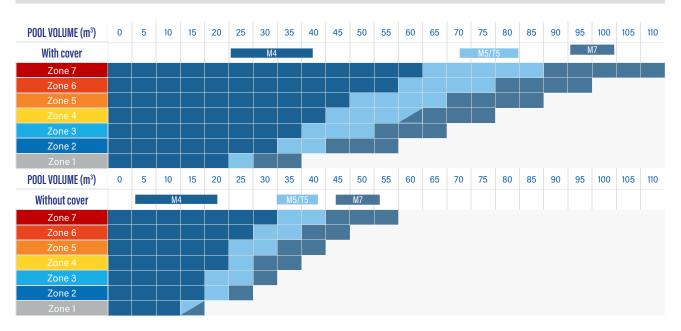
HEAT PUMPS SELECTION GUIDE

PARAMETERS OF THE QUICK SELECTION GUIDE

This quick selection guide has been configured with the following parameters: private pool, for a use from beginning of may to end of september, average depth 1.5m, 14h filtration time, target pool water temperature 28°C.

SELECT THE POWER IN LESS THAN 1 MINUTE

How to read: For a 35m³ pool, with cover, located in zone 4, a Z300 M4 is needed*.



^{*}To find the corresponding pool location zone, consult our climate map p. 709 $\,$

Zodiac recommends to use the web configurators to get a more accurate sizing





HEAT PUMPS

Z200 defrost



- + The most compact
- + Operating down to -5°C outdoor temperature
- + Suits most pools

- Horizontal blowing
- Polypropylene body
- LCD display
- Heating priority mode (filtration pump control)
- Automatic defrosting (cycle inversion)
- Titanium water exchanger, compatible with salt water treatment
- On-off compressor, Rotary vane















- Winter cover
- Condensate drain kit
- 2 PVC fittings with gaskets, 1/2 unions, Ø 40
- Anti-vibration pads

OPTIONAL ACCESSORIES

Cleaning kit HP - WMA03491 Remote control Z200 Defrost - WH000476 Wall mounting kit - R07338


TECHNICAL FEATURES					
Model	Z200 MD2	Z200 MD3	Z200 MD4	Z200 MD5	
Standard Model*	WH000407	WH000408	WH000409	WH000410	
Recommended water flow (m³/h)	4	1	5	5	
Hydraulic connection		PVC ½ unions, ø	40 or ø 50 , glued		
Electric power supply		220-240V / 1 N~ / 50Hz			
Nominal operating power (A)	4,5	6,3	7,9	11,2	
Maximum operating power (A)	5,2	7,6	10,2	13,4	
Recommended Power cable size**		3 x	2.5		
Refrigerant fluid		R	32		
Refrigerant fluid quantity (kg)	0,68	0,8	1	1,10	
Acoustic power	66	67	69	72	
Acoustic pressure at 10m (dB(A))***	35	36	37	41	

HEATING PERFORMANCE				
Model	Z200 MD2	Z200 MD3	Z200 MD4	Z200 MD5
AIR 28°C / WATER 28°C / HUM	ID. 80%			
Operating power (kW)	6,7	9,3	11,5	14,8
Consumed power (kW)	1,2	1,8	2,3	3,2
COP	5,5	5	5,1	4,6
AIR 15°C / WATER 26°C / HUMI	D. 70%			
Operating power (kW)	4,8	7	8,1	10,1
Consumed power (kW)	1	1,6	2	2,5
COP	4,8	4,4	4	

^{*} Until end of stocks
**Cable not provided. Recommended section for a maximum length of 20 meters.
***According to EN60704-1:2010+A11:2012 standard



WEIGHT AND DIMENSIONS					
Model	Z200 MD2	Z200 MD3	Z200 MD4	Z200 MD5	
Weight (kg)	51	35	40	46	



For complete technical & dimensional details, refer to the datasheet/user manual.

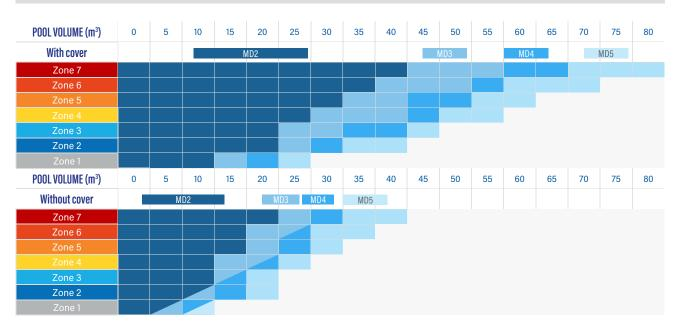
HEAT PLIMPS SELECTION GUIDE

PARAMETERS OF THE QUICK SELECTION GUIDE

This quick selection guide has been configured with the following parameters: private pool, for a use from beginning of may to end of september, average depth 1.5m, 14h filtration time, target pool water temperature 28°C.

SELECT THE POWER IN LESS THAN 1 MINUTE

How to read: For a 35m³ pool, with cover, located in zone 4, a Z200 MD3 is needed*.



^{*}To find the corresponding pool location zone, consult our climate map p. 709 $\,$

Zodiac recommends to use the web configurators to get a more accurate sizing





HEAT PUMPS

Z200



- + The most compact
- + Guaranteed heating thanks to heating priority
- + Suits most pools

- Horizontal blowing
- Polypropylene body
- LCD display
- Heating priority mode (filtration pump control)
- Automatic defrosting (forced ventilation)
- Titanium water exchanger, compatible with salt water treatment
- On-off compressor, Rotary vane















- Winter cover
- Condensate drain kit
- 2 PVC fittings with gaskets, 1/2 unions, Ø 40 & Ø 50
- Anti-vibration pads

OPTIONAL ACCESSORIES

Cleaning kit HP - WMA03491 Remote control Z200 - WH000200 Wall mounting kit - R07338

TECHNICAL FEATURES				
Model	Z200 M2	Z200 M3	Z200 M4	Z200 M5
Standard Model*	WH000307	WH000308	WH000309	WH000310
Recommended water flow (m³/h)	4	4	5	
Hydraulic connection		PVC ½ unions, ø	40 or ø 50 , glued	
Electric power supply	220-240V / 1 N~ / 50Hz			
Nominal operating power (A)	4,5	6,3	7,9	11,2
Maximum operating power (A)	5,2	7,6	10,2	13,4
Recommended Power cable size**		3 x	2.5	
Refrigerant fluid		R	32	
Refrigerant fluid quantity (kg)	0,68	0,8	1	1,10
Acoustic power	66	67	69	72
Acoustic pressure at 10m (dB(A))***	35	36	37	41

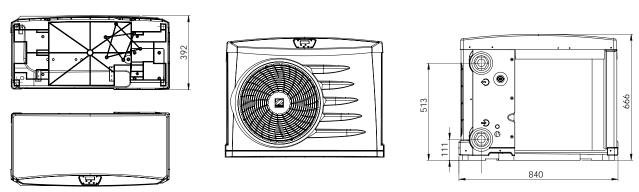
HEATING PERFORMANCE				
Model	Z200 M2	Z200 M3	Z200 M4	Z200 M5
AIR 28°C / WATER 28°C / HUMII	D. 80%			
Operating power (kW)	6,7	9,3	11,5	14,8
Consumed power (kW)	1,2	1,8	2,3	3,2
COP	5,5	5	5,1	4,6
AIR 15°C / WATER 26°C / HUMID	. 70%			
Operating power (kW)	4,8	7	8,1	10,1
Consumed power (kW)	1	1,6	2	2,5
COP	4,8	4,4	4	1

^{*} Until end of stocks

^{***}According to EN60704-1:2010+A11:2012 standard



WEIGHT AND DIMENSIONS					
Model	Z200 M2	Z200 M3	Z200 M4	Z200 M5	
Weight (kg)	40	35	40	46	



For complete technical & dimensional details, refer to the datasheet/user manual.

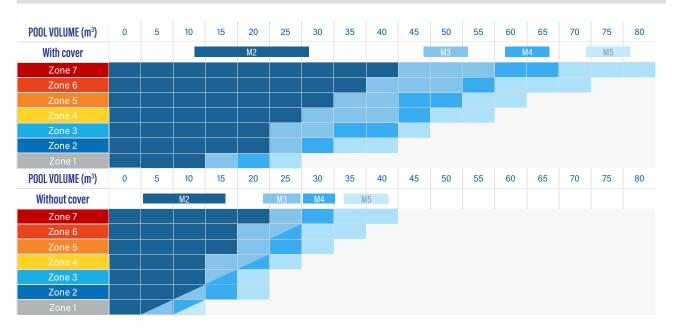
HEAT PLIMPS SELECTION GUIDE

PARAMETERS OF THE QUICK SELECTION GUIDE

This quick selection guide has been configured with the following parameters: private pool, for a use from beginning of may to end of september, average depth 1.5m, 14h filtration time, target pool water temperature 28°C.

SELECT THE POWER IN LESS THAN 1 MINUTE

How to read: For a 35m³ pool, with cover, located in zone 4, a Z200 M3 is needed*.



^{*}To find the corresponding pool location zone, consult our climate map p. 709 $\,$

Zodiac recommends to use the web configurators to get a more accurate sizing







Power Force



- + Certified performances
- + Variable speed fan
- + Year-round operation down to -12°C

















DESCRIPTION

- Horizontal blowing
- Galvanized steel, epoxy painted body
- LCD display
- Heating priority mode (filtration pump control)
- · Variable speed (DC) fan with automatic noise reduction
- Automatic cooling mode
- Automatic defrosting (cycle inversion)
- Titanium water exchanger, compatible with salt water treatment
- On-off compressor scroll

- Condensate drain kit
- PVC and gaskets, unions, Ø 63
- Anti-vibration pads

OPTIONAL ACCESSORIES

Cleaning kit HP - WMA03491 Remote control, 50m cable Powerforce -WTC04004

Condensate tray, Powerforce - R07241

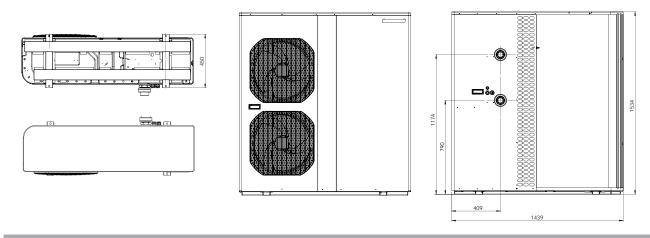
TECHNICAL FEATURES				
Model	TD25 TD35			
Standard Model	W20PF0RCE25TD	W20PF0RCE35TD		
Recommended water flow (m³/h)	1	0		
Hydraulic connection	PVC unions	, ø63 , glued		
Electric power supply	380-400V / 3N~ / 50Hz			
Nominal operating power (A)	10,6	12,9		
Maximum operating power (A)	14,2	18,1		
Recommended Power cable size*	5 :	x 4		
Refrigerant fluid	R4	10A		
Refrigerant fluid quantity (kg)	6,40	6,30		
Acoustic power	70 71			
Acoustic pressure at 10m (dB(A))**	38	39		

HEATING PERFORMANCE				
Model	TD25	TD35		
AIR 28°C / WATER 28°C / HUMID.	80%			
Operating power (kW)	33	45,5		
Consumed power (kW)	6,1	8,6		
COP	5,4	5,3		
AIR 15°C / WATER 26°C / HUMID. 7	0%			
Operating power (kW)	28,7	37		
Consumed power (kW)	5,6	7,6		
COP	5,1	4,9		

^{*}Cable not provided. Recommended section for a maximum length of 20 meters. ** According to EN60704-1:2010+A11:2012 standard



WEIGHT AND DIMENSIONS				
Model	TD25	TD35		
Weight (kg)	205	205		



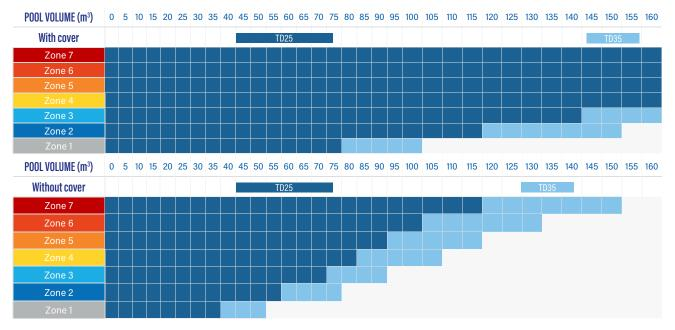
HEAT PUMPS SELECTION GUIDE

PARAMETERS OF THE QUICK SELECTION GUIDE

This quick selection guide has been configured with the following parameters: private pool, for a use from beginning of may to end of september, average depth 1.5m, 14h filtration time, target pool water temperature 28°C.

SELECT THE POWER IN LESS THAN 1 MINUTE

How to read: For a 135m³ pool, with cover, located in zone 4, a POWERFORCE TD25 is needed*.



^{*}To find the corresponding pool location zone, consult our climate map p. 709

Zodiac recommends to use the web configurators to get a more accurate sizing





<125M3











TECHNICAL FEATURES

Acoustic pressure at 10m (dB(A))**

Acoustic power



HEAT PUMPS

Z700 Duo



- + A single device to heat both your pool and pool room
- + Substantial energy savings
- + Compact installation

- Dual Purpose heat pump, water heating / air heating, combined with Zodiac dehumidifiers featuring a hot water coil
- Horizontal blowing
- Electroplated steel, polyester powder coated body
- LCD display
- Automatic defrosting (cycle inversion)
- · Pool water heating circuit: Water flow switch, Titanium condenser (compatible with salt water
- Hot water coil feeding: circulating pump, stainless steel water exchanger condenser, 6kW extra electrical heating
- On-off compressor, scroll

OPTIONAL ACCESSORIES

 Condensate drain kit Anti-vibration pads PVC and gaskets

Hydraulic kit

 Copper fittings and gaskets

Cleaning kit HP - WMA03491

65

33,1

36

TEOMINOTE FETT ONES					
Model	MD5	TD5	MD8	TD8	
Standard Model	WH000266	WH000267	WH000268	WH000269	
Maximum recommended room volume (m³)	2!	50	300		
Recommended water flow (m³/h)		6	5		
Hydraulic connection		PVC unions, ø 50 , glued			
Electric power supply	220-240V / 1 N~ / 50Hz	380-400V / 3N~ / 50Hz	220-240V / 1 N~ / 50Hz	380-400V / 3N~ / 50Hz	
Nominal operating power (A)	13,6	6,1	16,2	7,2	
Maximum operating power (A)	18	8,2	21,5	9,5	
Maximum operating power with electric heating option (A)	48	18	57	20,5	
Recommended Power cable size*	3 x 10	5 x 4	3 x 16	5 x 6	
Refrigerant fluid		R410A			
Refrigerant fluid quantity (kg)	4,64 4,75				

67

36

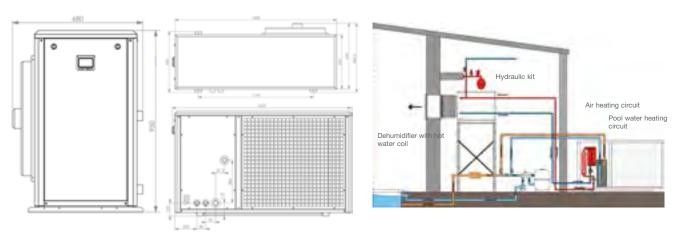
HEATING PERFORMANCE						
Model	MD5	TD5	MD8	TD8		
AIR HEATING PERFORMANCE: 15°C AIR / HOT WATER COIL 42°C/49°C						
Operating power (kW)	9,7 12			2		
Consumed power (kW)	3,	5	4,2			
COP	2,8		2,9			
POOL WATER HEATING PERFORM	IANCE : AIR 15°C / WATER 26°C	C / HUMID. 70%				
Operating power (kW)	12,5		15,2			
Consumed power (kW)	2,6		3,1			
COP	4,	8	4,9			

33,1

^{*}Cable not provided. Recommended section for a maximum length of 20 meters.
** According to EN60704-1:2010+A11:2012 standard



WEIGHT AND DIMENSIONS						
Model	MD5	TD5	MD8	TD8		
Weight (kg)	192	192	205	205		



For complete technical & dimensional details, refer to the datasheet/user manual.

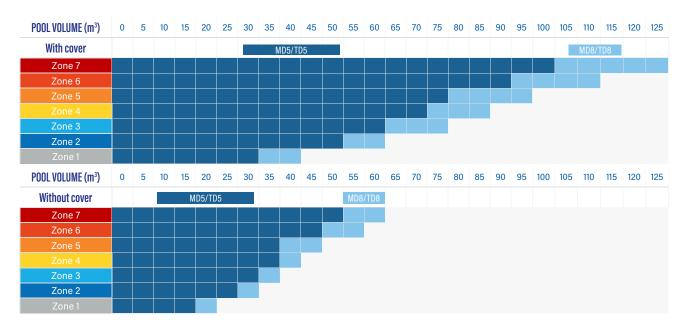
HEAT PUMPS SELECTION GUIDE

PARAMETERS OF THE QUICK SELECTION GUIDE

This quick selection guide has been configured with the following parameters: private pool, for a use from beginning of may to end of september, average depth 1.5m, 14h filtration time, target pool water temperature 28°C.

SELECT THE POWER IN LESS THAN 1 MINUTE

How to read: For a 35m³ pool, with cover, located in zone 4, a Z700 MD5/TD5 is needed*.



^{*}To find the corresponding pool location zone, consult our climate map p. 709

Zodiac recommends to use the web configurators to get a more accurate sizing



ELECTRIC HEATERS

The simplest solution for a fast rise in temperature

Easy to install and to use, Zodiac® electric heaters heat your pool rapidly and keep the water at the desired temperature, for a very competitive purchase ex VAT Price. Compact, stand-alone units, they are fitted to the filtration system. Start filtration to raise the temperature (in 2 to 5 days).

> CHOOSING AN ELECTRIC HEATER

Several parameters should be considered when choosing a suitable electric heater. **Depending on the size of the pool to be heated and the desired use (temperature and period), the power of the system should be adapted,** from 3 kW to 120 kW.

In a small technical room, **install the system in 'L' configuration.** In-line installation limits pressure drops.

To control the desired temperature, **there are two types of thermostat: mechanical and digital.**Using a complete digital regulator, it is also possible to control timer settings.

To limit electricity consumption, a modular heater can be fitted with 2 heating elements.

The advantage is that it can use just one heating element when the outside temperature is relatively high (summer).



REFERENCE POINT

All Zodiac® electric heater models are equipped with titanium heating elements, making them very robust.

	RE/L	RED LINE	RE/U	
COMPARATIVE TABLE OF RANGES		(3)		
Pool size	< 95 m³	< 95 m³	From 195 m ³	
Power rating	From 3 to 12 kW	From 3 to 12 kW	From 12 to 24 kW	
Assembly type	L	In line	In line	
Modular type	-	-		
Thermostat type	Mechanical	Digital	Digital	



















RE/U



- + Full digital regulation
- + 2-stage power management
- + Maximum robustness

DESCRIPTION

- Control box with precision thermostat \pm 0.5°C
- · Digital display and timer
- Positive safety high temperature limiter
- Pin water tightness using EPDM collars
- HYPALON electric connections
- Flow switch
- Power contactors
- · Luminous control switches + indicators
- Pin water tightness using EPDM collars
- Single-phase 230V-50/60Hz or three-phase 400 V depending on model

PRODUCT REFERENCES						
Model	RE/U 12M	RE/U 15M	RE/U 15T	RE/U 18T	RE/U 21T	RE/U 24T
Standard Model	W40TIT12M	W40TIT15M	W40TIT15	W40TIT18	W40TIT21	W40TIT24

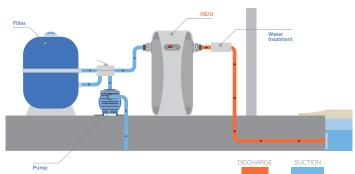
HEATING PERFORMANCE & TECHNICAL FEATURES						
Model	RE/U 12M	RE/U 15M	RE/U 15T	RE/U 18T	RE/U 21T	RE/U 24T
Operating power (kW)**	6 + 6	6 -	+ 9	9 + 9	9 + 12	12 + 12
Maximum operating power Tri 400 V (A)***	53	66	22	26	31	35
Power cable size for tri 400 V (mm2)****	3 x 16 5		x 6	5)	c 10	
Min. flow (m³/h)				5		
Max. flow (m³/h)	22					
Hydraulic connection	PVC Ø 50 ou Ø 63					

^{*} Manufacturing tolerance of + or -5%. ** Tolerance operating voltage +6 -10%. Grid power supply. *** For a maximum length of 20 metres.

Poids (kg) 12

INSTALLATION

 In-line PVC hydraulic connection, Ø63 (exterior) or Ø50 (interior). Supports any flow direction: just turn the flow switch and reverse the control and safety sensors.







RED LINE



















- Control box with precision thermostat $\pm~0.5^{\circ}\text{C}$

+ In-line, low pressure drop layout

- Digital display and timer
- Positive safety high temperature limiter

+ Full digital regulation

· Watertightness of electrical resistances with an EPDM collar

+ 1 or 3 phase wiring (on-site configuration)

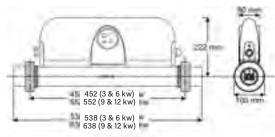
- Hypalon electric connections
- Flow switch
- Power contactors
- On/Off switch + Indicators
- REDLINE 3, 6 and 9: simplified single-phase 230V-50/60Hz
- / three phase 400V-50/60Hz power (three-phase 230V on request)
- REDLINE 12: three-phase 400V-50/60Hz only

PRODUCT REFERENCES					
Model	REDLINE 3	REDLINE 6	REDLINE 9	REDLINE 12	
Standard Model	W40RDE3	W40RDE6	W40RDE9	W40RDE12	

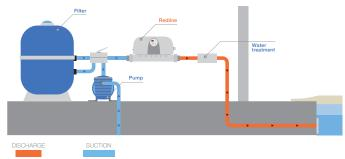
Model	REDLINE 3	REDLINE 6	REDLINE 9	REDLINE 12	
Operating power (kW)*	3	6	9	12	
Maximum operating power Tri 400 V (A)**		9	13	18	
Power cable size for tri 400 V (mm2)***	5 x 2	,5	5 x 4		
Maximum operating power Mono 230 V (A)**	14	27	40	-	
Power cable size for Mono 230 V (mm²)***	3 x 4	3 x 6	3 x 10	-	
Min. flow (m³/h)	5				
Max. flow (m³/h)	30				
Hydraulic connection	PVC Ø 50 ou Ø 63 1/2 PVC Ø 63 + reduction Ø 50				

^{*} Manufacturing tolerance of + or -5%. ** Tolerance operating voltage +6 -10%. Grid power supply. *** For a maximum length of 20 metres.

WEIGHT AND DIMENSIONS Poids (kg) 4



• In-line connection with two PVC unions, Ø63, and reducers, Ø63-50. - Supports any flow direction: just turn the device to match the water flow direction.















RE/L



- + L-shape, space-saving
- + 1 or 3 phase wiring (on-site configuration)
- + Mechanical thermostat

DESCRIPTION

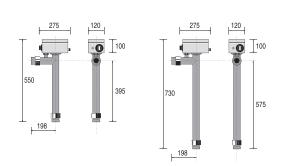
- Control box
- Rotating mechanical 16-40°C thermostat
- Positive safety high temperature limiters
- Watertightness of electrical resistances with an EPDM collar
- Hypalon moulded electric connections
- Flow switch
- Power contactor
- Single or 3 phase wiring (on-site configuration)
- RE/L 3, 6 and 9: simplified single-phase 230V -50/60Hz / three-phase 400V-50/60Hz power (three-phase 230V on request)
- RE/L 12: 400V-50/60Hz only

PRODUCT REFERENCES					
Model	RE/L3	RE/L 6	RE/L9	RE/L12	
Standard Model	W40LE03	W40LE06	W40LE09	W40LE12	

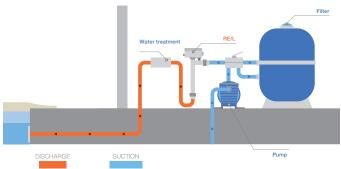
HEATING PERFORMANCE & TECHNICAL FEATURES						
Model	RE/L3	RE/L 6	RE/L9	RE/L12		
Operating power (kW)*	3	6	9	12		
Maximum operating power Tri 400 V (A)**	5	9	13	18		
Power cable size for tri 400 V (mm2)***	5 x	2,5	5 x 4			
Maximum operating power Mono 230 V (A)**	14	27	40	-		
Power cable size for Mono 230 V (mm²)***	3 x 4	3 x 6	3 x 10	-		
Min. flow (m³/h)	5					
Max. flow (m³/h)	22					
Hydraulic connection	PVC Ø 50 ou Ø 63					

^{*} Manufacturing tolerance of + or -5%. ** Tolerance operating voltage +6 -10%. Grid power supply. *** For a maximum length of 20 metres.

WEIGHT A	AND DIMEN	SIONS		
Model	RE/L3	RE/L6	RE/L9	RE/L12
Poids (kg)	4		Ę	5



- Shipped with wall-mount bracket.
- In-line PVC hydraulic connection, Ø50 or 63.
- Supports any flow direction: just turn the device to match the water flow direction.





HEAT EXCHANGERS

Heating the pool using the domestic heating

Installed close to the boiler, Zodiac® heat exchangers use the heating circuit in the house to heat the water in the swimming pool.

Very financially advantageous, they are also very efficient

and provide a rapid temperature rise (1 to 2 days).

> CHOOSING A HEAT EXCHANGER

Several parameters are considered when choosing a heat exchanger. Depending on the size of the pool to be heated, the desired use (temperature and period) and temperature of the primary heating circuit, the appropriate heat exchanger should be selected.

Zodiac® heat exchangers are **compatible with all domestic heating systems.** With more than 17 models, they are suitable for all installations.



REFERENCE POINT All Zodiac® heat exchangers are fitted with titanium pipes and plates making them very robust.

	HEAT LINE			URAN	NUS+	
	Unequipped	Plus, without circulating pump	Plus, with circulating pump	Unequipped	Plus	
COMPARATIVE TABLE OF RANGES						
Application		All heating types		All heating types		
Power with primary at 90°C		From 20 to 70 kW		From 35 to 240 kW		
Power with primary at 45°C		From 4 to 14 kW		From 13	to 57 kW	
Assembly type		In line without bypas	S	L with	bypass	
Heat exchanger type	Titanium multi-tube			Titaniur	n plates	
Flow switch						
Regulation						
Circulating pump			•			





EXCHANGERS

Uranus

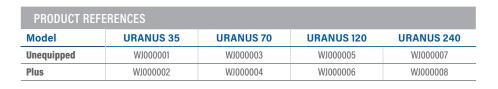


Unequipped and Plus

- + Compatible with all types of home heating systems (Heat Pump, Boiler, Geothermal, Solar)
- + High heat exchange
- + Digital regulation



- Appliance completely assembled and wired
- High performance plate exchanger TITANIUM plates
- PRIMARY with adjustable accelerator 2 1/4 turn valves, 1 valve male thread. Ø 26/34 with Ø 20/22 soldering cartridges
- SECONDARY PVC Ø 50
- Digital display thermostat
- Flow switch
- Mono 230 V wiring from a mains outlet
- Purge or emptying cap







Uranus Unequipped









TECHNICAL FEATURES							
Model		URANUS 35	URANUS 70	URANUS 120	URANUS 240		
Max. pressure	(pool circuit)		3 bar	/ 2 bar			
Max. permitte	d temperature		90 °C	/ 40°C			
Connections	PRIMARY Heating (Unequipped model)		Ø26/28				
	SECONDARY Pool	PVC Ø50					
PRIMARY Heating		1,6	2,1	2,8	6,3		
Flow (M³/H)	SECONDARY Pool	2	2 2,9 4,3				
Load Loss	PRIMARY Heating	1500	1200	1000	2000		
(MMCE)	SECONDARY Pool	2400	2300	2500	3800		

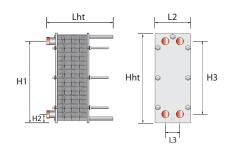
HEATING PERFORMANCE						
Model	URANUS 35	URANUS 70	URANUS 120	URANUS 240		
Power with primary at 90°C (kW)	55	80	120	240		
Power with primary at 60°C (kW)	27	38	63	123		
Power with primary at 45°C (kW)	15	21	34	68		

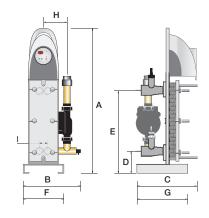


DIMENSIONS (MM) AND WEIGHT						
Model	URANUS 35	URANUS 70	URANUS 120	URANUS 240		
Unequipped	14 kg	15 kg	17 kg	31 kg		
Plus	29 kg	30 kg	31 kg	50 kg		

DIMENSIONS (MM) UNEQUIPPED MODEL					
Model	URANUS 35-70-120	URANUS 240			
Lht	255	407			
L2	140	200			
L3	50	60			
Hht	380	500			
H1	339	429			
H2	41	75			
H3	298	357			

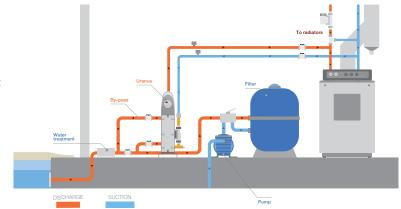
DIMENSIONS (MM) PLUS MODEL					
Model	URANUS 35-70-120	URANUS 240			
A	758	840			
В	334	347			
С	415	480			
D	116	137			
Е	414	494			
F	250	250			
G	200	450			
Н	127	148			
I	50	60			

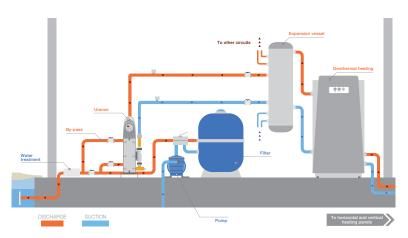




- In the technical facility nearby the boiler at the filtering system output (plan a by-pass).

 Single-phase electric power supply 230V
- In special cases: exchanger supplied from a geothermal or heat pump.
- The exchanger must be sized taking into account the heating needs of the pool, the specifications of the exchangers with primary at 45°C or 60°C (see specifications table) and the power of the geothermal. For correct operation of the geothermal we recommend installing a buffer tank as shown in the diagram below.







Unequipped



Plus with regulation and without circulating pump



Plus with regulation and circulating pump









Heat Line



Unequipped, Plus without circulating pump & with circulating pump

- + Compatible with all types of home heating systems (Heat Pump, Boiler, Geothermal, Solar)
- + Versatile installation concept
- + Digital regulation

DESCRIPTION

- Injected noryl Polyamide casing
- TITANIUM tubes
- Check valve
- Low consumption circulating pump, A class (1)
- Reversible interface (allowing right or left pool water inlet)
- Flow switch (2)
- Pre-wired electric box with 230 V plug (2)
- Digital regulation (2)
- Reversible installation layout

(1) On «Plus» models with circulating pump (2) On «Plus» models with and without circulating pump

PRODUCT REFERENCES						
Model	HEATLINE 20	HEATLINE 40	HEATLINE 70			
Unequipped	W49NT20	W49NT40	W49NT70			
Plus, without circulating pump	W49KT20W	W49KT40W	W49KT70W			
Plus, with circulating pump	W49KT20	W49KT40	W49KT70			

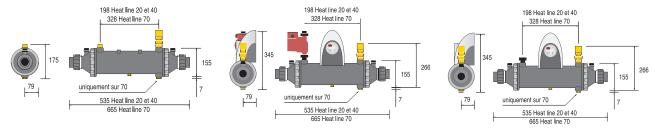
TECHNICAL FEATURES							
Model		HEATLINE 20	HEATLINE 40	HEATLINE 70			
Max. pressure	(pool circuit)		2 bar				
Max. permitte	d temperature		90 °C				
Connections	PRIMARY Heating (Unequipped model)	Ø26/34 F / Ø26/34 M	Ø26/34 F - Ø26/34 M	Ø26/34 F / Ø26/34 M			
	SECONDARY Pool	PVC Ø63 ou 50					
Flow (M3/II)	PRIMARY Heating	0,9	1,7	3			
Flow (M³/H)	SECONDARY Pool	10	15	20			
Load Loss (MMCE)	PRIMARY Heating	150	200	300			
	SECONDARY Pool	500	800	1000			

 $^{^*}$ Private open-air pool, temperate climate with an isothermal cover and primary at 90°C from May 15th to September 15th

HEATING PERFORMANCE					
Model	HEATLINE 20	HEATLINE 40	HEATLINE 70		
Power with primary at 90°C (kW)	20	40	70		
Power with primary at 60°C (kW)	8,5	17	30		
Power with primary at 45°C (kW)	4	8	14		



DIMENSIONS (MM) AND WEIGHT						
Model	HEATLINE 20	HEATLINE 40	HEATLINE 70			
Unequipped	3 kg	3 kg	4 kg			
Plus, without circulating pump	4 kg	4 kg	5 kg			
Plus, with circulating pump	6,5 kg	7 kg	12 kg			



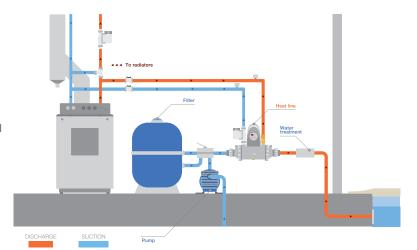
Heat Line Unequipped

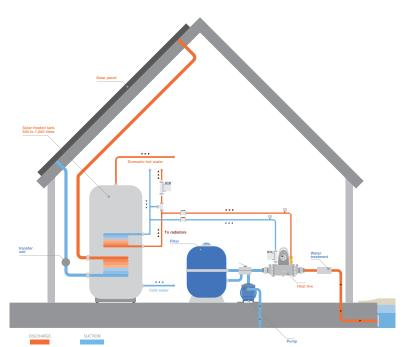
Heat Line Plus with circulating pump

Heat Line Plus without circulating pump

INSTALLATION

- In the technical facility nearby the boiler at the filtering system output (without a by-pass).
 Horizontal in-line position on the pipe. Primary supply from above.
- Single-phase electric power supply 230V
- Primary and secondary circuits' flow may be reversed by turning the exchanger.
- Special cases: exchanger powered using solar panels.
- The exchanger must be chosen according to pool heating requirements, exchanger specifications with primary at 45 °C or 60 °C (see specifications table) and power returned by the solar panels. In all cases, the exchanger must be supplied from a solar tank installed between the panels and the exchanger.
- Heat Line exchangers are not compatible with direct connection to solar panels.
- Caution: maximum primary source temperature = 90 °C Maximum pressure = 2 bar. Exchanger installed with existing wall-mounted boiler or with boiler whose regulator is in the boiler's interior.















+ Full Inverter technology

- + For pools up to 120m³
- + -5°C minimum air operating temperature

- Galvanized steel body with ABS top
- LCD display
- Possible heating function outside of filtration hours
- Timer to schedule the heat pump
- Automatic defrosting
- Titanium water exchanger, compatible with salt water treatment
- Variable speed compressor, Rotary vane
- Variable speed fan





<120m³









- Winter cover
- Condensate drain kit
- \bullet PVC and gaskets, to be glued, 1/2 unions Ø 50
- Remote control kit (10m cable)
- Anti-vibration pads

TECHNICAL FEATURES					
Model VSN	VSN-10	VSN-12	VSN-15	VSN-17	VSN-21
Product Reference	74152	74153	74154	74155	74156
Recommended water flow (m³/h)	2,8	3,7	4	4,6	5
Hydraulic connection	PVC and gaskets, to be glued, 1/2 unions Ø 50				
Electric power supply	220-240V / 1 N~ / 50Hz				
Nominal operating power (A)	7,2	8,7	11	11,9	15
Refrigerant fluid			R32		
Refrigerant fluid quantity (kg)	0,65	0,75	0,95	1,1	1,5
Acoustic Power (dB(A)) @ max - min speed)	59 - 66	60 - 68	61 -	70	64 - 73
Acoustic pressure at 10m (dB(A)) @ max - min speed)**	28 - 35	29 - 37	30 -	- 39	32 - 41

^{*}Recommended section for a maximum length of 20 meters. **According to EN60704-1:2010+A11:2012 standard

Model VSN	VSN-10	VSN-12	VSN-15	VSN-17	VSN-21
AIR 28°C / WATER 28°C / HUMID. 80%					
Operating power (kW @ max - min speed)	10-3.5	12-4.8	15-5	17-5.3	21-4.7
Consumed power (kW @ max - min speed)	1.6-0.43	2-0.6	2.5-0.63	2.9-0.66	3.4-0.59
COP @ max - min speed	8.5-6.2	8.5-6.1	8.5	-6	8.5-6.2
AIR 15°C / WATER 26°C / HUMID. 70%					
Operating power (kW @ max - min speed)	7-2.5	8.5-3.5	10-3.6	12-3.8	15-3.9
Consumed power (kW @ max - min speed)	1.7-0.43	2-0.6	2.4-0.62	2.8-0.66	3.5-0.67
COP @ max - min speed	5.8-4.2	5.8-4.3	5.8-4.2	5.8-4.3	5.8-4.2

OPTIONAL ACCESSORIES					
Model VSN	VSN-10	VSN-12	VSN-15	VSN-17	VSN-21
Description			By pass kit Ø50		
Reference			0599311		



WEIGHT AND DIMENSIONS							
Model VSN		VSN-10	VSN-12	VSN-15	VSN-17	VSN-21	
Weight	kg	56	68	73	78	98	
Dimensions (mm)	A	862*395*590		987*415*689		1074*463*889	

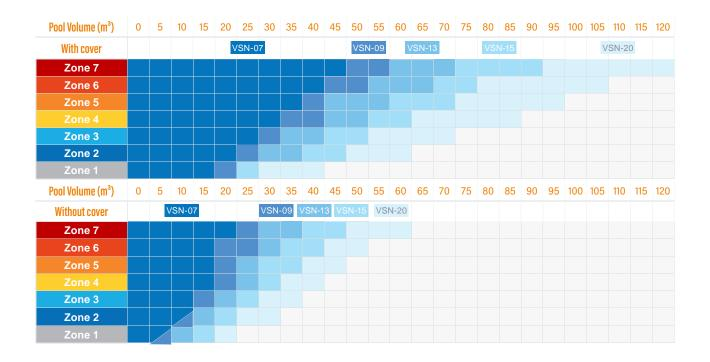
HEAT PUMPS SELECTION GUIDE

PARAMETERS OF THE QUICK SELECTION GUIDE

This quick selection guide has been configured with the following parameters: private pool, for a use from beginning of may to end of september, average depth 1.5m, 14h filtration time, target pool water temperature 28°C.

SELECT THE POWER IN LESS THAN 1 MINUTE

How to read: For a 35m³ pool, with cover, located in zone 4, VSN-09 is needed.





















HEAT PUMP



- + Automatic variable speed (Inverter) adjusting to needs of power
- + +7°C minimum air operating temperature
- + From small to large residential pools

- Galvanized steel body with ABS top
- Laser cut fan outlet
- LCD (LED) display
- Heating function ensured outside of filtration hours
- · Automatic defrosting
- Titanium water exchanger, compatible with salt water treatment
- Inverter compressor
- Included 3.5m power cable (without plug) except VSP-17

- Winter cover
- Condensate drain kit
- \bullet PVC and gaskets, to be glued, 1/2 unions Ø 50
- · Remote control kit
- U-shape anti-vibration feet

TECHNICAL FEATURES						
Model VSP	VSP-10	VSP-12	VSP-15	VSP-17		
Product Reference*	74148	74149	74150	74151		
Recommended water flow (m³/h)	2,8	3,7	4	4,6		
Hydraulic connection	PVC and gaskets, to be glued, 1/2 unions Ø 50					
Electric power supply	220-240V / 1 N~ / 50Hz					
Nominal operating power (A)	6,9	7,9	10,0	11,8		
Recommended cable power section ** (mm²)		3 x	2.5			
Refrigerant fluid		R	32			
Refrigerant fluid quantity (kg)	0,65	0,75	1	1,1		
Acoustic Power (dB(A))	54	- 66	54 - 68	55 - 68		
Acoustic pressure at 10m (dB(A))***	22 - 34	23 - 35	23 - 37	24 - 37		

HEATING PERFORMANCE								
Model VSP	VSP-10	VSP-12	VSP-15	VSP-17				
AIR 28°C / WATER 28°C / HUMID. 80%								
Operating power (kW)	10-2.3	12-2.9	15-3.2	17-3.8				
Consumed power (kW)	1.6-0.14	1.8-0.18	2.3-0.2	2.7-0.23				
COP	16-6.5	16-6.8	16-6.6	16-6.4				
AIR 15°C / WATER 26°C / HUMID. 70%)	•						
Operating power (kW)	7-1.9	8.5-2	10-2.2	12-3				
Consumed power (kW)	1.4-0.27	1.7-0.28	2.1-0.31	2.4-0.42				
COP	7.1-4.9	7.2-4.9	7.2-4.8	7.2-4.9				

OPTIONAL ACCESSORIES						
Model VSP	VSP-10	VSP-12	VSP-15	VSP-17		
Description	By pass kit Ø50					
Reference	0599311					

^{**}Recommended section for a maximum length of 20 meters.
***According to EN60704-1:2010+A11:2012 standard



WEIGHT AND DIMENSIONS							
Model VSP		VSP-10	VSP-12	VSP-15	VSP-17		
Weight	kg	56	68	73	78		
Dimensions (mm)	mm	862*395*590		987*415*689			

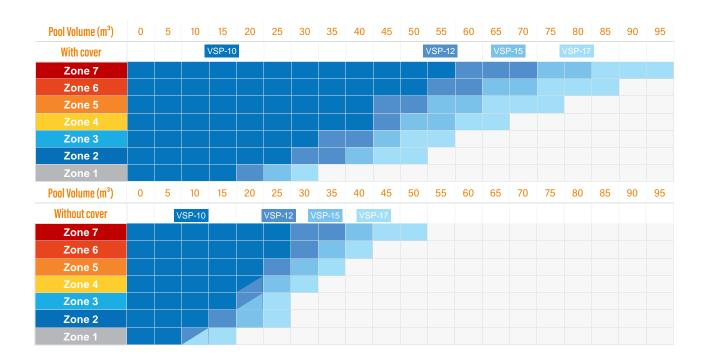
HEAT PLIMPS SELECTION GUIDE

PARAMETERS OF THE QUICK SELECTION GUIDE

This quick selection guide has been configured with the following parameters: private pool, for a use from beginning of may to end of september, average depth 1.5m, 14h filtration time, target pool water temperature 28°C.

SELECT THE POWER IN LESS THAN 1 MINUTE

How to read: For a 35m³ pool, with cover, located in zone 4, FSN-10 is needed.







<90m³













HEAT PUMP



- + -5°C minimum air operating temperature with cooling function
- + Quick water connections
- + Galvanized steel body

- Galvanized steel body with ABS top
- Laser cut fan outlet
- LCD (LED) display
- Heating function ensured outside of filtration hours
- · Automatic defrosting
- Titanium water exchanger, compatible with salt water treatment
- On-off compressor, Rotary vane
- Included 3.5m power cable (without plug) except FSN-17

- Winter cover
- Quick water connections, compression, Ø 50
- Remote control kit
- · Condensate drain kit
- U-shape anti-vibration feet

TECHNICAL FEATURES						
Model FSN	FSN-05	FSN-08	FSN-11	FSN-14	FSN-17	
Product Reference	74143	74144	74145	74146	74147	
Recommended water flow (m³/h)	3	4	5	6	7	
Hydraulic connection	Quick water connections, compression, Ø 50					
Electric power supply		2	220-240V / 1 N~ / 50H	Z		
Nominal operating power (A)	4,4	6,2	9,8	11,5	12,8	
Refrigerant fluid			R32			
Refrigerant fluid quantity (kg)	0,4	0,6	0,	0,9 0,95		
Acoustic Power (dB(A))	62	64	66	68		
Acoustic pressure at 10m (dB(A))**	31	32	35	37	7	

^{*}Recommended section for a maximum length of 20 meters. **According to EN60704-1:2010+A11:2012 standard

HEATING PERFORMANCE					
Model FSN	FSN-05	FSN-08	FSN-11	FSN-14	FSN-17
AIR 28°C / WATER 28°C / HUMID. 80%	6		*		
Operating power (kW)	5	7,5	11	14	16,5
Consumed power (kW)	1,0	1,4	2,2	2,6	2,9
COP	5	5,4	5	5,4	5,7
AIR 15°C / WATER 26°C / HUMID. 70%					
Operating power (kW)	3,5	5,5	7,5	9,5	11,5
Consumed power (kW)	0,9	1,3	1,8	2,3	2,5
COP	4,0	4,4	4,3	4,2	4,6

OPTIONAL ACCESSORIES							
Model FSN	FSN-05	FSN-08	FSN-11	FSN-14	FSN-17		
Description		By pass kit Ø50					
Reference	0599311						



WEIGHT AND DIMENSIONS							
Model FSN		FSN-05	FSN-08	FSN-11	FSN-14	FSN-17	
Weight	kg	36	46	65	72	76	
Dimensions (mm)	mm	800*361*519	978*396*566		1096*433*704		

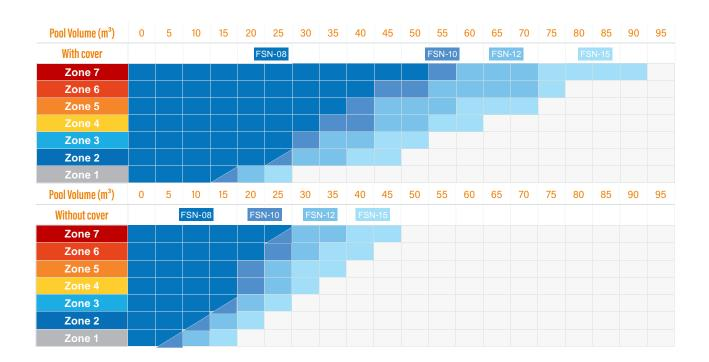
HEAT PUMPS SELECTION GUIDE

PARAMETERS OF THE QUICK SELECTION GUIDE

This quick selection guide has been configured with the following parameters: private pool, for a use from beginning of may to end of september, average depth 1.5m, 14h filtration time, target pool water temperature 28°C.

SELECT THE POWER IN LESS THAN 1 MINUTE

How to read: For a 35m³ pool, with cover, located in zone 4, FSN-10 is needed.







<90m³













HEAT PUMP



- + +7°C minimum air operating temperature
- + Quick water connections
- + Galvanized steel body

- Galvanized steel body with ABS top
- Metal grid fan
- · LCD display
- Heating function ensured outside of filtration hours
- · Automatic defrosting
- Titanium water exchanger, compatible with salt water treatment
- On-off compressor, Rotary vane
- Included 3.5m power cable (without plug)

- Winter cover
- Quick water connections, compression, Ø 50
- Condensate drain kit
- U-shape anti-vibration feet

TECHNICAL FEATURES						
Model FSP	FSP-05	FSP-08	FSP-11	FSP-14		
Product Reference	74139	74140	74141	74142		
Recommended water flow (m³/h)	3	4	5	6		
Hydraulic connection	Quick water connections, compression, Ø 50					
Electric power supply	220-240V / 1 N~ / 50Hz					
Nominal operating power (A)	4,4	6,2	9,8	11,5		
Recommended cable power section * (mm²)	3 x	1.5	3 x	3 x 2.5		
Refrigerant fluid		R	32			
Refrigerant fluid quantity (kg)	0,4	0,45	0,8	0,85		
Acoustic Power (dB(A))	63	65	68			
Acoustic pressure at 10m (dB(A))**	32	33	37	37		

^{*}Recommended section for a maximum length of 20 meters. **According to EN60704-1:2010+A11:2012 standard

HEATING PERFORMANCE							
Model FSP	FSP-05	FSP-08	FSP-11	FSP-14			
AIR 28°C / WATER 28°C / HUMID. 809	%						
Operating power (kW)	5	7,5	11	14			
Consumed power (kW)	1	1,4	2,2	2,6			
COP	5	5,4	5	5,4			
AIR 15°C / WATER 26°C / HUMID. 70%	0						
Operating power (kW)	3,5	5,5	7,5	9,5			
Consumed power (kW)	0,9	1,3	1,8	2,3			
COP	4	4,4	4,3	4,2			

OPTIONAL ACCESSORIES							
Model FSP	FSP-05	FSP-08	FSP-11	FSP-14			
Description		By pass kit Ø50					
Reference	0599311						



WEIGHT AND DIMENSIONS							
Model FSP		FSP-05	FSP-08	FSP-11	FSP-14		
Weight	kg	36	46	65	77		
Dimensions (mm)	mm	780*330*524	978*386*572		1095*410*699		

For complete technical & dimensional details, refer to the datasheet/user manual.

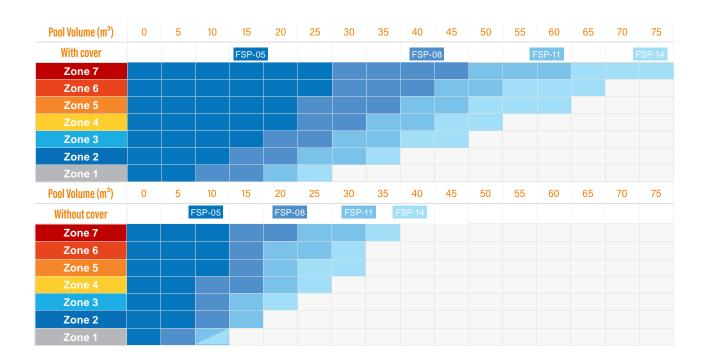
HEAT PUMPS SELECTION GUIDE

PARAMETERS OF THE QUICK SELECTION GUIDE

This quick selection guide has been configured with the following parameters: private pool, for a use from beginning of may to end of september, average depth 1.5m, 14h filtration time, target pool water temperature 28°C.

SELECT THE POWER IN LESS THAN 1 MINUTE

How to read: For a 35m³ pool, with cover, located in zone 4, FSP-10 is needed.



FLUIDRA

Notes	

